Time-Series Snapshot Network for Partner Recommendation: A Case Study on OSS

Yunyi Xie, Jinyin Chen, Jian Zhang, Xincheng Shu, and Qi Xuan, Member, IEEE

Abstract—The last decade has witnessed the rapid growth of open source software (OSS). Still, all contributors may find it difficult to assimilate into OSS community even they are enthusiastic to make contributions. We thus suggest that partner recommendation across different roles may benefit both the users and developers, i.e., once we are able to make successful recommendation for those in need, it may dramatically contribute to the productivity of developers and the enthusiasm of users, thus further boosting OSS projects' development. Motivated by this potential, we model the partner recommendation as link prediction task from email data via network embedding methods. In this paper, we introduce time-series snapshot network (TSSN) which is a mixture network to model the interactions among users and developers. Based on the established TSSN, we perform temporal biased walk (TBW) to automatically capture both temporal and structural information of the email network, i.e., the behavioral similarity between individuals in the OSS email network. Experiments on ten Apache datasets demonstrate that the proposed TBW significantly outperforms a number of advanced random walk based embedding methods, leading to the state-of-the-art recommendation performance.

Index Terms—Social network, random walk, network embedding, temporal network, link prediction, open source software, partner recommendation.

I. INTRODUCTION

The rapid growth of open source software (OSS) has risen to great prominence within the last several years. A large number of users are attracted to join the OSS community [1]. Developers and users' active engagement is crucial to the success of OSS projects [2]. To promote OSS projects' sustainable development, it is necessary for developers to maintain projects' code [3], [4], [5]. Similarly, it is essential to motivate, engage, and retain users and developers [6].

The participation of users and developers in OSS projects requires to overcome many obstacles, which discourages further contributions to OSS projects [7], [8]. As the mailing list is public communication channels in the OSS community, users and developers often use such means to start their interactions in the projects [9], i.e., those who lack understanding and guidance generally post their questions and request help or exploit existing information available in the mailing list. As an example, a user named Shaw solved the doubts about "Airflow" project by posting questions on the mailing list to

Corresponding author: Qi Xuan.

ask for help and he received numerous replies to solve his doubts [10]: the question *Global Custom Template Variables?* Or is there another best practise here? and one of the replies Re: Global Custom Template Variables? Or is there another best practise here?. However, it's not easy to access information due to the large volume and useless replies. The barriers that users and developers face will lead them to give up their further contributions to OSS. Given this scenario, it may be helpful to recommend experienced developers and users to those who need help so that they can send emails to specific individuals to avoid more frustration. However, it's difficult to identify right and/or relevant people to help those in need. Identifying the right people is an important task and we often use a linguistic perspective to solve this challenge [11].

1

Partner recommendation in OSS can benefit both the users and developers. For instance, after recommending relevant developers for those who need assistance, they can send emails to someone who is relevant for help rather than search for needed in the information explosion mailing list. Similarly, if we recommend users to developers, the latter can actively provide help to the former in need and thus improve the participation of developers in projects. In this paper, we focus on the study of recommending developers and users to each other in the OSS community from network perspective and model partner recommendation as link prediction task in OSS social networks. It could be useful to model the mailing list using a graph-based approach rather than a general method since the mailing list data is publicly available and universally applicable in social network analysis.

We construct the email network that relies on the network structure of the mail corpus composed of the OSS mailing list to gain better insight into the OSS mailing list, where users and developers are vertices in the email network and temporal edges capture email exchanges. To further retain the email's temporal property, we define a mixture network namely timeseries snapshot network (TSSN). Based on TSSN, we further introduce a temporal biased walk (TBW) to learn the representations of users and developers. We believe that, by comparison, the embeddedness of developers and users' behavior on graph can capture more important interactions of individuals. For each user/developer, an unique searching strategy is adopted. The searching strategy depends on the number of email exchanges, structure-based transition probability, temporal transition probability, and role-based transition probability. Our approach efficiently learns individuals' representations based on the proposed TBW and makes partner recommendation via machine learning techniques. Also, we present some preliminary analysis of OSS email datasets which motivated

Y. Xie, J. Chen, J. Zhang, X Shu, and Q. Xuan are with the Institute of Cyberspace Security and the College of Information Engineering, Zhejiang University of Technology, Hangzhou 310023, China (e-mail: yunyixie97@foxmail.com; chenjinyin@zjut.edu.cn; jianzh@zjut.edu.cn; sxc.shuxincheng@foxmail.com; xuanqi@zjut.edu.cn).

Y. Xie and J. Chen contributed equally to this work and should be joint first authors.

the design of our method and verify the necessity to make partner recommendation across different roles in OSS.

The main contributions of this paper are summarized as follows.

- We study the matter of recommending partners for individuals who need assistance in the OSS community from a network perspective. When individuals encounter difficulties, such recommendations can provide them with certain support, which is crucial for OSS projects' sustainable development. In addition, the data used in this paper has been cleaned up and standardized and will be available online for future study.
- We construct time-series snapshot network (TSSN) for OSS mailing list to capture the evolution of the interactions among users and developers, and thus retain OSS email's temporal property. Moreover, we propose a temporal biased walk (TBW) to effectively embed developers and users based on their interactions, which integrates temporal information, structural information, and individuals' identities of the OSS email networks. Furthermore, our method is more applicable and can be modified for other datasets on their unique properties.
- We carry on several types of recommendation experiments on realistic OSS projects, and the results demonstrate that our proposed TBW significantly outperforms a number of random walk based embedding methods in partner recommendation. More precisely, our method combined with OSS dataset's properties can be more superior to other general machine learning methods.

The remainder of this paper is organized as follows. In Sec. II, we review the related works in OSS email network analysis and random walk based embedding methods. Then, we present the data collection and preliminary analysis of OSS datasets in Sec. III. After that, in Sec. IV we give the basic definition and our proposed method, and in Sec. V we conduct extensive experiments with discussions. In Sec. VI, we give the possible threats to validity. Finally, we conclude the paper and highlight future work in Sec. VII.

II. RELATED WORK

A. OSS Analysis

In OSS projects, the interaction between developers and users, as well as the code submission, is usually public and stored for future reference. Therefore, the project archive provides rich historical information resources that can be used to study many fascinating matters such as discovering potential cooperation between users and developers.

Most researchers usually use the OSS mailing list data for quantitative analysis to gain insight into the social aspects of software development and provide relevant insights [12], [13]. For example, Bird et al. proposed the technology of mining OSS email networks [14], and presented some preliminary results from email network analysis. In [15], they studied the social interaction in OSS projects and discovered the latent social structure. Xuan et al. [16] proposed a novel quantitative method to measure the impact of social communication on individual work rhythm by analyzing communication and

code submission records in OSS projects. The results showed that mailing list activity is strongly related to source code activity. More recently, they proposed another quantitative method [17] to identify synchronization activities in OSS projects and use them to connect developer synchronization with effective productivity and communication. Most of the aforementioned work is quantitative and based on the mailing list communication to study the relationship between users and developers. This is mainly because the interaction between developers and users is crucial to OSS projects' development.

Maintaining projects' code and retaining users to actively participate in the projects are equally essential for OSS projects' sustainable development. However, most researches focus on selecting excellent developers to maintain the stability of the projects' code, while ignoring the importance of users in the projects. For instance, Lee et al. [18] proposed a graph-based method to automatically recommend experienced developers to review patches before applying or submitting them. Ouni et al. [19] introduced a search-based approach to find the most appropriate reviewers for submitted code changes for improving software quality and reducing defect proneness. Kagdi and Poshyvanyk recommended a ranked list of developers to assist in performing software changes [20]. Fu et al. designed a recommender system to recommend appropriate experts for developers to integrate new developers with team [21]. We argue that such preference may promote the short-term code contribution but may discourage the users and thus hurt the long-term development of the OSS community.

Therefore, in this paper, we address users and developers equally and try to support them in real time by proposing a TBW based partner recommendation algorithm in TSSN, which considers users and developers as two kinds of roles.

B. Random Walk Based Network Embedding

Network embedding has received much attention over the past decades [22], [23]. Such methods intuitively focus on transforming each vertex into a low-dimensional vector based on its local structure in the network. Since vertices that share similar structural properties are closed to each other in the low-dimensional embedding space, one can easily use the learned embeddings for downstream tasks such as community detection [24], link prediction [25], and node classification [26].

One of the earliest efforts in network embedding is to combine random walk based methods with Skip-Gram [27] model to learn vertex representation, where Skip-Gram model was first introduced in the natural language processing (NLP) domain [28]. The theory underlying random walks and their connection to eigenvalues and other fundamental properties of graphs are well-understood [29], [30]. Thus, various random walk based embedding methods [31], [32], [33], combined with Skip-Gram model, have been vastly proposed.

Two of the most notable random walk based methods are DeepWalk [31] and Node2vec [33]. DeepWalk is one of the earliest work in network embedding, which uses the random walk to generate sequences for each vertex. The sequences of vertices are treated as text in language models, based on which one can learn vertex representation by Skip-Gram

model. Node2vec [33] is a biased second-order random walk model that extends DeepWalk by employing biased random walks to learn vertex embedding, and it can capture both vertex homophily and structural equivalence. Tang et al. [32] proposed another successful network embedding model LINE, which designs the objective function, optimizes the first-order and second-order proximity, and performs the optimizations by stochastic gradient descent with edge sampling. Biased-Walk [34] overcomes the disadvantage that Node2vec needs to store the interactive information of vertices. It adopts simulation biased random walk to balance the breadth-first and depth-first graph traversal.

With the development of random walk based methods in network embedding, more and more researchers have tried to apply random walk on temporal networks [35]. Dynnode2vec [36] modifies Node2vec by considering the previous embedding vectors as the initialization of Skip-Gram model, and employing random walks in network evolution to update Skip-Gram model based on previous timestamps. However, they didn't consider the directly correlation between different snapshots, which may lead to extra loss. Nguyen et al. [37], [38] proposed a general framework CTDNE. It's a new class of embeddings learned directly from the temporal network (graph stream) without having to approximate the edge stream as a sequence of discrete static snapshot graphs. However, it does not consider the edge's weight and may cause incomplete representations.

Considering the high expressiveness and learning ability of random walk based methods with different search strategies, we model general temporal networks as a spatial-temporal network, i.e., time-series snapshot network (TSSN). Furthermore, we implement a random walk using specific search strategies, namely temporal biased walk (TBW), on the proposed TSSN. In this algorithm, each vertex has its unique search strategy, reflecting its global and local structural properties in spatial and temporal domains simultaneously.

III. OSS DATASET

In this section, we first give a detailed description of the dataset and data preprocessing, and then conduct preliminary descriptive analyses that motivate our methodology in Sec. IV and indicate the reason to make partner recommendation across different roles in OSS.

A. Data Description & Preprocessing

The Apache Software Foundation (ASF) is the largest open source foundation in the world and incubates hundreds of free enterprise projects, such as *Hadoop* and *ApacheHTTP*, which act as the backbone of some widely used applications. ASF opens not only source codes but also emails among individuals of all projects, making the ASF project archive a rare public data source for social and technical activity analysis. We gather email data by parsing the email activities on the Apache mailing list over a period starting from 1999 to Aug 2019. Besides, 10 projects which graduate from the incubator are selected as the representatives and we conduct further study according to the projects' mailing list. Here, we focus on the

projects graduated from the incubator. In particular, we first choose 20 projects with the maximum number of developers, among which we then select 10 most active ones, i.e., with most email communications.

We first extract recipient, sender, sending time, title and content of each email record contained in the mailing list before constructing network. To accurately scale an individual's activity, we introduce identity matching to merge different aliases. In subsequent experiments, we retain only the date stamp of each email, anonymized sender and recipient IDs. Based on a number of projects' emails extracted from the Apache mailing list, we construct several email networks. In every network, each vertex denotes either a user or a developer, and the weighted edge represents the email exchanges. Note that those with the same sender and recipient are removed for that such emails cannot be regarded as social interactions. The summary of the 10 projects and their descriptive statistics are provided in Table I.

Table I: Overview of Apache datasets.

Project	Users	Developers	Email exchanges	Timespan (month)
Airflow	411	95	4493	33
Beam	159	61	3363	11
CarbonData	123	53	1477	11
Cordova	622	61	9832	14
Geode	179	60	5860	21
HAWQ	169	62	4015	36
Impala	152	39	3511	25
Metron	109	48	5445	17
Spark	223	45	2707	10
Zeppelin	379	67	5924	18

B. Preliminary Analysis

In each Apache project, we classify all projects' participants into one of the following categories [39]:

- Users are individuals who use the software. They provide feedback to developers in the form of bug reports and feature suggestions to contribute to the Apache projects, and help other users join the Apache community through mailing lists and support forums.
- Developers actively participate in the project and contribute to code and documentation. They are also active in the mailing list, participate in discussions, provide patches, documentation, suggestions, and criticism.

These roles can change over time, e.g., in July 2019, John may have been only reviewing patches or asking questions, but in August 2020, he may have submitted code changes/patches. In this paper, we suggest that once an individual has code submission behavior in a project, he/she will be treated as a developer of this project. Those who only send and receive emails are considered users. For different projects, the same individual may play different roles, i.e., a user of a project but a developer of another.

Before introducing our method, we first take a glance at Apache dataset. To study the different roles of users and

Table II: T-test for the differences between users and developer in terms of emails received and sent.

	User	Developer	T-value	Significance
# Emails received	10.9596	44.4396	8.6787	p < 0.001
# Emails sent	12.0478	54.0438	7.5854	p < 0.001

developers, we count the emails received and sent by users and developers, respectively, and then carry out a simple T-test as shown in Table II. As we can see, there are statistically significant structural differences between users and developers in the email network. Therefore, we should consider the differences in email behavior between users and developers in the design of partner recommendation algorithm.

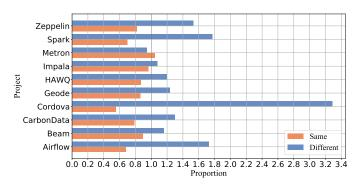


Fig. 1: The comparison of real proportion and random proportion demonstrates communication tendency.

We further study the communication tendency of users and developers to see whether they are more likely to contact the individuals of the same roles or not. Here, we compare the proportion of same and different type roles' contact information with the random proportion of same and different information. If result > 1, it reflects roles' real communication tendency. As shown in Fig. 1, we confirm that individuals tend to communicate with different ones. The results are not surprising because users are more likely to seek developer for help. Therefore, it's reasonable to consider users and developers' real identities in the design of partner recommendation algorithm.

IV. THE PROPOSED METHOD

In this section, we give several basic definitions, and then present the search strategy based on the spatial and temporal features of each user (developer) in TSSN. The notations in this paper are listed in Table III.

A. Basic Definition

In general, a project's mailing list can be modeled as a graph G=(V,E) comprised of a vertex set V with two types of vertices (users and developers), and an edge set E that represents the email exchanges with timestamps. On the basis of the given time interval ϵ , we can divide the entire graph into several different snapshots. In order to capture the structural changing tendency of vertices in a temporal network, it is crucial to consider not only the snapshot at the current time,

Table III: Notations used in this paper.

Symbol	Description
\overline{G}	The target graph (network)
V, E	Sets of vertices, edges in graph G
ϵ	Time interval
$t \in \{0, 1, 2, \cdots\}$	Time order
G_t	The snapshot of graph G
V_t, E_t	Sets of vertices, edges in graph G_t
Src(e)	The source vertex of edge e
Dst(e)	The target vertex of edge e
W(e)	The weight of edge e
T(e)	The time accessibility of edge e
$\eta_+:\mathbb{R}\to\mathbb{Z}^+$	Function that maps vertex to index
$L_t(v)$	Set of accessible edges for vertex v
P(e)	The selection probability of edge e
q	The in-out parameter
r	The return parameter
d_{tx}	The shortest path distance between vertex t and x
α	Temporal bias
β	Role bias
$\omega(t)$	The real identity of vertex v
$N_s(v)$	Set of temporal neighbors
f(v)	Mapping vertex v to d -dimensional representation

but also the nearby snapshots in time. Hence, we define TSSN, a spatial-temporal network shown in Fig. 2, to formulate our solution and further propose TBW to better capture the spatial and temporal properties of each vertex in TSSN, to facilitate the design of following partner recommendation.

Definition 1 (Time-Series Snapshot Network (TSSN)). Given a graph G = (V, E), which is divided into several snapshots $\{G_0, G_1, G_2, \cdots\}$ according to time span ϵ , where $G_t = (V_t, E_t)$. Let V_t and E_t be sets of vertices and edges of snapshot G_t respectively, in the timespan $[t\epsilon, (t+1)\epsilon)$, with time order $t \in \{0, 1, 2, \cdots\}$. All snapshots are sorted by time order t (ascending). It's worth noting that self-connections could be established when and only when a node existed in successive snapshots.

Self-connections in TSSN can make the random walk across successive snapshots, capturing the correlation between different snapshots, which may result in more appropriate embedding. For simplicity, we define a four-tuple e = (u, v, w, t) in TSSN: for $\forall e \in E, Src(e) = u, Dst(e) = v, W(e) = w,$ T(e) = t, where u is the source vertex, v is the target vertex, w is the weight (number of emails) and t is the time accessibility. Let $\eta_+:\mathbb{R}\to\mathbb{Z}^+$ be a function that maps each vertex to an index based on the time order t, i.e., for a given vertex u in snapshot G_i , we have $\eta_+(u) = i$. Therefore, we can design a sign function for each link in TSSN: $T(e) = \eta_{+}(v) - \eta_{+}(u) \in \{-1, 0, 1\}$, where v is the target vertex and u is the source vertex, to define the time accessibility of v from u, i.e., v is time accessible from u if and only if the corresponding $T(e) \geq 0$. Now we can define the temporal walk as follows.

Definition 2 (**Temporal Walk**). In TSSN, a temporal walk from vertex v_1 to vertex v_l is an l-length sequence of vertices

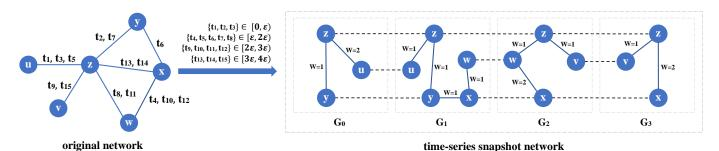


Fig. 2: The detailed construction of time-series snapshot network (TSSN). Dashed lines represent the self-connections, and solid lines denote the connection of pairwise vertices in the same snapshot.

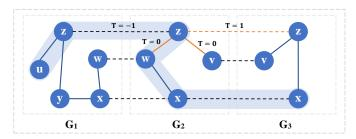


Fig. 3: The blue block represents a valid temporal walk path starting in vertex u in G_1 . Accessible edges of a vertex z in snapshot G_2 denoted as $L_t(z)$. Note that $L_t(z)$ are orange lines where accessible edges only appear in the current and nearby following snapshots.

together with a sequence of (l-1) edges $\{e_1, e_2, \dots, e_{l-1}\}$, where $Src(e_i) = v_i$, $Dst(e_i) = v_{i+1}$, and $T(e_i) \geq 0$, for $1 \leq i \leq (l-1)$.

In order to sample such temporal walks, we further define accessible edge in TSSN as follows.

Definition 3 (Accessible Edge). Given a TSSN G = (V, E), the set of accessible edges for a vertex v is defined as:

$$L_t(v) = \{e \mid Src(e) = v, T(e) > 0\}$$

An example of accessible edge and temporal walk is presented in Fig. 3. Next, we will introduce different sampling biases by formulating the selection probability for each accessible edge $e \in L_t(v)$, and present a sampling strategy by combining these biases.

B. Temporal Biased Walk

Based on the definitions in Sec. IV-A, we design a secondorder neighborhood sampling strategy s to choose accessible edges. The search strategy is the joint transition probability we proposed, which is composed of the static edge weight, the structural transition probability, the temporal transition probability, and the role-based transition probability.

Traditionally, for a given vertex v, we can perform a simple random walk. Let $Dst(e_i)$ denotes the ith vertex in the temporal walk sequence $N_s(v)$ and random walk resides at vertex c. Thus each accessible edge $e \in L_t(c)$ can be assigned

the selection probability:

$$P(e) = \frac{W(e)}{\sum_{e' \in L_t(c)} W(e')} \tag{1}$$

where W(e) is the weight between vertex c and its temporal neighbor x, and $L_t(c)$ denotes the set of accessible edges of for vertex c. As illustrated in Sec. III, interactions (edge weights) exhibit some differences per role in the Apache email network. Thus we can use this simplest way to bias our temporal random walk, which is to sample the next vertex based on the static edge weight W(e).

However, this simple way does not explain the network structure nor can it help us explore different types of neighbors in the whole network. When the links are relatively sparse in the network, this strategy may get affected easily. Therefore, we propose a second-order temporal random walk method. In the proposed method, we introduce a joint transfer probability, which is composed of the static edge weight, the structural transition probability, the temporal transition probability, and the role-based transition probability for each source vertex's valid accessible edges. Suppose there is a random walk resides at vertex c, and the last traversed vertex is t. We calculate the latter three transition probabilities of the vertex c's temporal accessible edges as follows.

Structural Transition Probability: We define the structural transition probability with return parameter r and inout parameter q similar to [33]. For each valid accessible edge $e \in L_t(c)$, we set the unnormalized structural transition probability to $P_S(e) = \psi_S(e) \cdot W(e)$ with

$$\psi_S(e) = \begin{cases} 1/q, & d_{tx} = 2\\ 1, & d_{tx} = 1\\ 1/r, & d_{tx} = 0 \end{cases}$$
 (2)

where $d_{tx} \in \{0,1,2\}$ denotes the shortest path distance between vertex t and x.

It is worth noticing that the initial in-out parameter q and return parameter r jointly determine each vertex's search direction. Our method, like [33], [40], uses the return parameter r and in-out parameter q to control how fast the walk explores and leaves the neighborhood of starting vertex.

Temporal Transition Probability: Apart from the structural features, the temporal information also counts for much in the vertex representation learning. When we divide the whole network into different snapshots based on time span,

each snapshot represents a part of the network structure and the gradual change of time slice reflects the evolution process of network. Ignoring the correlation information that exists between two snapshots at consecutive time steps may cause the loss of temporal information. Hence, we propose temporal transition probability to capture vertex's behavior changes in different snapshots. In this case, the probability of selecting each edge $e \in L_t(c)$ can be given as:

$$P_T(e) = \frac{\psi_T(e)}{\sum_{e' \in L_t(c)} \psi_T(e')},$$
 (3)

where $\psi_T(e)$ is expressed as

$$\psi_T(e) = \begin{cases} \alpha, & T(e) > 0\\ 1 - \alpha, & T(e) = 0 \end{cases}$$
 (4)

Here, the temporal bias α $(0.1 \le \alpha \le 0.9)$ decides whether the temporal walk resides on the current snapshot or transfers to the next.

Role-Based Transition Probability: Every role has a different communication tendency as illustrated in Sec. III-B, which means that the individuals may be more inclined to communicate with those of the same role or the opposite. To explore more various temporal neighbors of a role via communication tendency, we consider both unbiased and biased sampling strategies as follows.

• Role Unbiased Sampling (RUS). It assumes that each accessible edge $e \in L_t(c)$ of vertex c has the same probability to be sampled:

$$P_R(e) = \frac{1}{|L_t(c)|}$$
 (5)

• Role Biased Sampling (RBS). We have role bias parameter β (0.1 $\leq \beta \leq$ 0.9) to control whether the temporal walk is toward the same type of vertices or different. The biased transition probability of each $e \in L_t(c)$ is then defined as:

$$P_R(e) = \frac{\psi_R(e)}{\sum_{e' \in L_t(e)} \psi_R(e')},$$
 (6)

where $\psi_R(e)$ is set to

$$\psi_R(e) = \begin{cases} \beta, & \omega(t) = \omega(x) \\ 1 - \beta, & \omega(t) \neq \omega(x) \end{cases}$$
 (7)

with $\omega(v)$ denoting vertex v's real identity, i.e., user or developer, t being the last traversed vertex, and x = Dst(e).

Joint Transition Probability: Now, we normalize the aforementioned structural transition probability, temporal transition probability, and role-based transition probability, and then combine them as one. Finally, each edge $e \in L_t(c)$ can be assigned the selection probability:

$$P(e) = P_S(e) P_T(e) P_R(e).$$
 (8)

Based on the joint transition probability, we propose a second-order neighborhood sampling strategy s which can help each vertex find a suitable search direction and get its optimal temporal accessible edges. In each vertex's temporal walk, the in-out parameter q, return parameter r, temporal bias α and role bias β jointly determine the search direction.

The return parameter r mainly controls the probability of the source vertex revisiting the last traversed vertex. When ris small, it would keep the walk close to the source vertex. On the other hand, setting it to a large value ensures that the walk is less likely to be the already visited vertices. The parameter q prefers to consider searching for different types of inward and outward vertices structurally. The definition of an inward (or outward) vertice is based on whether there is a link with the last traversed vertice. When q > 1, the next walk of the source vertex is more inclined to return to the source vertex, which is more like a local exploration like the BFS behavior. When q < 1, the next vertex is more likely to walk away from the source vertex. This method can make the source vertex explore a wider range of vertices, which is a kind of approximate DFS behavior. By adjusting the parameter q, we allow our search direction to combine BFS with DFS. On the whole, the in-out parameter q and return parameter r control the search direction in spatial domain simultaneously.

Temporal bias α decides the temporal search orientation: resides on current snapshot or move to next snapshot. If α is small, the temporal walk is more inclined to stay in the current snapshot, otherwise the walk favors edges appearing in future snapshot. This helps to explore changes in vertices' interaction during very different time periods as the network evolves. Role bias β control vertex's communication tendency. If β is large, the temporal walk is more likely to traverse the same type of vertices as the source vertex, otherwise the walk encourages the exploration of vertices of different type.

C. Learning Temporal Network Embeddings

Our goal is to obtain a mapping function $f:V\to\mathbb{R}^d$, which maps a given vertex to a d-dimensional representation. For a vertex $v\in V$, let $N_s(v)$ denotes the set of temporal neighbors that are generated according to the search strategy s, and $f_t(v)$ is the representation of vertex v in snapshot G_t . Our objective function maximizes the log-probability of observing $N_s(v)$ and historical embedding $f_t(v)$ for the vertex v conditioned on its representation:

$$\max_{f} \sum_{v \in V} \log(Pr(N_s(v), f_t(v) | f(v))). \tag{9}$$

We assume that the temporal neighbors in $N_s(v)$ and the vertex's historical representations $f_t(v)$ are independent of each other. Accordingly, we factorize the formula:

$$\log(Pr(N_s(v), f_t(v) | f(v))) = \log(\prod_{u_i \in N_s(v)} Pr(u_i | f(v))) + \log(Pr(f_t(v) | f(v))).$$
(10)

Based on the network analysis, we can see that the likelihood of observing a source vertex is independent of observing any other and the definition of neighborhood vertices is symmetric [33]. Therefore, we factorize the likelihood of observing temporal neighbors and model the likelihood of every source-neighborhood vertex pair as a softmax unit that is parametrized by a dot product of their mapping features. Learning representations using random walk has proved to measure better graph proximity, and thereby improving the performance [23], [41]. Hence, we use random walk to learn the conditional probability of observing a vertex u_i given the learned representation f(v) as follows:

$$Pr(u_i | f(v)) = \frac{\exp(f(u_i) f(v))}{\sum_{n \in V} \exp(f(n) f(v))},$$
 (11)

where $u_i \in N_s(v)$ is the *i*th neighbor of vertex v. With the above hypothesis, the objective function in Eq. (9) can be described as:

$$\max_{f} \sum_{v \in V} \log \left(\prod_{u_i \in N_s(v)} \frac{\exp(f(u_i) f(v))}{\sum_{n \in V} \exp(f(n) f(v))} \right) + \log(\Pr(f_t(v) | f(v))).$$
(12)

Considering the complexity of this objective function, we use negative sampling strategy to approximate it [42]. The stochastic gradient descent (SGD) [43] method is used to iteratively update the objective function.

Due to the nonlinear nature of real-world networks, we define a novel search strategy s that samples different temporal neighbors of a given source vertex v. The temporal neighbors $N_s(v)$ are not restricted to just nearest neighbors but also have vastly structural similarity with the source vertex in spatial and temporal domains simultaneously. While the above seems to just consider the process of network topological properties, it actually takes into account the role's real identity to get more informative representations.

Algorithm 1: Partner Recommendation

```
Input: temporal graph G = (V, E), return r, in-out q,
   temporal bias \alpha, role bias \beta, time span \epsilon, dimension d,
   walks per vertex w, walk length l, window size k
   Output: f(v) for \forall v \in V
1 Initialize set of temporal walks N_s to \emptyset
2 G' = \text{CreateTSSN}(G, \epsilon)
3 for iter=1 to w do
       for all vertex v \in V do
4
           P = Precompute Transition Probability(G', r, q,
 5
           walk = TemporalBiasedWalk(G', v, l, P)
 6
           Append walk to N_s
       end
 8
9 end
10 f = \text{StochasticGradientDescent}(k, d, N_s)
11 return f \in \mathbb{R}^{|V| \times d}
```

In Algorithm 1, we propose the framework to learn timepreserving embeddings in TSSN. Our procedure in Algorithm 1 generalizes the Skip-Gram architecture to learn timeseries snapshot network embeddings. In this biased random walk, every start vertex has a unique search strategy. The three phases of temporal biased walk (Algorithm 2), i.e., preprocessing to compute joint transition probability, random walk simulations, and optimization using SGD, are executed sequentially. Each phase is parallelizable and can be executed asynchronously, which contributes to the overall scalability of TBW. Furthermore, TBW can be easily used for other deep graph models since the temporal walks can serve as input

Algorithm 2: Temporal Biased Walk

```
Input: time-series snapshot network G', start vertex u,
          walk length l, transition probability P
  Output: temporal walk walk
1 Initialize walk to [u], walk_e to \emptyset
2 for iter=1 to l do
      if len(walk) == 1 then
          curr = walk[-1]
4
          e = AliasNodeSample(curr, P)
5
6
          Append e to walk_e, append Dst(e) to walk
7
      end
      else
8
          curr_e = walk_e[-1]
          e = AliasEdgeSample(curr_e, P)
10
          Append e to walk_e, append Dst(e) to walk
11
      end
12
13 end
14 return walk
```

vectors for neural networks. There are many random walk methods that can be adapted in TSSN because it is not tied to any particular approach.

Now, we analyze the corresponding computational complexity. The average number of vertices in each snapshot and the time order in the original network are represented by $|\overline{V}|$ and t, respectively. According to the definition of TSSN, the time complexity in transforming the original network to TSSN is at most $\mathcal{O}(t\cdot|\overline{V}|)$. Let \overline{D} be the average degree of each snapshot. For each vertex visited in a random walk of maximum length l, Algorithm 1 needs to consider all neighbors of that vertex and then update transition probabilities. Therefore, the time for both accessing and updating transition probabilities is $\mathcal{O}(l\cdot(\overline{D}+|\overline{V}|))$ and the time complexity for vertices in all snapshots is around $\mathcal{O}(l\cdot(\overline{D}+|\overline{V}|))\cdot t)$.

V. EXPERIMENTS ON APACHE

A. Experiment Setup

We compare the performance of TBW with six random walk based network embedding methods. And the basic settings are described as follows:

- LINE [32] preserves both the local and global network structures through modeling vertex co-occurrence probability and conditional probability. The final representation for each vertex in this work is created by second-order representation.
- BiasedWalk [34] is a random walk based sampling method, which can behave as Breath-First-Search (BFS) and Depth-First-Search (DFS) sampling, in order to capture the homogeneity and role equivalence between vertices in the network. We set the parameters to the provided defaults.
- DeepWalk [31] is the first vertex embedding method that obtains vertices context via random walks, which uses Skip-Gram model and uniform random walks to learn the neighborhood structure of the graph.

- Node2vec [33] keeps the neighborhood of vertices to learn the vertex representation in the network, and it achieves a balance between homophily and structural equivalence. The ranges of its hyper parameters in this paper are set to $p,q \in \{0.5,1,2\}$.
- **Dynnode2vec** [36] is an embedding method using temporal information based on [33] that can capture evolving patterns in temporal networks. It uses evolving random walks and initializes the current graph embedding with previous embedding vectors.
- CTDNE [37] is a general framework for incorporating temporal information into network embedding methods, which is based on random walk and stipulates that the timestamp of the next edge in the walk must be larger than that of the current edge.

We take one month as the time span to construct TSSN for each dataset and conduct our partner recommendation experiments with TBW. For all random walk based embedding methods, including ours, we utilize the same hyper-parameter setting (the number of walks per vertex w = 10, the length of walk l = 80, and the size of context window k = 5). To guarantee $d \ll D$ (D is the number of network vertices), we set the dimension d = 128 for all datasets and methods. After the embeddings are learned for each vertex, we use average operation on the learned embedding vectors of pairwise vertices to compute the feature vector for the corresponding edge. For all baselines, we implement experiments by using a one-vs-rest logistic regression classifier with hold-out validation of 25% on Apache datasets. Experiments are repeated for 10 random seed initializations and the average performance (AUC) is reported. In the following experiments, our hyper-parameters set as follows: return parameter r and in-out parameter q are grid searched in $\{0.5, 1, 2\}$, temporal bias α and role bias β vary in [0.1, 0.9].

B. Partner Recommendation

We treat the partner recommendation problem as a link prediction task between two roles in the Apache community: users and developers. We adopt the following recommendation strategy to investigate the desirability for those in need, i.e., for a given user/developer, we make a random recommendation to the target without considering their roles. Partner recommendation can be divided into traditional partner recommendation and time-preserving partner recommendation, i.e., traditional link prediction and temporal link prediction. The traditional partner recommendation refers to the use of all information to recommend partners, while time-preserving partner recommendation refers to the use of historical information for current participants to make recommendations, which is more practical. Before the experiments, we hide a certain fraction of individuals' connections in the email network for a given project, and our goal is to predict these missing connections so as to achieve the recommendation via link prediction.

For traditional partner recommendation, we first randomly hide 25% of links in the original network as the ground truth and use the remaining to train all network embedding models. The test set consists of the hidden 25% links in the

original network as positive samples, and the same number of disconnected vertex pairs are randomly selected as negative samples. Table IV shows the performance of all the compared methods on traditional partner recommendation. To make the model more practical, we use the historical data to predict future edges (time-preserving partner recommendation), i.e., we first sort the edges by time (ascending) and use the first 75% to create email network for the representation learning. The remaining 25% are considered as positive samples and an equal number of disconnected vertex pairs are randomly chosen as negative samples. The time-preserving partner recommendation results are given in Table V.

From Table IV and Table V, we can observe that, generally, temporal methods achieve significantly better performance over static baselines in most cases, which is reasonable since static methods totally ignore temporal information. However, baseline temporal methods may also perform poorly in some projects with non-uniform distribution of activities while our method is relatively stable across different projects. In fact, our TBW performs the best in most cases with the average AUC above 0.9 for both traditional and time-preserving partner recommendation. Such superiority is partly due to the role information integrated in our method, which help TBW learn appropriate and meaningful user/developer behavioral characteristics. Moreover, the outstanding performance of TBW also suggests that our TSSN could be more informative than the traditional temporal network, which better combines spatial and temporal properties and thus improves TBW to certain extent. It is worth noting that our TSSN model is quite general, i.e., many other random walk based approaches can also be generalized by using our proposed TSSN [44], [45], [46], and can be applied in many other applications beyond OSS.

C. Parameter Sensitivity

Here, we mainly focus on the effects of role bias β and temporal bias α on the performance of TBW, since these two parameters are newly introduced in our method. The other parameters are set as follows: the in–out parameter q and the return parameter r are grid searched in $\{0.5, 1, 2\}$, the number of walks w=10, the walk length l=80, $\alpha=0.5$, $\beta=0$.

As shown in Fig. 1, we find that individuals in most projects are more likely to contact those of different roles. Thus we first investigate the effect of role bias β which varies in [0.1,0.9]. The results of random recommendation are shown in Fig. 4, where we can see that, generally, the link prediction performance steadily improves as role bias β decreases. Since smaller β encourages exploration of multiple types of vertices, this result validates again that, in OSS projects, users always seek developers for help, while developers are inclined to share knowledge with users. Therefore, we need choose smaller role bias β to address this tendency, so as to improve the recommendation performance.

Besides, we further vary the temporal bias α in [0.1,0.9], to investigate how this parameter influences the recommendation performance. The results are shown in Fig. 5, where we can see that the link prediction performance decreases as the temporal bias α increases. This may be because a larger α

Table IV: AUC scores for traditional partner recommendation across different roles.

Project	LINE	BiasedWalk	DeepWalk	Node2vec	Dynnode2vec	CTDNE	TBW
Airflow	0.8214	0.8645	0.8631	0.8909	0.8671	0.8540	0.9211
Beam	0.9072	0.9243	0.9146	0.9197	0.9102	0.9420	0.9526
CarbonData	0.8631	0.8613	0.8387	0.8669	0.8546	0.7668	0.9060
Cordova	0.8765	0.9308	0.9345	0.9371	0.9287	0.9267	0.9536
Geode	0.8316	0.8598	0.8551	0.8468	0.8657	0.8776	0.8947
HAWQ	0.8175	0.8125	0.7943	0.8029	0.8511	0.8681	0.8842
Impala	0.8512	0.8672	0.8479	0.8643	0.8626	0.8564	0.9041
Metron	0.8393	0.8072	0.8158	0.7828	0.8466	0.7849	0.8740
Spark	0.8000	0.8198	0.8167	0.8362	0.8305	0.8277	0.8670
Zeppelin	0.8379	0.8996	0.8935	0.8945	0.9042	0.9025	0.9365
Avg	0.8446	0.8647	0.8574	0.8642	0.8721	0.8607	0.9094

Table V: AUC scores for time-preserving partner recommendation across different roles.

Project	LINE	BiasedWalk	DeepWalk	Node2vec	Dynnode2vec	CTDNE	TBW
Airflow	0.8546	0.8882	0.9000	0.9189	0.9309	0.8513	0.9404
Beam	0.9319	0.8880	0.8497	0.8885	0.9420	0.8542	0.9513
CarbonData	0.8354	0.8244	0.8085	0.8462	0.8751	0.8665	0.9040
Cordova	0.8952	0.9383	0.9423	0.9548	0.9632	0.9679	0.9577
Geode	0.8922	0.9125	0.8949	0.9119	0.9237	0.9378	0.9396
HAWQ	0.7616	0.7333	0.6945	0.7634	0.8071	0.8441	0.8607
Impala	0.8621	0.7506	0.5945	0.7267	0.8507	0.7885	0.8838
Metron	0.8947	0.8736	0.8367	0.8699	0.9265	0.8040	0.9400
Spark	0.7771	0.8415	0.8191	0.8449	0.8609	0.7248	0.8838
Zeppelin	0.8679	0.9152	0.8898	0.9138	0.9352	0.9551	0.9379
Avg	0.8573	0.8566	0.8230	0.8639	0.9015	0.8594	0.9199

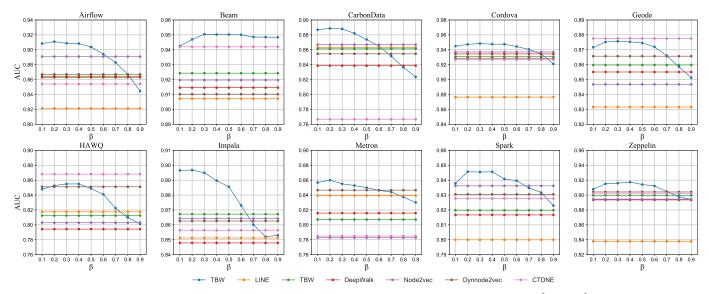


Fig. 4: The performance of TBW as function of role bias β which varies in [0.1, 0.9].

usually causes a faster transfer to the next snapshot, resulting in incomplete sampling in the current snapshot. Therefore, in this work, a small temporal bias is preferred to capture enough structural information in different snapshots, so as to ensure an acceptable recommendation result.

More interestingly, we find that, for the projects Carbon-Data, HAWQ, and Metron, AUC increases as α changes from

0.8 to 0.9, reversing the general trend. We thus double check the data and find that these projects are relatively active, but there is little email activity in several months. Such non-uniform distribution of activities may lead to this abnormal phenomenon. An alternative way is to choose a fixed number of activities, rather than a fixed time window, to establish TSSN, so that the sizes of snapshot networks could be more

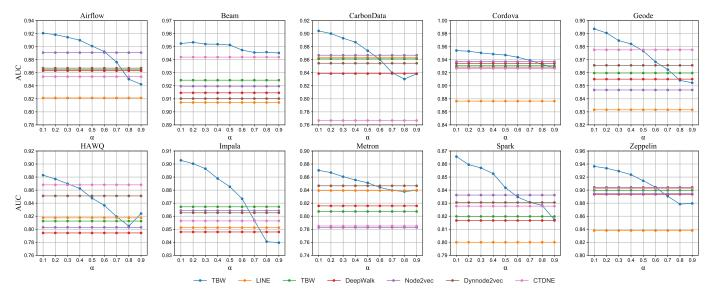


Fig. 5: The performance of TBW as function of temporal bias α which varies in [0.1, 0.9].

similar, leading to a clearer trend. In fact, we adopt this method on the projects HAWQ, CarbonData, and Metron, and the above abnormal phenomenon indeed disappears.

D. Insight after Partner Recommendation

The above experimental results clearly show that our TSSN model together with TBW, which integrates temporal information, structural information, and role information, can significantly improve the performance of partner recommendation in OSS. Such precise partner recommendation is critical for the efficiency and flourishing of OSS community. On one hand, for those projects with more email activities, recommending partners to those in need can prevent them from searching in the information explosion mailing list; while on the other hand, for those projects with fewer email activities, making partner recommendation can stimulate developers to participate in further development, and thus may dramatically increase their productivity on the projects.

Now, we discuss some cases of behavioral similarity for true positive, false positive, true negative, and false negative, as shown in Fig. 6. For the case of true positive, we make successful partner recommendation for those individuals have similar behaviors. For instance, Kevin Hawkin and Brain LeRoux are both central individuals in the social network, i.e., several individuals ask them for help, and most of their communication targets are overlapping, thus we can recommend each other for them due to their structural similarity. For Paris and Kevin Hawkins, although there are email exchanges between them, our method cannot capture the similarity of their behaviors since Paris has too few email behaviors, resulting in false positive. For those disconnected individuals, e.g., Kevin Hawkins and Thomas Bradford, one is the central individual while the other is marginal. Their communication targets are quite different, resulting in the low behavioral similarity between them, and thus our method predicts there is no link between them. In fact, they indeed do not have email exchanges in reality, leading to false negative. For the

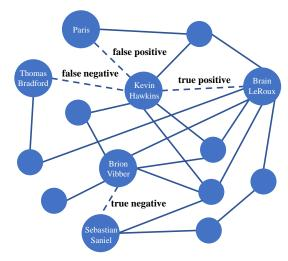


Fig. 6: Some cases of behavioral similarity in project Cordova.

case of true negative, Brion Vibber and Sebastian Saniel have one same communication target, since Sebastian Saniel only has two neighbors, our approach thinks Brion Vibber and Sebastian Saniel should be connected to each other, while in reality they are not.

VI. THREATS TO VALIDITY

First, only 10 OSS projects are selected from the same foundation. Although they contain most developers and email exchanges among all the graduated projects, such choice may limit the generalization of the results. Our proposed method therefore needs to be tested on a greater variety of OSS projects, and even other communities, to validate the generalization of TSSN model.

Second, we only consider email communication here, while in fact individuals may coordinate their work via other communication tools. Therefore, if possible, other types of communication could also be considered in future work to make the study more comprehensive. Third, in OSS projects, participants may have different aliases and email addresses. To accurately scale an individual's activity, we introduce identity matching to merge different aliases. The proposed de-aliasing algorithm might introduce extra noises. Alternative de-aliasing methods [14], [47] could be adopted together to further improve the matching precision so as to reduce noises.

However, such incompleteness of data, e.g., can't get email activity between all individuals or correctly identify an individual in multiple aliases, may influence all the embedding and link prediction methods. Therefore, the outstanding performance of our TSSN model in this paper still partly validates its general effectiveness, which could be further proved on more comprehensive datasets in the future.

VII. CONCLUSION

In this paper, we model partner recommendation across different roles as link prediction task in OSS email networks. Particularly, we construct TSSN to retain both temporal and structural information of email network. And then, we propose a random walk embedding method namely TBW, to make recommendation by leveraging embeddings learned from structural properties, temporal information, and individual real identities. Furthermore, we adopt TBW for link prediction on realistic OSS email networks, and compare our method with a number of random walk based embedding methods. Experimental results demonstrate the effectiveness of our method and indicate that TSSN can better capture the temporal information of email networks. For future work, we hope to apply deep learning methods to expand our methods, and utilize OSS unique code repositories to establish social-technical TSSN so as to further improve partner recommendation.

REFERENCES

- F. Fronchetti, I. Wiese, G. Pinto, and I. Steinmacher, "What attracts newcomers to onboard on oss projects? tl; dr: Popularity," in *IFIP International Conference on Open Source Systems*. Springer, 2019, pp. 91–103.
- [2] I. Steinmacher, I. S. Wiese, T. Conte, M. A. Gerosa, and D. Redmiles, "The hard life of open source software project newcomers," in *Proceedings of the 7th international workshop on cooperative and human aspects of software engineering*, 2014, pp. 72–78.
- [3] X. Xia, D. Lo, X. Wang, and X. Yang, "Who should review this change," Proc. of ICSME, Bremen, Germany, 2015.
- [4] Y. Yu, H. Wang, G. Yin, and C. X. Ling, "Who should review this pull-request: Reviewer recommendation to expedite crowd collaboration," in 2014 21st Asia-Pacific Software Engineering Conference, vol. 1. IEEE, 2014, pp. 335–342.
- [5] M. Fejzer, P. Przymus, and K. Stencel, "Profile based recommendation of code reviewers," *Journal of Intelligent Information Systems*, vol. 50, no. 3, pp. 597–619, 2018.
- [6] I. Steinmacher, M. A. Gerosa, and D. Redmiles, "Attracting, onboarding, and retaining newcomer developers in open source software projects," in Workshop on Global Software Development in a CSCW Perspective, 2014.
- [7] I. Steinmacher, M. A. G. Silva, M. A. Gerosa, and D. F. Redmiles, "A systematic literature review on the barriers faced by newcomers to open source software projects," *Information and Software Technology*, vol. 59, pp. 67–85, 2015.
- [8] I. Steinmacher, A. P. Chaves, T. U. Conte, and M. A. Gerosa, "Preliminary empirical identification of barriers faced by newcomers to open source software projects," in 2014 Brazilian Symposium on Software Engineering. IEEE, 2014, pp. 51–60.

- [9] I. Steinmacher, I. Wiese, A. P. Chaves, and M. A. Gerosa, "Why do newcomers abandon open source software projects?" in 2013 6th International Workshop on Cooperative and Human Aspects of Software Engineering (CHASE). IEEE, 2013, pp. 25–32.
- [10] A. S. Foundation, "Available mailing lists," http://mail-archives.apache. org/mod_mbox/airflow-users/201905.mbox/browser, 2019.
- [11] J. Liao, G. Yang, D. Kavaler, V. Filkov, and P. Devanbu, "Status, identity, and language: A study of issue discussions in github," *PloS one*, vol. 14, no. 6, p. e0215059, 2019.
- [12] A. Guzzi, A. Bacchelli, M. Lanza, M. Pinzger, and A. Van Deursen, "Communication in open source software development mailing lists," in 2013 10th Working Conference on Mining Software Repositories (MSR). IEEE, 2013, pp. 277–286.
- [13] E. Shihab, N. Bettenburg, B. Adams, and A. E. Hassan, "On the central role of mailing lists in open source projects: An exploratory study," in *JSAI International Symposium on Artificial Intelligence*. Springer, 2009, pp. 91–103.
- [14] C. Bird, A. Gourley, P. Devanbu, M. Gertz, and A. Swaminathan, "Mining email social networks," in *Proceedings of the 2006 international workshop on Mining software repositories*, 2006, pp. 137–143.
- [15] C. Bird, D. Pattison, R. D'Souza, V. Filkov, and P. Devanbu, "Latent social structure in open source projects," in *Proceedings of the 16th* ACM SIGSOFT International Symposium on Foundations of software engineering, 2008, pp. 24–35.
- [16] Q. Xuan, M. Gharehyazie, P. T. Devanbu, and V. Filkov, "Measuring the effect of social communications on individual working rhythms: A case study of open source software," in 2012 International Conference on Social Informatics. IEEE, 2012, pp. 78–85.
- [17] Q. Xuan and V. Filkov, "Building it together: Synchronous development in oss," in *Proceedings of the 36th International Conference on Software Engineering*, 2014, pp. 222–233.
- [18] J. B. Lee, A. Ihara, A. Monden, and K.-i. Matsumoto, "Patch reviewer recommendation in oss projects." in APSEC (2), 2013, pp. 1–6.
- [19] A. Ouni, R. G. Kula, and K. Inoue, "Search-based peer reviewers recommendation in modern code review," in 2016 IEEE International Conference on Software Maintenance and Evolution (ICSME). IEEE, 2016, pp. 367–377.
- [20] H. Kagdi and D. Poshyvanyk, "Who can help me with this change request?" in 2009 IEEE 17th International Conference on Program Comprehension. IEEE, 2009, pp. 273–277.
- [21] C. Fu, M. Zhou, Q. Xuan, and H.-X. Hu, "Expert recommendation in oss projects based on knowledge embedding," in 2017 International Workshop on Complex Systems and Networks (IWCSN). IEEE, 2017, pp. 149–155.
- [22] P. Cui, X. Wang, J. Pei, and W. Zhu, "A survey on network embedding," IEEE Transactions on Knowledge and Data Engineering, vol. 31, no. 5, pp. 833–852, 2018.
- [23] W. L. Hamilton, R. Ying, and J. Leskovec, "Representation learning on graphs: Methods and applications," arXiv preprint arXiv:1709.05584, 2017.
- [24] S. Fortunato, "Community detection in graphs," *Physics reports*, vol. 486, no. 3-5, pp. 75–174, 2010.
- [25] L. Lü and T. Zhou, "Link prediction in complex networks: A survey," Physica A: statistical mechanics and its applications, vol. 390, no. 6, pp. 1150–1170, 2011.
- [26] R. Rossi and J. Neville, "Time-evolving relational classification and ensemble methods," in *Pacific-Asia Conference on Knowledge Discovery* and Data Mining. Springer, 2012, pp. 1–13.
- [27] T. Mikolov, K. Chen, G. Corrado, and J. Dean, "Efficient estimation of word representations in vector space," arXiv preprint arXiv:1301.3781, 2013.
- [28] X. Rong, "word2vec parameter learning explained," arXiv preprint arXiv:1411.2738, 2014.
- [29] F. Chung, "Random walks and local cuts in graphs," *Linear Algebra and its applications*, vol. 423, no. 1, pp. 22–32, 2007.
- [30] A. Mohan and K. Pramod, "Network representation learning: Models, methods and applications," SN Applied Sciences, vol. 1, no. 9, p. 1014, 2019.
- [31] B. Perozzi, R. Al-Rfou, and S. Skiena, "Deepwalk: Online learning of social representations," in *Proceedings of the 20th ACM SIGKDD* international conference on Knowledge discovery and data mining, 2014, pp. 701–710.
- [32] J. Tang, M. Qu, M. Wang, M. Zhang, J. Yan, and Q. Mei, "Line: Large-scale information network embedding," in *Proceedings of the 24th international conference on world wide web*, 2015, pp. 1067–1077.

- [33] A. Grover and J. Leskovec, "node2vec: Scalable feature learning for networks," in *Proceedings of the 22nd ACM SIGKDD international* conference on Knowledge discovery and data mining, 2016, pp. 855– 864
- [34] D. Nguyen and F. D. Malliaros, "Biasedwalk: Biased sampling for representation learning on graphs," in 2018 IEEE International Conference on Big Data (Big Data). IEEE, 2018, pp. 4045–4053.
- [35] U. G. Acer, P. Drineas, and A. A. Abouzeid, "Random walks in time-graphs," in *Proceedings of the Second International Workshop on Mobile Opportunistic Networking*, 2010, pp. 93–100.
- [36] S. Mahdavi, S. Khoshraftar, and A. An, "dynnode2vec: Scalable dynamic network embedding," in 2018 IEEE International Conference on Big Data (Big Data). IEEE, 2018, pp. 3762–3765.
- [37] G. H. Nguyen, J. B. Lee, R. A. Rossi, N. K. Ahmed, E. Koh, and S. Kim, "Continuous-time dynamic network embeddings," in *Companion Proceedings of the The Web Conference* 2018, 2018, pp. 969–976.
- [38] J. B. Lee, G. Nguyen, R. A. Rossi, N. K. Ahmed, E. Koh, and S. Kim, "Temporal network representation learning," arXiv preprint arXiv:1904.06449, 2019.
- [39] Y. Kamei, S. Matsumoto, H. Maeshima, Y. Onishi, M. Ohira, and K.i. Matsumoto, "Analysis of coordination between developers and users in the apache community," in *IFIP International Conference on Open Source Systems*. Springer, 2008, pp. 81–92.
- [40] J. Chen, Y. Wu, X. Xu, H. Zheng, Z. Ruan, and Q. Xuan, "Pso-ane: Adaptive network embedding with particle swarm optimization," *IEEE Transactions on Computational Social Systems*, vol. 6, no. 4, pp. 649–659, 2019.
- [41] P. Goyal and E. Ferrara, "Graph embedding techniques, applications, and performance: A survey," *Knowledge-Based Systems*, vol. 151, pp. 78–94, 2018.
- [42] T. Mikolov, I. Sutskever, K. Chen, G. S. Corrado, and J. Dean, "Distributed representations of words and phrases and their compositionality," in *Advances in neural information processing systems*, 2013, pp. 3111–3119.
- [43] L. Bottou, "Large-scale machine learning with stochastic gradient descent," in *Proceedings of COMPSTAT'2010*. Springer, 2010, pp. 177–186.
- [44] S. Cavallari, V. W. Zheng, H. Cai, K. C.-C. Chang, and E. Cambria, "Learning community embedding with community detection and node embedding on graphs," in *Proceedings of the 2017 ACM on Conference* on Information and Knowledge Management, 2017, pp. 377–386.
- [45] Y. Dong, N. V. Chawla, and A. Swami, "metapath2vec: Scalable representation learning for heterogeneous networks," in *Proceedings of the 23rd ACM SIGKDD international conference on knowledge discovery and data mining*, 2017, pp. 135–144.
- [46] L. F. Ribeiro, P. H. Saverese, and D. R. Figueiredo, "struc2vec: Learning node representations from structural identity," in *Proceedings of the 23rd ACM SIGKDD international conference on knowledge discovery and data mining*, 2017, pp. 385–394.
- [47] I. S. Wiese, J. T. Da Silva, I. Steinmacher, C. Treude, and M. A. Gerosa, "Who is who in the mailing list? comparing six disambiguation heuristics to identify multiple addresses of a participant," in 2016 IEEE international conference on software maintenance and evolution (ICSME). IEEE, 2016, pp. 345–355.



Jinyin Chen received BS and PhD degrees from Zhejiang University of Technology, Hangzhou, China, in 2004 and 2009, respectively. She studied evolutionary computing in Ashikaga Institute of Technology, Japan in 2005 and 2006. She is currently an associate professor in college of information engineering, Zhejiang University of Technology. Her research interests include evolutionary computing, data mining and deep learning algorithm.



Jian Zhang received B.S. degree in automation from Zhejiang University of Technology, Hangzhou, China, in 2017. He is currently working toward the doctor' degree in the college of information and engineering, Zhejiang University of Technology, Hangzhou, China. He is currently focusing on network analysis and graph neural networks.



Xincheng Shu received the B.S. and M.Sc degree from Zhejiang University of Technology, Hangzhou, China, in 2017 and 2020, respectively. He is currently pursing the Ph.D. degree with the control science and engineering, Zhejiang University of Technology. His research interests include information diffusion and machine learning.



Yunyi Xie received BS degree from Shaoxing University, Shaoxing, China, in 2019. She is currently pursuing the MS degree at College of Information Engineering, Zhejiang University of Technology, Hangzhou, China. Her current research interests include social network analysis and open source software data research.



Qi Xuan (M'18) received the BS and PhD degrees in control theory and engineering from Zhejiang University, Hangzhou, China in 2003 and 2008, respectively. He was a Post-Doctoral Researcher with the Department of Information Science and Electronic Engineering, Zhejiang University, Hangzhou, China from 2008 to 2010, and a Research Assistant with the Department of Electronic Engineering, City University of Hong Kong, Hong Kong SAR, China in 2010 and 2017. From 2012 to 2014, he was a Postdoctoral Fellow with the Department of

Computer Science, University of California at Davis, USA. He is currently a Professor with the College of Information Engineering, Zhejiang University of Technology. His current research interests include network-based algorithms design, social networks, data mining, cyberspace security, machine learning, and computer vision.