ARRAMON: A Joint Navigation-Assembly Instruction Interpretation Task in Dynamic Environments

Hyounghun Kim Abhay Zala Graham Burri Hao Tan Mohit Bansal UNC Chapel Hill

{hyounghk, aszala, ghburri, airsplay, mbansal}@cs.unc.edu

Abstract

For embodied agents, navigation is an important ability but not an isolated goal. Agents are also expected to perform specific tasks after reaching the target location, such as picking up objects and assembling them into a particular arrangement. We combine Vision-and-Language Navigation, assembling of collected objects, and object referring expression comprehension, to create a novel joint navigationand-assembly task, named ARRAMON. During this task, the agent (similar to a PokéMON GO player) is asked to find and collect different target objects one-by-one by navigating based on natural language instructions in a complex, realistic outdoor environment, but then also ARRAnge the collected objects partby-part in an egocentric grid-layout environment. To support this task, we implement a 3D dynamic environment simulator and collect a dataset (in English; and also extended to Hindi) with human-written navigation and assembling instructions, and the corresponding ground truth trajectories. We also filter the collected instructions via a verification stage, leading to a total of 7.7K task instances (30.8K instructions and paths). We present results for several baseline models (integrated and biased) and metrics (nDTW, CTC, rPOD, and PTC), and the large model-human performance gap demonstrates that our task is challenging and presents a wide scope for future work.¹

1 Introduction

Navigation guided via flexible natural language (NL) instructions is a crucial capability for robotic and embodied agents. Such systems should be capable of interpreting human instructions to correctly navigate realistic complex environments and reach destinations by understanding the environment, and associating referring expressions in the

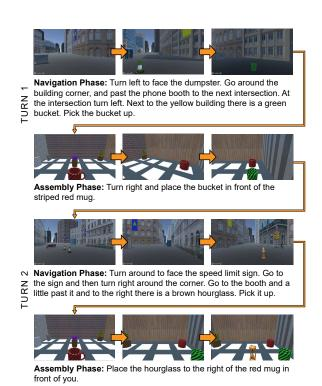


Figure 1: Navigation and assembly phases (2 turns), via NL (English) instructions in a dynamic 3D environment. In the navigation phase, agents are asked to find and collect a target object. In the assembly phase, agents have to egocentrically place the collected object at a relative location (navigation turn 2 starts where turn 1 ends; we only show 3 snapshots here for space reasons, but the full simulator and its image set will be made available).

instructions with the corresponding visual cues in the environment. Many research efforts have focused on this important vision-and-language navigation task (MacMahon et al., 2006; Mooney, 2008; Chen and Mooney, 2011; Tellex et al., 2011; Mei et al., 2016; Hermann et al., 2017; Brahmbhatt and Hays, 2017; Mirowski et al., 2018; Anderson et al., 2018; Misra et al., 2018; Blukis et al., 2018; Das et al., 2018; Cirik et al., 2018; de Vries et al., 2018; Blukis et al., 2019; Nguyen et al., 2019; Nguyen and Daumé III, 2019; Chen

¹Our dataset, simulator, and code are publicly available at: https://arramonunc.github.io

et al., 2019; Jain et al., 2019; Shridhar et al., 2020; Oi et al., 2020; Hermann et al., 2020; Berg et al., 2020; Zhu et al., 2020). However, in real-world applications, navigation alone is rarely the exclusive goal. In most cases, agents will navigate to perform another task at their destination, and also repeat subtasks, e.g., a warehouse robot may be asked to pick up several objects from different locations and then assemble the objects into a desired arrangement. When these additional tasks are interweaved with navigation, the degree of complexity increases exponentially due to cascading errors. Relatively few studies have focused on this idea of combining navigation with other tasks. Touchdown (Chen et al., 2019) combines navigation and object referring expression resolution, REVERIE (Qi et al., 2020) performs remote referring expression comprehension, and ALFRED (Shridhar et al., 2020) combines indoor navigation and household manipulation. However, there has been no task that integrates the navigation task in complex outdoor spaces with the assembling task (and object referring expression comprehension), requiring spatial relation understanding in an interweaved temporal way, in which the two tasks alternate for multiple turns with cascading error effects (see Figure 1).

Thus, we introduce a new task that combines the navigation, assembling, and referring expression comprehension subtasks. This new task can be explained as an intuitive combination of the navigation and collection aspects of PokéMon GO² and an ARRAnging (assembling) aspect, hence we call it 'ARRAMON'. In this task, an agent needs to follow navigational NL instructions to navigate through a complex outdoor and fine-grained city environment to collect diverse target objects via referring expression comprehension and dynamic 3D visuospatial relationship understanding w.r.t. other distracter objects. Next, the agent is asked to place those objects at specific locations (relative to other objects) in a grid environment based on an assembling NL instruction. These two phases are performed repeatedly in an interweaved manner to create an overall configuration of the set of collected objects. For enabling the ARRAMON task, we also implement a simulator built in the Unity game engine³ to collect the dataset (see Appendix B.2 for the simulator interface). This simulator features a 3D synthetic city environment based on real-world street layouts with realistic buildings and textures (backed by Mapbox⁴) and a dynamic grid floor assembly room (Figure 1), both from an egocentric view (the full simulator and its image set will be made available). We take 7 disjoint sub-sections from the city map and collect instructions from workers within each section. Workers had to write instructions based on ground truth trajectories (represented as path lines in navigation, location highlighting during assembly). We placed diverse background objects as well as target objects so that the rich collected instructions require agents to utilize strong linguistic understanding. The instructions were next executed by a new set of annotators in a second verification stage and were filtered based on low match w.r.t. the original ground truth trajectory, and the accuracy of assembly placement. Overall, this resulted in a dataset of 7.692 task instances with multiple phases and turns (a total of 30,768 instructions and paths).⁵ We have since extended our dataset by also collecting the corresponding Hindi instructions.

To evaluate performance in our ARRAMON task, we employ both the existing metric of nDTW (Normalized Dynamic Time Warping) (Ilharco et al., 2019) and our newly-designed metrics: CTC-k (Collected Target Correctness), rPOD (Reciprocal Placed Object Distance), and PTC (Placed Target Correctness). In the navigation phase, nDTW measures how similar generated paths are to the ground truth paths, while CTC-k computes how closely agents reach the targets. In the assembly phase, rPOD calculates the reciprocal distance between target and agents' placement locations, and PTC counts the correspondence between those locations. Due to the interweaving property of our task with multiple navigation and assembling phases and turns, performance in the previous turn and phase cascadingly affects the metric scoring of the next turn and phase (Section 3.2).

Lastly, we implement multiple baselines as good starting points and to verify our task is challenging and the dataset is unbiased. We present integrated vision-and-language, vision-only, language-only, and random-walk baselines. Our vision-and-language model shows better performance over the other baselines, which implies that our Arramon dataset is not skewed; moreover, there exists a very

²https://www.pokemongo.com

³https://www.unity.com

⁴https://www.mapbox.com

⁵Our dataset size is comparable to other similar tasks (e.g., R2R, Touchdown, ALFRED, CVDN, REVERIE; we are also planning to further increase the size and add other languages.



Figure 2: Illustration of the basic object types that the agent must collect, and will also appear as distracter objects during both navigation and assembly phases.

large gap between this model and the human performance, implying that our ARRAMON task is challenging and that there is substantial room for improvements by future work. We will publicly release the ARRAMON simulator, dataset, and code, along with a leaderboard to encourage further community research on this realistic and challenging joint navigation-assembly task.

2 Related Work

Vision-and-Language Navigation. Recently, Vision-and-Language Navigation (VLN) tasks, in which agents follow NL instructions to navigate through an environment, have been actively studied in research communities (MacMahon et al., 2006; Mooney, 2008; Chen and Mooney, 2011; Tellex et al., 2011; Mei et al., 2016; Hermann et al., 2017; Brahmbhatt and Hays, 2017; Mirowski et al., 2018; Anderson et al., 2018; Misra et al., 2018; Blukis et al., 2018; Das et al., 2018; Cirik et al., 2018; de Vries et al., 2018; Blukis et al., 2019; Thomason et al., 2019; Nguyen et al., 2019; Nguyen and Daumé III, 2019; Chen et al., 2019; Jain et al., 2019; Shridhar et al., 2020; Qi et al., 2020; Hermann et al., 2020; Berg et al., 2020; Zhu et al., 2020). To encourage the exploration of this challenging research topic, multiple simulated environments have been introduced. Synthetic (Kempka et al., 2016; Beattie et al., 2016; Kolve et al., 2017; Brodeur et al., 2017; Wu et al., 2018; Savva et al., 2017; Zhu et al., 2017; Yan et al., 2018; Shah et al., 2018; Puig et al., 2018) as well as real-world and image-based environments (Brahmbhatt and Hays, 2017; Mirowski et al., 2018; Anderson et al., 2018; Xia et al., 2018; Cirik et al., 2018; de Vries et al., 2018; Chen et al., 2019; Savva et al., 2019) have been used to provide agents with diverse and complement training environments.

Referring Expression Comprehension. The ability to make connections between objects or spatial regions and the natural language expressions that describe those objects or regions, has been a focus of many studies. Given that humans regularly carry

out complex symbolic-spatial reasoning, there has been much effort to improve the capability of referring expression comprehension (including remote objects) in agents (Kazemzadeh et al., 2014; Mao et al., 2016; Hu et al., 2016; Yu et al., 2018; Chen et al., 2019; Qi et al., 2020), but such reasoning remains challenging for current models. Our Arramon task integrates substantial usage of referring expression comprehension as a requirement, as it is necessary to the successful completion of both the navigation and assembly phases.

Assembling Task. Object manipulation and configuration is another subject that has been studied along with language and vision grounding (Bisk et al., 2016; Wang et al., 2016; Li et al., 2016; Bisk et al., 2018). However, most studies focus on addressing the problem in relatively simple environments from a third-person view. Our ARRAMON task, on the other hand, provides a challenging dynamic, multi-step egocentric viewpoint within a more realistic and interactive 3D, depth-based environment. Moreover, the spatial relationships in ARRAMON dynamically change every time the agent moves, making 'spatial-action' reasoning more challenging. We believe that an egocentric viewpoint is a key part of how humans perform spatial reasoning, and that such an approach is therefore vital to producing high-quality models and datasets.

These three directions of research are typically pursued independently (esp. navigation and assembling), and there have been only a few recent efforts to combine the traditional navigation task with other tasks. Touchdown (Chen et al., 2019) combines navigation and object referring expression resolution, REVERIE (Qi et al., 2020) performs remote referring expression comprehension, while ALFRED (Shridhar et al., 2020) combines indoor navigation and household manipulation. Our new complementary task merges navigation in a complex outdoor space with object referring expression comprehension and assembling tasks that require spatial relation understanding in an interweaved temporal style, in which the two tasks alternate for multiple turns leading to cascading error effects. This will allow development of agents with more integrated, human-like abilities that are essential in real-world applications such as moving and arranging items in warehouses; collecting material and assembling structures in construction sites; finding and rearranging household objects in homes.

3 Task

The ARRAMON task consists of two phases: navigation and assembly. We define one turn as one navigation phase plus one assembly phase (see Figure 1). Both phases are repeated twice (i.e., 2 turns), starting with the navigation phase. During the navigation phase, an agent is asked to navigate a rich outdoor city environment by following NL instructions, and then collect the target object identified in the instructions via diverse referring expressions. During the assembly phase, the agent is asked to place the collected object (from the previous navigation phase) at a target location on a grid layout, using a different NL instruction via relative spatial referring expressions. Target objects and distracter objects are selected from one of seven objects shown in Figure 2 and then are given one of two different patterns and one of seven different colors (see Figure 11 in Appendices). In both phases, the agent can take 4 actions: forward, left, right, and an end pickup/place action. Forward moves the agent 1 step ahead and left/right makes agents rotate 30° in the respective direction.⁶

3.1 Environment

Navigation Phase. In this phase, agents are placed at a random spot in one of the seven disjoint subsections of the city environment (see Figure 3), provided with an NL instruction, and asked to find the target object. The city environment is filled with background objects: buildings and various objects found on streets (see Figure 4). There are also a few distracter objects in the city that are similar to target objects (in object type, pattern, and color). During this phase, the agent's end action is 'pickup'. The pick-up action allows agents to pick up any collectible object within range (a rectangular area: 0.5 unit distance from an agent toward both their left and right hand side and 3 unit distance forward).

Assembly Phase. Once the agent picks up the collectible object in the navigation phase, they enter the assembly phase. In this phase, agents are again provided with an NL instruction, but they are now asked to place the target object they collected in the previous phase at the target location identified in the instruction. When the assembly phase begins,

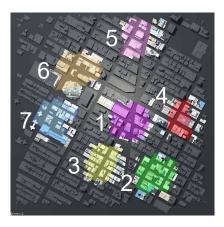


Figure 3: Illustration of the seven city sections in which data was collected.

8 decoy basic-type objects (Figure 2) with random pattern and color, are placed for use as distractions. In this phase, agents can only move on a 4-by-5 grid layout. The grid is bordered by 4 walls, each with a different texture/pattern (wood, brick, spotted, striped) to allow for more diverse expressions in the assembly phase. Their end action is 'place', which puts the collected object onto the grid one step ahead. Agents cannot place diagonally and, unlike in the navigation phase, cannot move forward diagonally.

Hence, to accomplish the overall joint navigation-assembly task, it is required for agents to have integrated abilities. During navigation they must take actions based on understanding the egocentric view and aligning the NL instructions with the dynamic visual environment to successfully find the target objects (relevant metrics: nDTW and CTC-k, see Section 3.2). During assembly, from an egocentric view, they must understand 3D spatial relations among objects identified by referring expressions in order to place the target objects at the right relative location. (relevant metrics: PTC and rPOD, see Section 3.2).

3.2 Metrics

Normalized Dynamic Time Warping (nDTW). To encourage the agent to follow the paths closely during the navigation task, we employ nDTW (Ilharco et al., 2019) as our task metric. nDTW mea-

⁶In our task environment, holistically, the configuration of the set of objects dynamically changes as agents pick-up and place or stack them relative to the other objects, which is one challenging interaction between the objects.

⁷We assume agents backtrack their path to go back to the warehouse for assembling, after each navigation phase (since the path is known, it can be automated and there is no additional learning task involved, and so no visuals are needed). Likewise, after the assembly phase, the agent can resume at the pick-up position by re-following the previous path. One can also imagine agents are moving with a container, in which they assemble the objects as they pick them up.



Figure 4: Illustration of the background environmental objects scattered around the city environment.

sures the similarity between a ground-truth path and a predicted trajectory of an agent, thus penalizing randomly walking around to find and pick up the target object.

Collected Target Correctness (CTC). An agent that understands the given NL instructions well should find and pick up a correct target object at the end of the navigation task. Therefore, we evaluate the agent's ability with CTC, which will have a value of 1 if the agent picks up a correct object, and a value of 0 if they pick up an incorrect object or do not pick up any object. Since collecting the correct object is a difficult task, we also implement the CTC-k metric. CTC-k measures the CTC score at distance k. If the agent is within k distance of the target object, then the value is 1, otherwise it is 0 (CTC-0 indicates the original CTC).

Placed Target Correctness (PTC). In the assembly task, placing the collected object at the exact target position is most important. The PTC metric counts the correspondence between the target location and the placed location. If the placed and target locations match, then the PTC is 1, otherwise it is 0. If the collected object is not correct, then the score is also 0.

Reciprocal Placed Object Distance (rPOD). We also consider the distance between the target position and the position where the collected object is eventually placed in the assembly task (Bisk et al., 2018). The distance squared is taken to penalize the agent more for placing the object far from the target position. Then 1 is added and the reciprocal is taken to normalize the final metric value: $\text{rPOD} = \frac{1}{1+D_a^2}$, where D_a is the Manhattan distance between the target and placed object positions. If the collected object is not correct, then the score is 0 (see Figure 9 in Appendices).

Overall, our metrics reflect the interweaving property of our task. For example, if agents show poor performance in the first turn navigation phase (i.e., low nDTW and CTC-k scores), they will not obtain high scores in the continuing assembly phase

(i.e., low PTC and rPOD scores), also leading to lower scores in the second turn navigation phase.

4 ARRAMON Dataset

Our Arramon navigation-assembly dataset is a collection of rich human-written NL (English) instructions. The navigation instructions explain how to navigate the large outdoor environments and describe which target objects to collect. The assembly instructions provide the desired target locations for placement relative to objects. Each instruction set in the dataset is accompanied by ground truth (GT) trajectories and placement locations. Data was collected from the online crowd-sourcing platform Amazon Mechanical Turk (AMT).

4.1 Data Collection

The data collection process was broken into two stages: Stage 1: Writing Instructions, and Stage 2: Following/Verifying Instructions. Within each stage, there are two phases: Navigation and Assembly (see Figure 15 in Appendices for the interface of each stage and each phase). During the first stage's navigation phase, a crowdworker is placed in the city environment as described in Section 3.1 and moves along a blue navigation line (representing the GT path) that will lead them to a target object (see Appendix B.1 for the exact route generation details). While the worker travels this line, they write instructions describing their path (e.g., "Turn to face the building with the green triangle on a blue ... Walk past the bench to the dotted brown TV and pick it up."). Workers were bound to this navigation line to ensure that they wrote instructions only based on what they could see from the GT path. Next, the worker starts the first stage's assembly phase and is placed in a small assembly room, where they must place the object they just collected in a predetermined location (indicated by a transparent black outline of the object they just collected) and write instructions on where to place the object relative to other objects from an egocentric viewpoint (e.g., "Place the dotted brown TV in front of the striped white hourglass."). The worker is then returned to the city environment and repeats both phases once more.

A natural way of verifying the instruction sets from Stage 1 is to have new workers follow them (Chen et al., 2019). Thus, during Stage 2 Verification, a new worker is placed in the environment encountered by the Stage 1 worker and is provided

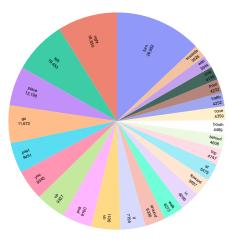


Figure 5: The frequency distribution of the 25 most common words in the dataset. Stopwords and target object words have been removed.

with the NL instructions that were written by that Stage 1 worker. The new worker has to follow the instructions to find the target objects in the city and place them in the correct positions in the assembly environment. Each instruction set from Stage 1 is verified by three unique crowdworkers to ensure instructions are correctly verified. Next, evaluation of the Stage 2 workers performance was done through the use of the nDTW and PTC metrics. If at least one of three different Stage 2 workers scored higher than 0.2 on nDTW in both navigation turns and had a score of 1 on PTC in both assembly turns, then the corresponding Stage 1 instruction set was considered high quality and kept in the dataset, otherwise it was discarded. The remaining dataset has a high average nDTW score of 0.66 and an even higher expert score of 0.81 (see Sec. 8).8

4.2 Data Quality Control

Instructions written by the Stage 1 workers needed to be clear and understandable. Workers were encouraged to follow certain rules and guidelines so that the resulting instruction would be of high quality and made proper use of the environment.

Guidelines, Automated Checks, and Qualification Tests. Detailed guidelines were put in place to help ensure that the instructions written contained as few errors as possible. Rules were shown to workers before the start of the task and active automated checks took place as the workers wrote. These active checks helped prevent poor instructions (such as those including certain symbols)




Figure 6: The frequency distributions of instruction lengths (left) and path lengths (right) in the navigation and assembly phases. Graphs cut off at length 125 since beyond that there are very few data points.

from being submitted, requiring workers to fix them before submitting. In the case the instruction quality was questionable, an email notification was sent (see Appendix B.1 for the exact guidelines and checks that were implemented, as well as details regarding the email notifications). A screening test was also required at the start of both stages to test the crowdworkers' understanding of the task. If a wrong answer was chosen, an explanation was displayed and the crowdworker was allowed to try again (see Figure 13 and 14 in Appendices for the screening tests). To help workers place the object in the right location during Stage 2, we use a simple placement test which they pass by placing an object at the correct place during a mock assembly phase (see Appendix B.1 for details).

Worker Qualifications. Workers completing the task were required to pass certain qualifications before they could begin. As the Stage 1 and 2 tasks require reading English instructions (Stage 1 also involves writing), we required workers be from native-speaking English countries. Workers were required to have at least 1000 approved tasks and a 95% or higher approval rating. A total of 96 unique workers for Stage 1 and 242 for Stage 2, were able to successfully complete their respective tasks.

Worker Payment and Bonus Incentives. We kept fair and comparable pay rates based on similar datasets (Chen et al., 2019), writing (Stage 1) had a payment (including bonuses) of \$1.00. Instruction verification (Stage 2) had a payment of \$0.20. See Appendix B.1 for details on bonus criteria, rates.

5 Data Analysis

A total of 8,546 instruction sets were collected. Each set included two pairs of navigation and assembly instructions (thus, 34,184 instructions in total). After filtering from Stage 2 results, there remained 7,692 instruction sets (30,768 instructions in total). Our dataset size is comparable to

⁸Workers were allowed to repeat both tasks, however they were prevented from encountering an identical map setting that already has instructions during Stage 1 and their own instructions during Stage 2.

Length	Navi	gation	Assembly			
Length	max	avg.	max	avg.		
Instruction	147	47.99	90	20.99		
Path	156	48.14	8	3.32		
Action Sequence	224	75.78	34	13.68		

Table 1: Lengths of the instructions (in words), paths, and action sequences for both turns across all subsections in the city.

other similar tasks, e.g., Touchdown (Chen et al., 2019) contains 9.3K examples (9.3K navigation and 27.5K SDR task), R2R (Anderson et al., 2018) has 21.5K navigation instructions, REVERIE has 21.7K instructions, ALFRED (Shridhar et al., 2020) has 25.7K language directives describing 8K demonstrations, and CVDN (Thomason et al., 2019) dataset with 7.4K NDH instances and 2K navigation dialogues.

Linguistic Properties. From our dataset, we randomly sampled 50 instructions for manual analysis. A unique linguistic property found in our sample is 3D discrete referring expressions which utilize 3D depth to guide the agent; implying that the combined navigation and assembly task requires that agents posses a full understanding of object relations in a 3D environment. Our analysis showed other linguistic properties, such as frequent directional references, ego and allocentric spatial relations, temporal conditions, and sequencing (see Appendix C.1 for the details and examples).

Dataset Statistics. Figure 5 shows that the most frequently occurring words in our dataset. These words are primarily directional or spatial relations. This implies that agents should be able to understand the concept of direction and the spatial relations between objects, especially as they change with movement. Table 1 and Figure 6 show that navigation tends to have longer instructions and path lengths. Assembly occurs in a smaller environment, requiring agents to focus less on understanding paths than in navigation and more on understanding the 3D spatial relations of objects from the limited egocentric viewpoint.

6 Models

We train an integrated Vision-and-Language model as a good starting point baseline for our task. To verify that our dataset is not biased towards some specific factors, we trained ablated and random walk models and evaluated them on the dataset.

Vision-and-Language Baseline. This model uses vision and NL instruction features together to pre-

dict the next actions (Figure 7). We implement each module for navigation/assembly phases as:

$$L = \operatorname{Emb}_{L}(\operatorname{Inst.}), \quad \tilde{a}_{t} = \operatorname{Emb}_{A}(a_{t})$$
 (1)

$$V_t = \operatorname{Enc}_V(\operatorname{Img}_t), \quad \tilde{L} = \operatorname{Enc}_L(L)$$
 (2)

$$h_t = LSTM(\tilde{a}_{t-1}, h_{t-1}) \tag{3}$$

$$\hat{V}_t, \hat{L}_t = \text{Cross-Attn}(V_t, \tilde{L})$$
 (4)

$$v_t = \operatorname{Attn}(h_t, \hat{V}_t), \quad l_t = \operatorname{Attn}(h_t, \hat{L}_t)$$
 (5)

$$logit_{a_t} = Linear(v_t, l_t), \ a_t = max(logit_{a_t})$$
 (6

where Img_t is the view of an agent at time step t, Inst. is natural language instructions given to the agent, and a_t is an action at time step t. Instructions and actions are embedded via Emb_L and Emb_A , respectively. We use ResNet (He et al., 2016) for the visual encoder, Enc_V , to obtain visual features, $V_t \in \mathbb{R}^{w \times w \times d_v}$, and LSTM (Hochreiter and Schmidhuber, 1997) for the instruction encoder, Enc_L, to obtain instruction features, $\tilde{L} \in \mathbb{R}^{l \times d_l}$. We employ the bidirectional attention mechanism (Seo et al., 2017) for the cross attention Cross-Attn to align the visual and instruction features, and use the general attention Attn to align the action feature and each of fused visual and instruction features. See Appendix D for the detailed descriptions of Cross-Attn and Attn modules.

We train the model with the teacher-forcing approach (Lamb et al., 2016) and cross entropy loss: $p_t(a_t) = \operatorname{softmax}(\operatorname{logit}_{a_t}); \ \mathcal{L} = -\sum_t \log p_t(a_t^*),$ where a_t^* is ground truth action at time step t.

Vision/Language only Baseline. To check the unimodality bias, we evaluate vision and language only baselines on our dataset. These exploit only single modality (visual or language) to predict the appropriate next action. To be specific, they use the same architecture as the Vision-and-Language baseline except the Cross-Attn module.

Random Walk. Agents take a random action at each time step without considering instruction and environment information.

Shortest Path. This baseline simulates an agent that follows the shortest path provided by A* algorithm (Hart et al., 1968) to show that the GT paths are optimal in terms of trajectory distances.

7 Experiments

We split the dataset into train/val-seen/valunseen/test-unseen. We assign the city sub-sections 1 to 5 to train and val-seen, sub-section 6 to valunseen, and section 7 to test-unseen splits. We

	Val Seen							Val Unseen						
Model	Navigation					Asse	mbly	Navigation					Assembly	
Wiodei	nDTW	CTC rPOD PTC		PTC	nDTW CTC					rPOD	PTC			
	IID1 W	k=0	k=3	k=5	k=7	11 00	110	ric IIDiw	k=0	k=3	k=5	k=7	IFOD	FIC
V/L	0.135	0.000	0.098	0.149	0.200	0.058	0.044	0.109	0.000	0.062	0.108	0.153	0.036	0.028
V/O	0.055	0.000	0.043	0.062	0.087	0.008	0.001	0.043	0.000	0.031	0.057	0.085	0.007	0.002
L/O	0.110	0.000	0.044	0.095	0.147	0.023	0.017	0.105	0.000	0.029	0.068	0.126	0.017	0.013
R/W	0.045	0.000	0.030	0.054	0.092	0.005	0.001	0.045	0.000	0.024	0.043	0.075	0.005	0.001
S/P	1.000	-	1.000	1.000	1.000	-	-	1.000	-	1.000	1.000	1.000	-	-
H/W	0.671	1.000	1.000	1.000	1.000	0.879	0.861	0.670	1.000	1.000	1.000	1.000	0.869	0.856

Table 2: Performance of baselines and humans on the metrics for the Val-Seen/Unseen splits. Overall, there is large human-model performance gap, indicating our ARRAMON task is very challenging (V/L:Vision-and-Language, V/O:Vision-Only, L/O:Language-Only, R/W:Random-Walk, S/P:Shortest Path, H/W:Human-Workers).

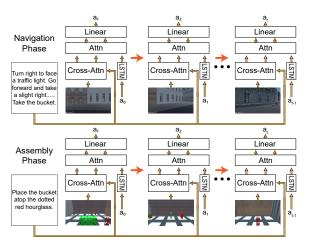


Figure 7: Vision-and-Language model: environment visual features, instruction language features, and action features are aligned to generate the next action.

randomly split data from sub-sections 1 to 5 into 80/20 ratio to get train and val-seen splits, respectively. Thus, the final number of task samples for each split is 4,267/1,065/1,155/1,205 (total: 17,068/4,260/4,620/4,820). The Stage 1 workers are equally distributed across the city sub-sections, so the dataset splits are not biased toward specific workers. We also keep the separate 2 sections (i.e., section 6 and 7) for the unseen dataset following Anderson et al. (2018), which allows the evaluation of the models' ability to generalize in new environments. Note that for agents to proceed to the next phase, we allow them to pick up the closest target object (in the navigation phase) or place collected object at the closest location (in the assembly phase) when they do not perform the required actions. Training Details: We use 128 as hidden size. For word and action embedding sizes, we use 300 and 64, respectively. We use Adam (Kingma and Ba, 2015) as the optimizer and set the learning rate to 0.001 (see Appendix E.2 for details).

	Test Unseen										
Model		Assembly									
Model	nDTW		C	rPOD	PTC						
	IID1 W	k=0	k=3	k=5	k=7	11 00	110				
V/L	0.114	0.000	0.082	0.122	0.168	0.047	0.035				
H/W	0.664	1.000	1.000	1.000	1.000	0.884	0.873				
H/E	0.806	1.000	1.000	1.000	1.000	0.992	0.990				

Table 3: The Vision-and-Language (V/L) baseline and Human performance on Test-Unseen split (H/W:Human-Workers, H/E:Human-Expert).

8 Results and Analysis

As shown in Table 2, overall, there is large humanmodel performance gap, indicating that our ARRA-MON task is very challenging and there is much room for model improvement. Performance in the navigation and assembly phases are directly related. If perfect performance is assumed in the navigation phase, rPOD and PTC are higher than if there were low CTC-k scores in navigation (e.g., 0.382 vs. 0.044 for PTC of the Vision-and-Language model on val-seen: see Appendix F for the comparison). This scoring behavior demonstrates that phases in our ARRAMON task are interweaved. Also, comparing scores from turn 1 and 2, all turn 2 scores are lower than their turn 1 counterparts (e.g., 0.222 vs. 0.049 nDTW of the Vision-and-Language model on val-seen split; see Appendix F for the detailed turn-wise results). This shows that the performance of the previous turn strongly affects the next turn's result. Note that to relax the difficultly of the task, we consider CTC-3 (instead of CTC-0; see Section 3.2) as successfully picking up the target object and then we calculate the assembly metrics under this assumption. If this was not done, then almost all the metrics across assembly would be nearly zero.

8.1 Model Ablations

Vision/Language Only Baseline. As shown in Table 2, our Vision-and-Language baseline shows better performance over both vision-only and language-only models, implying our dataset is not biased to a single modality and requires multimodal understanding to get high scores.

Random Walk. The Random-Walk baseline shows poor performance on our task, implying that the task cannot be solved through random chance. Human Evaluation. We conducted human evaluations with workers (Table 2, 3) as well as an expert (Table 3). For workers' evaluations, we averaged all the workers' scores for the verified dataset (from Stage 2: verification/following, see Sec. 4.1). For expert evaluation, we took 50 random samples from test-unseen and asked our simulator developer to blindly complete the task. Both workers and the expert show very high performance on our task (0.66 nDTW and 0.87 PTC for workers; 0.81 nDTW and 0.99 PTC for expert), demonstrating a large model-human performance gap and allowing much room for further improvements by the community on our challenging ARRAMON dataset.

8.2 Output Examples

As shown in an output example in Figure 8, our model navigates quite well and reaches very close to the target in the 1st turn and then places the target object in the right place in the assembly phase. However, in the 2nd turn, our model fails to find the "striped red mug" by missing the left turn around the "yellow and white banner". In the next assembling phase, the model cannot identify the exact location ("in front of the spotted yellow mug") to place the collected object (assuming the model picked up the correct object in the previous phase) possibly being distracted by another mug and misunderstanding the spatial relation. See Appendix G for more output examples.

9 Multilingual Setup

We have also expanded our dataset now to include Hindi instructions. In the future, we are hoping to expand further to other languages.

10 Conclusion

We introduced ARRAMON, a new joint navigation+assembling instruction following task in which agents collect target objects in a large realistic outdoor city environment and arrange them in a dynamic grid space from an egocentric view. We collected a challenging dataset (in English and now also Hindi) via a 3D synthetic simulator with diverse object referring expressions, environments,

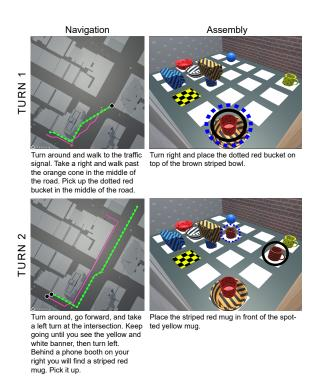


Figure 8: Visual demonstrations by our model in navigation and assembly phases (top-down view for illustration). GT navigation paths are solid pink lines and model's paths are dotted green lines (start = black dot). GT assembly target location is solid black circle and model's target object placement is dashed blue circle (start = checkered yellow tile, agent facing brick wall).

and visuospatial relationships. We also provided several baseline models which have a large performance gap compared to humans, implying substantial room for improvements by future work.

Acknowledgments

We thank the reviewers for their helpful comments. This work was supported by NSF Award 1840131, ARO-YIP Award W911NF-18-1-0336, DARPA MCS Grant N66001-19-2-4031, and a Google Foucused Award. The views contained in this article are those of the authors and not of the funding agency.

References

Peter Anderson, Qi Wu, Damien Teney, Jake Bruce, Mark Johnson, Niko Sünderhauf, Ian Reid, Stephen Gould, and Anton van den Hengel. 2018. Vision-and-language navigation: Interpreting visually-grounded navigation instructions in real environments. In *Proceedings of the IEEE Conference on Computer Vision and Pattern Recognition*, pages 3674–3683.

- Charles Beattie, Joel Z Leibo, Denis Teplyashin, Tom Ward, Marcus Wainwright, Heinrich Küttler, Andrew Lefrancq, Simon Green, Víctor Valdés, Amir Sadik, et al. 2016. Deepmind lab. *arXiv preprint arXiv:1612.03801*.
- Matthew Berg, Deniz Bayazit, Rebecca Mathew, Ariel Rotter-Aboyoun, Ellie Pavlick, and Stefanie Tellex. 2020. Grounding language to landmarks in arbitrary outdoor environments. In 2020 IEEE International Conference on Robotics and Automation (ICRA), pages 208–215. IEEE.
- Yonatan Bisk, Daniel Marcu, and William Wong. 2016. Towards a dataset for human computer communication via grounded language acquisition. In *Workshops at the Thirtieth AAAI Conference on Artificial Intelligence*.
- Yonatan Bisk, Kevin J Shih, Yejin Choi, and Daniel Marcu. 2018. Learning interpretable spatial operations in a rich 3d blocks world. In *Thirty-Second AAAI Conference on Artificial Intelligence*.
- Valts Blukis, Dipendra Misra, Ross A Knepper, and Yoav Artzi. 2018. Mapping navigation instructions to continuous control actions with positionvisitation prediction. In Conference on Robot Learning, pages 505–518.
- Valts Blukis, Yannick Terme, Eyvind Niklasson, Ross A Knepper, and Yoav Artzi. 2019. Learning to map natural language instructions to physical quadcopter control using simulated flight. In *Conference on Robot Learning*, pages 1415–1438.
- Samarth Brahmbhatt and James Hays. 2017. Deepnav: Learning to navigate large cities. In *Proceedings of the IEEE Conference on Computer Vision and Pattern Recognition*, pages 5193–5202.
- Simon Brodeur, Ethan Perez, Ankesh Anand, Florian Golemo, Luca Celotti, Florian Strub, Jean Rouat, Hugo Larochelle, and Aaron Courville. 2017. Home: a household multimodal environment. In NeurIPS 2017's Visually-Grounded Interaction and Language Workshop.
- David L Chen and Raymond J Mooney. 2011. Learning to interpret natural language navigation instructions from observations. In *Twenty-Fifth AAAI Conference on Artificial Intelligence*.
- Howard Chen, Alane Suhr, Dipendra Misra, Noah Snavely, and Yoav Artzi. 2019. Touchdown: Natural language navigation and spatial reasoning in visual street environments. In *Conference on Computer Vision and Pattern Recognition*.
- Volkan Cirik, Yuan Zhang, and Jason Baldridge. 2018. Following formulaic map instructions in a street simulation environment. In 2018 NeurIPS Workshop on Visually Grounded Interaction and Language, volume 1.

- Abhishek Das, Samyak Datta, Georgia Gkioxari, Stefan Lee, Devi Parikh, and Dhruv Batra. 2018. Embodied Question Answering. In *Proceedings of the IEEE Conference on Computer Vision and Pattern Recognition (CVPR)*.
- P. E. Hart, N. J. Nilsson, and B. Raphael. 1968. A formal basis for the heuristic determination of minimum cost paths. *IEEE Transactions on Systems Science and Cybernetics*, 4(2):100–107.
- Kaiming He, Xiangyu Zhang, Shaoqing Ren, and Jian Sun. 2016. Deep residual learning for image recognition. In *Proceedings of the IEEE conference on* computer vision and pattern recognition, pages 770– 778.
- Karl Moritz Hermann, Felix Hill, Simon Green, Fumin Wang, Ryan Faulkner, Hubert Soyer, David Szepesvari, Wojciech Marian Czarnecki, Max Jaderberg, Denis Teplyashin, et al. 2017. Grounded language learning in a simulated 3d world. *arXiv preprint arXiv:1706.06551*.
- Karl Moritz Hermann, Mateusz Malinowski, Piotr Mirowski, Andras Banki-Horvath, Keith Anderson, and Raia Hadsell. 2020. Learning to follow directions in street view. *Thirty-Fourth AAAI Conference on Artificial Intelligence*.
- Sepp Hochreiter and Jürgen Schmidhuber. 1997. Long short-term memory. *Neural computation*, 9(8):1735–1780.
- Ronghang Hu, Huazhe Xu, Marcus Rohrbach, Jiashi Feng, Kate Saenko, and Trevor Darrell. 2016. Natural language object retrieval. In *Proceedings of the IEEE Conference on Computer Vision and Pattern Recognition*, pages 4555–4564.
- Gabriel Ilharco, Vihan Jain, Alexander Ku, Eugene Ie, and Jason Baldridge. 2019. Effective and general evaluation for instruction conditioned navigation using dynamic time warping. *NeurIPS Visually Grounded Interaction and Language Workshop*.
- Vihan Jain, Gabriel Magalhaes, Alexander Ku, Ashish Vaswani, Eugene Ie, and Jason Baldridge. 2019. Stay on the Path: Instruction Fidelity in Vision-and-Language Navigation. In *Proc. of ACL*.
- Sahar Kazemzadeh, Vicente Ordonez, Mark Matten, and Tamara Berg. 2014. Referitgame: Referring to objects in photographs of natural scenes. In *Proceedings of the 2014 conference on empirical methods in natural language processing (EMNLP)*, pages 787–798.
- Michał Kempka, Marek Wydmuch, Grzegorz Runc, Jakub Toczek, and Wojciech Jaśkowski. 2016. ViZ-Doom: A Doom-based AI research platform for visual reinforcement learning. In *IEEE Conference on Computational Intelligence and Games*, pages 341–348, Santorini, Greece. IEEE. The best paper award.

- Diederik P Kingma and Jimmy Ba. 2015. Adam: A method for stochastic optimization. In 3rd International Conference on Learning Representations, ICLR 2015, San Diego, CA, USA, May 7-9, 2015, Conference Track Proceedings.
- Eric Kolve, Roozbeh Mottaghi, Winson Han, Eli VanderBilt, Luca Weihs, Alvaro Herrasti, Daniel Gordon, Yuke Zhu, Abhinav Gupta, and Ali Farhadi. 2017. Ai2-thor: An interactive 3d environment for visual ai. *arXiv preprint arXiv:1712.05474*.
- Alex M Lamb, Anirudh Goyal Alias Parth Goyal, Ying Zhang, Saizheng Zhang, Aaron C Courville, and Yoshua Bengio. 2016. Professor forcing: A new algorithm for training recurrent networks. In *Advances In Neural Information Processing Systems*, pages 4601–4609.
- Shen Li, Rosario Scalise, Henny Admoni, Stephanie Rosenthal, and Siddhartha S Srinivasa. 2016. Spatial references and perspective in natural language instructions for collaborative manipulation. In 2016 25th IEEE International Symposium on Robot and Human Interactive Communication (RO-MAN), pages 44–51. IEEE.
- Matt MacMahon, Brian Stankiewicz, and Benjamin Kuipers. 2006. Walk the talk: Connecting language, knowledge, and action in route instructions. *Def*, 2(6):4.
- Junhua Mao, Jonathan Huang, Alexander Toshev, Oana Camburu, Alan L Yuille, and Kevin Murphy. 2016. Generation and comprehension of unambiguous object descriptions. In *Proceedings of the IEEE con*ference on computer vision and pattern recognition, pages 11–20.
- Hongyuan Mei, Mohit Bansal, and Matthew R Walter. 2016. Listen, attend, and walk: Neural mapping of navigational instructions to action sequences. In *Thirtieth AAAI Conference on Artificial Intelligence*.
- Piotr Mirowski, Matt Grimes, Mateusz Malinowski, Karl Moritz Hermann, Keith Anderson, Denis Teplyashin, Karen Simonyan, Andrew Zisserman, Raia Hadsell, et al. 2018. Learning to navigate in cities without a map. In *Advances in Neural Information Processing Systems*, pages 2419–2430.
- Dipendra Misra, Andrew Bennett, Valts Blukis, Eyvind Niklasson, Max Shatkhin, and Yoav Artzi. 2018. Mapping instructions to actions in 3d environments with visual goal prediction. In *Proceedings of the 2018 Conference on Empirical Methods in Natural Language Processing*, pages 2667–2678.
- Raymond J Mooney. 2008. Learning to connect language and perception. In *AAAI*, pages 1598–1601.
- Khanh Nguyen and Hal Daumé III. 2019. Help, anna! visual navigation with natural multimodal assistance via retrospective curiosity-encouraging imitation learning. In *Proceedings of the Conference on Empirical Methods in Natural Language Processing (EMNLP)*.

- Khanh Nguyen, Debadeepta Dey, Chris Brockett, and Bill Dolan. 2019. Vision-based navigation with language-based assistance via imitation learning with indirect intervention. In *The IEEE Conference on Computer Vision and Pattern Recognition (CVPR)*.
- Adam Paszke, Sam Gross, Soumith Chintala, Gregory Chanan, Edward Yang, Zachary DeVito, Zeming Lin, Alban Desmaison, Luca Antiga, and Adam Lerer. 2017. Automatic differentiation in PyTorch. In NIPS Autodiff Workshop.
- Xavier Puig, Kevin Ra, Marko Boben, Jiaman Li, Tingwu Wang, Sanja Fidler, and Antonio Torralba. 2018. Virtualhome: Simulating household activities via programs. In *Proceedings of the IEEE Confer*ence on Computer Vision and Pattern Recognition, pages 8494–8502.
- Yuankai Qi, Qi Wu, Peter Anderson, Xin Wang, William Yang Wang, Chunhua Shen, and Anton van den Hengel. 2020. Reverie: Remote embodied visual referring expression in real indoor environments. In *Proceedings of the IEEE Conference on Computer Vision and Pattern Recognition (CVPR)*.
- Manolis Savva, Angel X. Chang, Alexey Dosovitskiy, Thomas Funkhouser, and Vladlen Koltun. 2017. MI-NOS: Multimodal indoor simulator for navigation in complex environments. *arXiv:1712.03931*.
- Manolis Savva, Abhishek Kadian, Oleksandr Maksymets, Yili Zhao, Erik Wijmans, Bhavana Jain, Julian Straub, Jia Liu, Vladlen Koltun, Jitendra Malik, et al. 2019. Habitat: A platform for embodied ai research. In *Proceedings of the IEEE International Conference on Computer Vision*, pages 9339–9347.
- Min Joon Seo, Aniruddha Kembhavi, Ali Farhadi, and Hannaneh Hajishirzi. 2017. Bidirectional attention flow for machine comprehension. In *ICLR*.
- Pararth Shah, Marek Fiser, Aleksandra Faust, Chase Kew, and Dilek Hakkani-Tur. 2018. Follownet: Robot navigation by following natural language directions with deep reinforcement learning. In *Third Machine Learning in Planning and Control of Robot Motion Workshop at ICRA*.
- Mohit Shridhar, Jesse Thomason, Daniel Gordon, Yonatan Bisk, Winson Han, Roozbeh Mottaghi, Luke Zettlemoyer, and Dieter Fox. 2020. ALFRED: A Benchmark for Interpreting Grounded Instructions for Everyday Tasks. In *The IEEE Conference on Computer Vision and Pattern Recognition (CVPR)*.
- Stefanie A Tellex, Thomas Fleming Kollar, Steven R Dickerson, Matthew R Walter, Ashis Banerjee, Seth Teller, and Nicholas Roy. 2011. Understanding natural language commands for robotic navigation and mobile manipulation. In *AAAI*.

Jesse Thomason, Michael Murray, Maya Cakmak, and Luke Zettlemoyer. 2019. Vision-and-dialog navigation. In *Conference on Robot Learning (CoRL)*.

Harm de Vries, Kurt Shuster, Dhruv Batra, Devi Parikh, Jason Weston, and Douwe Kiela. 2018. Talk the walk: Navigating new york city through grounded dialogue. *arXiv preprint arXiv:1807.03367*.

Sida I Wang, Percy Liang, and Christopher D Manning. 2016. Learning language games through interaction. In *Proceedings of the 54th Annual Meeting of the Association for Computational Linguistics (Volume 1: Long Papers)*, pages 2368–2378.

Yi Wu, Yuxin Wu, Georgia Gkioxari, and Yuandong Tian. 2018. Building generalizable agents with a realistic and rich 3d environment. In 6th International Conference on Learning Representations, ICLR 2018, Vancouver, BC, Canada, April 30 - May 3, 2018, Workshop Track Proceedings. Open-Review.net.

Fei Xia, Amir R Zamir, Zhiyang He, Alexander Sax, Jitendra Malik, and Silvio Savarese. 2018. Gibson env: Real-world perception for embodied agents. In *Proceedings of the IEEE Conference on Computer Vision and Pattern Recognition*, pages 9068–9079.

Claudia Yan, Dipendra Misra, Andrew Bennnett, Aaron Walsman, Yonatan Bisk, and Yoav Artzi. 2018. Chalet: Cornell house agent learning environment. arXiv preprint arXiv:1801.07357.

Licheng Yu, Zhe Lin, Xiaohui Shen, Jimei Yang, Xin Lu, Mohit Bansal, and Tamara L Berg. 2018. Mattnet: Modular attention network for referring expression comprehension. In *Proceedings of the IEEE Conference on Computer Vision and Pattern Recognition*, pages 1307–1315.

Wang Zhu, Hexiang Hu, Jiacheng Chen, Zhiwei Deng, Vihan Jain, E. Ie, and Fei Sha. 2020. Babywalk: Going farther in vision-and-language navigation by taking baby steps. In *ACL*.

Yuke Zhu, Daniel Gordon, Eric Kolve, Dieter Fox, Li Fei-Fei, Abhinav Gupta, Roozbeh Mottaghi, and Ali Farhadi. 2017. Visual semantic planning using deep successor representations. In *Proceedings of the IEEE international conference on computer vision*, pages 483–492.

Appendices

A Task and Metrics

As shown in Figure 9, the score of rPOD is decreased according to the placement error (the Manhattan distance) exponentially. Thus, to score high in the rPOD metric, agents should place the target objects as close to the target place as possible.

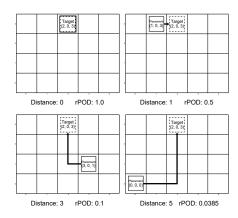


Figure 9: Distance and rPOD metric: as the Manhattan distance between target and agent placement locations increases, the rPOD score decreases exponentially.

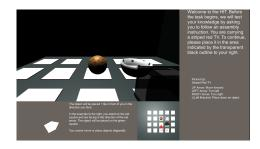


Figure 10: Illustration of the assembly phase test before the start of stage 2.

B Dataset

To support the ARRAMON task, we collected a dataset. Our dataset is based on a large dynamic outdoor environment from which diverse instructions with interesting linguistic properties are derived.

B.1 Data Collection

Route Generation. The ground truth trajectories is determined by the A* shortest path algorithm (Hart et al., 1968). Using the shortest path algorithm allows the resulting Ground Truth (GT) path to be straightforward and reach the target while avoiding going to unnecessary places. The blue navigation guideline provided to the Stage 1 workers is a mimic of this GT path (Figure 15a).

Qualification Tests. When placing an object in the assembly phase, the item is placed 1 space in front of where the agent stands. To ensure that the workers who will be following instructions in Stage 2 fully understood this concept, at the start of Stage 2, they were presented with a small test (Figure 10) that would show them how to correctly move and place objects and required that they demonstrate




Figure 11: Illustration of the colors and patterns that collectable and distracter objects can have.




Figure 12: Illustration of the assembly grid with the starting position marked.

that they could do so. Both Stage 1 and 2 workers were also required to pass a short screening test before they could begin their respective tasks. The tests are shown in Figure 13 (Stage 1) and Figure 14 (Stage 2).

Worker Bonus Criteria and Rates. For Stage 1 workers who did the instruction writing task correctly {5, 20, 50} times, a bonus of {\$0.10, \$0.90, \$4.00} respectively was awarded. Stage 1 workers were also provided a \$0.10 bonus for every instruction they wrote that was able to successfully pass Stage 2 verification with high nDTW and perfect assembling scores.

Instruction Rules and Guidelines. Rules and guidelines were put into place to help ensure that instructions written by the Stage 1 workers were high quality and written with as few errors as possible. Particularly, the guidelines serve to prevent the workers from using other elements of the UI or tools we provided, such as the blue navigation line or guiding arrow (see Figure 15) and other elements that were not part of the true environment in their instructions.

- Instructions must be written relative to objects and the environment and not contain exact counts of movements (e.g., "Go forward 10 times and then turn left 2 times" is bad).
- Instructions must be clear, concise, and descriptive.
- Do not write more than the text-field can hold.
- At the end of writing an instruction for the navigation phase be sure to include something similar to "pick up" or "collect" the object.
- At end of writing an instruction for the assembly phase be sure to include something similar to "place" or "put" the object you collected before.
- Do not reference the navigation line, the blue balls on the navigation line, the floating arrows above the objects, or any of the interface elements when writing instructions.
- Do not reference any buildings that are a solid gray color.
- Do not reference the transparent black outline or the white grid tiles on the floor (Figure 12 and Figure 15b) during the assembly phase
- Do not write vague or potentially misleading instructions and do not create any instructions that reference previous instructions such as "Go back to" or "Return to".
- Avoid spelling and grammar mistakes.
- When writing instructions for the assembly phase, do not write movement instructions. Make sure to use object references (e.g, "the red dotted ball").

During the navigation phase, the instruction writing worker cannot stray from the navigation line, ensuring that they collect the objects in the correct order. During the assembly phase, regardless of where the instruction worker places the collected object, it will move into the correct position (workers are not informed of this), ensuring that the objects are always in the correct formation for the next phase and future instructions do not become invalid. Additionally, we have implemented active quality checks which will prevent a worker from submitting their instructions if certain criteria is not met. If a worker is blocked by one of these checks, they will be shown which check failed so that they can easily correct the error.

General Active Quality Checks.

- Each instruction must contain at least 6 words.
- Less than 40% of the characters in the instructions can be spaces.

Quiz

You must pass the quiz before you can continue to the task.

What is a good example of a navigation instruction?

- a: Go forward and turn left.
- b: Go forward 5 times to reach the red TV. Then turn 4 times left and continue to the yellow building.
- c: Turn to face the purple bowl to your right. Continue forward till you reach a lamp post. Pick up the yellow bowl near the red traffic cone

What is a good example of a navigation instruction?

- a: Go forward to the intersection and then turn right. Go forward till you reach the green traffic cone. Collect the green ball next to the lamp post.
- b: Go forward to the intersection and then turn left. Go forward following the blue guideline till you reach the red book
- c: Turn around and go forward till you reach the floating arrow. Pick up the green ball underneath.

Which of the following is true?

- a: All the objects will be dotted.
- b: Objects will always be the same color.
- oc: Objects will always be a book, hourglass, mug, bucket, ball, tv, or bowl, but may vary in color and texture.

- a: During Navigation phase, instruction writing is not required. Instruction writing is only required in Assembly phase
 b: Both Navigation and Assembly phases require instructions to be written.
- c: Writing instructions is optional and should only be done if you feel like it.

Which of the following is a good example of a Assembly instruction?

- a: Turn to face the left wall. Then place the dotted yellow TV on top of the striped red book.
 b: Place the object.
- c: Move forward. Turn right and then put down the green book

Get Results

Figure 13: Screening test that is required to be taken prior to starting Stage 1.

Ouiz

You must pass the quiz before you can continue to the task.

What is the overall goal of this task?

- a: Roam aimlessly until you are done.
- b: Follow the provided instructions as accurate as possible.
- oc: Pick up random things.

Which of the following is true?

- a: All the objects will be dotted.
- b: Objects will always be the same color.
- © c: Objects will always be a book, hourglass, mug, bucket, ball, tv, or bowl, but may vary in color and texture

Get Results

Figure 14: Screening test that is required to be taken prior to starting Stage 2.

- The symbols (, [,],), &, *, ^, %. \$, #, @, !, =, and + cannot be included.
- Single letter words other than "a" cannot be included.
- A single letter cannot be repeated 3 consecutive times. i.e "sss".
- The same word cannot be repeated twice in a
- At least 40% of the words in the instruction must be unique.
- The term "key" cannot be included.
- The term "step" cannot be included.
- The term "time" cannot be included.
- The term "go back" cannot be included.

- The term "return" cannot be included.
- The term "came" cannot be included.
- The term "item" cannot be included.

Navigation Active Quality Checks.

- If the ground truth path requires turning at the beginning of the path, the term "turn" must be included.
- The term "arrow" cannot be included.

Assembly Active Quality Checks.

- The terms "tile" or "grid" cannot be included.
- The term "space" cannot be included.
- The term "go" cannot be included.



(a) Navigation phase in stage 1



(c) Navigation phase in stage 2.



(b) Assembly phase in stage 1.



(d) Assembly phase in stage 2.

Figure 15: Simulation Interfaces of the Stage 1 (upper), Stage 2 (lower) showing separate examples, navigation phase (left), and assembly phase (right) of the data collection. (a) Workers are initially shown the navigation phase interface and must follow the blue navigation line to the target objects and write instructions as they go. (b) Workers are moved into assembly and must make assembly instructions guided by the highlighted (transparent black) objects. (c) Workers are provided with the navigation instructions and must find the target objects identified by the instructions. (d) Workers are provided with the assembly instructions and must place the collected object at the target position identified by the instructions.

- The term "corner" cannot be included.
- The term "move" cannot be included.
- The black outline cannot be referenced.

Review Notifications. It is possible for instructions to be written that can pass all automated checks and still be of poor quality. However, there is no quick and reliable way to automatically check if an instruction passes the tests but is still vague or misleading. Additional active checks could be added, however, in cases of ambiguity, more active checks would result in potentially good instructions being blocked. Instead of blocking submission, checks that could have been incorrectly triggered, would send a notification email, allowing us to take quick action by manually reviewing the instruction in question to see if the worker who created it needs feedback on writing better instructions.

B.2 Interface

Stage 1: Instruction Writing. The goal of this stage is to write instructions on how to navigate and place objects. The provided interface was designed to make this process easier for the workers completing the task. In both phases, the interface provides a arrow on the bottom left that will also point to the target destination and target location (depend-

ing on the active phase; navigation and assembly respectively.)

- Navigation Phase: (Figure 15a) The workers will follow the provided navigation line and as they follow it, write instructions on how to reach the destination. Additionally, the workers are provided with the controls and a few tips that they should keep in mind while completing the navigation phase. A small preview of the next phase (Assembly) is shown in the lower right.
- Assembly Phase: (Figure 15b) The interface is similar to that of the navigation phase interface. During this phase, the Assembly preview which previously occupied the lower right corner will come into focus, and the navigation phase preview is now occupying that space. In this phase, no navigation line is provided, as there is nowhere that cannot be seen from the starting position. The controls and tip information are updated with information about the assembly phase.

Stage 2: Instruction Following. The goal of this stage is for the instructions written in the previous to be validated. Again, this interface was designed to make completing this task easier for the workers. Workers are also provided with some

Linguistic Property	Navigation Frequency	Assembly Frequency	Instruction Examples
Egocentric Spatial Relation	34%	34%	"Go straight so the striped green bucket with the red tv on top of it is to your right "
Allocentric Spatial Relation	86%	98%	"Place the dotted yellow bucket on the left side of the striped brown bowl."
Temporal Condition	64%	2%	"Continue to walk forward until you reach an intersection"
Directional Reference	96%	68%	"Make a slight left and walk forward stopping at the intersection."
Sequencing	66%	58%	"Go forward past the dotted yellow bucket and past the lamp post near the blue phone booth"
3D Discrete Referring Expressions	72%	34%	"Put the striped blue book behind the dotted red mug."

Table 4: Linguistic properties and their frequencies found in within 50 randomly sampled instruction sets from the ARRAMON dataset.

check boxes, which they can use to flag an instruction for certain issues so that we can more easily identify poor instructions.

- Navigation Phase: (Figure 15c) Workers are placed in an exact copy of the environment that a Stage 1 worker used, as well as given the instructions they wrote on how to accomplish the task, which are visible in the top right corner. This new worker is not provided the blue guideline and the indicating arrow, and must now navigate using the instructions alone.
- Assembly Phase: (Figure 15d) The worker is again shifted into the assembly room, but will no longer see the transparent outline that indicates where the object should be placed. They must instead rely on the instructions written by a Stage 1 worker. The worker is also provided a real-time diagram indicating where they will place the object given the position they currently stand. The object is always placed 1 space directly in front of the worker's location. The worker is also provided with some tips that might help them.

C Data Analysis

C.1 Linguistic Properties

As shown in Table 4, our instruction sets have diverse linguistic features that make our task more challenging. Our ARRAMON task requires that the agent be able to understand and distinguish between both egocentric and allocentric spatial relations, necessitating that they comprehend the relation between entities in the environment according to their location and orientation. The instructions contain many directional words and phrases which require that agents utilize strong navigational skills. Additionally, due to the large scale of the environment, temporal condition expressions are crucial for agents to navigate effectively, as they are useful for describing long-distance travel.

D Model

Cross Attention. We employ the bidirectional attention mechanism (Seo et al., 2017) to align the visual feature V and instruction feature L. We calculate the similarity matrix, $S \in \mathbb{R}^{w' \times l}$ between visual and instruction.

$$S_{ij} = W_s^{\top}(V_i \odot L_j) \tag{7}$$

where $W_s \in \mathbb{R}^{d \times 1}$ is the trainable parameter, and \odot is element-wise product. From the similarity matrix, the new fused instruction feature is:

$$\bar{V} = \operatorname{softmax}(S^{\top})V$$
 (8)

$$\hat{L} = W_L^{\top}[L; \bar{V}; L \odot \bar{V}] \tag{9}$$

Similarly, the new fused visual feature is:

$$\bar{L} = \operatorname{softmax}(S)L$$
 (10)

$$\hat{V} = W_V^{\top}[V; \bar{L}; V \odot \bar{L}] \tag{11}$$

where W_L and W_V are trainable parameters.

General Attention. We employ a basic attention mechanism for aligning action feature, h, and each of visual and instruction features.

$$A_i = \hat{V}_i^{\top} h \tag{12}$$

$$\alpha = \operatorname{softmax}(A) \tag{13}$$

$$v = \alpha^{\top} \hat{V} \tag{14}$$

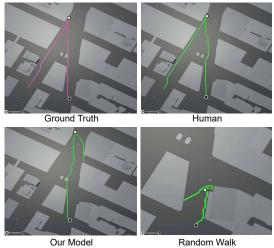
E Experiments

E.1 Simulator Setup

Our task is quite challenging. In many cases, agents may not even be able to pick up an object in the navigation phase (agents would have to be in a position close enough to the object and of the correct rotation to pick the object. These factors along with the size of the environment, make this difficult). To decrease the difficulty of the task, in the

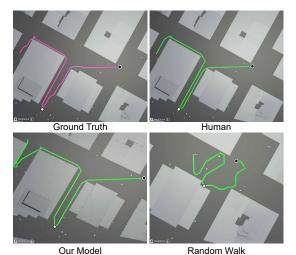
			Val Seen							Val Unseen					
Model		Navigation					Asse	mbly		Navigation				Assembly	
Wiode	nDTW		CTC		rPOD PTC	nDTW	CTC				rPOD	PTC			
		IID1 W	k=0	k=3	k=5	k=7	IPOD PIC		ן אי ולנוו	k=0	k=3	k=5	k=7	IFOD	ric
	T1	0.222	0.000	0.138	0.194	0.260	0.088	0.070	0.186	0.000	0.080	0.139	0.192	0.054	0.044
V/L	T2	0.049	0.000	0.057	0.103	0.140	0.027	0.017	0.033	0.000	0.044	0.078	0.113	0.019	0.011
	total	0.135	0.000	0.098	0.149	0.200	0.058	0.044	0.109	0.000	0.062	0.108	0.153	0.036	0.028

Table 5: Performance of Vision-and-Language (V/L) baseline for turns T1 and T2, plus overall scores on the Val-Seen/Unseen splits.



Turn 1 ●:Turn slightly left as you move ahead past the traffic light. Go toward the speed limit sign, and move past the dotted white barrier. Head to the left to the lamp post, and fetch the dotted brown tv past a blue cone.

Turn 2O:Turn around and pass the blue and orange cones. Keep going straight for a long way passing the speed limit sign. Head toward the two striped yellow barriers ahead, but pick up the striped yellow book before you reach them.



Turn 1 ●:Turn right until you see the green banner. Go towards the tire stack to the right of it and take a left down the street behind it. Go forward and pass the barrel. In the intersection there is a dotted white bucket. Pick up the dotted white bucket.

Turn 2 ○:Turn right until you see the green cone. Go forward and take a left at the first street. Go towards the trash bags and take a left at the street. Pass the black barrel and go towards the dotted blue bucket. Pick up the dotted blue bucket.

Figure 16: Navigation paths of ground truth, human evaluation, random walk, and our model. Pink is the GT path and the other paths are shown in green (turn 1 starts from the black dot and goes to the white dot. Turn 2 starts from white dot and goes to the end of the path).

Model	Navigation	Assembly		
Model	CTC (k=3)	rPOD	PTC	
Vision-and-Language	1.000	0.539	0.382	

Table 6: Scores in the assembly phase calculated under the assumption of the perfect performance in the navigation phase on Val-Seen split.

event agents do not successfully pick up an object, we allow them to continue to the assembly phase with whatever object is the closest to their final location. Likewise in the assembly phase, if the time step limit is reached before the agent places the object down, the object will be placed in front of them (in the event "in front of them" is out of bounds, it is placed at their feet). Note that either of these actions will result in PTC and rPOD to be 0.

E.2 Training Details

We use PyTorch (Paszke et al., 2017) to build our model. We take the average of the losses from navigation and assembly phase modules to calculate the final loss. We use 128 as a hidden size of linear layers and LSTM. For word and action embedding sizes, we use 300 and 64, respectively. The visual feature map size is 7×7 with 2048 channel size. For dropout p value, 0.3 is used. We use Adam (Kingma and Ba, 2015) as the optimizer and set the learning rate to 0.001. The number of trainable parameters of our Vision-and-Language model is 1.83M (Language-only: 1.11M, Vision-only: 0.73M). We use NVIDIA RTX 2080 Ti and TITAN Xp for training and evaluation, respectively.

F Results and Analysis

As shown in Table 5, almost all scores from turn 1 are improved compared to turn 2. Scoring in rPOD and PTC metrics in the assembly phase is

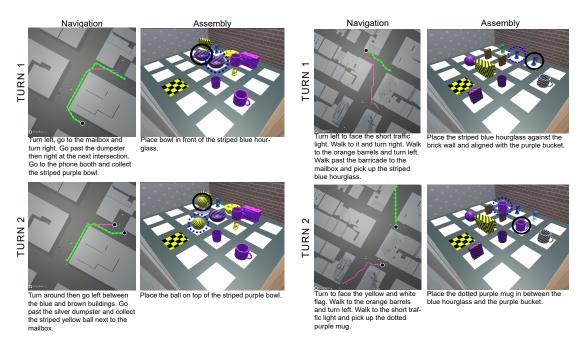


Figure 17: Visual demonstrations by our model in navigation and assembly phases. GT navigation paths are solid pink lines and model's paths are dotted green lines (start = black dot). GT assembly target location is solid black circle and model's target object placement is dashed blue circle (start = checkered yellow tile, agent facing brick wall).

largely dependent on the score of CTC-k in the navigation phase. Comparing the rPOD and PTC scores of Vision-and-Language model on the valseen split (Table 5) and the ones from Table 6, if the CTC-k is decreased by 1/10 (1.0 to 0.098), the PTC is also decreased around 1/10 (0.382 to 0.044). This demonstrates our ARRAMON task involves interweaving and is challenging to complete.

G Output Examples

In the left path set of Figure 16, our model follows the instructions well in the beginning. However, the model goes a little bit further and fails to find the target object (dotted brown tv). In the second turn, the model turns around, but does not do it fully, so heads a different direction failing to reach the goal position.

For the example on the right, the model performs very well in the first turn, but in the second turn fails to find the target object although reaches very close to it and then backtracks out of the alley. Also, as shown in the figure, the human performs the navigation almost perfectly, indicating there is significant room for improvement by future work, and random-walk shows quite poor performance, implying that our Arramon task cannot be completed by random chance.

Figure 17 compares the model against the GT in

both turns and phases. On the left set, the model almost reaches the target object, but it cannot find the target object (striped purple bowl) and goes a little further past it. In the corresponding assembly phase, the model places the collected object (assuming it picked up the correct object in the previous navigation phase) 1 space to the right of the target location. In the next navigation turn, due to the error in the previous turn, the model path starts a bit further away from the GT, however, it starts to realign itself towards the end around the corner. The model is able to locate the target object and stop to pick it up. In the next assembly phase, the model fails to place the collected object at the right location. On the right set, the model shows worse performance. It misses all of the turning needed to reach the target. In the assembly phase, the model misses the target location by 1 space, likely due to misunderstanding the complex spatial relationship in the instructions. In the next navigation phase, the model starts in the wrong place, so ends up arriving at a totally different place from the target position. In the next assembly phase, the performance of the previous turn affected the object configuration, so the model cannot find the place "between the blue hourglass and the purple bucket".