# BANGLAWRITING: A MULTI-PURPOSE OFFLINE BANGLA HANDWRITING DATASET

DATASET MANUAL [LINK]

M. F. Mridha Department of Computer Science & Engineering Bangladesh University of Business & Technology Dhaka, Bangladesh

firoz@bubt.edu.bd

M. Ameer Ali

Department of Information Technology Department of Computer Science & Engineering Bangladesh University of Business & Technology Dhaka, Bangladesh dmaa730@gmail.com

### Abu Quwsar Ohi

Department of Computer Science & Engineering Bangladesh University of Business & Technology Dhaka, Bangladesh quwsarohi@gmail.com

### Mazedul Islam Emon

Department of Information Technology Department of Computer Science & Engineering Bangladesh University of Business & Technology Dhaka, Bangladesh emon.bubt3382@gmail.com

### **Muhammad Mohsin Kabir**

Department of Information Technology Department of Computer Science & Engineering Bangladesh University of Business & Technology Dhaka, Bangladesh m97kabir2@gmail.com

### ABSTRACT

This article presents a Bangla handwriting dataset named BanglaWriting that contains single-page handwritings of 260 individuals of different personalities and ages. Each page includes boundingboxes that bounds each word, along with the unicode representation of the writing. This dataset contains 21,234 words and 32,787 characters in total. Moreover, this dataset includes 5,470 unique words of Bangla vocabulary. Apart from the usual words, the dataset comprises 261 comprehensible overwriting and 450 handwritten strikes and mistakes. All of the bounding-boxes and word labels are manually-generated. The dataset can be used for complex optical character/word recognition, writer identification, handwritten word segmentation, and word generation. Furthermore, this dataset is suitable for extracting age-based and gender-based variation of handwriting.

Keywords Writer identification · Word Segmentation · Optical Word Recognition · Optical Character Recognition

### **Specifications Table**

Subject	Computer Vision and Pattern Recognition
Specific subject area	Optical character recognition, word segmentation, writer identification
Type of data	Image
	JSON
How data were acquired	The images of the handwriting were captured using scanners and smartphone cameras.
	Each of the handwriting-images was cropped and annotated manually.
Data format	Raw data
	Converted data
	Annotations

Parameters for data	Scanner: HP Scanjet 2400		
	5		
collection	Smartphone camera: Xiaomi Redmi 6, Xiaomi Redmi 7		
	A single image contains the handwriting of an individual. Each individual is identified		
	using age, gender, and unique person id. The handwritten words are segmented using		
	bounding-boxes. Each of the bounding-boxes contains the characters that are written.		
	Labelme [1] software is used to draw and label the bounding-boxes.		
Description of data	The writings were conducted using regular stationery products. Writers were advised to		
collection	write on a random topic. Only one page of writing was collected from each individual.		
	The handwritings were further captured using scanners and smartphone cameras. Each		
	captured image was cropped and annotated manually.		
Data source location	Institution: Bangladesh University of Business & Technology		
	District: Dhaka, Kishoreganj, Gopalganj, Comilla, Gazipur, Tangail, Netrakona, My-		
	mensingh		
	Country: Bangladesh		
Data accessibility	Repository name: Mendeley		
	Data identification number: 10.17632/r43wkvdk4w.1		
	Direct URL to data: https://data.mendeley.com/datasets/r43wkvdk4w/1		

### Value of the Data

- The dataset exploits possibilities and usage of handwritings from scanned and pictured documents. The usage of scanned and pictured forms in the recognition and identification process is often termed as an offline approach.
- The dataset is suitable for machine learning [2] models, deep learning [3] models, producing embedding vectors [4] of handwriting, etc.
- The dataset exploits all possible potentials of Bangla handwriting [5]. The dataset contains bounding-box annotations for each handwritten word, unicode representation for each written word, and writer information for each document. Therefore, the dataset is suitable for word segmentation, optical character recognition, writer identification, writer verification, and handwriting generation.
- The dataset contains raw images (without any pre-processing) of each document. The dataset also contains supplementary pre-processing scripts to suspend excess lighting and noises.
- The dataset can be used to explore writing patterns related to age and gender.

# **1** Data Description

BanglaWriting, the dataset presented in this paper, aims to provide a preferable handwriting dataset that is enriched from every dimension. The dataset can be used in diverse machine learning and deep learning based applications. It can be implemented in handwriting biometric tasks, including identification, verification, and age/gender estimation. Further, the dataset has possibilities for specific computer vision tasks such as optical character recognition and handwriting segmentation. Moreover, the dataset has the capability of fueling generative handwriting models. Fig. 1 illustrates the possible domains on which the dataset can contribute.

This dataset's construction and usage are different from usual Bangla datasets [6]. The currently available datasets for Bangla writing only include isolated character writings. Whereas, the BanglaWriting dataset contains word-based writing with bounding-boxes. The dataset is implemented based on well-known offline handwriting, and writer recognition datasets [5]. Table 1 presents a comparison BanglaWriting dataset with some of the popular datasets of diverse languages. Most of the bigger datasets (such as KHATT [7], IAM [5]) include some automated and pre-estimated parameters to label the data. In comparison, the annotations and labels of the BanglaWriting dataset are manually determined. Hence from the overall evaluation, it can be concluded that the BanglaWriting dataset attains a marginal amount of quality data.

The BanglaWriting dataset contains single-page handwritings of 260 individuals from eight different districts (illustrated in Table 4). It consists of 5,470 unique words and 124 unique characters. Moreover, the overall dataset comprises 21,234 words and 32,787 characters in total. The dataset contains Bangla characters, numerics, diacritics, and conjuncts. Furthermore, it has punctuation marks and English alphabets mixed with Bangla writing. Table 2 illustrates the Bangla characters that exist in the dataset. For better understanding, Fig. 2 explicates the underlying construction of a Bangla word. Fig. 3 illustrates a sample of the BanglaWriting dataset, bounding-box, and labels.

The dataset is presented in two different versions, i) raw and ii) converted. The raw file contains raw images that were manually cropped, and no image-processing techniques were applied. Hence, the raw dataset includes a diversity of

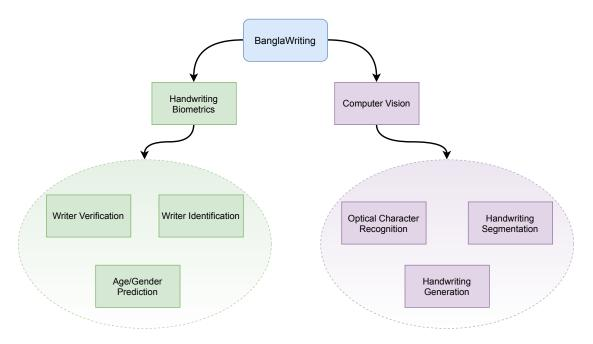


Figure 1: The BanglaWriting dataset can be used for handwriting biometrics and computer vision-specific tasks. The dataset has possibilities in various fields, including identifying writers, to generating handwritings from unicode.

Table 1: The table illustrates a quantitative comparison of the BanglaWriting dataset with some famous datasets in		
different languages. The BanglaWriting dataset targets almost all possible domains of interest in offline handwriting		
processing. In general, most datasets neglect various classes (overwriting, random strikes) of handwriting. Hence, we		
exclude the number of classes in comparison.		

Dataset	Language	Writers	<b>Total Documents</b>	Word Count	Word-level Bounding-box
RIMES [8]	French	1300	12723	300000	Yes
KHATT [7]	Arabic	1000	2000	165890	No
IAM [5]	English	400	1066	82227	Yes
BanglaWriting	Bangla	260	260	21234	Yes
Firemaker [9]	Dutch	252	1008	-	No
AHDB [10]	Arabic	105	-	10000	Yes

Table 2: The BanglaWriting dataset contains all characters of Bangla vocabulary. The table illustrates the Bangla characters that also exist in the dataset.

Character Type	Characters
Vowel	অ, আ, ই, ঈ, উ, ঋ, এ, ঐ, ও, ঔ
Consonant	ক, খ, গ, ঘ, ঙ, চ, ছ, জ, ঝ, এঃ, ট, ঠ, ড, ঢ, ণ, ত, থ, দ, ধ, ন, প, ফ, ব, ভ, ম, য, র, ল, শ, ষ, স, হ, ৎ, ড়, ঢ়, য়
Diacritic	۱, โ, ो, ू, ू, ८, ८, ८, ८, ८, ८
Numeral	०, ১, ২, ৩, ৪, ৫, ৬, ৭, ৮, ৯

color shifts, shadowing effects in images. On the contrary, the converted file contains a furnished version of the raw images (discussed in Section 2.5). Fig. 6 illustrates the difference between the raw and converted dataset images. Further, Fig. 4 shows the directory structure for both dataset versions.

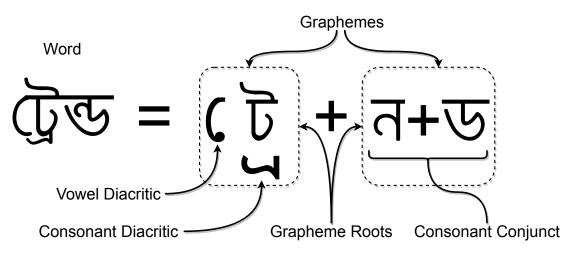


Figure 2: Graphemes are the smallest unit of meaningful writing. A grapheme always contains a grapheme root. In the Bangla writing system, a grapheme may have one vowel and one consonant diacritic. Occasionally, a grapheme may include consonant conjuncts as it's grapheme root. The figure is derived from [11, 12].

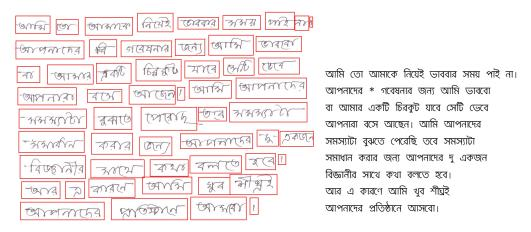


Figure 3: The left image illustrates a handwriting image with word-level bounding-boxes. The labels/words for each bounding-box is presented on the right. The excluded word (second row, second word) is marked using an asterisk (\*).

Each of the pictures in both datasets comprises the writing of a single individual. Individual images are named based on the following convention,

Where,

personIdentifier = Unique id assigned to an individual. age = Age of the individual. gender = Gender of the individual. 0 for females and 1 for males.

For every image data, a *JSON* file is also included with the same naming convention. The *JSON* file contains the word-level bounding-box information and labels for each bounding-box. The *JSON* format is illustrated in Fig. 9 and it is further elaborated in Section 2.4.

The labels for each word-level bounding-box represents the words written in unicode format. There are three possible classes/label-formats maintained, which are presented below.

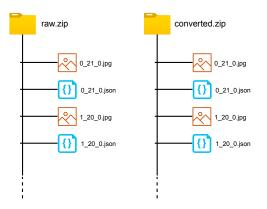


Figure 4: The figure illustrates the directory structure of the BanglaWriting data files. The 'raw.zip' contains raw images that were only labeled. The 'converted.zip' contains labels, and the images are manually processed using the additional script [13]. For every image file, there exists a *JSON* file with the same naming scheme. The *JSON* file contains the bounding-boxes and labels.

Table 3: The table describes the quantitative distribution of each label along with the labeling schemes.

Class	Count	Label Scheme
Clear writing	21234	Contains word in unicode
Overwriting	261	Contains word in unicode with asterisk '*'
Strike and mistakes	450	Contains asterisk '*'

- 1. **Clear writing**: By clear writing, we refer if the bounding-box contains written word that the writer intended to write and are understandable. In this case, we label the bounding-box with the unicode value of the written word.
- 2. **Overwriting**: By overwriting, we refer if the bounding-box contains the written word, but some of the characters have been stroked out. Writers often strike-out some character to refer to exclude that character. In such a case, we label the comprehensible characters with proper unicodes, and we omit the stroked out characters in the label. In such a case, we add an asterisk ('\*') with the Unicode label to mark the issue.
- 3. **Strikes and mistakes**: The dataset contains some random strikes (such as word underlines, rules), and fully stroked out words. We do not include any unicode in such cases, and we only label them using an asterisk ('\*').

Fig. 5 further illustrates some examples of the labels mentioned above. Moreover, Table 3 represents the quantitative distribution of each class in the dataset.

The dataset also includes a supplementary script [13] used to produce the furnished images of the 'converted' version of the data. The script is used to reduce the noises and light variations of the 'raw' data images.

•

District	Total Documents
Dhaka	48
Gopalganj	26
Comilla	14
Gazipur	21
Tangail	36
Netrakona	25
Kishoreganj	46
Mymensingh	44




Figure 5: The figure depicts some examples of the words and labels generated for each class. The left, middle, and right columns explicate clear writing, overwriting, and strikes/mistakes, respectively.

# 2 Experimental Design, Materials and Methods

## 2.1 Data Collection

The dataset was collected from the students of Bangladesh University of Business and Technology. Furthermore, to generate a better age distribution of the dataset, the students' household members were also included. Fig. 7 illustrates the age and gender distribution of the population. However, the writers were selected based on the primary clinical constraints, a) The minimum age of the writers can be 8, b) The writers should be physically fit to write.

The writers written on A4-sized papers, and regular ball-point and gel pens were used for writing. Each individual was suggested to write on any topic. Therefore, each document contains a diverse number of words. Fig. 8 represents the word distribution per document. Moreover, allowing writers to write on random topics also resulted in making mistakes and overwriting that are also labeled.

The writers are from eight different districts of Bangladesh. We define a writer belonging to a particular district if he/she stayed in the district for more than ten years. Table 4 illustrates a quantitative distribution of the geographical location of the writers.

### 2.2 Data Extraction

The handwritten pages were further imaged using a scanner and smartphone cameras. The dataset contains a total of 52 scanned images and 208 images captured using smartphone cameras. The scanned images do not contain any noisy conditions. On the contrary, the images captured using smartphone cameras have noises due to environmental factors, such as various lighting effects, glazes of flashlight, and shadow effects.

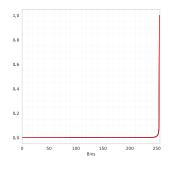
### 2.3 Data Preprocessing

Each image data were cropped and strengthened manually. The images were named using the formula, *personIdentifier\_age\_gender*. No augmentation was applied to increase the dataset's size to ensure the dataset's authenticity and quality.

# 2.4 Data Labeling

The dataset was manually annotated using *labelme* [1] software. Fig. 3 illustrates the word-based bounding-boxes and the unicode-text labels for each bounding-box. The figure also demonstrates the annotation policy adapted for overwriting and cropped words/characters. Table 3 illustrates the labeling policy adopted for three different labels/classes of the word-based bounding-boxes.


#### Image: Raw 0\_21\_0

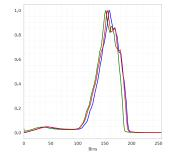


#### Image: Converted 0\_21\_0

# 

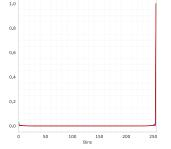
#### Image: Raw 168\_21\_0





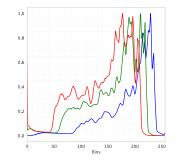
#### Image: Converted 168\_21\_0

পণ্য কিনেদ কণ্টামি করা হয়। কিনেশ পদ্য মুখ্যার করে প্রায় বৈদেশি মুখ্রী তার্জন করা মায়। একমমম শংশল মের প বাং নারেন্দ্র পাঁট ও জাইর্জাত পদ্য হিরে এইজা ব্যায়িশ পদ্য ।প্রার্জী সময়ে পারে চাহিম্ করে লেমে ০ অর্জনে বাং নারেরের জিজারীর প্রার্জ অর্জনে বাং নারেরের জিজারীর প্রায় এ বং মার্টিরে মুখন বেল্প স্লাচনা উল্লন লার্ট রেটিছে। বাং নারদেন উল্লন ল্লা রেটিছে। বাং নারদেন সাইরণ ০ ডা, নায়া, মান্যমের ফ্রান, বিয়ার্জ্ব ক্যায়, কিনি জারাণ, রিয়ার্জ্য দিং নি ও আনস্যা ৫০০০,



#### Image: Raw 217\_21\_0

মশভিটান। বিষয়ন সমাৰব্বাতি উব্লতি বনুক কাৰি কাৰ্দি। (শ দেনা মত বেনি বিষয়াকৃত উপন ভিউকনিল দে ও কাৰ্মাণ্ড বেনি উব্লত। ভিজ্ঞান সমাৰবাছিকে ক্বত পাৰ্বত ইবুকি লগে কৰি কলিছে বিয়ে সাছে।...। বিষয়ান হোবা তামক কছেছে ভলাভ পাৰি। বিষয়ান হাজন তামক মা ব্যক্তাফ কৰি। তৰ্তামত কিনান তামক উব্লতিত সভে তামকো না ব্যক্তাফ কৰি। তৰ্তামত কিনান তামক উব্লতিত সভে তামকো কিন্তা না ব্যক্তাফ বাৰে তামন কিনাৰ ব্যক্ত হাঁৱী পাৰিছিত লাম কাৰ্দেণ্ডে ।



#### Image: Converted 217\_21\_0

তল্পতিনিদ। বিষয়ন নগরবজাতি উদ্ধৃতি হাঁ হা বি বাদি। (ত তেন মত ভেনি প্রিকারের উপর ভির্কলীন ও ও রাশেন্ত তেনি উদ্ধৃত। বিষয়ান নদায়র্মাণিতে ভূত লেভি উদ্ধৃতি লেল উদ্ধৃত বিষয়ে নিয়ে নাউথা বিষয়ন ত্রেল্ ওলাল বাদ্ধৃত তলত লাভি। বিষয়ন হাজ তলালা নাস্ত্রজা বাদি। বর্তানে বিষয়ান তারত উদ্ধৃতি পতে তামেনেরে বিল মন্দের আলম, ভিন নদাননিয়া প্রসাত তেন্ লভিচান বি ব্যতানত তারে তারা দিয়েত হাঁই পার্টিচিত নার আলে(2-)

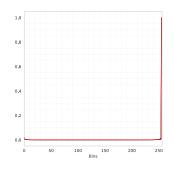


Figure 6: The illustration points out the image data variation in the 'raw' and 'converted' versions of the BanglaWriting dataset. The upper row illustrates the raw version's image data, where the first image is taken using a scanner, and the rest are captured using a smartphone camera. The second row illustrates color histograms w.r.t. the images. The third row depicts the same pictures from the converted version (processed using the supplementary script [13]). The fourth row illustrates the color histogram w.r.t. the images in the third row. By comparing the color histograms, it can be concluded that the 'raw' version's images contain color shifts and light issues. In contrast, the converted images exclude those challenges.

The bounding-box and label information for each image was separately saved on individual JSON files, following the same naming convention of the handwritten images. Fig. 9 illustrates the standard JSON-file parameters that

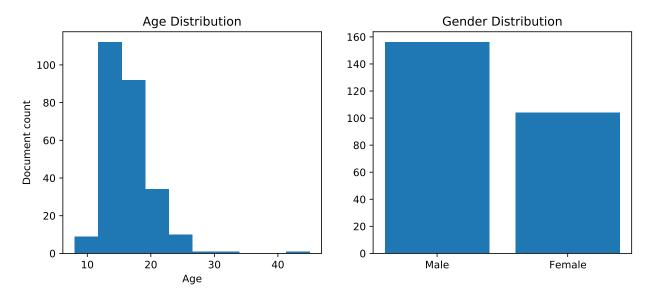


Figure 7: The left graph exhibits age distribution, and the right graph demonstrates the gender distribution of the dataset.

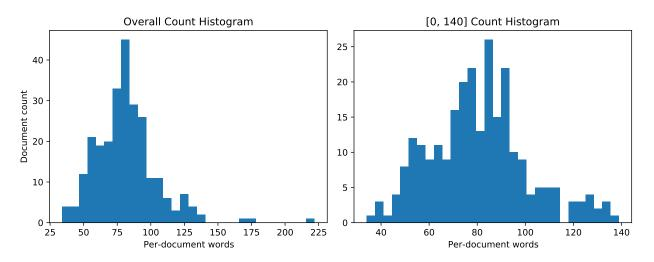


Figure 8: The left graph illustrates the word per document distribution for each paper. The right graph shows the same scenario without outliers. The word-count histogram simulates normal distribution.

were generated for each image. The "shape" property contains an array of "label" and "points" parameter pairs. The "label" parameter contains the written word (in unicode-8) in the bounding-box. Whereas, the "points" parameter contains an array of starting and ending pixel-coordinates of the bounding-box. The "imagePath", "imageHeight", and "imageWidth" contains some additional information such as, the filename of the corresponding image, the height and width of the image, respectively.

### 2.5 Supplementary Script

As the dataset contains raw images taken using scanners and smartphones, a difference of lightning and background noise is noticed (illustrated in Fig. 6). Hence, the dataset includes a supplementary *Python* [14] and *OpenCV* [15] based script [13] that eliminates lightning issues and reduces the background noises. The script further furnishes the images and generates images suitable for machine learning and deep learning strategies. The furnished images are provided in the 'converted.zip' file, whereas the 'raw.zip' contains the raw images where no image-processing techniques were applied.

```
{
1
       "shapes": [
2
       {"label": "wordLabel",
3
            "points": [[xmin, ymin], [xmax, ymax]]
4
5
       },
       {"label": "wordLabel",
6
7
            "points": [[xmin, ymin], [xmax, ymax]]
       },
8
9
       . . . .
       ],
10
       "imagePath": "uniquePersonIdentifier_age_gender.jpg",
11
       "imageHeight": Xpx,
"imageWidth": Ypx
12
13
14
  }
```

Figure 9: The figure illustrates a JSON structure that interprets the bounding-boxes and labels information for each handwriting image data.

## **Ethics Statement**

All the handwritings were obtained with the consent of the individuals who had participated in the writing.

## Acknowledgments

The authors would like to thank the Advanced Machine Learning (AML) lab and the Bangladesh University of Business and Technology (BUBT) for their resource sharing and precious suggestions.

# **Declaration of Competing Interest**

The authors declare that they have no known competing financial interests or personal relationships which have, or could be perceived to have, influenced the work reported in this article.

# References

- [1] Kentaro Wada. labelme: Image Polygonal Annotation with Python. https://github.com/wkentaro/labelme, 2016.
- [2] Donald Michie, David J Spiegelhalter, CC Taylor, et al. Machine learning. *Neural and Statistical Classification*, 13(1994):1–298, 1994.
- [3] Yann LeCun, Yoshua Bengio, and Geoffrey Hinton. Deep learning. nature, 521(7553):436-444, 2015.
- [4] Abu Quwsar Ohi, MF Mridha, Farisa Benta Safir, Md Abdul Hamid, and Muhammad Mostafa Monowar. Autoembedder: A semi-supervised dnn embedding system for clustering. *Knowledge-Based Systems*, 204:106190, 2020.
- [5] U-V Marti and Horst Bunke. The iam-database: an english sentence database for offline handwriting recognition. *International Journal on Document Analysis and Recognition*, 5(1):39–46, 2002.
- [6] Mithun Biswas, Rafiqul Islam, Gautam Kumar Shom, Md Shopon, Nabeel Mohammed, Sifat Momen, and Anowarul Abedin. Banglalekha-isolated: A multi-purpose comprehensive dataset of handwritten bangla isolated characters. *Data in brief*, 12:103–107, 2017.
- [7] Sabri A Mahmoud, Irfan Ahmad, Wasfi G Al-Khatib, Mohammad Alshayeb, Mohammad Tanvir Parvez, Volker Märgner, and Gernot A Fink. Khatt: An open arabic offline handwritten text database. *Pattern Recognition*, 47(3):1096–1112, 2014.
- [8] Emmanuèle Grosicki<sup>1</sup>, Matthieu Carre, Jean-Marie Brodin, and Edouard Geoffrois<sup>1</sup>. Rimes evaluation campaign for handwritten mail processing. 2008.
- [9] Lambert Schomaker and Louis Vuurpijl. *Forensic writer identification: A benchmark data set and a comparison of two systems.* NICI (NIjmegen Institute of Cognitive Information), Katholieke Universiteit ..., 2000.
- [10] Somaya Al-Ma'adeed, Dave Elliman, and Colin A Higgins. A data base for arabic handwritten text recognition research. In *Proceedings eighth international workshop on frontiers in handwriting recognition*, pages 485–489. IEEE, 2002.
- [11] Kaggle. Bengali.AI Handwritten Grapheme Classification. https://www.kaggle.com/competitions/ bengaliai-cv19/discussion/122421#699069, 2019.
- [12] Samiul Alam, Tahsin Reasat, Asif Shahriyar Sushmit, Sadi Mohammad Siddique, Fuad Rahman, Mahady Hasan, and Ahmed Imtiaz Humayun. A large multi-target dataset of common bengali handwritten graphemes. In International Conference on Document Analysis and Recognition, pages 383–398. Springer, 2021.
- [13] Abu Quwsar Ohi. BanglaWriting: A multi-purpose offline Bangla handwriting dataset (script). https://github.com/QuwsarOhi/BanglaWriting, 2020.
- [14] Guido Rossum. Python reference manual. 1995.
- [15] G. Bradski. The OpenCV Library. Dr. Dobb's Journal of Software Tools, 2000.