An approximation to determine the source of the WOW! Signal

Alberto Caballero¹

Abstract: In this paper it is analysed which of the thousands of stars in the WOW! Signal region could have the highest chance of being the real source of the signal, providing that it came from a star system similar to ours. A total of 66 G and K-type stars are sampled, but only one of them is identified as a potential Sun-like star considering the available information in the Gaia Archive. This candidate source, which is named 2MASS 19281982-2640123, therefore becomes an ideal target to conduct observations in the search for potentially habitable exoplanets. Another two candidate stars have a luminosity error interval that includes the luminosity of the Sun, and 14 candidates more are also identified as potential Sun-like stars, but the estimations on their luminosity were unknown.

Keywords: WOW! Signal, SETI, Search for Extraterrestrial Intelligence, interstellar radio message, alien life.

1. Introduction

As of October 2020, the WOW! Signal remains the strongest candidate SETI signal. It has been suggested that the signal was produced by hydrogen clouds from Comets 266/P Christensen and P/2008 Y2 (Paris and Davies, 2015). However, this hypothesis has been dismissed by the scientific community, and the source of the signal remains unknown.

Despite the WOW! Signal never repeated, the key aspect was its duration. The signal lasted for 72 seconds, but since this was the maximum amount of time that the Big Ear radio telescope was able to observe, it is likely that the signal would have lasted longer.

The main problem, however, is that the signal never repeated. Follow-up observations of the area conducted by many observatories during several years never detected another signal (Gray and Ellingsen, 2002). Nonetheless, the fact that the signal never repeated, does not necessarily discard that it was produced by extraterrestrial intelligence.

In fact, if we analyse the history of (the few) radio signals that humanity have sent to several targets in the hope of contacting a civilization, none of those transmissions had a long duration or were repeatedly sent for a long time. An extraterrestrial civilization could have opted to behave in a similar manner.

Few attempts have been made to determine the exact location of the WOW! Signal due to the difficulty involved. Despite it was detected in just one of the two feed horns of the radio telescope, the data was processed in a way that does not allow us to determine which of the feed horns actually received the signal.

The other reason that makes difficult to determine the exact source is the high uncertainly in declination: 20 arcminutes. The following image shows an

¹ alberto.caballero@uvigo.es

approximation of the two sections of the sky that could contain the source of the signal, each of them with thousands of stars.




Figure 1: In red, the two regions where the WOW! Signal could have originated Source: Pan-STARRS/DR1

The coordinates of the signal are RA: $19h25m31s \pm 10s$ (for the positive horn), $19h28m22s \pm 10s$ (for the negative horn), and DEC: $-26°57' \pm 20'$, both in J2000 equinox (Ehman, 1997). In this article an attempt is made to create a list of the possible sources of the signal assuming that, if it was produced by an extraterrestrial civilization, their exoplanet is similar to Earth.

2. Methodology

In order to create a list of possible sources, the Gaia Archive and its 'gaiadr2.gaia_source' database are used. For the positive horn, the RA interval was set between 19:25:21 and 19:25:41. For the negative horn, it was set between 19:28:12 and 19:28:32. The DEC interval was set between -27.2833 and -26.6167 for both horns.

To filter an optimistic sample of stars that range from intermediate K to G type, several parameters were added. Radius_val (estimated radius of the star) was set

between 0.83 and 1.15, teff_val (estimated temperature) was set between 4,450 and 6000 Kelvin, and lum_val (estimated luminosity) was set between 0.34 and 1.5.

A conservative sample of candidate sources only include Sun-like stars with a teff_val between 5730 and 5830.

3. Optimistic sample of candidate sources

For the positive horn, the following list extracted from the Gaia Archive shows a total of 38 candidates that were found.

deg deg mas mag K solRad 6765764507112448256 291.4078244106725 -27.25103348064761 0.6617190537184244 15.817942 5338.75 1.06742 6765765258727494400 291.3880678944634 -27.232111134776794 0.745458633122556 16.440039 4985.6665 0.84121 6765764507112457472 291.4050378881666 -27.242314482415665 0.8690020759734415 15.33458 5208.98 1.07687 6765765469185138256 291.3405777082392 -27.231619063047397 0.61149461806396963 15.834018 5791.3335 0.95622 6765765159947515264 291.3498168952102 -27.262044885229212 4.132132545543122 11.953611 5473.5 0.95622	172 0.3939163 784 0.7691992 0605 0.92141634 014 0.73949575
6765765258727494400 291.3880678944634 -27.232111134776794 0.745458633122556 16.440039 4985.6665 0.84121 6765765258727494400 291.3880678944634 -27.232111134776794 0.745458633122556 16.440039 4985.6665 0.84121 67657654507112457472 291.4050378881666 -27.242314482415665 0.8690020759734415 15.33458 5208.98 1.07687 6765765469185193856 291.3405777082392 -27.231619063047397 0.6119436180636963 15.834018 5791.3335 0.95350	172 0.3939163 784 0.7691992 0605 0.92141634 014 0.73949575
6765764507112457472 291.4050378881666 -27.242314482415665 0.8690020759734415 15.33458 5208.98 1.07687 6765765469185193856 291.3405777082392 -27.231619063047397 0.6119436180636963 15.834018 5791.3335 0.95360	784 0.7691992 0605 0.92141634 914 0.73949575
6765765469185193856 291.3405777082392 -27.231619063047397 0.6119436180636963 15.834018 5791.3335 0.95350	0605 0.92141634 014 0.73949575
	0.73949575
6765765150047515264 201 2409160052102 27 262044995220212 4 122122545542122 11 052644 5472 5 0 0562	
010010010000000001000001000000000000000	0.53355104
6765776258143127296 291.3894525946542 -27.076231480909186 1.039794636307421 15.3299265 5282.663 0.87203	
6765774986832739456 291.4063064229606 -27.143010661715195 1.489180692281826 14.933055 4979.0 0.84579	0.39608628
6765776395582109184 291.3549437124267 -27.071737100248757 1.2561866682267304 14.481471 5354.0 1.03361	0.79090005
6765776322562322432 291.3802140337682 -27.067936288917686 0.548376333515173 15.986092 5672.0 1.03840	039 1.0054771
6765967023410285824 291.3471247775688 -26.937616985335993 0.8856357690749613 14.837008 5739.6665 1.06333	346 1.1055572
6765967882403793920 291.3407598229724 -26.87675246899194 0.834710615463235 15.204329 5321.6665 1.13107	0.9244254
6765966576733650176 291.3815830436253 -26.948958807736112 0.6433463227673782 16.145773 5100.5 1.05410	0.67750466
6765965850879999232 291.36090333085394 -26.994445033634367 0.5845269379581346 15.975662 5324.0 1.13112	0.92611355
6765966542373897984 291.4161831365087 -26.93292040204237 2.233219284845393 13.188023 5360.0 1.05203	328 0.8230239
6765965820819385088 291.3477417977837 -27.011847032815247 0.7358897849096999 15.778309 5643.3335 0.86113	3155 0.677605
6765966817251822976 291.4062167740024 -26.91715196942292 0.8671629077437688 15.4946165 5597.8447 0.84793	0.6360725
6765966370575194368 291.3993763620409 -26.966779530092996 1.9262678052195197 14.305581 5008.5864 0.85989	0.41922235
6765966576733648768 291.37296675485896 -26.959119803252666 0.9686262433653223 14.830159 5374.5 1.13144	44 0.96230567
6765966503715392256 291.4024104176108 -26.944489145141773 2.2952767970537167 12.569741 5914.5 1.09236	635 1.3155313
6765970940420526080 291.34271484185274 -26.851809389087308 1.015469282933235 14.987729 5309.6724 1.03275	581 0.76377034
6765967813684287616 291.35558214834754 -26.8975149203459 0.7729907465387106 15.615973 5348.0 0.99880	0.7352214
6765966576733650816 291.3791057796132 -26.95007259508542 0.8129311982244052 15.814709 4993.0 1.02498	0.58827204
6765995194097657728 291.39061240901964 -26.774968594519052 0.7900374481004636 16.382814 4922.0 0.84229	0.37514076
6765991418824567296 291.37685980536037 -26.852073066964092 1.1644933594104796 14.982484 5093.495 0.99845	58 0.6045301
6765991384464827648 291.36886654958215 -26.861500548892298 0.6195416137772571 16.585733 5202.6665 0.85145	54 0.4785431
6765996400986745856 291.3605625401642 -26.719099268419004 0.5490298668754247 16.114515 5334.6665 1.12434	402 0.92239994
6765998084613926400 291.40933867337293 -26.669647247919453 1.0428271108018765 15.674025 4867.0 0.91072	0.41928554
6765991040867405568 291.3959560903157 -26.88825362294387 0.9275737800195296 15.949698 4889.0 0.89122	0.40883276
6765994579920532224 291.37891647634257 -26.803075768824147 0.6165501479055495 15.979432 5374.5 1.04704	474 0.8240994
6765996023029593472 291.3685770130869 -26.750913371240294 0.7499241878171775 15.627783 5162.0 1.11454	408 0.7946184
6765994648640031104 291.33770132924815 -26.818556732487767 0.6723169607891949 15.748095 5332.0 1.08821	161 0.8623538
6765994339402347136 291.3522928418148 -26.852118591986823 0.7348805803778272 16.118809 4870.0 1.05128	0.560084
6765996882023035392 291.4096869651997 -26.731824228151872 0.5614153597745786 15.911455 5452.0 1.14771	177 1.0485479
6765997633639271552 291.399361758971 -26.732110164267503 0.7219073480322802 16.138458 5339.5 0.84391	0.5215466
6765996126108802816 291.38633280833335 -26.741936856548573 1.1596343970316858 15.29579 5107.935 0.86186	0.4555646 0.4555646
6765990284953127808 291.41888355191026 -26.90546674512369 1.0200372317532642 15.25953 5086.6636 1.00667	0.6112334
6765991143946632064 291.3971991733755 -26.86656692552351 1.6675611560931494 14.08374 5312.75 0.95232	0.65094507
6766010316680810880 291.40816971816764 -26.634124358309908 0.5060977859031384 16.258465 5733.0 0.96940	0476 0.9146033

Figure 2: List of G and early-to-mid K type stars in the WOW! Signal region, positive feed horn Source: ESA

With the parallax values is possible to know how far each star is. The higher the parallax, the closer the star. Out of the 38 stars, the closest one seems to be source_ID: 6765765159947515264, with a parallax of 4.132132545543122 milliarcseconds, which is around 242 parsecs, or 789 light years. For the negative

horn, the following list extracted from the Gaia Archive shows a total of 28 candidates that were found.

source_id	ra	dec	parallax	phot_g_mean_mag	teff_val	radius_val	lum_val
	deg	deg	mas	mag	к	solRad	solLum
6765736057248561280	292.1006411084745	-27.21261451522549	0.6770301939417982	15.823268	5769.5	0.87326604	0.76127326
6765743066636007296	292.09496370141426	-26.99746405912848	0.851001741594187	15.519336	5400.25	0.9272313	0.65875864
6765741314288690304	292.060361979927	-27.0593914881932	1.6625818516315762	14.252357	5144.3335	0.9551288	0.5756189
6765730319172282240	292.0560940194295	-27.224607313260446	0.6585505506342175	15.246085	5827.0195	1.1461735	1.3645244
6765742615659064320	292.0929014486811	-27.04707574266142	0.5619097663211164	16.100163	5774.6665	0.9244046	0.8561041
6765742856177287296	292.0868209180845	-27.031051726628903	1.1606470433537	14.985551	5230.0	0.93771935	0.59271675
6765740111697782016	292.09474860429157	-27.108498876731172	0.6230461047113127	16.299883	5234.28	0.95176905	0.6126121
6765735228318190080	292.12287647730295	-27.22957020598409	0.6959928922176472	16.41032	4993.0	0.91000867	0.4636946
6765730353532007808	292.07902880171923	-27.21720126238249	1.1529966721926206	14.469317	5424.5	1.0984589	0.94124174
6765742894836663296	292.0759513968115	-27.030785816974635	0.6098307913751307	16.160534	5499.3335	0.92362803	0.70295763
6765740042978281600	292.1265748541325	-27.10483117369423	0.7224034322118007	16.033098	5072.115	1.0025636	0.59934235
6765790345636231552	292.05900196055336	-26.960555365946902	5.99738492568554	10.847295	5438.6665	1.1128556	0.9762072
6765790379995741568	292.1087982137261	-26.97226361335549	0.6850750555485354	15.4897785	5871.3335	0.9688844	1.0050453
6765790861032086912	292.0930345124132	-26.915360128567457	0.6568770612523586	16.530819	4838.0	0.9899087	0.48366922
6765791548226860032	292.0526515365629	-26.92236323264193	0.5711494805445938	16.207207	5220.0	1.0906745	0.7957325
6765790581857735424	292.1253427521075	-26.944584694882142	0.6072714874748856	16.341255	5171.467	0.98649144	0.62709934
6766173662876487040	292.1018977249007	-26.703533903204548	0.8196983473427807	15.744305	5295.955	0.9085708	0.5850452
6766185860583649280	292.07907228629284	-26.65468402891079	0.8343066865491464	15.039279	5727.6934	1.0330772	1.0348547
6766170570500493184	292.0538562962534	-26.818120313593298	1.16983605540771	15.3357725	4952.4927	0.9067327	0.44560352
6766170364342062720	292.0638655786175	-26.824618062756596	0.5808766874796816	15.902043	5872.9	0.9445489	0.9562116
6766174040833637248	292.09353773619483	-26.664311851782127	1.3169351714788855	13.793874	5763.25	1.1457651	1.3048353
6766174075193374464	292.1042995558813	-26.655675199554384	1.3838029577182769	14.053238	5342.5	1.1486186	0.9683326
6766185791864654720	292.082562206216	-26.670163196643735	1.8108125151055896	13.3890915	5783.0	0.9965662	1.0007366
6766167237604777728	292.0821866791453	-26.865065174203693	0.6077678961151007	16.136177	5231.75	1.05332	0.7488647
6766167271964515456	292.09507515404727	-26.861305154776026	0.946032078198879	15.3182125	5293.3335	0.9590382	0.6505543
6766167271964515712	292.0928906903116	-26.856928874197855	1.0494598017362597	14.216689	6000.0	1.085432	1.3756406
6766166962726868864	292.10542793511127	-26.89363989479729	0.6353080864011327	15.979972	5447.0	0.9848016	0.7691689
6766166206812624000	292.1162400523931	-26.901633336763922	0.8649620494184755	15.2424755	5457.8867	1.0112089	0.8174752

Figure 3: List of G and early-to-mid K type stars in the WOW! Signal region, negative feed horn Source: ESA

In this sample, the closest star appears to be source_ID: 6765790345636231552, with a parallax of 5.99738492568554 milliarcseconds, which is around 166 parsecs, or 544 light years. The fact that all the stars in both samples are farther than 500 light years away is consistent with Claudio Maccone estimations that the closest communicative civilization is no closer than 500 light years away (Maccone, 2012).

Maccone points out that the distance in which the existence of a communicative civilization is more likely is 1,933 light years away, which is 592 parsecs, equivalent to 1.68 millarcseconds. In the sample of the positive feed horn, the star (apparently a G-type) closer to that distance is source_id: 6765741314288690304, located 1,961 light years away. This star has an estimated temperature 634 Kelvin lower than the Sun, a radius 5% lower, and a luminosity 43% lower.

In the sample of the negative horn, the star (apparently a K-type) closest to that distance is source_id: 6765991143946632064, located 1,955 light years away. This star has an estimated temperature 466 Kelvin lower than the Sun, a radius 5% lower, and a luminosity 35% lower.

4. Conservative sample of candidate sources

If we introduce the interval values corresponding to Sun-like stars in the Gaia Archive, no stars are found in the positive horn beam. If we introduce the same intervals for the negative horn beam, only one Sun-like star is found: source_id: 6766185791864654720, with a RA of 292.082562206216, and a DEC of -26.670163196643735.

The star, which is named as 2MASS 19281982-2640123 in the 2MASS archive, has an estimated temperature of 5,783 Kelvin, a radius of 0.9965662 solar radii, and a luminosity 1.0007366 times that of the Sun. It has a parallax of 1.81 milliarcseconds, which is 552 parsecs, or 1,801 light years.




Figure 4: The only potential Sun-like star found in the WOW! Signal region with the available data Source: PanSTARRS/DR1

2MASS 19281982-2640123 could be, therefore, the only Sun-like star found among the thousands of stars located in the WOW! Signal region. The location of this star has a RA error of 2.2 seconds and a DEC error of 17 arcminutes with respect to the signal.

There are also two more conservative candidates with estimated temperatures similar to the Sun, and with the luminosity of the Sun falling within the interval of their estimated luminosity lower and upper errors. The first one is source_id 6765765469185193856, which corresponds to 2MASS 19252173-2713537, with an estimated temperature of 5,791 K and a luminosity of 0.92 Solar lum. The second one is source_id 6765742615659064320, which is 2MASS 19282229-2702492, with an estimated temperature of 5,774 K and luminosity of 0.85.

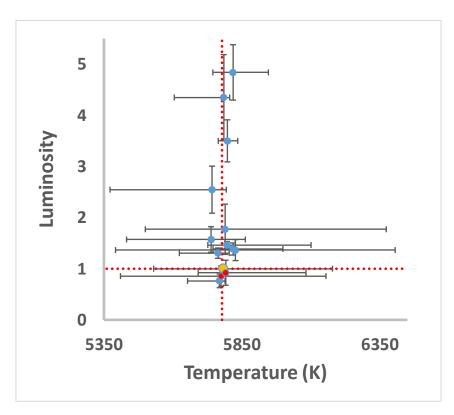


Figure 5: Candidate stars with estimated temperatures between 5,730 and 5,830 K – Error shown for both luminosity and temperature – Vertical red line corresponds to Solar luminosity, and the horizontal red line to Solar temperature – Yellow dot corresponds to 2MASS 19281982-2640123, red dots to 2MASS 19252173-2713537 and 2MASS 19282229-2702492 (below).

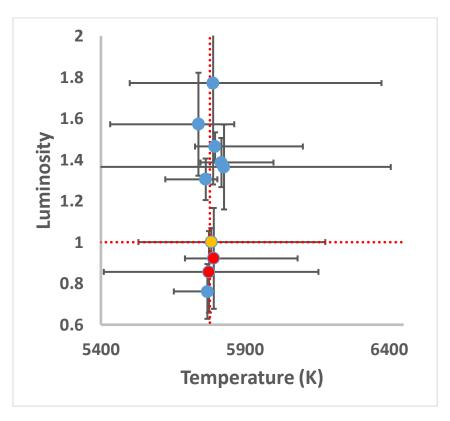


Figure 6: This is figure 5 zoomed in on the candidates with a luminosity more similar to the Sun.

Apart from the three candidates mentioned above, in the Gaia Archive another 14 potential Sun-like stars in the WOW! Signal region were found. However, there is no available data about their luminosity and radius.

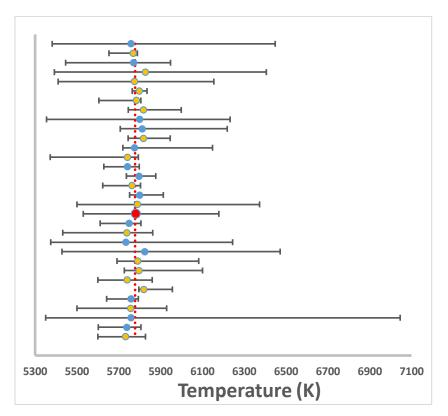


Figure 7: All conservative candidate stars with estimated temperatures between 5,370 and 5,830 K, including errors – Vertical red line corresponds to Solar temperature – Red dot is 2MASS 19281982-2640123, yellow dots are the stars with known temperature and luminosity, and blue dots are the stars with only known temperature.

Some of the stars without known luminosity could be potential Sun-like stars. The most interesting ones are those with an estimated temperature similar to the Sun, and a low error in this parameter. They are source_id 6766167787361134720 (2MASS 19283011-2649582), source_id 6766167168886391296 (2MASS 19282778-2652013), and source_id 6765739355783521280 (2MASS 19281550-2709296).

5. Conclusions

In this paper several candidate sources for the WOW! Signal have been suggested. In the region ranging from $19h25m31s \pm 10s$ to $-26^{\circ}57' \pm 20'$, and $19h28m22s \pm 10s$ to $-26^{\circ}57' \pm 20'$, a total of 66 G and K-type stars were found in the Gaia DR2 archive. Out of this sample, two stars are close to the celestial distance with the highest chance of having a communicative civilization, according to Maccone's mathematical estimations.

With the available data, the only potential Sun-like star in all the WOW! Signal region appears to be 2MASS 19281982-2640123. Despite this star is located too far for sending any reply in the form of a radio or light transmission, it could be a great target to make observations searching for exoplanets around the star.

However, more information such as metallicity, age, and presence or not of stellar companions is needed in order to determine that 2MASS 19281982-2640123 is indeed a Sun-like star. Moreover, another two candidate stars have an error interval of their luminosity that covers the luminosity of the Sun, and three candidates more among 14 are also identified as potential Sun-like stars, but the estimations on their luminosity were unknown.

It is also important to mention that the signal could have come from any of the 66 G and K-type stars, a star that only meets one or two of the parameters set for the optimistic sample (in the WOW! Signal region, a total of 550 stars with a temperature between 4,450 and 6,000 K were found, but no information about their luminosity and radius is available), stars that are not included in the Gaia Archive, a star that is too dim to image with current technology, an extragalactic source, or any other origin.

In any case, since all these stars are located in the same part of the sky, it is ideal to search for exoplanets in the whole region where the WOW! Signal could have come from.

Bibliography:

[1] Antonio Paris and Evan Davies (2015) 'Hydrogen Clouds from Comets 266/P Christensen and P/2008 Y2 (Gibbs) are Candidates for the Source of the 1977 "WOW" Signal'. Link: https://www.jstor.org/stable/jwashacadscie.101.4.25?seq=1

[2] Claudio Maccone (2012) 'The statistical Drake equation'. Link: https://link.springer.com/chapter/10.1007/978-3-642-27437-4_1

[3] ESA (2010) 'Gaia Archive'. Link: https://gea.esac.esa.int/archive/

[4] Jerry R. Ehman (1997) 'The Big Ear Wow! Signal What We Know and Don't Know About It After 20 Years'. Link: http://www.bigear.org/wow20th.htm#esterrors

[5] Robert H. Gray and Simon Ellingsen (2002) 'A Search for Periodic Emissions at the Wow Locale'. Link: https://iopscience.iop.org/article/10.1086/342646