Deep Metric Learning with Spherical Embedding

Dingyi Zhang¹, Yingming Li¹*, Zhongfei Zhang²

¹College of Information Science & Electronic Engineering, Zhejiang University, China ²Department of Computer Science, Binghamton University, USA {dyzhang, yingming}@zju.edu.cn, zhongfei_mark@yahoo.com

Abstract

Deep metric learning has attracted much attention in recent years, due to seamlessly combining the distance metric learning and deep neural network. Many endeavors are devoted to design different pair-based angular loss functions, which decouple the magnitude and direction information for embedding vectors and ensure the training and testing measure consistency. However, these traditional angular losses cannot guarantee that all the sample embeddings are on the surface of the same hypersphere during the training stage, which would result in unstable gradient in batch optimization and may influence the quick convergence of the embedding learning. In this paper, we first investigate the effect of the embedding norm for deep metric learning with angular distance, and then propose a spherical embedding constraint (SEC) to regularize the distribution of the norms. SEC adaptively adjusts the embeddings to fall on the same hypersphere and performs more balanced direction update. Extensive experiments on deep metric learning, face recognition, and contrastive self-supervised learning show that the SEC-based angular space learning strategy significantly improves the performance of the state-of-the-art.

1 Introduction

The objective of distance metric learning is to learn an embedding space where semantically similar instances are encouraged to be closer than semantically different instances [1, 2]. In recent years, with the development of deep learning, deep metric learning (DML) demonstrates evident improvements by employing a neural network as the embedding mapping. With an appropriate distance metric, it is convenient to handle many visual understanding tasks, such as face recognition [3, 4] and fine-grained image retrieval [5, 6, 7]. In regard to the research in DML, an active direction is to design a discriminative loss function for model optimization. A family of pair-based loss functions are proposed, which are constructed by similarities of instance pairs in a mini-batch, such as contrastive loss [8], triplet loss [9, 4], lifted structured loss [5], N-pair loss [10], and multi-similarity loss [11].

Theoretically, either Euclidean distance or angular distance could be employed to measure the similarity between two embeddings in an embedding space, while in the existing DML loss functions, angular distance is usually adopted to disentangle the norm and direction of an embedding, which ensures the training and testing measure consistency. However, this traditional setup usually ignores the importance of the embedding norm for gradient computation. For example, considering a cosine distance which measures the angular distance between two embeddings f_i and f_j , its gradient to an embedding f_i is computed as follows:

$$\frac{\partial\langle \hat{f}_i, \hat{f}_j \rangle}{\partial f_i} = \frac{1}{||f_i||_2} (\hat{f}_j - \cos\theta_{ij}\hat{f}_i), \tag{1}$$

where \hat{f} denotes the l_2 -normalized embedding of f.

^{*}Corresponding author

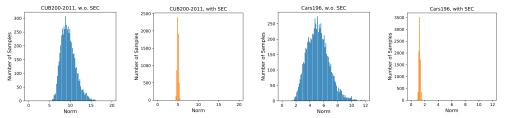


Figure 1: We train models on CUB200-2011 and Cars196 datasets, all with a triplet loss using a cosine distance. Here we show the distribution of learned embeddings' norms with and without SEC.

From the above gradient analysis, we see that the embedding norm plays an important role in the gradient magnitude, which is also mentioned in [12]. When angular distances are optimized in the loss function, it requires the embeddings to have similar norms to achieve a balanced direction update. However, most existing angular loss-based methods cannot guarantee that all the sample embeddings are on the surface of the same hypersphere during the training stage. As shown in Figure 1, the distribution of learned embeddings' norms with the angular triplet loss have a large variance in the training stage. Consequently, the gradient correspondingly would become unstable in batch optimization and may influence the quick convergence of the embedding learning. For example, the direction updating is relatively slower for embeddings with larger norms.

To address the above limitation, in this paper, we propose a spherical embedding constraint (SEC) method for better embedding optimization. SEC attempts to make the embeddings to fall on the surface of the same hypersphere by adaptively adjusting the norms of embeddings. Instead of directly constraining these norms to be a fixed value, which represents the radius of the hypersphere, SEC flexibly reduces the variance of the embedding norm and constrains these norms to be similar. During training, SEC operates on each mini-batch and all embedding norms are pushed to their average value. As shown in Figure 1, the variance of the embedding norms are reduced so that a balanced direction update is performed. Extensive evaluations are conducted on deep metric learning, face recognition, and contrastive self-supervised learning to investigate the performance of angular space learning with SEC. The experiment results on several public datasets show that the proposed method significantly improves the performance of the state-of-the-art.

2 Related work

Batch normalization. Ioffe and Szegedy propose batch normalization (BN) method [13] to deal with the change of input distribution of layers in CNNs. This method has been shown to be effective to accelerate the convergence and to enhance the generalization ability of CNNs. By inserting a BN layer into an arbitrary position in CNNs (usually before the nonlinear function), a Gaussian-like distribution at each dimension of the output is expected to be obtained in a mini-batch. Our SEC also attempts to perform an operation similar to this normalization for obtaining a better generalization performance. The difference is that SEC focuses on optimizing embeddings in an angular space and only restricts the norms of final embeddings to be similar to make them on the same hypersphere.

Angular distance optimization in pair-based and classification loss functions. In deep metric learning task, much effort has been devoted to design pair-based loss functions. Triplet loss [9, 4] encourages the distance of a negative pair to be larger than that of a positive pair by a given margin. N-pair loss [10] extends the triplet loss and pushes more than one negative samples farther away from the anchor simultaneously compared with the positive sample. Multi-similarity loss [11] considers both self-similarity and relative similarity for weighting informative pairs by two iterative steps. Other loss functions includes lifted structured loss [5], proxy-NCA [14], clustering [15], hierarchical triplet loss [16], ranked list loss [17], and tuplet margin loss [18]. Among these methods, angular distance optimization has become a common approach and is employed by most of loss functions mentioned above. With this setup, they decouple the magnitude and direction information of embedding vectors and aim to optimize the angular distance between two embeddings. This way dose achieve a better performance, guaranteeing the consistent training and testing measurement. On the other hand, in face recognition task, researchers also find that in softmax loss, replacing the inner product between weight vectors and embeddings by cosine distance provides better results. A series of cosine-based softmax loss functions have gradually been proposed, including l_2 -softmax [19], normface [20], sphereface [21], cosface [22], and arcface [23]. In addition, recent contrastive learning algorithms

for self-supervised learning also adopt the embedding normalization step and attempt to maximize the cosine similarity between two embeddings generated from a positive pair, *i.e.*, two differently augmented versions or two different views of the same image, with contrastive losses, such as SimCLR [24], CMC [25], and [26]. However, the traditional angular loss setup cannot guarantee that all the sample embeddings are on the surface of the same hypersphere during the training stage, which is usually ignored by the current methods. In this paper, we first investigate the importance of the embedding norm to direction update in batch optimization and then introduce the SEC to improve the optimization process. Further, SEC attempts to perform more balanced embedding update by adaptively adjusting the norms for embeddings and is complementary to the above loss functions.

3 Method

3.1 Revisiting pair-based angular loss functions for deep metric learning

Suppose that we are provided with a set of training images of K classes. We first extract the feature embedding of each sample by CNN and obtain $\{(f, y), \dots\}$, where $f \in \mathcal{R}^D$ denotes the feature embedding and $y \in \{1, \dots, K\}$ is the corresponding label. A normalized Euclidean distance or a cosine distance is usually employed to measure the similarity between two embeddings f_i and f_j ,

normalized Euclidean distance: $S_{ij} = ||\hat{f}_i - \hat{f}_j||_2^2$ cosine distance: $S_{ij} = \langle \hat{f}_i, \hat{f}_j \rangle$

where \hat{f} denotes the l_2 -normalized embedding with a unit norm from the original embedding f, *i.e.*, $\hat{f} = \frac{f}{||f||_2}$. The above two measures are equivalent for computing the angular distance between two embeddings, since $||\hat{f}_i - \hat{f}_j||_2^2 = 2 - 2\langle \hat{f}_i, \hat{f}_j \rangle$.

Then different pair-based loss functions can be constructed by the above similarities. Let S_{ap} denote the similarity of positive pair (\hat{f}_a, \hat{f}_p) and S_{an} denote the similarity of negative pair (\hat{f}_a, \hat{f}_n) , where labels satisfy $y_a = y_p \neq y_n$. The classical triplet loss [4] and tuplet loss (also referred as normalized N-pair loss by us) [10, 18] can be formulated as

$$L_{\text{triplet}} = (||\hat{f}_a - \hat{f}_p||_2^2 - ||\hat{f}_a - \hat{f}_n||_2^2 + m)_+$$
(2)

$$L_{\text{tuplet}} = \log[1 + \sum_{n} e^{s(\langle \hat{f}_a, \hat{f}_n \rangle - \langle \hat{f}_a, \hat{f}_p \rangle)}], \tag{3}$$

where m is a margin hyper-parameter and s is a scale hyper-parameter. Both of them optimize the embeddings in an angular space.

Existing problem. Though the angular space learning ensures the training and testing measure consistency by decoupling the norm and direction of an embedding, the existing pair-based loss functions for angular distance optimization usually ignore the importance of the embedding norm distribution during the training stage. As shown in Figure 1, the distribution of learned embeddings' norms with the vanilla angular triplet loss has a large variance in the training stage, which means that the embeddings are not on the surface of the same hypersphere, resulting in unbalanced direction update for different embeddings and influencing the stability of batch optimization.

3.2 The effect of embedding norm to the optimization process

In this part, the effect of embedding norm is investigated for the optimization of the existing pair-based angular loss functions. We draw two conclusions: (1) when the angular distances are optimized in these loss functions, the gradient of an embedding is always orthogonal to itself. (2) the direction updating of the embedding is easy to be influenced by the large variance norm distribution, resulting in unstable batch optimization and a slower convergence rate.

Since gradient descent-based methods are mainly adopted for deep model optimization, here we would analyze the effect of the embedding norm from the perspective of the gradient. Considering a pair-based angular loss function L, its gradient to an embedding f_i can be formulated as

$$\frac{\partial L}{\partial f_i} = \sum_{(i,j)} \frac{\partial L}{\partial S_{ij}} \frac{\partial S_{ij}}{\partial f_i} = \sum_{(i,j)} \phi_{ij} \frac{\partial S_{ij}}{\partial f_i} = \sum_{(i,j)} \phi_{ij} \frac{\kappa}{||f_i||_2} (-\hat{f}_j + \cos\theta_{ij}\hat{f}_i), \tag{4}$$

where $\kappa = 2$ if L adopts a normalized Euclidean distance and $\kappa = -1$ with a cosine distance. Here (i, j) is a positive or negative index pair, $\cos \theta_{ij} = \langle \hat{f}_i, \hat{f}_j \rangle$ denotes the cosine distance between

embeddings f_i and f_j , and $\phi_{ij} = \frac{\partial L}{\partial S_{ij}}$ is a scalar function which is only related to all S_{ik} terms in the loss function, where S_{ik} could be seen as the angular relationship between embeddings f_i and f_k and k is the index of a positive or negative sample.

Proposition 1. For a pair-based angular loss function, i.e., it is constructed by similarities measured with a normalized Euclidean distance or cosine distance, then its gradient to an embedding is orthogonal to this embedding, i.e., $\langle f_i, \frac{\partial L}{\partial f_i} \rangle = 0$.

Proof. Based on Equation 4, we calculate the inner product between an embedding and the gradient of the loss function to it, *i.e.*,

$$\langle f_i, \frac{\partial L}{\partial f_i} \rangle = \sum_{(i,j)} \phi_{ij} \frac{\kappa}{||f_i||_2} \langle f_i, (-\hat{f}_j + \cos \theta_{ij} \hat{f}_i) \rangle$$
$$= \sum_{(i,j)} \phi_{ij} \frac{\kappa}{||f_i||_2} (-||f_i||_2 \cos \theta_{ij} + \cos \theta_{ij}||f_i||_2) = 0, \tag{5}$$

This conclusion is similar to that in [20]. From Proposition 1, since the gradient of a specific embedding is orthogonal to itself, the change of its direction at each update would be conveniently calculated, as shown in Figure 2. Here the tangent of the angular variation $\Delta \theta$ is used to measure the magnitude of direction change, as tangent is a monotonically increasing function when the angle is in $[0, \pi/2)$. Consequently, for embedding f_i , we have



$$\tan(\Delta\theta)_i = ||\frac{\partial L}{\partial f_i}||_2/||f_i||_2 = \frac{1}{||f_i||_2^2}||\sum_{(i,j)}\phi_{ij}\kappa(-\hat{f}_j + \cos\theta_{ij}\hat{f}_i)||_2.$$
(6) Figure 2: An illustration of $\Delta\theta$.

Proposition 2. Considering a pair-based angular loss function, we assume that the angular relationships among embeddings are fixed. For a specific embedding at one update, if it has a larger norm, then it gets a smaller change in its direction and vice versa.

Proof. From Equation 6, we observe that $\frac{1}{||f_i||_2^2}$ is the only term which is related to the norm of this embedding, while the other terms are constants or only related to the angular relationship among embeddings. Therefore, when

$$||f_i^{(1)}||_2 > ||f_i^{(2)}||_2, \tag{7}$$

we obtain

$$\tan(\Delta\theta)_i^{(1)} < \tan(\Delta\theta)_i^{(2)},\tag{8}$$

which indicates a smaller change in this embedding's direction updating.

From Proposition 2, for a specific embedding, the change in its direction at one update is not only related to the angular relationship, but also inversely proportional to the square of its norm. A similar observation is also reported in [12]. However, we note that the above conclusion is only based on the vanilla SGD method and next we also attempt to explain how other optimizers affect the direction update. We start with expressing the above conclusion of the vanilla SGD method more formally as below, where with the learning rate α , an embedding is updated at the *t*-th iteration by

$$f_{t+1} = f_t - \alpha \frac{\partial L}{\partial f_t}.$$
(9)

Proposition 3. With vanilla SGD, the embedding direction is updated by

$$\hat{f}_{t+1} = \hat{f}_t - \frac{\alpha}{\|f_t\|_2^2} (I - \hat{f}_t \hat{f}_t^{\top}) \frac{\partial L}{\partial \hat{f}_t} + O(\alpha^2).$$
(10)

Proof. We first rewrite Equation 4 without the subscript as

$$\frac{\partial L}{\partial f} = \left(\frac{\partial \hat{f}}{\partial f}\right)^{\top} \frac{\partial L}{\partial \hat{f}} = \frac{1}{||f||_2} (I - \hat{f}\hat{f}^{\top}) \frac{\partial L}{\partial \hat{f}}.$$
(11)

Then based on the above equation and Equation 9, we have

$$||f_{t+1}||_2^2 = ||f_t||_2^2 + \frac{\alpha^2}{||f_t||_2^2} [(I - \hat{f}_t \hat{f}_t^\top) \frac{\partial L}{\partial \hat{f}_t}]^\top [(I - \hat{f}_t \hat{f}_t^\top) \frac{\partial L}{\partial \hat{f}_t}]$$

and thus

$$||f_{t+1}||_2 = \sqrt{||f_t||_2^2 [1 + \frac{\alpha^2}{||f_t||_2^4} (\frac{\partial L}{\partial \hat{f}_t})^\top (I - \hat{f}_t \hat{f}_t^\top) \frac{\partial L}{\partial \hat{f}_t}]} = ||f_t||_2 + O(\alpha^2)$$

Besides, from Equation 9 and 11 we also have

$$||f_{t+1}||_2 \hat{f}_{t+1} = ||f_t||_2 \hat{f}_t - \frac{\alpha}{||f_t||_2} (I - \hat{f}_t \hat{f}_t^\top) \frac{\partial L}{\partial \hat{f}_t}.$$

Finally we combine the above results and obtain

$$\hat{f}_{t+1} = \frac{||f_t||_2}{||f_{t+1}||_2} \hat{f}_t - \frac{\alpha}{||f_{t+1}||_2||f_t||_2} (I - \hat{f}_t \hat{f}_t^\top) \frac{\partial L}{\partial \hat{f}_t} = \hat{f}_t - \frac{\alpha}{||f_t||_2^2} (I - \hat{f}_t \hat{f}_t^\top) \frac{\partial L}{\partial \hat{f}_t} + O(\alpha^2).$$

Then we consider SGD with momentum method, which updates the embedding by

$$v_{t+1} = \beta v_t + \frac{\partial L}{\partial f_t}, f_{t+1} = f_t - \alpha v_{t+1}, \tag{12}$$

and Adam method [27], which updates the embedding by

$$v_{t+1} = \beta_1 v_t + (1 - \beta_1) \frac{\partial L}{\partial f_t}, g_{t+1} = \beta_2 g_t + (1 - \beta_2) || \frac{\partial L}{\partial f_t} ||_2^2, f_{t+1} = f_t - \alpha \frac{v_{t+1}/(1 - \beta_1^t)}{\sqrt{g_{t+1}/(1 - \beta_2^t)} + \epsilon}.$$
 (13)

Proposition 4. When using SGD with momentum, the embedding direction is updated by

$$\hat{f}_{t+1} = \hat{f}_t - \frac{\alpha}{||f_t||_2^2} (I - \hat{f}_t \hat{f}_t^{\top}) [||f_t||_2 \beta v_t + (I - \hat{f}_t \hat{f}_t^{\top}) \frac{\partial L}{\partial \hat{f}_t}] + O(\alpha^2).$$
(14)

Proposition 5. With Adam, the embedding direction is updated by

$$\hat{f}_{t+1} = \hat{f}_t - \frac{\alpha}{||f_t||_2} (I - \hat{f}_t \hat{f}_t^{\top}) \frac{\sqrt{1 - \beta_2^t} [||f_t||_2 \beta_1 v_t + (1 - \beta_1) (I - \hat{f}_t \hat{f}_t^{\top}) \frac{\partial L}{\partial \hat{f}_t}]}{(1 - \beta_1^t) \sqrt{||f_t||_2^2 \beta_2 g_t + (1 - \beta_2) (\frac{\partial L}{\partial \hat{f}_t})^{\top} (I - \hat{f}_t \hat{f}_t^{\top}) \frac{\partial L}{\partial \hat{f}_t}}} + O(\alpha^2).$$
(15)

The proofs are provided in Appendix A. From the above propositions, with a small global learning rate α , $\frac{\alpha}{||f_t||_2^2}$ and $\frac{\alpha}{||f_t||_2}$ could be approximately seen as the effective learning rate for updating the embedding direction with vanilla SGD (SGD with momentum) and Adam method, respectively. Thus, with different optimizers, the embedding norm would always play an important role in the direction updating. With a large norm, an embedding may update slowly and get stuck within a small area in the embedding space. On the other hand, if the norm is too small, then this embedding may take a quite large step at one update. Due to this effect, similar norms of embeddings would be more preferable to attaining more balanced direction update. However, we actually observe a large variance from the norm distribution when learning with a pair-based angular loss function on different datasets, as shown in Figure 1. It shows that the traditional angular loss setup cannot guarantee that the learned embeddings lie on the surface of the same hypersphere. Consequently, the gradient would become unstable in batch optimization during training, due to unbalanced direction update among embeddings, which slows the convergence rate and degrades the generalization performance.

3.3 Spherical embedding learning

Based on the above analysis, since the large variance of norms would make embeddings suffering from unbalanced direction update, it is necessary to constrain the embedding norm during training to eliminate this negative effect. One straightforward idea is to attempt to alleviate this problem by constraining the embeddings to lie on the surface of the same hypersphere so that they have the identical norm. Mathematically, it could be formulated as a constrained optimization problem:

$$\min_{a} L(\{(f_i, y_i)\}_{i=1}^N; \vartheta) \quad \text{s.t. } \forall i, \ ||f_i||_2 = \mu,$$
(16)

where L is a pair-based angular loss function, ϑ is the model parameter, and μ is the radius of the hypersphere. With a quadratic penalty method, this problem could be easily transformed to an unconstrained one as follows:

$$\min_{\vartheta} L(\{(f_i, y_i)\}_{i=1}^N; \vartheta) + \eta * \frac{1}{N} \sum_{i=1}^N (||f_i||_2 - \mu)^2,$$
(17)

where η is a penalty weight for the norm constrain. However, to solve this problem, we still need to determine the value of the hyper-parameter μ , which is inconvenient for training. Instead, we consider a parameter-free scheme, where μ is decided by the average norm of all embeddings, *i.e.*, $\mu = \frac{1}{N} \sum_{j=1}^{N} ||f_j||_2$, and is calculated in each mini-batch in practice. Further, the second term in

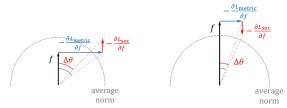


Figure 3: SEC adaptively adjusts the direction update $\Delta \theta$ at each iteration by adding a new gradient component $\frac{\partial L_{\text{sec}}}{\partial f}$ to $\frac{\partial L_{\text{metric}}}{\partial f}$.

Equation 17 is named as a *spherical embedding constraint* (SEC), *i.e.*, $L_{sec} = \frac{1}{N} \sum_{i=1}^{N} (||f_i||_2 - \mu)^2$. During training, the complete objective function is $L = L_{metric} + \eta * L_{sec}$. With SEC, two benefits are obtained: (1) it would alleviate unbalanced direction update by adaptively increasing (decreasing) the change of direction for embeddings with large (small) norms at one update. (2) the change of an embedding's direction is almost only related to its angular relationships with the other embeddings.

In Figure 3, we illustrate how SEC adjusts the direction update for different embeddings. Considering the gradient of it to an embedding, i.e.,

$$\frac{\partial L_{\text{sec}}}{\partial f_i} = \frac{2}{N} (||f_i||_2 - \mu) \hat{f}_i.$$
(18)

From the above equation, SEC provides an update direction which is parallel to the embedding. Consequently, for an embedding whose norm is smaller (larger) than the average norm, SEC attempts to increase (decrease) its norm at the current update. With this newly added gradient component, the total angular change of an embedding is also adjusted, as shown in Figure 3. For embeddings with different norms, the angular changes they obtain would be less influenced by their norms than without SEC. It thus leads to more balanced direction updating for embeddings especially when the norms have an extremely large variance. Besides, SEC gradually narrows the norm gap at each iteration and with the variance becoming smaller and smaller, this negative effect is further eliminated.

When the variance becomes relatively small, *i.e.*, different embeddings almost locate on the same hypersphere, from Equation 4 it is shown that the magnitude of the gradient is almost only determined by the angular relationship among embeddings, *i.e.*, $\frac{\partial L}{\partial S_{ij}}$. From the general pair weighting framework in [11], for a pair-based loss function, $\frac{\partial L}{\partial S_{ij}}$ can be seen as the weight assigned to S_{ij} . Different pair-based loss functions are designed to assign the required weights for harder pairs. During the training stage, since hard pairs are difficult to learn, the larger gradients are obtained to encourage the model to pay more attention to them, which implicitly benefits the model performance. Overall, the magnitude of the gradient plays an important role in embedding optimization in an angular space.

In addition to SEC, here we also discuss another norm regularization method proposed in [10], which aims to regularize the l_2 -norm of embeddings to be small and is referred as L^2 -reg by us. This method could be seen as a special case of SEC with $\mu = 0$ and the comprehensive comparisons between them are provided in Section 4. It is shown that SEC is more favorable than L^2 -reg, indicating a better way for norm distribution adjustment during training.

3.4 An extension to cosine-based softmax losses and contrastive losses

Recently, cosine-based softmax losses, such as normface [20], sphereface [21], cosface [22], and arcface [23], have achieved a remarkable performance in face recognition task. For example, the loss function of cosface is formulated as follows:

$$L = -\log \frac{e^{sS_{i,y_i}}}{e^{sS_{i,y_i}} + \sum_{j \neq y_i} e^{sS_{i,j}}},$$
(19)

where $S_{i,y_i} = \cos(\theta_{i,y_i}) - m$ and $S_{i,j} = \cos \theta_{i,j}$, m is a margin hyper-parameter, and s is a scale hyper-parameter. It shows that cosine-based softmax losses are quite similar to pair-based angular losses, as both of them optimize embeddings in an angular space. The minor difference is that cosine-based softmax losses calculate the similarities between an embedding and a class template, *i.e.*, $\cos \theta_{i,k} = \langle \hat{f}_i, \hat{w}_k \rangle$, and a margin is usually introduced.

This motivates us to figure out whether cosine-based softmax losses also suffer from the analogous unbalanced direction updating to that of pair-based angular losses. In the same way, the gradient of a

Table 1: Deep metric learning datasets.

Table 2: The effect of hyper-parameter η .

	- r							Car	s196		
Name	Num. of	Classes	Num. of	Samples	η	NMI	F1	R@1	R@2	R@4	R@8
Train Test	Train	Test	0		24.44	60.79	71.30	79.47	86.27		
CUB200-2011	100	100	5.864	5,924	0	50.00	24.44	00.79	/1.50	/9.4/	80.27
Cars196	98	98	8,054	8,131	0.1	59.08	26.50	66.72	76.92	84.39	89.88
SOP	11,318	11,316	59,551	60,502	0.5	59.17	25.51	67.89	78.56	85.59	90.99
In-Shop	3997	3985	25.882	26.830	1.0	58.43	24.61	64.97	75.92	84.18	90.03
1			- ,	.,	1.5	56.38	22.37	57.72	70.42	80.04	87.43

cosine-based softmax loss to an embedding is computed as follows:

$$\frac{\partial L}{\partial f_i} = \sum_{(i,k)} \frac{\partial L}{\partial S_{i,k}} \frac{\partial S_{i,k}}{\partial \cos \theta_{i,k}} \frac{\partial \cos \theta_{i,k}}{\partial f_i} = \sum_{(i,k)} \phi'_{i,k} \frac{\partial \cos \theta_{i,k}}{\partial f_i} = \sum_{(i,k)} \phi'_{i,k} \frac{1}{||f_i||_2} (\hat{w}_k - \cos \theta_{i,k} \hat{f}_i), \quad (20)$$

where $\phi'_{i,k} = \frac{\partial L}{\partial \cos \theta_{i,k}}$. It has a similar structure to Equation 4 in which the magnitude of the gradient is inversely proportional to $||f_i||_2$.

On the other hand, contrastive self-supervised learning algorithms also adopt the l_2 -normalization step for embeddings and aim to maximize the cosine distances of positive embedding pairs and minimize those of negative embedding pairs with contrastive losses [24, 25, 26], which could be regarded as variants of normalized N-pair loss as in Equation 3. Therefore, we consider that the above analysis of pair-based angular losses is also applicable for them, to which the proposed SEC is also beneficial.

Therefore, to reduce the influence of embedding norm on the direction updating, we further combine SEC with a cosine-based softmax (c-softmax) loss function or a contrastive loss function,

$$L = L_{\text{c-softmax}} + \eta * L_{\text{sec}}, L = L_{\text{contrastive}} + \eta * L_{\text{sec}}, \tag{21}$$

where η is a trade-off hyper-parameter. This helps constrain the embeddings to be on the surface of the same hypersphere, and thus more balanced direction updating is performed in batch optimization.

4 Experiments

4.1 Datasets, evaluation metrics and implementation details

(1) Deep metric learning task: we employ four fine-grained image clustering and retrieval benchmarks, including CUB200-2011 [28], Cars196 [29], SOP [5], and In-Shop [30]. We Follow the protocol in [5, 30] to split the training and testing sets for them as in Table 1. For CUB200-2011 and Cars196, we do not use the bounding box annotations during training and testing. NMI, F1, and Recall@K are used as the evaluation metrics. The backbone network is BN-Inception [13] pretrained on ImageNet [31]. We set batch size to 120 and embedding size to 512 for all methods and datasets. We use Adam optimizer [27]. The compared methods are vanilla triplet loss (m = 1.0), semihard triplet loss (m = 0.2) [4], normalized N-pair loss (s = 25) [10, 18], and multi-similarity loss $(\epsilon = 0.1, \epsilon)$ $\lambda = 0.5, \alpha = 2, \beta = 40$ [11], where the former two losses employ a normalized Euclidean distance and the latter two losses employ a cosine distance. (2) Face recognition task: CASIA-WebFace [32] is employed as the training set while the testing sets include LFW [33], AgeDB30 [34], CFP-FP [35], and MegaFace Challenge 1 [36]. We adopt ResNet50 [37] as in [23] (*i.e.*, SE-ResNet50E-IR). We set batch size to 256 and embedding size to 512 for all methods. We use SGD with momentum 0.9. The compared methods are sphereface [21], cosface [22], and arcface [23]. The hyper-parameter s is set to 64 while m for sphereface, cosface, and arcface are 3, 0.35, and 0.45, respectively. (3) **Contrastive self-supervised learning task**: we follow the framework and settings in SimCLR [24] and evaluate on CIFAR-10 and CIFAR-100 datasets [38]. We use ResNet-50 and a 2-layer MLP head to output 128-d embeddings, which are trained using SGD with momentum 0.9. NT-Xent with temperature 0.5 is the loss and the batch size is 256. More details are provided in Appendix B.

4.2 Ablation study and discussion

The effect of η **.** η controls the regularization strength of SEC. We consider a triplet loss on Cars196 dataset and vary η from 0.1 to 1.5 as in Table 2. It is seen that SEC leads to a robust improvement with $\eta \in [0.1, 1.0]$, while the result degrades with a much larger η . It indicates that SEC is not sensitive to the choice of η with mild values and an appropriate distribution of embedding norm helps improve the generalization ability.

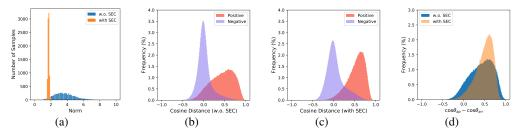


Figure 5: Ablation studies of SEC with a triplet loss on Cars196 dataset. (a) The distribution of embedding norms on training set. (b) (c) The distribution of $\cos \theta_{ap}$ and $\cos \theta_{an}$ on testing set learned without and with SEC, respectively. (d) The distribution of $\cos \theta_{ap} - \cos \theta_{an}$ on testing set.

The effect of SEC. In this part, we employ the triplet loss to investigate the effect of SEC from different perspectives. In Figure 5(a), we observe that for triplet loss with SEC, the learned norms have a more compact distribution, showing the explicit effect of SEC. From the previous analysis in Section 3.3, we explain that more similar norms would lead to a more balanced direction update among different embeddings. To verify its effectiveness, we consider whether this update results in better embedding directions, and here we illustrate this quality by cosine distances of positive and negative pairs in testing set. From Figure 5(b) and 5(c), we observe that for positive pairs, the distribution of their cosine distances becomes more compact, while the distribution still remains compact for negative pairs. It indicates that SEC helps learn a relatively class-independent distance metric [18], which benefits the models' generalization ability. Besides, the distribution of $(\cos \theta_{ap} - \cos \theta_{an})$ is also studied in Figure 5(d). We observe that the number of the triplets violating $\cos \theta_{ap} > \cos \theta_{an}$ decreases with SEC, indicating that SEC helps learn the required embedding distribution. In summary, better performances are achieved with SEC by explicitly decreasing the norm variance while implicitly learning more discriminative embedding direction. More illustrations are provided in Appendix C.

Convergence rate. We analyze the convergence of deep metric learning with and without SEC in Figure 4. From the figure, we have two important observations. First, when combined with SEC, loss functions converge much faster than the original loss functions, *e.g.*, triplet loss with learning rate

1e - 5 in Figure 4(a), and also obtain a much better performance. We attribute this fast convergence to the regularization power of SEC, which enforces a strong constraint on the distribution of the embedding norm and achieves a more balanced update. Second, when we increase the learning rate properly, the convergence rate of loss functions with SEC becomes faster and similar results are also received than those of the original learning rate, as shown in Figure 4(b). This observation indicates that loss functions with SEC may be less sensitive to the learning rate and a larger learning rate also leads to a faster convergence.

Triplet Los Normalized N-pair Los W.o. SEC, Im-165 Normalized N-pair Los Nor

Figure 4: Testing R@1 on Cars196 dataset learned with and without SEC.

4.3 Quantitative results on three tasks

(1) Deep metric learning: we evaluate four methods on fine grained image retrieval and clustering tasks. In particular, the comparisons are performed between four representative baseline loss functions with and without SEC. The results are provided in Table 3. As shown in the table, semihard triplet loss performs better than triplet loss, indicating that the well-designed hard example mining strategies are effective. Normalized N-pair loss also achieves a better performance than the triplet loss as it allows a joint comparison among more than one negative example in the optimization. Multi-similarity loss behaves much better than the other three loss functions as it considers three different similarities for pair weighting. Further, we observe that SEC consistently boosts the performance of these four loss functions on the four datasets. On CUB200-2011, SEC shows a significant improvement on NMI, F1, and R@1 of triplet loss by 4.39%, 7.44%, and 7.48%, respectively. Specifically, for the state-of-the-art method multi-similarity loss, on Cars196 dataset, SEC also improvs the NMI, F1, and R@1 by 3.72%, 4.36%, and 1.66%, respectively. On one hand, this shows the superiority of SEC as it constrains the embeddings to be on the surface of the same hypersphere and results in more balanced direction update. On the other hand, it also demonstrates that SEC is available for a wide range of pair-based loss functions and further benefits their generalization abilities. (2) Face recognition: we

Table 3: Experimental results of deep metric learning. NMI, F1, and Recall@K are reported.

· · · · · · · · ·			1			0						· T
Method			CUI	3200-201	1				Car	s196		
Method	NMI	F1	R@1	R@2	R@4	R@8	NMI	F1	R@1	R@2	R@4	R@8
Triplet Loss	59.85	23.39	53.34	65.60	76.30	84.98	56.66	24.44	60.79	71.30	79.47	86.27
Triplet Loss + L ² -reg	60.11	24.03	54.81	66.21	76.87	84.91	56.65	23.95	63.02	72.97	80.79	86.85
Triplet Loss + SEC	64.24	30.83	60.82	71.61	81.40	88.86	59.17	25.51	67.89	78.56	85.59	90.99
Semihard Triplet [4]	69.66	40.30	65.31	76.45	84.71	90.99	67.64	38.31	80.17	87.95	92.49	95.67
Semihard Triplet + L2-reg	70.50	41.39	65.60	76.81	84.89	90.82	69.24	40.24	82.60	89.44	93.54	96.19
Semihard Triplet + SEC	71.62	42.05	67.35	78.73	86.63	91.90	72.67	44.67	85.19	91.53	95.28	97.29
Normalized N-pair Loss	69.58	40.23	61.36	74.36	83.81	89.94	68.07	37.83	78.59	87.22	92.88	95.94
Normalized N-pair Loss + L2-reg	69.73	40.08	64.58	76.03	84.74	91.12	69.20	39.13	81.87	88.85	93.47	96.54
Normalized N-pair Loss + SEC	72.24	43.21	66.00	77.23	86.01	91.83	70.61	42.12	82.29	89.60	94.26	97.07
Multi-Similarity [11]	70.57	40.70	66.14	77.03	85.43	91.26	70.23	42.13	84.07	90.23	94.12	96.53
Multi-Similarity + L^2 -reg	70.89	41.71	65.67	76.98	85.21	91.19	71.00	42.55	84.82	90.95	94.59	96.69
Multi-Similarity + SEC	72.85	44.82	68.79	79.42	87.20	92.49	73.95	46.49	85.73	91.96	95.51	97.54
M 4 1				SOP					In-S	Shop		
Method	NMI	F1	R@1	R@10	R@100	R@1000	R@1	R@10	R@20	R@30	R@40	R@50
Triplet Loss	88.67	29.61	62.69	80.39	91.89	97.86	82.12	95.18	96.83	97.54	97.95	98.26
Triplet Loss + L ² -reg	88.93	30.91	64.07	81.27	92.18	97.93	83.01	95.46	96.85	97.45	97.94	98.28
Triplet Loss + SEC	89.68	34.29	68.86	83.76	92.93	98.00	85.29	96.29	97.48	97.99	98.34	98.57
Semihard Triplet [4]	91.16	41.89	74.46	88.16	95.21	98.59	87.16	97.11	98.17	98.54	98.76	98.98
Semihard Triplet + L2-reg								0.7.00	00.04	98.65	98.83	98.99
	91.16	41.77	74.88	88.25	95.18	98.53	88.04	97.39	98.24	90.05		
Semihard Triplet + SEC	91.16 91.72	41.77 44.90	74.88 77 .59	88.25 90.12	95.18 96.04	98.53 98.80	88.04 89.68	97.39 97.95	98.24 98.61	98.05 98.94	99.09	
Semihard Triplet + SEC												99.21
	91.72	44.90	77.59	90.12	96.04	98.80	89.68	97.95	98.61	98.94	99.09	99.21 98.93 98.85
Semihard Triplet + SEC Normalized N-pair Loss Normalized N-pair Loss + L ² -reg	91.72 90.97	44.90 41.21	77.59 74.30	90.12 87.81	96.04 95.12	98.80 98.55	89.68 86.43	97.95 96.99	98.61 98.00	98.94 98.40	99.09 98.70	99.2 1 98.93 98.83
Semihard Triplet + SEC Normalized N-pair Loss	91.72 90.97 91.12	44.90 41.21 41.73	77.59 74.30 75.11	90.12 87.81 88.42	96.04 95.12 95.15	98.80 98.55 98.53	89.68 86.43 86.54	97.95 96.99 96.98	98.61 98.00 98.06	98.94 98.40 98.52	99.09 98.70 98.73	99.2 1
Semihard Triplet + SEC Normalized N-pair Loss Normalized N-pair Loss + L ² -reg Normalized N-pair Loss + SEC	91.72 90.97 91.12 91.49	44.90 41.21 41.73 43.75	77.59 74.30 75.11 76.89	90.12 87.81 88.42 89.64	96.04 95.12 95.15 95.77	98.80 98.55 98.53 98.68	89.68 86.43 86.54 88.63	97.95 96.99 96.98 97.60	98.61 98.00 98.06 98.45	98.94 98.40 98.52 98.77	99.09 98.70 98.73 99.01	99.21 98.93 98.85 99.14

Table 4: Experimental results of face recognition. Face veri-
fication accuracy is reported on LFW, AgeDB30, and CFPFP
while face identification accuracy is reported on MegaFace.

Method	F	Face Verification Size of MegaFace Distractor						
Method	LFW AgeDB30 0		CFPFP	10^{6}	10^{5}	10^{4}	10^{3}	
Softmax	98.97	91.30	93.39	80.43	87.11	92.83	96.12	
Sphereface [21]	99.20	93.45	94.24	87.72	92.48	95.64	97.68	
Sphereface + L^2 -reg	99.28	93.42	94.30	88.38	92.86	95.93	97.87	
Sphereface + SEC	99.30	93.45	94.39	88.42	92.79	95.88	97.86	
Cosface [22]	99.37	93.82	94.46	90.71	94.30	96.57	98.09	
Cosface + L^2 -reg	99.12	94.32	94.64	91.03	94.46	96.85	98.24	
Cosface + SEC	99.42	94.37	94.93	91.13	94.63	96.92	98.37	
Arcface [23]	99.22	94.18	94.69	90.31	94.07	96.67	98.20	
Arcface + L^2 -reg	99.32	93.93	94.77	90.68	94.34	96.83	98.32	
Arcface + SEC	99.35	93.82	94.91	90.91	94.56	96.95	98.37	

Table 5: Experimental results of contrastive self-supervised learning with SimCLR [24]. Top 1/5 accuracy of linear evaluation is reported.

		1				
Method	Training	CIFA	R-10	CIFAR-100		
include	Epoch	Top 1	Top 5	Top 1	Top 5	
NT-Xent [24] NT-Xent + L ² -reg NT-Xent + SEC	100	84.76 86.64 86.87	99.36 99.56 99.64	58.43 61.43 61.66	85.26 87.23 87.33	
NT-Xent [24] NT-Xent + L^2 -reg NT-Xent + SEC	200	89.05 90.14 90.35	99.69 99.73 99.77	65.73 66.57 66.25	89.64 90.18 90.12	

consider three cosine-based softmax loss functions with and without SEC. The results are provided in Table 4. As shown in Table 4, three cosine-based softmax loss functions perform better than the original softmax by adopting angular margin for a better discriminative ability. We also observe that SEC improves the performance of sphereface, cosface, and arcface in most cases. For example, on MegaFace dataset with 10⁶ distractors, the rank-1 accuracies of sphereface, cosface, and arcface are boosted by 0.7%, 0.42%, and 0.6%, respectively. It illustrates that these cosine-based softmax losses also benefit from SEC, helping learn a more discriminative embedding space. (3) Contrastive self-supervised learning: we consider the latest SimCLR framework using NT-Xent loss with and without SEC. The results are provided in Table 5. From the table, we observe that SimCLR benefits from more training steps, while SEC also consistently enhances its performance on the two datasets with two different settings of training epochs. For instance, on CIFAR-10 dataset, SEC improves the top-1 linear evaluation accuracy of SimCLR by 2.11% and 1.3% when training for 100 and 200 epochs, respectively. It shows that SEC is also helpful for contrastive self-supervised learning methods to learn more useful visual representations.

In the above tables, the results of L^2 -reg is also illustrated, for which the weight η is carefully tuned to obtain the best performance. We observe that SEC consistently outperforms L^2 -reg on deep metric learning, while SEC obtains slightly better results than L^2 -reg in most cases on face recognition and contrastive self-supervised learning, indicating the superiority of SEC on various tasks.

5 Conclusion

In this paper, we investigate the problem of deep metric learning with spherical embedding constraint. In particular, we first investigate the importance of the embedding norm distribution for deep metric learning with angular distance, and then propose a spherical embedding constraint (SEC) to reduce the variance of the embedding norm distribution. SEC adaptively pushes the embeddings to be on the same hypersphere and achieves a more balanced direction update. Extensive experiments on deep metric learning, face recognition, and contrastive self-supervised learning show that the SEC-based angular space learning strategy helps improve the generalization performance of the state-of-the-art.

Broader Impact

In this paper, we mainly investigate the effect of embedding norm to the direction update in the existing angular loss functions and how to improve the angular distance optimization. Our experiments indicate that the proposed SEC would be beneficial for applications related to discriminative representation learning of images in an angular space, where experiments on face recognition are also conducted. However, we note that although face recognition is quite controversial as a technique, there is no reason to expect that the mild improvement brought by SEC to the face recognition performance should make substantial difference to its societal application, nor is it expected to exacerbate its e.g. racial unbalances. As for the existing society and ethical problems of face recognition, we also agree that further study is still needed to make a substantial improvement before it is widely used in real life.

Acknowledgement

This work is supported in part by Science and Technology Innovation 2030 –"New Generation Artificial Intelligence" Major Project (No. 2018AAA0100904), National Key R&D Program of China (No. 2018YFB1403600), NSFC (No. 61672456, 61702448, U19B2043), Artificial Intelligence Research Foundation of Baidu Inc., the funding from HIKVision and Horizon Robotics, and ZJU Converging Media Computing Lab.

References

- [1] Eric P Xing, Michael I Jordan, Stuart J Russell, and Andrew Y Ng. Distance metric learning with application to clustering with side-information. In *Advances in neural information processing systems*, pages 521–528, 2003.
- [2] Kilian Q Weinberger and Lawrence K Saul. Distance metric learning for large margin nearest neighbor classification. *Journal of Machine Learning Research*, 10(Feb):207–244, 2009.
- [3] Yi Sun, Yuheng Chen, Xiaogang Wang, and Xiaoou Tang. Deep learning face representation by joint identification-verification. In *Advances in neural information processing systems*, pages 1988–1996, 2014.
- [4] Florian Schroff, Dmitry Kalenichenko, and James Philbin. Facenet: A unified embedding for face recognition and clustering. In *Proceedings of the IEEE conference on computer vision and pattern recognition*, pages 815–823, 2015.
- [5] Hyun Oh Song, Yu Xiang, Stefanie Jegelka, and Silvio Savarese. Deep metric learning via lifted structured feature embedding. In *Proceedings of the IEEE conference on computer vision and pattern recognition*, pages 4004–4012, 2016.
- [6] Fatih Cakir, Kun He, Xide Xia, Brian Kulis, and Stan Sclaroff. Deep metric learning to rank. In Proceedings of the IEEE Conference on Computer Vision and Pattern Recognition, pages 1861–1870, 2019.
- [7] Evgeniya Ustinova and Victor Lempitsky. Learning deep embeddings with histogram loss. In *Advances in Neural Information Processing Systems*, pages 4170–4178, 2016.
- [8] Raia Hadsell, Sumit Chopra, and Yann LeCun. Dimensionality reduction by learning an invariant mapping. In *Proceedings of the IEEE International Conference on Computer Vision* and Pattern Recognition, volume 2, pages 1735–1742, 2006.
- [9] Elad Hoffer and Nir Ailon. Deep metric learning using triplet network. In *International Workshop on Similarity-Based Pattern Recognition*, pages 84–92. Springer, 2015.
- [10] Kihyuk Sohn. Improved deep metric learning with multi-class n-pair loss objective. In Advances in neural information processing systems, pages 1857–1865, 2016.
- [11] Xun Wang, Xintong Han, Weilin Huang, Dengke Dong, and Matthew R Scott. Multi-similarity loss with general pair weighting for deep metric learning. In *Proceedings of the IEEE Conference* on Computer Vision and Pattern Recognition, pages 5022–5030, 2019.
- [12] Xu Zhang, Felix X. Yu, Svebor Karaman, Wei Zhang, and Shih-Fu Chang. Heated-up softmax embedding. *arXiv preprint arXiv:1809.04157*, 2018.

- [13] Sergey Ioffe and Christian Szegedy. Batch normalization: Accelerating deep network training by reducing internal covariate shift. In *International Conference on Machine Learning*, pages 448–456, 2015.
- [14] Yair Movshovitz-Attias, Alexander Toshev, Thomas K Leung, Sergey Ioffe, and Saurabh Singh. No fuss distance metric learning using proxies. In *Proceedings of the IEEE International Conference on Computer Vision*, pages 360–368, 2017.
- [15] Hyun Oh Song, Stefanie Jegelka, Vivek Rathod, and Kevin Murphy. Deep metric learning via facility location. In *Proceedings of the IEEE Conference on Computer Vision and Pattern Recognition*, pages 5382–5390, 2017.
- [16] Weifeng Ge. Deep metric learning with hierarchical triplet loss. In *Proceedings of the European Conference on Computer Vision*, pages 269–285, 2018.
- [17] Xinshao Wang, Yang Hua, Elyor Kodirov, Guosheng Hu, Romain Garnier, and Neil M Robertson. Ranked list loss for deep metric learning. In *Proceedings of the IEEE Conference on Computer Vision and Pattern Recognition*, pages 5207–5216, 2019.
- [18] Baosheng Yu and Dacheng Tao. Deep metric learning with tuplet margin loss. In *Proceedings* of the IEEE International Conference on Computer Vision, pages 6490–6499, 2019.
- [19] Rajeev Ranjan, Carlos D Castillo, and Rama Chellappa. L2-constrained softmax loss for discriminative face verification. arXiv preprint arXiv:1703.09507, 2017.
- [20] Feng Wang, Xiang Xiang, Jian Cheng, and Alan Loddon Yuille. Normface: L2 hypersphere embedding for face verification. In *Proceedings of the 25th ACM international conference on Multimedia*, pages 1041–1049, 2017.
- [21] Weiyang Liu, Yandong Wen, Zhiding Yu, Ming Li, Bhiksha Raj, and Le Song. Sphereface: Deep hypersphere embedding for face recognition. In *Proceedings of the IEEE conference on computer vision and pattern recognition*, pages 212–220, 2017.
- [22] Hao Wang, Yitong Wang, Zheng Zhou, Xing Ji, Dihong Gong, Jingchao Zhou, Zhifeng Li, and Wei Liu. Cosface: Large margin cosine loss for deep face recognition. In *Proceedings of the IEEE Conference on Computer Vision and Pattern Recognition*, pages 5265–5274, 2018.
- [23] Jiankang Deng, Jia Guo, Niannan Xue, and Stefanos Zafeiriou. Arcface: Additive angular margin loss for deep face recognition. In *Proceedings of the IEEE Conference on Computer Vision and Pattern Recognition*, pages 4690–4699, 2019.
- [24] Ting Chen, Simon Kornblith, Mohammad Norouzi, and Geoffrey Hinton. A simple framework for contrastive learning of visual representations. arXiv preprint arXiv:2002.05709, 2020.
- [25] Yonglong Tian, Dilip Krishnan, and Phillip Isola. Contrastive multiview coding. *arXiv preprint arXiv:1906.05849*, 2019.
- [26] Mang Ye, Xu Zhang, Pong C Yuen, and Shih-Fu Chang. Unsupervised embedding learning via invariant and spreading instance feature. In *Proceedings of the IEEE Conference on computer vision and pattern recognition*, pages 6210–6219, 2019.
- [27] Diederik P Kingma and Jimmy Ba. Adam: A method for stochastic optimization. *arXiv preprint arXiv:1412.6980*, 2014.
- [28] Catherine Wah, Steve Branson, Peter Welinder, Pietro Perona, and Serge Belongie. The caltech-ucsd birds-200-2011 dataset. 2011.
- [29] Jonathan Krause, Michael Stark, Jia Deng, and Li Fei-Fei. 3d object representations for finegrained categorization. In *Proceedings of the IEEE international conference on computer vision* workshops, pages 554–561, 2013.
- [30] Ziwei Liu, Ping Luo, Shi Qiu, Xiaogang Wang, and Xiaoou Tang. Deepfashion: Powering robust clothes recognition and retrieval with rich annotations. In *Proceedings of the IEEE* conference on computer vision and pattern recognition, pages 1096–1104, 2016.
- [31] Jia Deng, Wei Dong, ard Socher, Li-Jia Li, Kai Li, and Li Fei-Fei. Imagenet: A large-scale hierachical image database. In *Proceedings of the IEEE conference on computer vision and pattern recognition*, pages 248–255, 2009.
- [32] Dong Yi, Zhen Lei, Shengcai Liao, and Stan Z Li. Learning face representation from scratch. arXiv preprint arXiv:1411.7923, 2014.

- [33] Gary B. Huang, Manu Ramesh, Tamara Berg, and Erik Learned-Miller. Labeled faces in the wild: A database for studying face recognition in unconstrained environments. Technical Report 07-49, University of Massachusetts, Amherst, October 2007.
- [34] Stylianos Moschoglou, Athanasios Papaioannou, Christos Sagonas, Jiankang Deng, Irene Kotsia, and Stefanos Zafeiriou. Agedb: the first manually collected, in-the-wild age database. In Proceedings of the IEEE Conference on Computer Vision and Pattern Recognition Workshops, pages 51–59, 2017.
- [35] Soumyadip Sengupta, Jun-Cheng Chen, Carlos Castillo, Vishal M Patel, Rama Chellappa, and David W Jacobs. Frontal to profile face verification in the wild. In 2016 IEEE Winter Conference on Applications of Computer Vision, pages 1–9, 2016.
- [36] Ira Kemelmacher-Shlizerman, Steven M Seitz, Daniel Miller, and Evan Brossard. The megaface benchmark: 1 million faces for recognition at scale. In *Proceedings of the IEEE conference on computer vision and pattern recognition*, pages 4873–4882, 2016.
- [37] Kaiming He, Xiangyu Zhang, Shaoqing Ren, and Jian Sun. Deep residual learning for image recognition. In *Proceedings of the IEEE conference on computer vision and pattern recognition*, pages 770–778, 2016.
- [38] Alex Krizhevsky and Geoffrey Hinton. Learning multiple layers of features from tiny images. 2009.

Supplementary Material

A The proof of Proposition 4 and 5

A.1

When adopting the embedding normalization for angular distance calculation, we show that the gradient of a pair-based loss function L to the embedding f is:

$$\frac{\partial L}{\partial f} = \left(\frac{\partial \hat{f}}{\partial f}\right)^{\top} \frac{\partial L}{\partial \hat{f}} = \frac{1}{||f||_2} (I - \hat{f}\hat{f}^{\top}) \frac{\partial L}{\partial \hat{f}},$$
(22)

where $I - \hat{f}\hat{f}^{\top}$ projects the gradient to the tangent hyperplane of f. The SGD with momentum method would update the embedding by

$$v_{t+1} = \beta v_t + \frac{\partial L}{\partial f_t} \tag{23}$$

$$f_{t+1} = f_t - \alpha v_{t+1}.$$
 (24)

Proposition 4. When using SGD with momentum, the embedding direction is updated by

$$\hat{f}_{t+1} = \hat{f}_t - \frac{\alpha}{\||f_t\|_2^2} (I - \hat{f}_t \hat{f}_t^{\mathsf{T}}) [\||f_t\|_2 \beta v_t + (I - \hat{f}_t \hat{f}_t^{\mathsf{T}}) \frac{\partial L}{\partial \hat{f}_t}] + O(\alpha^2).$$
(25)

Proof. Based on Equation 24, we have

$$||f_{t+1}||_2^2 = ||f_t||_2^2 - 2\alpha f_t^\top v_{t+1} + \alpha^2 v_{t+1}^\top v_{t+1},$$

and thus

$$|f_{t+1}||_2 = \sqrt{||f_t||_2^2} [1 - \frac{2\alpha}{||f_t||_2} \hat{f}_t^\top v_{t+1} + \frac{\alpha^2}{||f_t||_2^2} v_{t+1}^\top v_{t+1}] = ||f_t||_2 - \alpha \hat{f}_t^\top v_{t+1} + O(\alpha^2).$$

From Equation 24, we also have

$$||f_{t+1}||_2\hat{f}_{t+1} = ||f_t||_2\hat{f}_t - \alpha v_{t+1}$$

Then we combine the above results with Equation 22 and 23 and we have

$$\begin{split} \hat{f}_{t+1} &= \frac{||f_t||_2}{||f_{t+1}||_2} \hat{f}_t - \frac{\alpha}{||f_{t+1}||_2} v_{t+1} \\ &= (1 + \frac{\alpha}{||f_t||_2} \hat{f}_t^\top v_{t+1}) \hat{f}_t - \frac{\alpha}{||f_t||_2} v_{t+1} + O(\alpha^2) \\ &= \hat{f}_t - \frac{\alpha}{||f_t||_2} (I - \hat{f}_t \hat{f}_t^\top) v_{t+1} + O(\alpha^2) \\ &= \hat{f}_t - \frac{\alpha}{||f_t||_2} (I - \hat{f}_t \hat{f}_t^\top) [\beta v_t + \frac{1}{||f_t||_2} (I - \hat{f}_t \hat{f}_t^\top) \frac{\partial L}{\partial \hat{f}_t}] + O(\alpha^2) \\ &= \hat{f}_t - \frac{\alpha}{||f_t||_2} (I - \hat{f}_t \hat{f}_t^\top) [\beta v_t + (I - \hat{f}_t \hat{f}_t^\top) \frac{\partial L}{\partial \hat{f}_t}] + O(\alpha^2). \end{split}$$

A.2

Adam would update the embedding by

$$v_{t+1} = \beta_1 v_t + (1 - \beta_1) \frac{\partial L}{\partial f_t}, \ g_{t+1} = \beta_2 g_t + (1 - \beta_2) || \frac{\partial L}{\partial f_t} ||_2^2$$
(26)

$$f_{t+1} = f_t - \alpha \frac{v_{t+1}/(1-\beta_1^t)}{\sqrt{g_{t+1}/(1-\beta_2^t)} + \epsilon}.$$
(27)

Proposition 5. With Adam, the embedding direction is updated by

$$\hat{f}_{t+1} = \hat{f}_t - \frac{\alpha}{||f_t||_2} (I - \hat{f}_t \hat{f}_t^{\top}) \frac{\sqrt{1 - \beta_2^t} [||f_t||_2 \beta_1 v_t + (1 - \beta_1) (I - \hat{f}_t \hat{f}_t^{\top}) \frac{\partial L}{\partial \hat{f}_t}]}{(1 - \beta_1^t) \sqrt{||f_t||_2^2 \beta_2 g_t + (1 - \beta_2) (\frac{\partial L}{\partial \hat{f}_t})^{\top} (I - \hat{f}_t \hat{f}_t^{\top}) \frac{\partial L}{\partial \hat{f}_t}}} + O(\alpha^2).$$
(28)

Proof. Based on Equation 27, we have

$$||f_{t+1}||_2^2 = ||f_t||_2^2 - 2\alpha \frac{\sqrt{1 - \beta_2^t} f_t^\top v_{t+1}}{(1 - \beta_1^t)\sqrt{g_{t+1}}} + \alpha^2 [\frac{\sqrt{1 - \beta_2^t}}{(1 - \beta_1^t)\sqrt{g_{t+1}}}]^2 v_{t+1}^\top v_{t+1},$$

where we neglect ϵ for simplicity. Therefore,

$$\begin{split} ||f_{t+1}||_2 &= \sqrt{||f_t||_2^2 \{1 - 2\alpha \frac{\sqrt{1 - \beta_2^t} \hat{f}_t^\top v_{t+1}}{||f_t||_2 (1 - \beta_1^t) \sqrt{g_{t+1}}} + \frac{\alpha^2}{||f_t||_2^2} [\frac{\sqrt{1 - \beta_2^t}}{(1 - \beta_1^t) \sqrt{g_{t+1}}}]^2 v_{t+1}^\top v_{t+1}\}} \\ &= ||f_t||_2 - \alpha \frac{\sqrt{1 - \beta_2^t} \hat{f}_t^\top v_{t+1}}{(1 - \beta_1^t) \sqrt{g_{t+1}}} + O(\alpha^2). \end{split}$$

From Equation 27 we also have

$$||f_{t+1}||_2 \hat{f}_{t+1} = ||f_t||_2 \hat{f}_t - \alpha \frac{v_{t+1}/(1-\beta_1^t)}{\sqrt{g_{t+1}/(1-\beta_2^t)}}$$

Then combining the above results with Equation 22 and 26, we obtain

$$\begin{split} \hat{f}_{t+1} &= \frac{||f_t||_2}{||f_{t+1}||_2} \hat{f}_t - \frac{\alpha v_{t+1}/(1-\beta_1^t)}{||f_{t+1}||_2 \sqrt{g_{t+1}/(1-\beta_2^t)}} \\ &= [1 + \frac{\alpha \sqrt{1-\beta_2^t} \hat{f}_t^\top v_{t+1}}{||f_t||_2 (1-\beta_1^t) \sqrt{g_{t+1}}}] \hat{f}_t - \frac{\alpha \sqrt{1-\beta_2^t} v_{t+1}}{||f_t||_2 (1-\beta_1^t) \sqrt{g_{t+1}}} + O(\alpha^2) \\ &= \hat{f}_t - \frac{\alpha}{||f_t||_2} (I - \hat{f}_t \hat{f}_t^\top) \frac{\sqrt{1-\beta_2^t} v_{t+1}}{(1-\beta_1^t) \sqrt{g_{t+1}}} + O(\alpha^2) \\ &= \hat{f}_t - \frac{\alpha}{||f_t||_2} (I - \hat{f}_t \hat{f}_t^\top) \frac{\sqrt{1-\beta_2^t} v_{t+1}}{(1-\beta_1^t) \sqrt{g_{t+1}}} + O(\alpha^2) \\ &= \hat{f}_t - \frac{\alpha}{||f_t||_2} (I - \hat{f}_t \hat{f}_t^\top) \frac{\sqrt{1-\beta_2^t} ||f_t||_2 \beta_1 v_t + (1-\beta_1) (I - \hat{f}_t \hat{f}_t^\top) \frac{\partial L}{\partial \hat{f}_t}]}{(1-\beta_1^t) \sqrt{||f_t||_2^2 \beta_2 g_t + (1-\beta_2) (\frac{\partial L}{\partial \hat{f}_t})^\top (I - \hat{f}_t \hat{f}_t^\top) \frac{\partial L}{\partial \hat{f}_t}}} + O(\alpha^2). \end{split}$$

B More implementation details

B.1 Deep metric learning

During training, we follow [11] and adopt random resized cropping for data augmentation. Specifically, each image is first resized so that the length of its shorter side is 256. Then a random crop is generated with scale varying in [0.16, 1.0] and aspect ratio varying in $[\frac{3}{4}, \frac{4}{3}]$. Finally, this crop is resized to 227 by 227 and randomly horizontally flipped. During testing, after the image is resized to have a shorter side with length 256, it is only center cropped to 227 by 227. The parameters of batch normalization layers are frozen during training. To construct a mini-batch, we first randomly sample *C* different classes and than randomly sample *K* images from each class. For triplet loss, semihard triplet loss, normalized *N*-pair loss, and multi-similarity loss, the values of *K* are 3, 3, 2, and 5, respectively. On top of the final average pooling layer of the backbone network, we add a head to output 512-d embeddings. This head is composed of a BN layer and a FC layer for triplet loss, semihard triplet loss, and normalized *N*-pair loss. For multi-similarity loss, the head is only a FC layer when we do not use SEC, and the head composes of a BN layer and a FC layer when using SEC. We experimentally find that such head settings bring better results. Other training settings are listed in Table 6.

The hyper-parameters of compared losses are: (1) m = 1.0 for vanilla triplet loss, following [5]. (2) m = 0.2 for semihard triplet loss, following [4]. (3) s = 25 for normalized N-pair loss, where we test two settings: s = 25 and s = 64, and we find that the former is better. (4) $\epsilon = 0.1$, $\lambda = 0.5$, $\alpha = 2$, and $\beta = 40$ for multi-similarity loss, following the original authors' GitHub (which is a little different from the original paper). When combined with different loss functions, we tune η in $\{0.25, 0.5, 1.0\}$ for SEC and in $\{1e - 2, 5e - 3, 1e - 3, 5e - 4, 1e - 4, 5e - 5, 1e - 5\}$ for L^2 -reg. The detailed settings of them are listed in Table 7. The model is trained on a NVIDIA 2080Ti GPU.

Dataset	Iters	Loss	LR Settings (lr for head/lr for backbone/lr decay@iter)
CUB200-2011	8k	T, SHT NNP MS	0.5e-5/2.5e-6/0.1@5k 1e-5/5e-6/0.1@5k 5e-5/2.5e-5/0.1@3k, 6k
Cars196	8k	T, SHT NNP [*] MS	1e-5/1e-5/0.5@4k, 6k 1e-5/1e-5/0.5@4k, 6k 4e-5/4e-5/0.1@2k
SOP	12k	T, SHT, NNP, MS	5e-4/1e-4/0.1@6k
In-Shop	12k	T, SHT, NNP, MS	5e-4/1e-4/0.1@6k

Table 6: Hyper-parameters for deep metric learning task. We use T, SHT, NNP, and MS to denote triplet loss, semihard triplet loss, normalized *N*-pair loss, and multi-similarity loss, respectively.

* For NNT on Cars196 dataset, the lr settings of 2e-5/2e-5/0.5@4k, 6k would bring a better result.

Table 7: The settings of η for SEC and L^2 -reg in Table 3 of the original paper. We use T, SHT, NNP, and MS to denote triplet loss, semihard triplet loss, normalized N-pair loss, and multi-similarity loss, respectively.

Dataset	η for SEC/L ² -reg								
Dataset	Т	SHT	NNP	MS					
CUB	1.0 / 1e-4	0.5 / 1e-3	1.0 / 1e-2	0.5 / 5e-3					
Cars	0.5 / 1e-4	0.5 / 1e-2	1.0 / 1e-2	1.0 / 1e-2					
SOP	1.0 / 1e-4	1.0 / 5e-4	1.0 / 1e-3	0.5 / 5e-4					
In-Shop	1.0 / 5e-5	1.0 / 5e-5	1.0 / 1e-3	0.25 / 1e-4					

B.2 Face recognition

We train the model for 16 epochs with the learning rate starting from 0.1 and divided by 10 at 10, 14 epochs. For the hyper-parameters of the three compared loss functions, they largely follow the original papers, while the model does not converge on CASIA-WebFace with the value of m in the original papers for sphereface (m = 4) and arcface (m = 0.5), we thus choose the slightly smaller values. In Table 4 of the original paper, when combined with SEC or L^2 -reg, η is set to 0 during the first three epochs, linearly increasing at the 4th epoch, and unchanged for the following epochs. When combined with different loss functions, we tune η in {0.5, 1.0, 5.0, 10.0} for SEC and in {5e - 2, 1e - 2, 5e - 3, 1e - 3, 5e - 4} for L^2 -reg. The detailed settings of them are provided in Table 11.

B.3 Contrastive self-supervised learning

The ResNet-50 backbone network and the 2-layer MLP head are trained with cosine decayed learning rate starting from 0.5, where the learning rate is tuned in {0.5, 1.0, 1.5}. For linear evaluation, a linear classifier is trained for 100 epochs using SGD with momentum 0.9 with batch size 256 and the learning rate starts from 5 and is divided by 5 at 60, 75, 90 epochs, where the learning rate is tuned in {1, 2, 5, 10}. When combined with SEC or L^2 -reg, we use a linearly increasing η during the whole training stage, *i.e.*,

$$\eta_t = \eta * \frac{t}{\text{num. of total iterations}},$$
(29)

at the *t*-th iteration. In Table 5 of the original paper, we tune η in $\{0.01, 0.05, 0.1, 0.25, 0.5, 1.0\}$ for SEC and in $\{5e - 2, 1e - 2, 5e - 3, 1e - 3, 5e - 4\}$ for L^2 -reg. The detailed settings of them are provided in Table 12. We use global BN as in [24]. The data augmentation includes random flip, random crop and resize, and color distortions.

C More explanations and illustrations

C.1 Discussion and comparison between SEC and L^2 -reg

In addition to SEC, here we also discuss another norm regularization method which is empirically helpful for angular pair-based losses. This method is proposed in [10] to regularize the l_2 -norm of embeddings to be small, which we refer as L^2 -reg, *i.e.*,

$$L_{L^2 \text{-reg}} = \frac{1}{N} \sum_{i=1}^{N} ||f_i||_2^2.$$
(30)

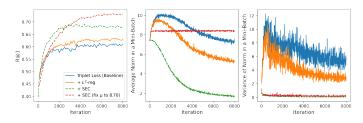


Table 8: The effect of η when using L^2 -reg with the triplet loss on Cars196 dataset.

η		Cars196	
-1	NMI	F1	R@1
baseline (w.o. L ² -reg)	56.49	23.72	60.84
1e-3	55.95	22.20	57.16
5e-4	56.20	23.16	61.35
1e-4	56.65	23.95	63.02
5e-5	56.65	24.32	61.48

Figure 6: Comparisons between SEC and L^2 -reg with the triplet loss on Cars196 dataset. We show the R@1 on testing set, the average norm, and the variance of norm in a mini-batch during training.

We note that L^2 -reg could be seen as a special case of SEC by setting $\mu = 0$. During training, the complete objective function is $L = L_{\text{metric}} + \eta * L_{L^2-\text{reg}}$. We study the effect of this method with the triplet loss on Cars196 dataset as in Figure 6. Here η is carefully tuned to obtain the best performance for L^2 -reg, which will be compared with the original SEC and a variant of SEC with fixed μ (we fix μ to the initial average norm of the training set, 8.70).

We first notice in Figure 6 that, as expected, L^2 -reg would decrease the average norm, while with the norm becoming small, it also has the side effect of reducing the norm variance, which is similar to the function of SEC. Previous works have not stated that which factor has more impacts on the performance, while here we argue that reducing the variance is more important than reducing the norm, since in Figure 6, an improved result compared with L^2 -reg is obtained when we fix the average norm and reduce the variance more strongly by using SEC with fixed μ . Therefore, we speculate that the effectiveness of L^2 -reg also comes from the reduction of the variance. From Figure 6, we also conclude that the way SEC adjusts the norm distribution is better than L^2 -reg, since it obtains clearly favorable results, although both of them would alter the mean and variance of the norm. Besides, SEC is more preferable in its convenience to determine η , to which the result is not very sensitive as in Table 2 of the original paper compared to the situation of L^2 -reg as in Table 8 here.

C.2 An empirical illustration of more balanced direction update provided by SEC

In this part, we adopt the triplet loss trained on Cars196 dataset with and without SEC to show the effect of SEC to perform more balanced direction update for embeddings. One characteristic of triplet loss is its simple formulation of gradients, *i.e.*, $\left|\frac{\partial L}{\partial S_{ij}}\right|$ is always 0 or 1 no matter which pair (i, j) is considered, and $\frac{\partial S_{ij}}{\partial f_i} = 2(\hat{f}_i - \hat{f}_j)$. Therefore, from Proposition 5, we find that the direction update of an embedding f would largely rely on $\frac{\alpha}{||f||_2}$. Due to this reason, we choose triplet loss and illustrate the direction variation of each sample in the training set per 1000 iterations. The results are shown in Figure 7, where we also calculate the variance of the direction variation distribution and provide them in the legend of each sub-figure. We observe that when training with SEC, the distribution of direction variation of different embeddings clearly becomes more compact than the distribution without SEC, such as $1k \rightarrow 2k$, $2k \rightarrow 3k$, $3k \rightarrow 4k$, and $4k \rightarrow 5k$, while the two distributions are similar in other situations. It indicates that different embeddings to lie on the surface of the same hypersphere. Consequently, different embeddings would all attain adequate attention from the model during training, which also benefits the generalization ability of the model.

C.3 Visualization of feature maps and retrieval results

In Figure 8, we further visualize the the feature maps from the last convolutional layer learned by multi-similarity loss without and with SEC. Here we only choose six channels with the maximal average activation. We observe that in some of these channels, the baseline loss may focus on not only the target object but also unrelated part or background, while with SEC, the model concentrates more on the object itself. Therefore, SEC would also benefit the model by refining the feature maps to better attend to the object region. Besides, we also illustrate some retrieval results in Figure 9. We notice that no matter the top-1 retrieval result is correct or incorrect, SEC clearly finds images which are more similar to the query images, in terms of appearance and even the pose of the birds and cars.

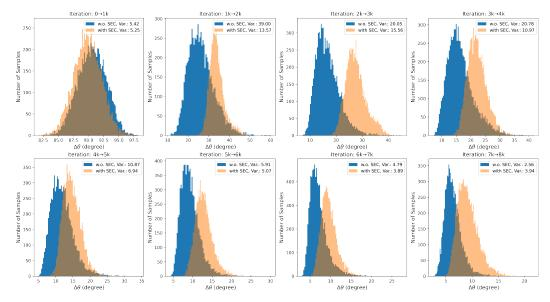


Figure 7: An empirical illustration for explaining the effect of SEC to perform more balanced direction update. We illustrate the distribution of direction variation of all embeddings in training set per 1000 iterations. The variance of the direction variation distribution is also calculated and provided in the legend of each sub-figure.

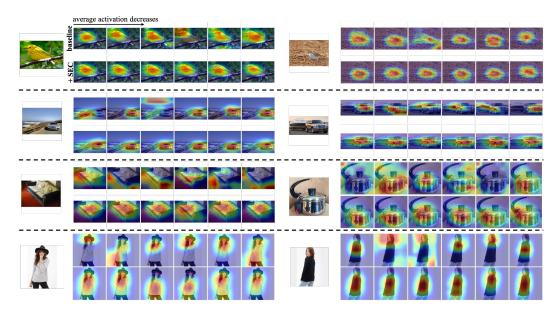


Figure 8: Visualization of six channels of the last feature maps which have the maximal average activations. Here we use the multi-similarity loss as the baseline loss.

This observation implies that SEC would help learn a better structured embedding space with similar images closer to each other by constraining embeddings to be on a hypersphere.




Figure 9: Top 3 retrieved images without and with SEC. Here we use the multi-similarity loss as the baseline loss. Correct results are highlighted with *green*, while incorrect *red*.

Table 9: The effect of ρ when employing a triplet loss with SEC (EMA) on Cars196 dataset. The initial average norm of all embeddings in the training set is 8.70.

ρ		Cars196	Final Norm			
P	NMI	F1	R@1	Mean	Var.	
baseline (w.o. SEC)	56.49	23.72	60.84	8.03	5.54	
0.01	61.25	28.87	74.57	6.03	0.04	
0.1	59.96	26.22	72.00	2.60	0.02	
0.5	59.61	27.01	68.54	1.72	0.02	
0.9	59.74	26.11	68.28	1.56	0.02	
1.0^{*}	59.17	25.51	67.89	1.58	0.02	

* the original version of SEC

D Spherical embedding with exponential moving average (EMA) norm

D.1 Formulation

In this part, we further extend SEC by adopting the EMA method for updating μ . With the EMA method, we aim to capture the variation of the global average norm during the training process. Specifically, we update μ at the *t*-th iteration by:

$$\mu_t = (1 - \rho)\mu_{t-1} + \rho * \frac{1}{N} \sum_{i=1}^N ||f_{t,i}||_2,$$
(31)

where $\mu_0 = \frac{1}{N} \sum_{i=1}^{N} ||f_{0,i}||_2$, N is the batch size and ρ is the momentum hyper-parameter in [0, 1]. It also helps maintain a smoothly changed μ and makes the training more stable when the average norm across mini-batches differs a lot. We note that if $\rho = 1$, this formulation degenerates to the original version of SEC. We show the influence of ρ in Table 9, where the final average norm is closer to the initial one with a smaller ρ . From the table, we also observe consistent improvements compared with the baseline when ρ is set to a proper range of values, and here the range seems to be [0, 1] for the triplet loss, indicating the convenience of determining ρ . Besides, when employing this EMA method to update μ , here we also notice a higher improvement than setting $\rho = 1.0$ (the original SEC), which indicates that this new version of SEC may be a better choice in some circumstances. A more comprehensive comparison between the original and this new version of SEC is shown below in the next subsection.

From Table 9, we also notice that different ρ leads to slightly different improvements, where we suspect that ρ would affect the magnitude of norms by μ_t and then further influence the performance.

1		1			0						1	
Method			CUI	3200-201	1				Car	s196		
Method	NMI	F1	R@1	R@2	R@4	R@8	NMI	F1	R@1	R@2	R@4	R@8
Triplet Loss	59.85	23.39	53.34	65.60	76.30	84.98	56.66	24.44	60.79	71.30	79.47	86.27
Triplet Loss + L^2 -reg (η =1e-4/1e-4)	60.11	24.03	54.81	66.21	76.87	84.91	56.65	23.95	63.02	72.97	80.79	86.85
Triplet Loss + SEC (η =1.0/0.5)	64.24	30.83	60.82	71.61	81.40	88.86	59.17	25.51	67.89	78.56	85.59	90.99
Triplet Loss + SEC (EMA, ρ =0.01, η =1.0/0.5)	64.81	32.14	60.72	72.45	82.33	89.18	61.25	28.87	74.57	83.96	89.79	93.78
Semihard Triplet [4]	69.66	40.30	65.31	76.45	84.71	90.99	67.64	38.31	80.17	87.95	92.49	95.67
Semihard Triplet + L^2 -reg (η =1e-3/1e-2)	70.50	41.39	65.60	76.81	84.89	90.82	69.24	40.24	82.60	89.44	93.54	96.19
Semihard Triplet + SEC (η =0.5/0.5)	71.62	42.05	67.35	78.73	86.63	91.90	72.67	44.67	85.19	91.53	95.28	97.29
Semihard Triplet + SEC (EMA, ρ =0.01, η =0.5/0.5)	72.00	43.68	67.51	77.90	86.44	91.98	72.38	44.31	84.73	91.18	95.07	97.27
Normalized N-pair Loss	69.58	40.23	61.36	74.36	83.81	89.94	68.07	37.83	78.59	87.22	92.88	95.94
Normalized N-pair Loss + L ² -reg (η=1e-2/1e-2)	69.73	40.08	64.58	76.03	84.74	91.12	69.20	39.13	81.87	88.85	93.47	96.54
Normalized N-pair Loss + SEC (η=1.0/1.0)	72.24	43.21	66.00	77.23	86.01	91.83	70.61	42.12	82.29	89.60	94.26	97.07
Normalized N-pair Loss + SEC (EMA, ρ =0.01, η =1.0/1.0)	71.62	42.16	65.82	77.31	86.07	91.98	70.97	42.60	81.85	89.30	93.83	96.57
Multi-Similarity [11]	70.57	40.70	66.14	77.03	85.43	91.26	70.23	42.13	84.07	90.23	94.12	96.53
Multi-Similarity + L^2 -reg (η =5e-3/1e-2)	70.89	41.71	65.67	76.98	85.21	91.19	71.00	42.55	84.82	90.95	94.59	96.69
Multi-Similarity + SEC (η =0.5/1.0)	72.85	44.82	68.79	79.42	87.20	92.49	73.95	46.49	85.73	91.96	95.51	97.54
Multi-Similarity + SEC (EMA, ρ =0.01, η =0.5/1.0)	74.22	47.42	69.78	80.40	88.00	93.23	71.70	42.84	83.80	90.96	94.99	97.47
Method	SOP							In-S	Shop			
Method	NMI	F1	R@1	R@10	R@100	R@1000	R@1	R@10	R@20	R@30	R@40	R@50
Triplet Loss	88.67	29.61	62.69	80.39	91.89	97.86	82.12	95.18	96.83	97.54	97.95	98.26
Triplet Loss + L^2 -reg (η =1e-4/5e-5)	88.93	30.91	64.07	81.27	92.18	97.93	83.01	95.46	96.85	97.45	97.94	98.28
Triplet Loss + SEC (η =1.0/1.0)	89.68	34.29	68.86	83.76	92.93	98.00	85.29	96.29	97.48	97.99	98.34	98.57
Triplet Loss + SEC (EMA, ρ =0.01, η =1.0/1.0)	88.64	29.37	64.03	79.95	90.71	97.17	80.38	94.16	96.12	96.91	97.47	97.81
Semihard Triplet [4]	91.16	41.89	74.46	88.16	95.21	98.59	87.16	97.11	98.17	98.54	98.76	98.98
Semihard Triplet + L^2 -reg (η =5e-4/5e-5)	91.16	41.77	74.88	88.25	95.18	98.53	88.04	97.39	98.24	98.65	98.83	98.99
Semihard Triplet + SEC (η =1.0/1.0)	91.72	44.90	77.59	90.12	96.04	98.80	89.68	97.95	98.61	98.94	99.09	99.21
Semihard Triplet + SEC (EMA, ρ =0.01, η =1.0/1.0)	91.68	44.69	77.45	89.62	95.70	98.67	89.79	97.94	98.59	98.86	99.08	99.20
Normalized N-pair Loss	90.97	41.21	74.30	87.81	95.12	98.55	86.43	96.99	98.00	98.40	98.70	98.93
Normalized N-pair Loss + L^2 -reg (η =1e-3/1e-3)	91.12	41.73	75.11	88.42	95.15	98.53	86.54	96.98	98.06	98.52	98.73	98.85
Normalized N-pair Loss + SEC (η =1.0/1.0)					95.77	98.68	88.63	97.60	98.45	98.77	99.01	99.14
	91.49	43.75	76.89	89.64								
Normalized N-pair Loss + SEC (EMA, ρ =0.01, η =1.0/1.0)		43.75 43.84	76.68	89.64 89.46	95.68	98.08 98.70	89.06	97.65	98.46	98.82	98.97	99.06
Normalized N-pair Loss + SEC (EMA, ρ=0.01, η=1.0/1.0) Multi-Similarity [11]	91.49 91.55 91.42	43.84 43.33	76.68 76.29	89.46 89.38	95.68 95.58	98.70 98.58	89.06 88.11	97.65 97.55	98.46 98.34	98.82 98.76	98.97 98.94	99.09
Normalized N-pair Loss + SEC (EMA, ρ =0.01, η =1.0/1.0) Multi-Similarity [11] Multi-Similarity + L^2 -reg (η =5e-4/1e-4)	91.49 91.55 91.42 91.65	43.84 43.33 44.51	76.68 76.29 77.34	89.46 89.38 89.61	95.68 95.58 95.67	98.70 98.58 98.65	89.06 88.11 88.51	97.65 97.55 97.59	98.46 98.34 98.50	98.82 98.76 98.84	98.97 98.94 99.03	99.09 99.12
Normalized N-pair Loss + SEC (ÉMA, ρ =0.01, η =1.0/1.0) Multi-Similarity [11] Multi-Similarity + L^2 -reg (η =5e-4/1e-4) Multi-Similarity + SEC (η =0.5/0.25)	91.49 91.55 91.42 91.65 91.89	43.84 43.33 44.51 46.04	76.68 76.29 77.34 78.67	89.46 89.38 89.61 90.77	95.68 95.58 95.67 96.15	98.70 98.58 98.65 98.76	89.06 88.11 88.51 89.87	97.65 97.55 97.59 97.94	98.46 98.34 98.50 98.80	98.82 98.76 98.84 99.06	98.97 98.94 99.03 99.24	99.09 99.12 99.35
Normalized N-pair Loss + SEC (EMA, ρ =0.01, η =1.0/1.0) Multi-Similarity [11] Multi-Similarity + L^2 -reg (η =5e-4/1e-4)	91.49 91.55 91.42 91.65	43.84 43.33 44.51	76.68 76.29 77.34	89.46 89.38 89.61	95.68 95.58 95.67	98.70 98.58 98.65	89.06 88.11 88.51	97.65 97.55 97.59	98.46 98.34 98.50	98.82 98.76 98.84	98.97 98.94 99.03	99.09 99.12

Table 10: Experimental results of deep metric learning. NMI, F1, and Recall@K are reported.

* We use "/" to separate the hyper-parameter settings for two datasets.

Table 11: Experimental results of face recognition. Face veri-
fication accuracy is reported on LFW, AgeDB30, and CFPFP
while face identification accuracy is reported on MegaFace.

N 4 1	F	ace Verificat	Size of MegaFace Distractors				
Method	LFW	AgeDB30	CFPFP	10^{6}	10^{5}	10^{4}	10^{3}
Softmax	98.97	91.30	93.39	80.43	87.11	92.83	96.12
Sphereface [21]	99.20	93.45	94.24	87.72	92.48	95.64	97.68
Sphereface + L^2 -reg (η =5e-3)	99.28	93.42	94.30	88.38	92.86	95.93	97.87
Sphereface + SEC (η =5.0)	99.30	93.45	94.39	88.42	92.79	95.88	97.86
Sphereface + SEC (EMA, ρ =0.4, η =1.0)	99.33	94.02	94.93	88.74	92.91	95.93	97.87
Cosface [22]	99.37	93.82	94.46	90.71	94.30	96.57	98.09
Cosface + L^2 -reg (η =5e-3)	99.12	94.32	94.64	91.03	94.46	96.85	98.24
Cosface + SEC (η =5.0)	99.42	94.37	94.93	91.13	94.63	96.92	98.37
Cosface + SEC (EMA, ρ =0.4, η =1.0)	99.18	94.17	94.79	91.31	94.61	96.85	98.33
Arcface [23]	99.22	94.18	94.69	90.31	94.07	96.67	98.20
Arcface + L^2 -reg (η =1e-3)	99.32	93.93	94.77	90.68	94.34	96.83	98.32
Arcface + SEC (η =5.0)	99.35	93.82	94.91	90.91	94.56	96.95	98.37
Arcface + SEC (EMA, $\rho=0.4$, $\eta=1.0$)	99.27	93.90	94.74	91.02	94.74	97.02	98.40

Table 12: Experimental results of contrastive self-supervised learning with SimCLR [24]. Top 1/5 accuracy of linear evaluation is reported.

Method	Training	CIFAR-10		CIFAR-100	
	Epoch	Top 1	Top 5	Top 1	Top 5
NT-Xent [24]	100	84.76	99.36	58.43	85.26
NT-Xent + L^2 -reg (η =5e-3/1e-3)		86.64	99.56	61.43	87.23
NT-Xent + SEC (n=0.25/0.01)		86.87	99.64	61.66	87.33
NT-Xent + SEC (EMA, ρ=0.2, η=0.5/0.05)		86.82	99.58	61.88	87.85
NT-Xent [24]	200	89.05	99.69	65.73	89.64
NT-Xent + L^2 -reg (η =5e-3/1e-3)		90.14	99.73	66.57	90.18
NT-Xent + SEC (n=0.25/0.01)		90.35	99.77	66.25	90.12
NT-Xent + SEC (EMA, a=0.2, n=1.0/0.05)		90.21	99.75	66.59	90.41

This observation implies that the magnitude of embedding norms would also influence the model optimization and the final result and thus ρ may need further adjustments to achieve a higher improvement.

D.2 Quantitative results on three tasks

Here we evaluate the new version of SEC (EMA) on three tasks as in the original paper. The implementation details are the same as in Appendix B, except that on face recognition, the value of η at the *t*-th iteration is determined by

$$\eta_t = \min(\eta, \frac{500 * t}{\text{num. of total iterations}}).$$
(32)

The results are shown in Table 10, 11, and 12, where we observe that SEC (EMA) further boosts the performance of the original SEC under several settings. In Table 10 of deep metric learning task, where ρ is not carefully tuned and simply set to 0.01, we observe that on CUB200-2011 dataset, SEC (EMA) improves the NMI, F1, and R@1 of multi-similarity loss with SEC by 1.37%, 2.6%, and 0.99%, respectively. On Cars196 dataset, SEC (EMA) also shows a remarkable improvements on NMI, F1, and R@1 of triplet loss with SEC by 2.08%, 3.36%, and 6.68%, respectively. In

Table 11 of face recognition task, we observe that on MegaFace dataset with 10^6 distractors, the rank-1 accuracies of sphereface, cosface, and arcface, with SEC, are enhanced by 0.32%, 0.18%, and 0.11%, respectively. In Table 12 of contrastive self-supervised learning task, on CIFAR-100 dataset, the top-1 linear evaluation accuracy of SimCLR with SEC is also improved by 0.22% and 0.34% when training for 100 and 200 epochs, with the help of SEC (EMA). These observations indicate the effectiveness of SEC (EMA) under some circumstances and it could be regarded as a more general version of SEC.