DNN-based mask estimation for distributed speech enhancement in spatially unconstrained microphone arrays

Nicolas Furnon, Romain Serizel, Irina Illina, Slim Essid

Abstract—Deep neural network (DNN)-based speech enhancement algorithms in microphone arrays have now proven to be efficient solutions to speech understanding and speech recognition in noisy environments. However, in the context of adhoc microphone arrays, many challenges remain and raise the need for distributed processing. In this paper, we propose to extend a previously introduced distributed DNN-based timefrequency mask estimation scheme that can efficiently use spatial information in form of so-called compressed signals which are pre-filtered target estimations. We study the performance of this algorithm under realistic acoustic conditions and investigate practical aspects of its optimal application. We show that the nodes in the microphone array cooperate by taking profit of their spatial coverage in the room. We also propose to use the compressed signals not only to convey the target estimation but also the noise estimation in order to exploit the acoustic diversity recorded throughout the microphone array.

I. INTRODUCTION

SPEECH enhancement aims to recover the clean speech from a noisy signal. It can be used in applications as diverse as automatic speech recognition, hearing aids, and (hand-free) mobile communication. Single-channel speech enhancement, relying on a single microphone signal, can substantially increase the speech quality but the noise reduction is often accompanied by an increase in the speech distortion. Multichannel speech enhancement can overcome this limitation by exploiting the spatial information provided by several microphones. One can distinguish the data-independent multichannel filters [1] from the data-dependent multichannel filters [2]-[5], which depend on the estimation of the statistics of the noisy signal, the noise signal or the target signal. The multichannel Wiener filter (MWF) is a data-dependent multichannel filter, which is optimal in the mean squared error (MSE) sense. It can be extended to the speech distortion weighted multichannel Wiener filter (SDW-MWF) [6] which enables a trade-off between the noise reduction and the speech distortion. Most of these multichannel filters have been developed in constrained microphone arrays, where the number and positions of microphones are fixed and where all the microphones share a common clock. They are called centralized solutions, because a so-called fusion center gathers all the signals of the microphone array.

N. Furnon, R. Serizel and I. Illina are with the Université de Lorraine, CNRS, Inria, Loria, F-54000 Nancy, France. email: nicolas.furnon@loria.fr Slim Essid is with the LTCI, Télécom Paris, Institut Polytechnique de Paris, Palaiseau, France.

With the multiplication of embedded microphones in wireless portable devices that surround us, ad-hoc microphone arrays have gained interest [7]. They can be considered as heterogeneous, unconstrained microphone arrays, which are much more flexible and can cover a wider area than traditional microphone arrays. However, the dependency of the centralized approaches on a fusion center makes these solutions too constrained and unrealistic. Many solutions have been proposed to distribute the processing over the whole microphone array in order to get rid of the fusion center, based on a reduction of the transmission costs [8]-[10] or on distributed processing [11]-[14]. Bertrand and Moonen introduced a distributed version of the MWF, where each node, instead of sending all its signals to a fusion center, sends only one signal, called compressed signal, to the other nodes, thus reducing the bandwidth cost in addition to cancelling the need of a fusion center [15].

All of these methods rely on the knowledge either of the (relative) acoustic transfer functions, or of the target signals covariance matrices, or both. Recently, deep neural network (DNN)-based solutions have enabled great progress to accurately estimate these parameters, most of the time by predicting time-frequency (TF) masks from a single-channel input [16]–[18]. However, it is also possible to exploit the multichannel information to better estimate these parameters. The spatial information can be explicitly given to a DNN through handcrafted features [19], or implicitly by feeding the DNN either with the multichannel short-time Fourier transform (STFT) signals [20]–[22] or with the multichannel raw waveforms [23].

Although these DNN-based methods lead to promising results and manage to exploit multichannel information, most of them are centralized solutions. Very little work has been published on DNN-based speech enhancement in ad-hoc microphone arrays. Ceolini and Liu [24] introduced a DNN-based method that can process real-time speech enhancement in an ad-hoc microphone array but their solution relies on a centralized minimum variance distortionless response (MVDR) and the DNN is not able to exploit multichannel information. In a previously published paper, we introduced a distributed DNN-based mask estimation that could exploit the multichannel data to better predict the masks [25]. Tested in a simple scenario with two nodes, it outperformed a MWF applied to the nodes separately.

This paper proposes an extended study of our previously introduced speech enhancement scheme [25]. By analysing

its performance under various configurations, including real world ones, we confirm that it matches distributed adaptive node-specific signal estimation (DANSE) performance with an oracle voice activity detector (VAD). We also evaluate in detail the performance at the different nodes in the microphone array in order to highlight their cooperation. This study shows that, depending on the characteristics of the signals captured by the sending and the receiving nodes, sending the so-called compressed signal could be optimized by deciding to send the estimation of either the target or the noise.

Besides, we analyse the performance of the DNN used in this context. In particular, we investigate the influence of the noise and the spatial diversity between the training and test conditions, looking for a trade-off between performance and robustness to varying scenarios. We also investigate the influence of the quality (in terms of source to interferences ratio (SIR)) of the signals used to train the DNNs.

This paper is organized as follows. In Section II, we describe the problem and the multichannel speech enhancement solutions that this paper relies on. In Section III we present our proposal and the challenges that it raises. The experimental setup used to evaluate our proposed solution is described in Section IV. In Sections V and VI, we investigate the performance of the DNNs which have single-channel and multi-channel input. We show in Section VII that sending the noise estimation can lead to improved performance. We conclude the paper in Section VIII.

II. PROBLEM FORMULATION

A. Notations

We consider a fully-connected microphone array with K nodes each having M_k microphones. $M = \sum_{k=1}^K M_k$ is the total number of microphones. The signal recorded by the m-th microphone of the k-th node is denoted as $y_{k,m}$. Under the assumption of an additive noise model, in the STFT domain, we have:

$$y_{k,m}(f,t) = s_{k,m}(f,t) + n_{k,m}(f,t),$$

where $s_{k,m}$ and $n_{k,m}$ denote the speech and noise signals respectively and where f and t denote the frequency and time frame indexes respectively. For the sake of conciseness, we will thereafter omit the frame and frequency indexes unless necessary. The signals from the different channels at node k are stacked into the vector:

$$\mathbf{y}_k = [y_{k,1}, ..., y_{k,M_k}]^T.$$

All the signals of all nodes are stacked into the vector $\mathbf{y} = [\mathbf{y}_1^T, ..., \mathbf{y}_K^T]^T$. Similarly, the speech and noise signals are stacked into s and n. In the following, regular lowercase letters denote scalars; bold lowercase letters indicate vectors and bold uppercase letters indicate matrices.

B. Multichannel Wiener filter

The centralized MWF aims at estimating the speech component s_i of the *i*-th sensor of the microphone array. The MWF

is the optimal filter in the MSE sense, *i.e.* it minimises the MSE between the desired signal s_i and the estimated signal:

$$\mathbf{w}_{\text{MWF}} = \arg\min_{\mathbf{w}} \mathbb{E}\{|s_i - \mathbf{w}^H \mathbf{y}|^2\}. \tag{1}$$

 $\mathbb{E}\{\cdot\}$ is the expectation operator and \cdot^H denotes the Hermitian transpose. Solving Eq. (1) yields:

$$\mathbf{w}_{\mathrm{MWF}} = \mathbf{R}_{yy}^{-1} \mathbf{R}_{ys} \mathbf{e}_i \,, \tag{2}$$

2

where \mathbf{R}_{yy} is the correlation matrix of the input signal, \mathbf{R}_{ys} is the cross-correlation matrix between the input signal and its speech component and $\mathbf{e}_i \in \mathbb{R}^M$ is a vector of zeros with a 1 at the *i*-th position. Without loss of generality, we will take the channel i=1 as the reference channel in the sequel. The correlation matrices can be obtained as follows:

$$\mathbf{R}_{yy} = \mathbb{E}\{\mathbf{y}\mathbf{y}^H\} \tag{3}$$

$$\mathbf{R}_{ys} = \mathbb{E}\{\mathbf{y}\mathbf{s}^H\}. \tag{4}$$

Under the assumption that speech and noise are uncorrelated and that the noise is locally stationary, we have:

$$\mathbf{R}_{ys} = \mathbf{R}_{ss} = \mathbb{E}\{\mathbf{ss}^H\} = \mathbf{R}_{yy} - \mathbf{R}_{nn}$$
 (5)

where \mathbf{R}_{nn} is the noise correlation matrix:

$$\mathbf{R}_{nn} = \mathbb{E}\{\mathbf{nn}^H\}. \tag{6}$$

Computing these matrices requires the knowledge of noiseonly periods and speech-plus-noise periods. This is typically obtained with a VAD [6], [15] or a TF mask [16], [24], [26].

Under the assumption that a single speech source is present, Serizel et al. proposed a rank-1 approximation of the covariance matrix \mathbf{R}_{ss} based on the generalized eigenvalue decomposition (GEVD) of the matrix pencil $\{\mathbf{R}_{yy}, \mathbf{R}_{nn}\}$ [27]:

$$\mathbf{R}_{nn} = \mathbf{Q} \mathbf{\Sigma}_n \mathbf{Q}^H \tag{7}$$

$$\mathbf{R}_{yy} = \mathbf{Q} \mathbf{\Sigma}_y \mathbf{Q}^H \tag{8}$$

where **Q** is the matrix of the generalized eigenvectors. $\Sigma_y = \text{diag}\{\sigma_{y_1} \dots \sigma_{y_M}\}$ and $\Sigma_n = \text{diag}\{\sigma_{n_1} \dots \sigma_{n_M}\}$ are the diagonal matrices of the generalized eigenvalues. Plugging (7) and (8) into (5) gives:

$$\mathbf{R}_{ss} = \mathbf{Q}(\underbrace{\mathbf{\Sigma}_y - \mathbf{\Sigma}_n}_{\Sigma})\mathbf{Q}^H$$

where $\Sigma_s = \text{diag}\{\sigma_{s_1} \dots \sigma_{s_M}\}$. \mathbf{R}_{ss} can be approximated by a rank-1 decomposition:

$$\mathbf{R}_{ss} \approx \underbrace{\mathbf{q}_1 \mathbf{q}_1^H \sigma_{s_1}}_{\mathbf{R}_{s_{-1}}} \tag{9}$$

where \mathbf{q}_1 is the first column of \mathbf{Q} . We now consider $\mathbf{t}_1 = \mathbf{Q}^{-H}\mathbf{e}_1\mathbf{q}_1(1)^*$, the projector into the space spanned by \mathbf{q}_1 with $\mathbf{q}_1(1)$ the first element of \mathbf{q}_1 and \cdot^* the complex conjugate operator. Replacing the desired signal $s_1 = \mathbf{e}_1^T\mathbf{y}$ in (1) by the implicit reference $\mathbf{t}_1^H\mathbf{y}$, and using the SDW-MWF extension of the MWF [6] leads to the new cost function:

$$J_{\text{GEVD-SDW-MWF}} = \mathbb{E}\left\{\left|\mathbf{w}^{H}\mathbf{s} - \mathbf{t}_{1}^{H}\mathbf{y}\right|^{2}\right\} + \mu \mathbb{E}\left\{\left|\mathbf{w}^{H}\mathbf{n}\right|^{2}\right\}$$
(10)

$$\mathbf{w}_{\text{GEVD-SDW-MWF}} = (\mathbf{R}_{sr1} + \mu \mathbf{R}_{nn})^{-1} \mathbf{R}_{sr1} \mathbf{e}_1. \quad (11)$$

The resulting filter proved to be more robust in low signal to noise ratio (SNR) scenarios with a stronger noise reduction [27].

C. Distributed multichannel Wiener filter

The DANSE algorithm is a distributed MWF which aims at estimating the speech component $s_{k,i}$ of the i-th microphone of every node k [15], [28]. We still assume that a single speech source is present. In the DANSE algorithm, no fusion center gathers all the signals of all nodes. Instead, every node k sends only one so-called compressed signal z_k to the other nodes and receives K-1 signals from the other nodes. A SDW-MWF is applied to the vector

$$\tilde{\mathbf{y}}_{k} = \left[\mathbf{y}_{k}^{T}, \ \mathbf{z}_{-k}^{T} \right]^{T}$$
where $\mathbf{z}_{-k} = [z_{1}, ..., z_{k-1}, z_{k+1}, ..., z_{K}]^{T}$

and outputs the estimated speech signal \hat{s}_k as follows:

$$\hat{s}_k = \mathbf{w}_k^H \tilde{\mathbf{y}}_k \tag{13}$$

$$= \mathbf{w}_{kk}^H \mathbf{y}_k + \mathbf{g}_{-k}^H \mathbf{z}_{-k}, \qquad (14)$$

where $\mathbf{w}_k = \begin{bmatrix} \mathbf{w}_{kk}^T, \ \mathbf{g}_{-k}^T \end{bmatrix}^T$ is the so-called global filter. \mathbf{w}_{kk} and \mathbf{g}_{-k} are filters applied on the noisy signal \mathbf{y}_k and the stacked compressed signals \mathbf{z}_{-k} respectively. Similarly to Eq. (11), it can be computed as

$$\mathbf{w}_k = \left(\mathbf{R}_{s_{r1},k} + \mu \mathbf{R}_{nn,k}\right)^{-1} \mathbf{R}_{s_{r1},k} \mathbf{e}_1, \qquad (15)$$

where $\mathbf{R}_{s_{r1},k}$ and $\mathbf{R}_{nn,k}$ are estimated from $\tilde{\mathbf{y}}_k$. From Eq. (14), it can be seen that the sub-filter \mathbf{w}_{kk} is applied on the local signals \mathbf{y}_k only, which yields the compressed signal z_k to be sent to the other nodes:

$$z_k = \mathbf{w}_{kk}^H \mathbf{y}_k \,. \tag{16}$$

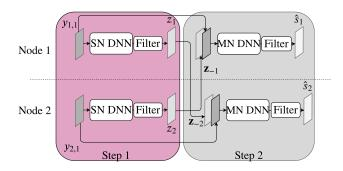
D. Mask-based multichannel speech enhancement

Originally, the DNN-predicted TF masks were directly applied to the STFT of the noisy signal in order to extract the target speech [29], [30]. This idea continues to be used with a good performance both in the single-channel [31] and the multichannel context [32], but it requires much better TF masks and complex DNN architectures. It also suffers from distortion that can be alleviated by using multichannel filters. In microphone arrays, a common practice is to estimate a TF mask that is not directly applied to the noisy signal, but used to replace the VAD necessary to compute the speech and noise statistics [3]–[5] required by the multichannel filters like MVDR [16], [24] or MWF [26]. Using these TF masks, the speech covariance matrix can be estimated as:

$$\mathbf{R}_{ss,k} = \mathbb{E}\{\tilde{\mathbf{s}}_k \tilde{\mathbf{s}}_k^H\} \tag{17}$$

with

$$\tilde{\mathbf{s}}_k(t,f) = \mathbf{m}_{s,k}(t,f) \odot \tilde{\mathbf{y}}_k(t,f) \tag{18}$$



3

Fig. 1. Two-step version of the DANSE algorithm in a context with two nodes. "SN DNN" and "MN DNN" respectively refer to single-node and multi-node deep neural networks.

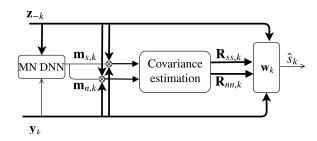


Fig. 2. Detail of the second filtering step. Bold arrows represent multichannel signals, simple ones represent single-channel signals.

where \odot is the Hadamard product and $\mathbf{m}_{s,k}$ are the stacked TF masks corresponding to the speech components of $\tilde{\mathbf{y}}_k$. To compute the noise covariance matrix, the TF masks $\mathbf{m}_{s,k}$ should be replaced by their complement $\mathbf{m}_{n,k} = 1 - \mathbf{m}_{s,k}$.

To estimate these TF masks, a common practice is to use a DNN which estimates them from a single-channel noisy signal [16], [24], [26]. In a previous work, we showed that we can improve the TF mask prediction, as represented in Figure 1 [25]. In a two-node scenario, we introduced a batch-version of DANSE where at each node, a convolutional recurrent neural network (CRNN) predicted a TF mask out of the reference channel of the node and the compressed signal sent by the other node. To avoid issues related to convergence, we split the iterative process of DANSE into two distinct steps. In a first step (left box of Figure 1), each node processed only local signals to estimate the compressed signal as $z_k = \mathbf{w}_{kk}^H \mathbf{y}_k$ and sent it. In a second step, detailed in Figure 2, each node used both local and compressed signals to estimate the desired signal. As in the original version of DANSE, the compressed signal is used to compute the speech and noise covariance matrices, but we additionally use it to better predict the TF mask with the multi-node DNN.

In the rest of the paper, we will refer as *single-node* DNNs to the DNNs which predict a TF mask based on the signal of only one node (*e.g.* the DNN of the first step in Figure 1), and as *multi-node* DNNs to the DNNs which predict a TF mask based on signals coming from several nodes (*e.g.* the DNN of the second step in Figure 1).

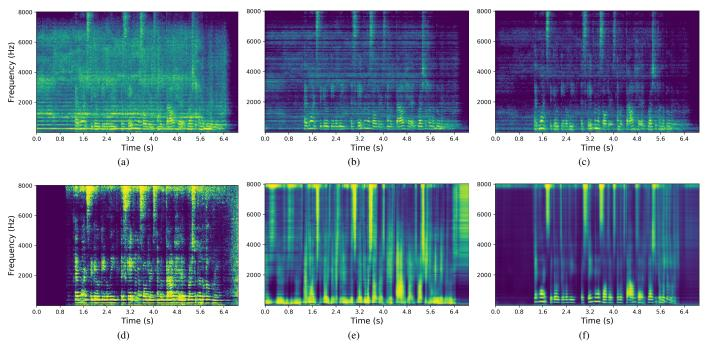


Fig. 3. TF representations of the signals at the first node of a microphone array. (a) Noisy input. (b) Compressed signal sent from node 2. (c) Output enhanced signal. (d) Ideal ratio TF mask corresponding to the input. (e) Mask predicted by the single-node DNN. (f) Mask predicted by the multi-node DNN.

III. ANALYSIS THE DNN-BASED DISTRIBUTED MULTICHANNEL WIENER FILTER

The solution introduced in our previous work proved that using the compressed signals could help to better estimate the TF masks, thus to increase the speech enhancement performance. We represent in Figure 3 different spectrograms throughout the processing to highlight how useful the compressed signals are in the estimation of the TF masks. As can be seen in Figure 3(f), the TF mask predicted at the second step is less noisy and more accurate than the TF mask estimated at the first step in Figure 3(e), especially at lower frequencies where the different harmonics can be clearly identified. This leads to the filtered signal represented in Figure 3(c), where a higher noise reduction can be observed. In this paper, we propose to extend this solution to more various scenarios, and to cases where the signals sent can be either the estimation of the target signal or that of the noise, depending on the needs at the receiving node. We propose a detailed analysis of the aspects that have an impact on the final speech enhancement performance. Based on this, we improve the solution by optimizing the training of the DNNs and by taking full profit of the signals sent among nodes.

A. Single-node networks

In their original version of DANSE, Bertrand and Moonen assumed that all the nodes of the network share the same VAD. That is to say that, when estimating the global filter, at a given time frame, the same binary value was used to estimate the signal statistics for both the reference signal and the compressed signals. This relies on the hypothesis that the speech activity typical variation lasts less than a frame. In our context, as can be seen in Figure 2, TF masks are used

and the spectral variation of the speech activity should also be considered (see Equation (17)). Since the signals \mathbf{y}_k of a same device are very similar, the same TF mask is used for all the channels of \mathbf{y}_k , but the TF masks of the potentially distant nodes $j \neq k$ should be sent together with \mathbf{z}_{-k} in order to compute $\mathbf{R}_{ss,k}$ and $\mathbf{R}_{nn,k}$ accurately. This is represented in Figure 4. It translates into a bandwidth overload and we experiment whether we can spare some bandwidth costs by using the TF mask corresponding to \mathbf{y}_k instead of the TF mask corresponding to each $z_{j,j\neq k}$.

In addition, we study the influence of the noise diversity in the training data, in a similar manner as Kolbæk et al. [33], but where the effects of speech shaped noise (SSN) and real-life noises are analysed separately, so as to distinguish their respective contribution to the training efficiency. SSN is easy to create and overlaps with speech in the STFT domain, representing a cheap but challenging interference, although it is stationary and not representative of real-life noises. On the other hand, real recordings of everyday-life noises are more realistic but require much more time to gather. Our experiment aims at exploring whether the diversity and representativeness brought by the real-life noises can help improving the performance or if training on SSN alone would be sufficient. Likewise, as our proposed solution is evaluated on various spatial configurations, we explore the influence of the spatial configuration it is trained on. We study whether a network should be trained on a specific spatial configuration to achieve high performance on it, or if a trade-off can be found between specificity and generalizability across the spatial configurations at test time.

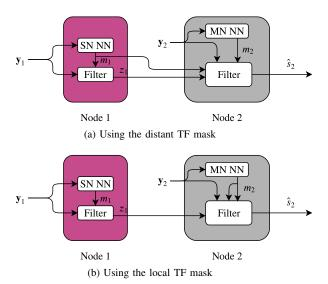


Fig. 4. Representation of how using the local TF mask can spare some bandwidth cost.

B. Multi-node networks

The results of our previous paper were obtained on a rather simple dataset, where the spatial configurations were not so diverse and the nodes close to each other. In this paper, as will be described in Section IV-A, the microphones in the array can record very different signals. An illustration of this phenomenon is given in Figure 5. The second part of our work starts by verifying that our previous conclusions generalize well on various scenarios. In addition, as the spatial information brought by the compressed signals might be of different interest depending on the receiving node, we propose to repeat in the multi-node context the study relative to the generalizability across spatial configurations. Besides, we investigate the impact of low SNRs on the performance of single-node and multi-node DNNs. Related to the low SNR issue, we consider the quality of the compressed signals needed to train the multi-node network. Indeed, the multinode DNN required at the second filtering step is trained on the compressed signals obtained at the first step on the training dataset. These compressed signals can be obtained by using either the ideal ratio mask (IRM) at the first filtering step of the algorithm, as in the previous section, or the TF mask predicted by the single-node DNN. Since the multi-node network is tested with the compressed signals resulting from a predicted TF mask, it seemed natural to use the predicted TF masks to train the multi-node DNN. However, the single-node DNNs are not perfect (see e.g. the mask of Figure 3(e)) and the resulting compressed signals might be too poor to build useful training data. That is why we check which of two multi-node DNNs performs best when one is trained with compressed signals computed with ideal ratio masks (IRMs) and one is trained with compressed signals computed with predicted TF masks. In both cases, the performance is evaluated when the compressed signals are obtained with the predicted TF mask.

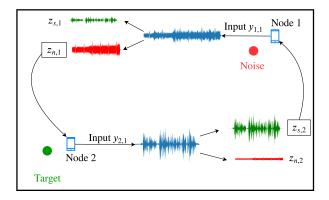


Fig. 5. Example of a situation highlighting the importance of the information provided by the compressed signals. The first node, close to the noise source, can accurately estimate the noise component and send it to the second node. The second node, close to the target source, can accurately estimate the target component and send it to the first node.

C. Signals sent among nodes

In a third part, we analyse the importance of adequately selecting the compressed signals sent to the other nodes. Indeed, each node can estimate both the speech and noise components of a noisy signal. In a speech enhancement context, the target signal is the speech signal, but the noise signal may contain very useful information as well, since the MWF also requires the estimation of the noise statistics. Both the speech and noise signals are useful to estimate the speech and noise covariance matrices, and it has also been shown that even a coarse estimation of the noise can help to increase the output performance of a DNN for speech enhancement in the context of automatic speech recognition [20]. An example of this phenomenon is represented in Figure 5 where two nodes see a very different view of the same acoustic scene because of their locations in the room. We check which signal (i.e. the estimation of the noise or the estimation of the target speech) a given node should send to the other nodes depending on its location in the room.

IV. SETUP

A. Datasets

We create three spatial scenarios with the Python toolbox Pyroomacoustics [34]. An example of each scenario can be seen in Figure 6. Two of these datasets, called *living room* and *meeting room*, aim at simulating the real-life scenarios that correspond to two typical use cases of a living room and a meeting room. To see whether training the DNNs on one generic dataset could generalize well on the test sets of the *living room* and *meeting room*, we create the *random room* configuration, which is less constrained and covers the specific cases of the *living room* and *meeting room*.

In each scenario, shoebox-like rooms are created with a reverberation time randomly selected between 0.3 s and 0.6 s, the length between 3 m and 8 m, the width between 3 m and 5 m and the height between 2.5 m and 3 m. K=4 recording devices (called *nodes* in the rest of the paper) are simulated, each embedded with four microphones ($M_k=4$ $\forall k \in [\![1;K]\!]$). The microphones are at a distance of 5 cm

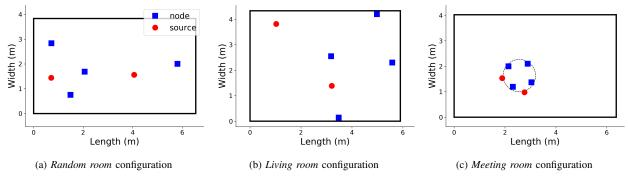


Fig. 6. 2D representations of the three spatial configurations. The acoustic effect of the table (dashed-line circle in (c)) is not simulated; it is only represented for a better visualization.

to the node center. Two sources, one target source and one noise source, are added. In each scenario, the speech content is taken from the LibriSpeech clean subsets [35]. The noise source can be either SSN or a real recording of everyday-life noises, downloaded from Freesound [36]¹. The noise source signals are amplified by a random gain between -6 dB and 0 dB. After convolution, most of the SNRs between lie in the range [-10; +10] dB depending on the node position in the room.

The first scenario, called *random room* (see Figure 6(a)), has very few additional constraints. The two sources and the nodes are randomly placed in the room with the only constraints that they all should be distant of at least 50 cm from each other and from the walls. The nodes are at a random height between 0.7 m and 2 m, as if they were recording devices laid on a piece of furniture, or hearings aids worn by an impaired person. The sources are between 1.20 m and 2 m high, to fit the standard height of most noise sources.

The second scenario, called *living room* (see Figure 6(b)) recreates a situation that could typically happen in a living room with one target speech source and one interference noise source. Three nodes are placed within 50 cm from the walls as if they were on shelves and the fourth device is placed randomly in the room, at 50 cm at least of the walls and the other nodes. All the nodes are at a random height between 0.7 m and 0.95 m. The two sources are also randomly placed in the room at 50 cm at least from the nodes and the walls and at a random height between 1.20 m and 2 m.

The third scenario, called *meeting room* (see Figure 6(c)) simulates a meeting configuration where two people are sitting around a table. One speaker is the target speaker while the second one is considered as an interferent source. The table is circular, with its radius randomly chosen between 0.5 m and 1 m, its height randomly chosen between 0.7 m and 0.8 m and its center randomly placed in the room. The nodes are placed every 90° on the table, at a random distance between 5 cm and 20 cm from the table edge. The two sources are randomly placed around the table within 50 cm from the table edge, at a random height between 1.15 m and 1.3 m, and at 15 cm at least from the walls. The reflection of the table is not simulated.

Each dataset is split into a training set containing 10000 samples of 10 s each, a validation set containing 1000 samples of 10 s and a test set containing 1000 samples whose duration range from 6 s to 10 s. The test dataset does not overlap with the training and validation sets in terms of LibriSpeech speakers and Freesound users².

B. Experimental settings

All the signals are sampled at 16000 Hz. The STFT is computed using a Hanning window of 32 ms with an overlap of 16 ms. The same CRNN architecture is used for all experiments. The convolutional part is made of three convolutional layers with 32, 64 and 64 filters respectively, with kernel size 3×3 and stride 1×1 . Each convolutional layer is followed by a batch normalisation and a maximum-pooling layer of kernel size 4×1 (no pooling over the time axis). The recurrent layer is a 256-unit GRU, followed by a fully-connected layer with a sigmoid activation function in order to map the output of the network between 0 and 1. The network was trained with the RMSprop optimizer [37]. The input of the model are STFT windows of 21 frames and the ground truth targetted are the corresponding frames of the IRM.

C. Performance evaluation

1) Metrics: In the following, all the performance measures are quantified based on the SIR and source to artifacts ratio (SAR), computed with the mir_eval³ toolbox. These metrics require a reference signal and it was shown that they are very sensitive to the chosen reference [38], [39]. Both the source (non-reverberated) and image (reverberated) signals are valid references and quantify differently the performance. Considering the source signal as the reference enables one to keep a constant reference for all sensors despite the diversity of what they capture. However, is does not allow us to distinguish the distortion due to reverberation from the distortion due to the filter. On the other hand, considering the image signals as references enables to quantify the effects of the proposed filters only, but the implicit reference of the GEVD filter at

¹The noise dataset is available at https://zenodo.org/record/4019030.

²A Python implementation of the code that enabled us to create these datasets is available at https://github.com/nfurnon/disco

³https://github.com/craffel/mir_eval/

a specific node might not be the explicit reference channel of the metric (see Section V in [27]). To cope with this, we quantify the speech enhancement performance with three metrics. The first metric is the difference between the output SIR and the input SIR⁴ when the image signals are taken as references⁵. It is denoted by ΔSIR_{cnv} where the subscript $_{cnv}$ means that the reference signals are the convolved signals. The second metric is the SAR where the clean (target and noise) signals captured by a sensor of the node are considered as the references. We arbitrarily take the first microphone of each node as the reference of this node. This metric is denoted as SAR_{cnv} . The third metric is the SAR where the source signals are the references. It is denoted as SAR_{drv} where the subscript dry means that the reference signals are the source signals. The difference between SAR_{dry} and SAR_{cnv} could be interpreted as the distortion due to the reverberation of the source signals. By keeping both of these metrics, we can quantify both the problems of denoising and that of dereverberation.

2) Signals considered for the evaluation: Depending on the context, we might be interested in having one well-estimated target signal for the whole microphone array, or one wellestimated target signal for each node of the microphone array. In most cases, one signal would be enough for the whole array, but it might require to send this signal to all the other nodes, resulting in a possibly undesired bandwidth overload. The question of a node-specific speech enhancement algorithm issue has also been discussed by Markovich-Golan et al. [40]. In our case, we will mainly focus on estimating the best possible signal for the whole array, this is why, unless mentioned otherwise, the results presented in the remainder of the paper represent the average over the whole test set of the performance at the best output node, i.e. at the node with the highest output SIR. However, we will also analyse more in detail the behaviour of the proposed solution at the node with the highest and lowest input SIR in Sections VI-C and VII, in order to highlight the cooperation among nodes in the microphone array and the needs of the nodes concerning the compressed signals that they receive. This will then be mentioned explicitly.

V. Analysis of the performance with single-node ${\small \textbf{NETWORKS}}$

This section focuses on several factors that impact the performance of the proposed algorithm using masks estimated with single-node DNNs. As described in Section II-D, the DANSE algorithm is split in two steps and the compressed signals are sent between nodes to compute the filter of the second step, but the same single-node network is used for both steps.

A. Importance of node-specific TF masks

In this section, we investigate in oracle conditions which TF mask should be applied on the compressed signal. To do

TABLE I

SPEECH ENHANCEMENT PERFORMANCE IN ORACLE CONDITIONS IN THE RANDOM ROOM CONFIGURATION WHEN APPLYING THE DISTANT OR LOCAL ORACLE TF MASK ON THE COMPRESSED SIGNAL. THE BEST SIGNIFICANT RESULTS ARE IN BOLD.

(dB)	$\Delta SIR_{ m cnv}$	$SAR_{ m cnv}$	$SAR_{ m dry}$
local	26.8 ± 0.4	10.9 ± 0.2	9.6 ± 0.2
distant	26.1 ± 0.4	8.3 ± 0.2	9.0 ± 0.2

so, we compare two cases. In the first case, the TF mask of the node sending the signal (called *distant* node) is applied to the compressed signal in order to compute the speech and noise statistics at the second filtering step. In the second step, the TF mask of the receiving node (called *local* node) is used. The results are reported in Table I where the two cases are respectively referred to as *distant* and *local*.

As can be seen in Table I, using the TF mask of the local node instead of the distant node not only limits the bandwidth requirements, but also increases the speech enhancement performance in terms of SAR without decreasing the SIR. This might come from the fact that the beamformer is robust to small TF mask estimation errors. The drop of $SAR_{\rm cnv}$ when the distant TF mask is used could be due to the fact that the filtered signal is closer to the reference of the distant nodes than to the reference of the local node. This could decrease the metric without actually decreasing the performance. The almost equal $SAR_{\rm dry}$ between the two metrics seems to confirm this hypothesis. As a conclusion, in the remainder of the paper, the local TF mask will be the one applied on all the compressed signals coming from the other nodes to estimate the signal statistics required by the MWF.

B. Robustness to unseen noise

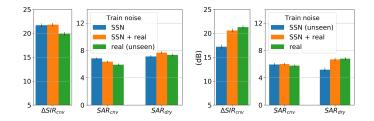
We trained a model in the random room configuration under three noise conditions. In the first condition, the noise signals are all samples of SSN. In the second condition, the noises are real recordings of everyday-life noises as described in Section IV. In the third condition, the model is trained with half of the signals mixed with SSN noise and the other half mixed with real noises. The three resulting models are tested on noisy signals where the noise is either SSN or a real recording. The corresponding results are represented in Figure 7, where *real* refers to recordings downloaded from Freesound.

The first observation is that the networks trained on a single type of noise are specialized on this noise, i.e. they perform better in matched test conditions than in unseen conditions. This is especially true in terms of $\Delta SIR_{\rm cnv}$. On the other hand, the network trained on both types of noises performs at least as well as the specialized network. This conclusion is similar to the conclusion of Kolbæk et al [33]. However, because we separately analysed the influence of the SSN and of the real noise, our experiment is additionally able to show that removing the SSN from the training set decreases the generalization capacities of the DNN, in particular on stationary noises.

As a conclusion to this section, a wider variety of training material leads to a robust network that performs as good as a specialized network in matched conditions, and can maintain

⁴Since we do not simulate any microphone noise, the input SIR is equal to the input SNR.

⁵We noticed that the SIR was quite consistent across the reference signals, whether they were the source signals or the image signals.



(a) Results on test set with speech (b) Results on test set with real noise shaped noise

Fig. 7. Speech enhancement performance of the single-node DNNs in the random room configuration for different training and test noise conditions. The $\Delta SIR_{\rm cnv}$ difference in Figure 7b between the two last networks is not statistically significant.

performance in unmatched conditions. In the following, since the test set might contain unseen noises during the training, all the networks will be trained on both types of noises described above in order to increase their robustness, but they will be tested on the real noises.

C. Robustness to an unseen spatial configurations

We now consider the impact of the spatial scenario while training the DNN. We compare three DNNs, trained on the signals generated in the three spatial configurations introduced in Section IV-A, and tested on each of these scenarios.

As can be seen in Figure 8, only mildly significant differences can be observed between the three models. One exception can be highlighted, when the DNN trained on the *meeting room* configuration yields the best results, probably because, due to the closeness of some nodes to the noise source, this DNN has seen more challenging scenarios during the training, making it more robust. Apart from this specific single-node scenario, it would not have a big impact to train on one spatial configuration and test on another.

In particular, it is interesting to notice that the $SAR_{\rm dry}$ values are higher in the *meeting room* configuration than in the two other ones. This is because the microphones are close to the target source, which is hence less distorted by the reverberation. This confirms the relevance of the third metric.

VI. ANALYSIS OF THE PERFORMANCE WITH THE MULTI-NODE NETWORKS

We now extend our study to the case where, at the second filtering step, the DNN also receives the signals from the other nodes and uses them as additional input to predict the TF masks. In a similar manner to our previous work, the signals sent are all estimations of the target signal [25].

A. Benefit of using multi-node DNNs

We first study in this section the advantage of using multinode DNNs over single-node DNNs at the second filtering step. We train a multi-node DNN on each of the spatial configurations introduced in Section IV-A. The compressed signals used to train the DNN are obtained with IRMs, but at test time, the IRMs are replaced by the TF masks estimated

TABLE II

SPEECH ENHANCEMENT PERFORMANCE OF THE SINGLE-NODE AND MULTI-NODE NETWORKS AT THE BEST AND WORST INPUT NODES OF THE random room CONFIGURATION.

(dB)	$SIR_{ m cnv}$	$\Delta SIR_{ m cnv}$	$SAR_{ m cnv}$	$SAR_{ m dry}$
SN _{bi}	18.7 ± 0.6	16.1 ± 0.5	5.8 ± 0.2	5.8 ± 0.3
SN _{wi}	14.2 ± 0.7	16.6 ± 0.6	3.4 ± 0.2	3.6 ± 0.3
MN _{bi}	20.5 ± 0.7	17.9 ± 0.6	6.4 ± 0.2	7.4 ± 0.3
MN_{wi}	18.1 ± 0.7	20.5 ± 0.6	4.2 ± 0.2	5.8 ± 0.3

by the single-node DNNs. The results are given in Figure 9 and compared to the oracle case of DANSE, where the signals statistics are computed with an oracle VAD.

The multi-node DNN brings an $\Delta SIR_{\rm cnv}$ improvement of around 3 dB compared to the single-node DNN (see Figure 8), and up to 1.5 dB improvement in terms of SAR. Besides, it increases the performance up to what can be achieved with an oracle VAD in terms of SAR, except on the *meeting room* configuration where the scenario is more challenging. The conclusion of our previous paper, saying that the compressed signals are useful to better predict the TF masks, is thus confirmed on three real-life scenarios.

B. Influence of the spatial configuration

Given that the compressed signals convey a lot of spatial information, the conclusions of Section V-C might not hold in the multi-node DNN. We repeated the experiments in the multi-node case, where the compressed signals are given at the input of the DNNs. Similarly to the conclusions to Section V-C, there was very little difference across the three DNNs. That is why we will consider only one network in the sequel, the one trained and tested on the *random room*.

C. Exploitation of the mixture diversity in low SIR conditions

In this section, we show the advantage of using distributed microphone arrays and we highlight the cooperation among nodes of the microphone array with our multi-node solution. We report the performance of our solution at the best input node and at the worst input node of the microphone array in the random room configuration. The best (resp. worst) input node is the node with the highest (resp. lowest) input SIR_{cnv} . We report these results in Table II for the single-node solution (indicated by "SN") and for the multi-node solution (indicated by "MN"). To recall, in the single-node solution, the DNN does not have the compressed signals to predict the TF mask at any of both filtering steps. In the multi-node solution, the DNN of the second filtering step has the compressed signals and the local noisy signal to predict the TF mask. The best (resp. worst) input node is indicated with the subscript bi (resp. wi) in the table. The distribution of the input SIR_{cnv} corresponding to the best and worst input nodes is represented in Figure 10.

As can be seen in Table II, even in the single-node case, the performance is relatively good at the best input node. The $\Delta SIR_{\rm cnv}$ is similar to the one at the worst input node, but the output $SIR_{\rm cnv}$ is higher. Using multi-node DNNs at this best input node does improve the final performance, but in a lesser extend than at the worst input node. This is especially

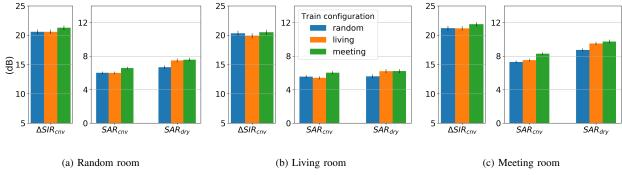


Fig. 8. Speech enhancement performance of three single-node networks trained each on a different spatial configuration.

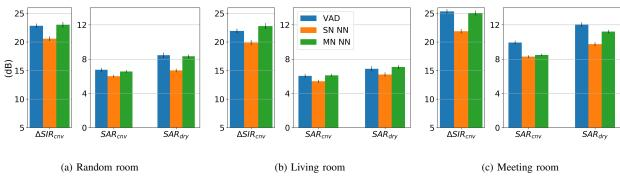


Fig. 9. Speech enhancement performance on the three spatial configurations using an oracle VAD, a single-node DNN and a multi-node DNN at the second filtering step.

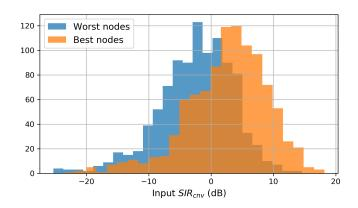


Fig. 10. Histogram of the input $SIR_{\rm cnv}$ at the best input nodes and at the worst input nodes.

true when considering the ΔSIR_{cnv} which increases of almost 4 dB at the worst input node but only 1.8 dB at the best input node. This reduces considerably the discrepancy of output SIR_{cnv} across the whole microphone array. It shows that the nodes cooperate and that the DNN on the worst input node is able to exploit the information coming from the other nodes. At the worst input node, the benefit of our method is twofold: the compressed signals come from nodes with a higher SIR and additionally, they are already filtered with a well-predicted TF mask.

As a counterpart, this also probably means that the compressed signals sent by the worst input nodes are not so useful.

TABLE III

SPEECH ENHANCEMENT PERFORMANCE WHEN ORACLE MASKS OR PREDICTED MASKS ARE USED TO COMPUTE THE COMPRESSED SIGNALS NEEDED TO TRAIN THE MULTI-NODE DNNs. THE SIGNIFICANTLY BEST RESULTS ARE INDICATED IN BOLD.

(dB)	$\Delta SIR_{ m cnv}$	$SAR_{ m cnv}$	$SAR_{ m dry}$
oracle	23.0 ± 0.5	6.6 ± 0.2	8.3 ± 0.2
predicted	23.4 ± 0.5	6.6 ± 0.2	7.5 ± 0.2

However, these nodes are the closest to the noise source, so the network could predict quite well the TF mask corresponding to the noise source. Sending the noise estimation as the compressed signals could improve the overall performance. This is what we propose to analyse in Section VII.

D. Using oracle or predicted compressed signals

In order to know which masks should be used to compute the compressed signals of the training dataset, we compare two DNNs. The first DNN is trained on compressed signals output by a filter with an oracle TF mask (referred to as "oracle") and the second DNN is trained on compressed signals output by a filter with a predicted TF mask (referred to as "predicted"). The results are reported in Table III.

The only significant difference is observed in terms of $SAR_{\rm dry}$, where using the compressed signals computed with oracle TF masks outperforms the method using the predicted TF masks. This is probably explained by the fact that the training material is clean. In the rest of the paper, the results

are obtained when the multi-node DNNs are trained with oracle compressed signals.

VII. EXCHANGING SIGNALS BETWEEN NODES

In this section, we focus on the compressed signal that is sent from one node to the others. In previous versions of DANSE, only the target estimation was sent [10], [25], [28], [41]. However, as depicted in Figure 5, the noise estimation can also provide useful information, so we propose to compare in which conditions which signal estimation should be sent. To do so, we train three multi-node DNNs. The first one is the DNN that had been used for the previous experiments, and which had as input the target estimations, denoted z_s , coming from the distant nodes, together with the noisy signal at the reference channel. The second DNN has the noise estimations z_n sent from the distant nodes together with the noisy signal at the reference channel. The third DNN has both target speech and noise estimations together with the noisy signal at the reference channel as input. Each of these networks is tested on conditions matching its training conditions, and the results are represented in Figure 11. We represent the results obtained at the best output nodes (i.e. the result is the average over all the filtered signals obtained at the nodes with the highest output SIR_{cnv}), at the best input node (average over the filtered signals obtained at the nodes with the highest input SIR_{cnv} , and at the worst input node (average over the filtered signals obtained at the nodes with the lowest input SIR_{cnv})).

At the best output node (Figure 11a), sending the one or the other compressed signal does not make any difference. At the best input node (Figure 11b), although the differences are not significant, the $\Delta SIR_{\rm cnv}$ indicates that this node could benefit from receiving the compressed noise estimation rather than the compressed target estimation. Likewise, using the compressed noise estimation at the worst input node (Figure 11c) leads to worse results, since the worst input node already has good insights on the noise signal and needs an estimation of the target signal, which it can poorly estimate in its own.

Sending both the target and the noise estimations seems to be very similar to sending only the target estimation. It looks like it does not benefit from the noise estimation at the best input node. However, the significance of the results allows us only to conclude that sending both estimations is not worse than sending either of both. Given the relatively simple architecture of the network, it could also be that sending both signals from all nodes represents an overload of data for the DNN. Carefully selecting either z_s or z_n at the input of the DNN might offer a solution to have the best of both worlds, while alleviating the bandwidth requirements.

Hence, depending on the application, if the aim of the speech enhancement challenge is to have the one best signal for the whole microphone array, then sending only z_s is enough. If each node should have its own estimated signal, as discussed in [40], then depending on the node and its input SIR, a decision has to be taken whether the target or the noise estimation is of greater relevance. Sending both could is an interesting option but it means sending twice more data.

TABLE IV

DIFFERENCE OF PERFORMANCE BETWEEN THE FIRST AND SECOND
FILTERING STEPS AT THE BEST INPUT NODE AND BEST OUTPUT NODE.

(dB)	$SIR_{ m cnv}$	$\Delta SIR_{ m cnv}$	$SAR_{ m cnv}$	$SAR_{ m dry}$
S1 _{bi}	17.9 ± 0.4	15.3 ± 0.4	7.4 ± 0.2	7.6 ± 0.2
S1 _{bo}	19.4 ± 0.4	17.6 ± 0.3	7.6 ± 0.1	8.0 ± 0.2
S2 _{bi}	20.5 ± 0.7	17.9 ± 0.5	6.4 ± 0.2	7.4 ± 0.3
S2 _{bo}	23.9 ± 0.5	23.0 ± 0.5	6.6 ± 0.2	8.3 ± 0.2

Lastly, it is worth noting that the nodes with the best output signal are not always the nodes with the best input signal. The performance of the two filtering steps described in Figure 1 at the best input nodes and at the best output nodes is given in Table IV. The first (resp. second) filtering step is mentioned as S1 (resp. S2) and the best input node (resp. best output node) is indicated with the subscript bi (resp. bo). Even at the first filtering step, where the spatial information is not yet shared, the best input nodes are not always the best output nodes, but the difference of performance between the two types of nodes is quite low. The best output nodes benefit more from the second filtering step than the best input nodes. This is because the performance at the second filtering step (where the multi-node DNNs are used) depends a lot on the compressed signals, which are in general very well estimated by the best input nodes. These compressed signals are received by the other nodes which can benefit from their accuracy and estimate the best output signal. Interestingly, the input SIR_{cnv} of the best output nodes of the second filtering step (equal to 1 dB) is lower than the input SIR_{cnv} of the best output nodes of the first filtering step (equal to 1.8 dB). It means that some nodes with a lower input SIR_{cnv} become the nodes with the best overall performance thanks to the information shared across the microphone array. This phenomenon highlights the cooperation among nodes in the proposed algorithm.

VIII. CONCLUSION

We introduced and extended a DNN-based distributed multichannel speech enhancement methodology which operates in spatially unconstrained microphone arrays. It was evaluated on a large variety of real-life scenarios which proved the efficiency of this solution. It was also shown that this solution is robust to mismatches between the training and test conditions of the DNN. We showed that the nodes with the lowest input SIR benefit the most from the cooperation across the microphone array and we gave insights on the potential benefit of sending the noise estimation rather than the target estimation. To definitely validate the efficiency of this solution, an evaluation on real data remains necessary. Another interesting direction of research would be to better select the signals that are needed, either before or after sending them as compressed signals, e.g. with attention mechanisms.

ACKNOWLEDGMENT

This work was made with the support of the French National Research Agency, in the framework of the project DiSCogs (ANR-17-CE23-0026-01). Experiments presented in this paper were partially out using the Grid5000 testbed, supported

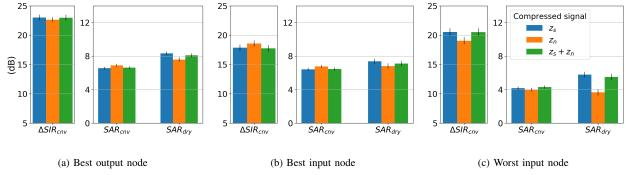


Fig. 11. Speech enhancement performance on the three spatial configurations of multi-node DNNs trained with different compressed signals.

by a scientific interest group hosted by Inria and including CNRS, RENATER and several Universities as well as other organizations (see https://www.grid5000).

REFERENCES

- [1] B. D. Van Veen and K. M. Buckley, "Beamforming: A versatile approach to spatial filtering," *IEEE ASSP magazine*, vol. 5, no. 2, pp. 4–24, 1988.
- [2] J. Capon, "High-resolution frequency-wavenumber spectrum analysis," Proceedings of the IEEE, vol. 57, no. 8, pp. 1408–1418, 1969.
- [3] O. L. Frost, "An algorithm for linearly constrained adaptive array processing," *Proceedings of the IEEE*, vol. 60, no. 8, pp. 926–935, 1972.
- [4] Optimum Waveform Estimation. John Wiley and Sons, Ltd, 2002, ch. 6, pp. 428–709.
- [5] S. Doclo and M. Moonen, "GSVD-based optimal filtering for single and multimicrophone speech enhancement," *IEEE Transactions on Signal Processing*, vol. 50, no. 9, pp. 2230–2244, 2002.
- [6] S. Doclo, A. Spriet, J. Wouters, and M. Moonen, "Frequency-domain criterion for the speech distortion weighted multichannel Wiener filter for robust noise reduction," *Speech Communication*, vol. 49, no. 7-8, pp. 636–656, 2007.
- [7] S. Gannot, E. Vincent, S. Markovich-Golan, and A. Ozerov, "A consolidated perspective on multimicrophone speech enhancement and source separation," *IEEE/ACM Transactions on Audio, Speech, and Language Processing*, vol. 25, no. 4, pp. 692–730, 2017.
- [8] O. Roy and M. Vetterli, "Rate-constrained collaborative noise reduction for wireless hearing aids," *IEEE Transactions on Signal Processing*, vol. 57, no. 2, pp. 645–657, Feb 2009.
- [9] J. Zhang, R. Heusdens, and R. C. Hendriks, "Rate-distributed spatial filtering based noise reduction in wireless acoustic sensor networks," *IEEE/ACM Transactions on Audio, Speech, and Language Processing*, vol. 26, no. 11, pp. 2015–2026, Nov 2018.
- [10] A. Bertrand and M. Moonen, "Efficient sensor subset selection and link failure response for linear MMSE signal estimation in wireless sensor networks," in 18th European Signal Processing Conference, Aug 2010, pp. 1092–1096.
- [11] Y. Zeng and R. C. Hendriks, "Distributed delay and sum beamformer for speech enhancement via randomized gossip," *IEEE/ACM Transactions* on Audio, Speech, and Language Processing, vol. 22, no. 1, pp. 260– 273, 2013.
- [12] M. Zheng, M. Goldenbaum, S. Stanczak, and H. Yu, "Fast average consensus in clustered wireless sensor networks by superposition gossiping," *IEEE Wireless Communications and Networking Conference, WCNC*, pp. 1982–1987, 04 2012.
- [13] G. Zhang and R. Heusdens, "Distributed optimization using the primaldual method of multipliers," *IEEE Transactions on Signal and Infor*mation Processing over Networks, vol. 4, no. 1, pp. 173–187, March 2018.
- [14] A. I. Koutrouvelis, T. W. Sherson, R. Heusdens, and R. C. Hendriks, "A low-cost robust distributed linearly constrained beamformer for wireless acoustic sensor networks with arbitrary topology," *IEEE/ACM Transactions on Audio, Speech, and Language Processing*, vol. 26, no. 8, pp. 1434–1448, Aug 2018.
- [15] A. Bertrand and M. Moonen, "Distributed adaptive node-specific signal estimation in fully connected sensor networks — Part I: Sequential node updating," pp. 5277–5291, Oct 2010.

- [16] J. Heymann, L. Drude, and R. Haeb-Umbach, "Neural network based spectral mask estimation for acoustic beamforming," in *IEEE International Conference on Acoustics, Speech and Signal Processing* (ICASSP), vol. 2016-May, 2016, pp. 196–200.
- [17] Z.-Q. Wang and D. Wang, "Mask weighted STFT ratios for relative transfer function estimation and its application to robust ASR," in *IEEE International Conference on Acoustics, Speech and Signal Processing* (ICASSP). IEEE, 2018, pp. 5619–5623.
- [18] H. Erdogan, J. R. Hershey, S. Watanabe, M. I. Mandel, and J. Le Roux, "Improved MVDR beamforming using single-channel mask prediction networks." in *Interspeech*, 2016, pp. 1981–1985.
- [19] Y. Jiang, D. Wang, R. Liu, and Z. Feng, "Binaural classification for reverberant speech segregation using deep neural networks," *IEEE/ACM Transactions on Audio, Speech and Language Processing*, vol. 22, no. 12, pp. 2112–2121, 2014.
- [20] L. Perotin, R. Serizel, E. Vincent, and A. Guérin, "Multichannel speech separation with recurrent neural networks from high-order ambisonics recordings," in *IEEE International Conference on Acoustics, Speech and Signal Processing (ICASSP)*, 2018, pp. 36–40.
- [21] T. Yoshioka, H. Erdogan, Z. Chen, and F. Alleva, "Multi-microphone neural speech separation for far-field multi-talker speech recognition," in *IEEE International Conference on Acoustics, Speech and Signal Processing (ICASSP)*, 2018, pp. 5739–5743.
- [22] S. Chakrabarty and E. A. P. Habets, "Time-Frequency Masking Based Online Multi-Channel Speech Enhancement With Convolutional Recurrent Neural Networks," *IEEE Journal of Selected Topics in Signal Processing*, vol. 13, no. 4, pp. 1–1, 2019.
- [23] T. N. Sainath, R. J. Weiss, K. W. Wilson, B. Li, A. Narayanan, E. Variani, M. Bacchiani, I. Shafran, A. Senior, K. Chin, A. Misra, and C. Kim, "Multichannel signal processing with deep neural networks for automatic speech recognition," *IEEE/ACM Transactions on Audio*, *Speech, and Language Processing*, vol. 25, no. 5, pp. 965–979, May 2017.
- [24] E. Ceolini and S. Liu, "Combining deep neural networks and beamforming for real-time multi-channel speech enhancement using a wireless acoustic sensor network," in *IEEE 29th International Workshop on Machine Learning for Signal Processing (MLSP)*, Oct 2019, pp. 1–6.
- [25] N. Furnon, R. Serizel, I. Illina, and S. Essid, "DNN-based distributed multichannel mask estimation for speech enhancement in microphone arrays," in *IEEE International Conference on Acoustics, Speech and Signal Processing (ICASSP)*, 2020, pp. 4672–4676.
- [26] L. Pfeifenberger, M. Zöhrer, and F. Pernkopf, "DNN-based speech mask estimation for eigenvector beamforming," in *IEEE International Conference on Acoustics, Speech and Signal Processing (ICASSP)*, 2017, pp. 66–70.
- [27] R. Serizel, M. Moonen, B. Van Dijk, and J. Wouters, "Low-rank Approximation Based Multichannel Wiener Filter Algorithms for Noise Reduction with Application in Cochlear Implants," *IEEE/ACM Trans*actions on Audio, Speech, and Language Processing, vol. 22, no. 4, pp. 785–799, 2014.
- [28] A. Hassani, A. Bertrand, and M. Moonen, "GEVD-based low-rank approximation for distributed adaptive node-specific signal estimation in wireless sensor networks," *IEEE Transactions on Signal Processing*, vol. 64, no. 10, pp. 2557–2572, 2015.
- [29] M. Weintraub, "A theory and computational model of auditory monaural sound separation (stream, speech enhancement, selective attention, pitch

- perception, noise cancellation)," Ph.D. dissertation, Stanford, CA, USA, 1985
- [30] Z. Jin and D. Wang, "A supervised learning approach to monaural segregation of reverberant speech," *IEEE Transactions on Audio, Speech,* and Language Processing, vol. 17, no. 4, pp. 625–638, 2009.
- [31] R. Li, X. Sun, T. Li, and F. Zhao, "A multi-objective learning speech enhancement algorithm based on IRM post-processing with joint estimation of SCNN and TCNN," *Digital Signal Processing*, p. 102731, 2020.
- [32] R. Gu, S. Zhang, L. Chen, Y. Xu, M. Yu, D. Su, Y. Zou, and D. Yu, "Enhancing end-to-end multi-channel speech separation via spatial feature learning," in *IEEE International Conference on Acoustics, Speech and Signal Processing (ICASSP)*, 2020, pp. 7319–7323.
- [33] M. Kolbæk, Z.-H. Tan, and J. Jensen, "Speech intelligibility potential of general and specialized deep neural network based speech enhancement systems," *IEEE/ACM Transactions on Audio, Speech, and Language Processing*, vol. 25, no. 1, pp. 153–167, 2016.
- [34] R. Scheibler, E. Bezzam, and I. Dokmanic, "Pyroomacoustics: A python package for audio room simulation and array processing algorithms," *IEEE International Conference on Acoustics, Speech and Signal Pro*cessing (ICASSP), Apr 2018.
- [35] V. Panayotov, G. Chen, D. Povey, and S. Khudanpur, "Librispeech: an ASR corpus based on public domain audio books," *IEEE International Conference on Acoustics, Speech and Signal Processing (ICASSP)*, pp. 5206–5210, 2015.
- [36] F. Font, G. Roma, and X. Serra, "Freesound technical demo," ACM International Conference on Multimedia (MM'13), pp. 411–412, 2013.
- [37] G. Hinton, N. Srivastava, and K. Swersky, "COURSERA: Neural networks for machine learning – lecture 6a," 2012. [Online]. Available: http://www.cs.toronto.edu/~tijmen/csc321/slides/lecture_slides_lec6.pdf
- [38] J. Le Roux, S. Wisdom, H. Erdogan, and J. R. Hershey, "SDR half-baked or well done?" in *IEEE International Conference on Acoustics*, Speech and Signal Processing (ICASSP). IEEE, 2019, pp. 626–630.
- [39] L. Drude, J. Heitkaemper, C. Boeddeker, and R. Haeb-Umbach, "SMS-WSJ: Database, performance measures, and baseline recipe for multi-channel source separation and recognition," arXiv preprint arXiv:1910.13934, 2019.
- [40] S. Markovich-Golan, A. Bertrand, M. Moonen, and S. Gannot, "Optimal distributed minimum-variance beamforming approaches for speech enhancement in wireless acoustic sensor networks," *Signal Processing*, vol. 107, pp. 4–20, 2015.
- [41] A. Bertrand and M. Moonen, "Topology-independent distributed adaptive node-specific signal estimation in wireless sensor networks," *IEEE Transactions on Signal and Information Processing over Networks*, vol. 3, no. 1, pp. 130–144, 2017.