SNEWS 2.0: A Next-Generation SuperNova Early Warning System for Multi-messenger Astronomy

S. Al Kharusi¹, S. Y. BenZvi², J. S. Bobowski³, W. Bonivento⁴,

V. Brdar^{5,6,7}, T. Brunner^{1,8}, E. Caden⁹, M. Clark¹⁰,

A. Coleiro¹¹, M. Colomer-Molla^{11,12}, J. I. Crespo-Anadón¹³,

A. Depoian¹⁰, D. Dornic¹⁴, V. Fischer¹⁵, D. Franco¹¹,

W. Fulgione¹⁶, A. Gallo Rosso¹⁷, M. Geske¹⁸, S. Griswold²,

M. Gromov^{19,20}, D. Haggard¹, A. Habig²¹, O. Halim²²,

A. Higuera²³, R. Hill¹⁷, S. Horiuchi²⁴, K. Ishidoshiro²⁵,

C. Kato²⁶, E. Katsavounidis²⁷, D. Khaitan², J. P. Kneller²⁸,

A. Kopec¹⁰, V. Kulikovskiy²⁹, M. Lai^{30,31}, M. Lamoureux³²,

R. F. Lang¹⁰, H. L. Li³³, M. Lincetto¹⁴, C. Lunardini³⁴,

J. Migenda³⁵, D. Milisavljevic¹⁰, M. E. McCarthy²,

E. O'Connor³⁶, E. O'Sullivan³⁷, G. Pagliaroli³⁸, D. Patel³⁹,

R. Peres⁴⁰, B. W. Pointon^{41,8}, J. Qin¹⁰, N. Raj⁸, A. Renshaw⁴²,

A. Roeth⁴³, J. Rumleskie¹⁷, K. Scholberg⁴³, A. Sheshukov²⁰,

T. Sonley⁹, M. Strait⁴⁴, V. Takhistov⁴⁵, I. Tamborra⁴⁶,

J. Tseng⁴⁷, C.D. Tunnell²³, J. Vasel⁴⁸, C. F. Vigorito⁴⁹,

B. Viren⁵⁰, C. J. Virtue¹⁷, J. S. Wang⁴⁷, L. J. Wen³³,

L. Winslow²⁷, F. L. H. Wolfs², X. J. Xu⁷ and Y. Xu²³

¹ Department of Physics, McGill University, Montréal, QC H3A 2T8, Canada

 2 Department of Physics and Astronomy, University of Rochester, Rochester, NY 14627, USA

³ Physics, University of British Columbia, Kelowna, BC V1V 1V7, Canada

⁴ INFN sezione di Cagliari Istituto Nazionale, Complesso Universitario di Monserrato

- S.P. per Sestu Km 0.700, I-09042 Monserrato (Cagliari), Italy

⁵ Fermi National Accelerator Laboratory, Batavia, IL, 60510, USA

⁶ Northwestern University, Department of Physics & Astronomy, 2145 Sheridan Road, Evanston, IL 60208, USA

 7 Max-Planck-Institut für Kernphysik, Postfach 103980, D-69029 Heidelberg, Germany

 8 TRIUMF, Vancouver, BC V6T 2A3, Canada

 9 SNOLAB, Creighton Mine #9, 1039 Regional Road 24, Sudbury ON P3Y 1N2, Canada

 10 Department of Physics and Astronomy, Purdue University, West Lafayette, IN 47907, USA

 11 Université de Paris, CNRS, Astro
Particule et Cosmologie, F-75013, Paris, France 12 Instituto de F
ísica Corpuscular (CSIC - Universitat de València) c/ Catedrático José Beltrán, 2
 E-46980 Paterna, Valencia, Spain

¹³ Department of Physics, Columbia University, New York, NY 10027, USA

¹⁴ Aix Marseille Univ, CNRS/IN2P3, CPPM, Marseille, France

¹⁵ Department of Physics, University of California at Davis, Davis, CA 95616, U.S.A.

 16 OATo Torino & INFN sezione dei Laboratori Nazionali del Gran Sasso (LNGS), Assergi, Italy

 17 Department of Physics, Laurentian University, Sudbury ON P3E 2C6, Canada

 18 Department of Physics, Gonzaga University, Spokane, WA 99258, USA

¹⁹ Lomonosov Moscow State University Skobeltsyn Institute of Nuclear Physics, 119234 Moscow, Russia

 20 Joint Institute for Nuclear Research, 141980 Dubna, Russia

 21 Department of Physics and Astronomy, University of Minnesota Duluth, Duluth, MN, 55812, USA

 22 Dipartimento di Fisica, Universit'a di Trieste, & INFN sezione di Trieste, I-34127 Trieste, Italy

²³ Departments of Physics, Astronomy, and Computer Science, Rice University, 6100 Main St, Houston, TX, 77005, USA

 24 Center for Neutrino Physics, Department of Physics, Virginia Tech, Blacksburg, VA 24061, USA

 25 Research Centre for Neutrino Science, Tohoku University, Sendai 980-8578, Japan

 26 Department of Aerospace Engineering, Tohoku University, Sendai 980-8579, Japan

 $^{\rm 27}$ Massachusetts Institute of Technology, Cambridge, MA 02139, USA

 28 Department of Physics, NC State University, Raleigh, NC 27695, USA

 29 INFN Sezione di Genova, Via Dodecaneso 33, Genova, 16146 Italy

³⁰ Department of Physics, Cagliari University, Cagliari, CA 09127, Italy

³¹ Istituto Nazionale di Fisica Nucleare INFN, Italy

 32 INFN Sezione di Padova & Università di Padova, Dipartimento di Fisica, Padova, Italy

³³ Institute of High Energy Physics, Chinese Academy of Sciences, Beijing 100049, China

³⁴ Department of Physics, Arizona State University, Tempe, AZ 85287-1504, USA

 35 Department of Physics, King's College London, London WC2R 2LS, United Kingdom

³⁶ Department of Astronomy and The Oskar Klein Centre, Stockholm University, AlbaNova, 109 61, Stockholm, Sweden

 37 Deptartment of Physics and Astronomy, Uppsala University, Box 516, S-75120 Uppsala, Sweden

³⁸ Gran Sasso Science Institute (GSSI) & INFN sezione di Laboratori Nazionali del Gran Sasso (LNGS), Assergi, Italy

 39 Department of Physics, University of Regina, Regina, SK S4S 0A2, Canada

 40 Physik-Institut, Universität Zürich, Zürich, Switzerland

⁴¹ Department of Physics, British Columbia Institute of Technology, Burnaby, BC, V5G 3H2, Canada

⁴² Department of Physics, University of Houston, Houston, TX 77204, USA

⁴³ Department of Physics, Duke University, Durham, NC 27708, USA

⁴⁴ School of Physics and Astronomy, University of Minnesota Twin Cities, Minneapolis, Minnesota 55455, USA

⁴⁵ Department of Physics, University of California Los Angeles, Los Angeles, U.S.A.

⁴⁶ Niels Bohr International Academy and DARK, Niels Bohr Institute, Blegdamsvej 17, 2100 Copenhagen, Denmark

⁴⁷ Oxford University, Denys Wilkinson Building, Keble Road, Oxford OX1 3RH, UK

⁴⁸ Department of Physics, Indiana University, Bloomington, IN 47405, USA

SNEWS 2.0: A Next-Generation SuperNova Early Warning System for Multi-messenger Astronomy3

⁴⁹ Department of Physics, University of Torino & INFN, via Pietro Giuria 1, 10125 Torino, Italy

⁵⁰ Physics Department, Brookhaven National Laboratory, Upton, NY 11973, USA

SNEWS 2.0: A Next-Generation SuperNova Early Warning System for Multi-messenger Astronomy4

Abstract. The next core-collapse supernova in the Milky Way or its satellites will represent a once-in-a-generation opportunity to obtain detailed information about the explosion of a star and provide significant scientific insight for a variety of fields because of the extreme conditions found within. Supernovae in our galaxy are not only rare on a human timescale but also happen at unscheduled times, so it is crucial to be ready and use all available instruments to capture all possible information from the event. The first indication of a potential stellar explosion will be the arrival of a bright burst of neutrinos. Its observation by multiple detectors worldwide can provide an early warning for the subsequent electromagnetic fireworks, as well as signal to other detectors with significant backgrounds so they can store their recent data. The Supernova Early Warning System (SNEWS) has been operating as a simple coincidence between neutrino experiments in automated mode since 2005. In the current era of multi-messenger astronomy there are new opportunities for SNEWS to optimize sensitivity to science from the next Galactic supernova beyond the simple early alert. This document is the product of a workshop in June 2019 towards design of SNEWS 2.0, an upgraded SNEWS with enhanced capabilities exploiting the unique advantages of prompt neutrino detection to maximize the science gained from such a valuable event.

Submitted to: New J. Phys.

Contents

1	Intr	oduction	7
	1.1	Current Configuration (SNEWS 1.0)	8
	1.2		9
	1.3	Lowering the Threshold	10
2	Stel	lar Core Collapse Signals	11
	2.1	Neutrinos from Core Collapse Supernovae	12
	2.2	Gravitational Wave Signals from Core Collapse	13
	2.3	Electromagnetic Signals	14
	2.4	Other Transients	14
		2.4.1 Type Ia Supernovae	14
		2.4.2 Pair Instability Supernovae	15
		2.4.3 Compact Object Mergers	15
3	Poi	nting to the Supernova with Neutrinos	16
	3.1	Anisotropic Interactions	17
		3.1.1 Water Cherenkov	17
		3.1.2 Liquid Argon	19
		3.1.3 Liquid Scintillator	19
	3.2	Triangulation	20
4	\mathbf{Pre}	supernova Neutrinos	2 4
5	The	SNEWS Alert and Followup	26
	5.1	Real-Time Algorithmics	27
			41
	5.2	Multimessenger Follow-Up	27
	$5.2 \\ 5.3$	Multimessenger Follow-Up	
			27
	5.3	Alert Broadcasting and Optimized Observing Strategies	27 29
	$5.3 \\ 5.4$	Alert Broadcasting and Optimized Observing Strategies	27 29 30
6	$5.3 \\ 5.4 \\ 5.5 \\ 5.6$	Alert Broadcasting and Optimized Observing Strategies	27 29 30 31
6	$5.3 \\ 5.4 \\ 5.5 \\ 5.6$	Alert Broadcasting and Optimized Observing Strategies	27 29 30 31 33
6	5.3 5.4 5.5 5.6 Sup	Alert Broadcasting and Optimized Observing Strategies	27 29 30 31 33 34
6	5.3 5.4 5.5 5.6 Sup	Alert Broadcasting and Optimized Observing Strategies	27 29 30 31 33 34 34
6	5.3 5.4 5.5 5.6 Sup	Alert Broadcasting and Optimized Observing Strategies	27 29 30 31 33 34 34
6	5.3 5.4 5.5 5.6 Sup	Alert Broadcasting and Optimized Observing Strategies	27 29 30 31 33 34 34 34 35
6	5.3 5.4 5.5 5.6 Sup	Alert Broadcasting and Optimized Observing Strategies	27 29 30 31 33 34 34 34 35 36
6	5.3 5.4 5.5 5.6 Sup 6.1	Alert Broadcasting and Optimized Observing Strategies	27 29 30 31 33 34 34 34 35 36 37
6	5.3 5.4 5.5 5.6 Sup 6.1	Alert Broadcasting and Optimized Observing Strategies	27 29 30 31 33 34 34 34 35 36 37 38

		6.2.4 KamLAND	40
		6.2.5 JUNO	41
		$6.2.6 SNO+ \ldots \ldots$	42
		6.2.7 NOvA	43
	6.3	Lead-Based Detectors	44
		6.3.1 HALO	44
		6.3.2 Future Lead-Based Detectors	45
	6.4	Liquid Noble Dark Matter Detectors	45
		6.4.1 Global Argon Dark Matter Collaboration	46
		6.4.2 Xenon	46
	6.5	Liquid Argon Time Projection Chamber Neutrino Detectors	47
		6.5.1 DUNE	47
	6.6	Detection in Other Low-background Detectors	48
		6.6.1 The nEXO Experiment	48
	6.7	Detection Estimates	49
7	Ama	ateur Astronomer Engagement	49
	7.1	Thrusts of Amateur Astronomer Engagement	50
	7.2	Assessing Observational Readiness	51
8	Sum	mary	52
9	Ack	nowledgements	52

1. Introduction

The explosion of a star within the Milky Way Galaxy will provide us with a front row seat of physics under conditions that could never be produced in a terrestrial experiment. While the remnants of the explosion will be observable for many thousands of years, the information about what occurred in the core of the star to cause the explosion will be most easily found in the first tens of seconds. It is therefore imperative that we be able to detect the supernova as soon as it begins — if not sooner.

The familiar blast of light visible across the universe is not really when a supernova begins: that electromagnetic radiation starts when the shockwave from the stellar core's collapse reaches the surface and breaks out. Neutrinos are produced at the start of the core collapse process, and escape a supernova explosion well before the photon emission is visible and thus provide the earliest opportunity to anticipate the imminent appearance of a galactic supernova in time to alert observatories. The Supernova Early Warning System (SNEWS) is an open, public alert system that has provided the capability for such an early warning since 2005 by combining the detection capabilities of a variety of neutrino detectors worldwide (Antonioli et al., 2004). If several detectors report a potential supernova within a small time window, SNEWS will issue an alert to its subscribers which include astronomical observatories, neutrino detectors, and amateur astronomers and citizen scientists. SNEWS is one of the few successful examples of cyberinfrastructure spanning major neutrino experiments.

Since the SNEWS network was first established over a decade ago, the particle astrophysics landscape has evolved considerably. The detection of gravitational waves by LIGO/Virgo along with electromagnetic observations of a neutron star merger (Abbott et al., 2017a), and the subsequent possible observation of neutrinos from an active blazar by IceCube (Aartsen et al., 2018) have ushered in a new era of multi-messenger astrophysics. At the same time, neutrino detector technologies and data analysis techniques have progressed in recent years, and the ability of detectors to detect and analyze neutrinos from galactic supernovae in real time has improved substantially.

In its current form, SNEWS is designed to send a prompt alert based on a simple coincidence, but its functionality can be extended to take advantage of these recent advances. The overarching aim is to enhance the overall science obtained from the next galactic core-collapse supernova (CCSN). These are expected to occur rarely enough $(1.63 \pm 0.46/\text{century})$ in the Milky Way (Rozwadowska et al., 2021)) that we need to extract all the information possible from the next such CCSN to happen. Specifically, the goals of SNEWS 2.0 are to:

- reduce the threshold for generating alerts in order to gain sensitivity;
- reduce alert latency;
- combine pointing information from individual experiments and enhance it via timing triangulation;
- implement a pre-supernova alert based on the rising neutrino flux which precedes

core-collapse;

- develop a follow-up observing strategy to prepare the astronomical community for the next galactic supernova; and
- engage amateur astronomer and citizen science communities through alert dissemination and outreach.

In this paper, we describe enhancements to SNEWS to exploit new opportunities in the era of multi-messenger astrophysics as a means of realizing these goals. Section 1 introduces the existing network and the overall plan. Section 2 provides background on the types of transient events that are of interest to SNEWS and the characteristics of their signals at Earth. Section 3 describes how pointing information can be extracted from a neutrino signal via anisotropic interactions and signal triangulation between multiple detectors. Section 4 explores the possibility of producing an earlier warning by measuring the pre-supernova neutrino flux from stars during silicon burning, which directly precedes core-collapse. Section 5 is a review of the SNEWS design, how SNEWS 2.0 alerts will be disseminated, and how follow-up observations can be incorporated, while Section 6 describes the experiments involved. Finally, Section 7 discusses public outreach, including how SNEWS 2.0 will interface with amateur astronomers and citizen scientists.

1.1. Current Configuration (SNEWS 1.0)

The SNEWS 1.0 system was designed to give a supernova neutrino alert that was

- **Prompt**, providing an alert within minutes and followup within hours;
- **Positive**, with less than one false alarm per century; and
- **Pointing**, providing a sky location if and when possible by passing along experiments' estimates.

The design was primarily driven by the Positive requirement. Only extremely high quality coincidences could automatically trigger an alert. All other coincidences would require human intervention before an alert could be triggered.

SNEWS (https://snews.bnl.gov) currently involves an international collaboration of supernova neutrino detectors: Super-Kamiokande, LVD, IceCube, Borexino, KamLAND, HALO, and Daya Bay (with NOvA, KM3NET, and Baksan testing their connections to join soon). SNEWS has been operational since 1998 and has been running in a fully-automated mode since 2005 with near-100% up-time. The main idea of SNEWS is to provide *prompt, high-confidence* alerts of nearby CCSN by requiring a burst coincidence between detectors; this allows alarms from individual detectors to go out promptly without needing a human check.

SNEWS operates two "coincidence servers": a primary server at Brookhaven National Laboratory and a backup at the University of Bologna. The participating experiments each run their own online supernova monitors, and run client code provided by SNEWS to send datagrams to the servers if supernova-like bursts are observed. The

minimal information provided in the client datagram is the experiment, time of the first event of the burst, and a burst-quality parameter. Experiments may choose to provide directional and burst size information if it is available promptly. "Gold" alerts, for which input datagrams must satisfy several quality criteria, are sent out automatically by the server to a mailing list if a coincidence within 10s is found. Email alerts are provided first to the other experiments and to "express-line" subscribers (LIGO, ANTARES, and the Gamma-Ray Coordination Network (GCN)(Barthelmy et al., 1995)), and they are also available by direct socket connection (NOvA and XENON1T). "Silver" alerts are sent to the experiments only.

The current SNEWS requirement for accidental-coincidence alerts is that they must occur less than once per century. If individual input alarm rates become too high, or there are other low-quality indicators in the input, coincidence output is demoted to "silver". Single experiments may also send datagrams to SNEWS with sufficiently well-vetted alarms to be propagated automatically as "individual" alerts. Detailed information on coincidence criteria for the configuration of SNEWS can be found in (Antonioli et al., 2004; Scholberg, 2008). A weekly test alert is sent via GCN every Tuesday at noon Eastern.

1.2. SNEWS 2.0

SNEWS 2.0 will be an upgrade of the SNEWS system for the age of multi-messenger astronomy. In this environment, false alarms are acceptable, low probability events should be reported, and SNEWS will be one of many multi-messenger alert systems. Nevertheless, SNEWS remains unique by combining data from different neutrino observatories, and providing clear summaries of neutrino data for astronomers. This section outlines a number of improvements which will be made using more detectors and different techniques than the original SNEWS.

Recent additions to the suite of potential detectors for the next Galactic supernova are large dark matter detectors. Capitalizing on the recently-discovered coherent elastic neutrino-nucleus scattering (CE ν NS) (Akimov et al., 2017), those detectors rely on the coherent enhancement of the neutrino cross-section for supernova burst detection that can be probed thanks to low (< keV) energy thresholds. Those detectors provide a flavor-insensitive detection channel and thus a total-flux measurement of the total energy going into neutrinos, independent of, for example, uncertainties from neutrino oscillations (Lang et al., 2016; Chakraborty et al., 2014). Furthermore, the combination of CE ν NS and inelastic interaction channels will help to disentangle oscillation effects. Currently, these detectors need improved understanding of backgrounds at the lowest energies that are relevant here (Aprile et al., 2014; Sorensen, 2017; Sorensen and Kamdin, 2018). So far, XENON1T has a dedicated trigger following a SNEWS alert. SNEWS 2.0 aims to go a step further to enable the integration of dark-matter detectors as inputs to SNEWS.

SNEWS 2.0 also intends to develop and provide a true pre-supernova alert—a

pre-core-collapse alert. This is based on the predicted uptick in neutrino production that accompanies the final burning stages of a doomed star (Odrzywolek et al., 2004a; Kato et al., 2017; Patton et al., 2017). This alert has been implemented in KamLAND (Asakura et al., 2016), and provides a 3σ detection 48 hours prior to the explosion of a $25 M_{\odot}$ star at 690 pc. Extending this alert to the network should expand the sensitivity to a larger fraction of the galaxy.

SNEWS 2.0 could also be used to communicate and organize planned shutdowns or downtime in each detector to ensure that the overall supernova detection livetime is not affected, since other participating experiments can cover.

1.3. Lowering the Threshold

One general benefit of combining detectors' data real-time would be the lowering of the effective threshold for observing a signal. An astrophysical neutrino signal would be observable in many detectors at once, but might be not strong enough to be significant in any one detector. Since most detectors are large enough to be sensitive to a CCSN somewhere in our galaxy, the most obvious benefit of being able to see farther against the inverse-square law flux suppression with distance is not as useful as it might seem at first, with the exception of a supernova in the Magellanic clouds, where the distance is substantial and the flux is borderline for most detectors. However, a combination of detector signals allowing for more sensitivity to low flux would enhance the world's ability to notice any unusually low flux events. Four important examples of this are the pre-supernova neutrinos introduced in the previous section (elaborated on in Sec. 4), the neutrinos emitted at the latest times in the burst (Weishi Li et al., 2020), and neutrinos from three other types of potential transient bursts described in Sec. 2.4. As the current range of such detection is only hundreds of parsecs, increasing sensitivity via comparing sub-threshold signals in different experiments will increase the number of progenitors under observation by a factor of distance cubed.

These pre-supernova neutrinos have a lower energy (~ a few MeV) and a much lower flux than core-collapse supernova neutrinos. Being low energy, there are also more potential background events to confuse with a potential signal. In the near future, lowering the energy thresholds and better background rejection are in the plans for both running and planned detectors, expanding the experiments able to do so (currently, only KAMLAND has this capability). For example, delayed coincidence with gadolinium is being implemented Super-Kamiokande, which effectively lowers the energy threshold by the confirmation of inverse- β decay events (Beacom and Vagins, 2004). At liquid-scintillator detectors, the low energy threshold (1.8 MeV) is achieved via good scintillation light production. The detection of keV-neutrinos will be practical via CE ν NS at large dark-matter detectors. A supernova alert with pre-supernova neutrinos has been investigated in several recent works (Kato et al., 2017; Asakura et al., 2016; Raj et al., 2020; Simpson et al., 2019; Li et al., 2020).

In addition to the developments in individual neutrino detectors, their combination

via SNEWS 2.0 reduces the uncertainty of the supernova alert and effectively lowers the threshold for the alert issue. Because the energy of pre-supernova neutrinos increases as the pre-supernova stellar core evolves, an earlier alert is possible by combining different experiments' sub-threshold data to provide plenty of preparation time for the detection of other observables. This earlier alert will maximize the information to be gained from multi-messenger astronomy, yielding information of supernovae from a different perspective. Moreover, pre-supernova neutrinos will be one of the useful tools to prove the theory of stellar evolution (Kato et al., 2015; Yoshida et al., 2016) and long term detection over several stellar evolutionary phases and experiments will improve the results.

2. Stellar Core Collapse Signals

The dominant source of supernova neutrino bursts are Core Collapse SuperNovae (CCSN). These type of supernova occur when a massive (more than $\sim 8-10 \,\mathrm{M_{\odot}}$) star, after successively burning elements from hydrogen to silicon, forms an inert, but growing, iron core. This core soon reaches the effective Chandrasekhar mass and collapses due to the unmatchable strength of gravity. The collapse continues until the density reaches nuclear densities where the equation of state stiffens and the nuclear force is able to stabilize the core against gravity. The formation of the protoneutron star also leads to the formation of a shock wave. It is this shock wave that for successful supernovae will traverse the star over the course of minutes to hours and unbind all but the innermost material. Core-collapse supernovae emit signals in three cosmic messengers—electromagnetic emission, neutrinos, and gravitational waves—and also cosmic rays at later times. Figure 1 shows an example of the expected time sequence for these signals, starting from before (left panel) and after (right panel) core bounce.

While each cosmic messenger is valuable by itself, when analyzed together, they provide a comprehensive understanding that is impossible to achieve from any single one of them alone. Multi-messenger astrophysics had two foundational discoveries in 2017: a binary neutron star merger that produced gravitational waves and electromagnetic radiation (Abbott et al., 2017a), and the coincident detection of high-energy neutrinos and electromagnetic emission from a blazar (Aartsen et al., 2018). We expect multi-messenger observations of the next Galactic core-collapse supernova offer similar synthesis opportunities. Coordinating timely follow-up observations that enable a true multi-messenger analysis demands rapid identification and characterization of the neutrino signal, along with prompt broadcasting to ensure that transient emission only detectable on short time scales is recorded. Enabling this coordination is the SNEWS2.0 raison-d'être.

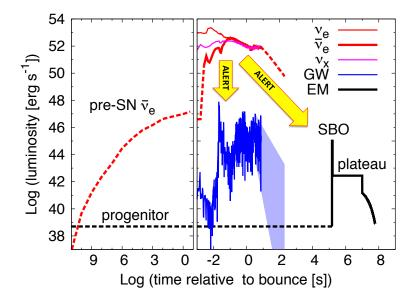


Figure 1. Time sequence for multi-messenger signals pre- (left panel) and post-(right panel) core collapse of a non-rotating $17 \,\mathrm{M}_{\odot}$ progenitor star. Neutrinos (ν_e , $\bar{\nu}_e$, and ν_x are shown by red, thick red, and magenta lines, respectively, where ν_x represents heavy-lepton neutrinos: ν_{μ} , ν_{τ} , $\bar{\nu}_{\mu}$, and $\bar{\nu}_{\tau}$), gravitational waves (blue line), and electromagnetic signals (black line) are shown. Solid lines are predictions from a hydro-dynamical simulation with axis-symmetric radiation, while dashed lines are approximate predictions. Neutrino emission prior to collapse arises from the last moments of stellar evolution, but is quickly overtaken during collapse by the neutrino burst. The electromagnetic signal exhibits the shock breakout (SBO), plateau, and decay components. Note that the height of the curves does not reflect the energy output in each messenger; the total energy emitted after the bounce in the form of $\bar{\nu}_e$, photons, and gravitational waves are $\sim 6 \times 10^{52} \,\mathrm{erg}$, $\sim 4 \times 10^{49} \,\mathrm{erg}$, and $\sim 7 \times 10^{46} \,\mathrm{erg}$, respectively. The focus of SNEWS 2.0 is to establish the neutrino burst as an alert for gravitational waves and electromagnetic followup, as shown by arrows. Adapted from (Nakamura et al., 2016).

2.1. Neutrinos from Core Collapse Supernovae

The neutrino emission from a core collapse supernova in our Galaxy cannot be hidden in any way. The neutrinos are not obscured by dust as electromagnetic signals may be, nor would failure of the explosion mean the supernova would evade our detection: a large burst of neutrinos would still be emitted prior the formation of a black hole. Finally, the present detection horizon for neutrinos reaches out beyond the edge of the Milky Way. For all these reasons, neutrinos are a unique messenger to provide a compelling trigger for an alert. Coupled with gravitational waves (whose detection will also be enhanced by the precise timing information provided by neutrinos) and electromagnetic observations, the neutrinos will allow us to piece together a comprehensive picture of the supernova from the moment of core collapse to supernova shock breakout and beyond. Expected features in the neutrino signal will permit us to probe a long list of topics, including: key aspects of the supernova explosion mechanism (*e.g.*, fluid instabilities vs.

core rotation), the nuclear equation of state, the stellar radius and interior structure, explosive nucleosynthesis, the nature of the remnant core (neutron star vs. black hole), as well as answer questions about the fundamental properties of neutrinos, and even test Beyond-Standard-Model physics (Horiuchi and Kneller, 2018). To fully develop these prospects, it is essential the supernova be detected to the latest times possible with good flavor and spectrum information (Weishi Li et al., 2020; Nakazato and Suzuki, 2020). The multi-messenger nature of the supernova signal greatly helps in extracting this information from the neutrinos. For example, it has been shown by (Warren et al., 2020) that the neutrino emission is correlated with the gravitational wave signal which would aid in disentangling the neutrino oscillation effects.

2.2. Gravitational Wave Signals from Core Collapse

Together with neutrinos, gravitational waves provide a unique probe of the core collapse in realtime. The emission of gravitational waves is strongly dependent on the asymmetry of the collapsing core and the nuclear equation of state, opening a view of the collapsing core complementary to neutrinos (Janka, 2017; Kotake, 2013; Morozova et al., 2018). By combining gravitational waves with neutrinos and electromagnetic waves, key aspects of the collapse, from the spin of the collapsed core to the supernova explosion mechanism and black hole formation, become be more robustly probed. At present, even for a conservative prediction of the emitted gravitational wave signal, detectors such as Advanced LIGO, Advanced Virgo, and KAGRA are able to detect CCSN gravitational waves out to a few kpc from the Earth, while future detectors such as the Einstein Telescope can reach the entire Milky Way. The detection horizon of the circular polarization can be significantly larger than the gravitational wave amplitude, and can also help reveal inner dynamics (Hayama et al., 2018).

Several mechanisms can generate gravitational waves during a CCSN, for a recent review see (Abdikamalov et al., 2020) and references therein. The majority of these signals have the common feature of being short and "burst like", *i.e.* impulsive signals lasting less than a second and very difficult to model. These characteristics make detection more challenging. The identification of a temporal window in which to look for the signal significantly increases the detection efficiency. Neutrinos can provide the best temporal trigger for this gravitational wave search; indeed the neutrino signal for a Galactic CCSN allows the time of the core "bounce" to be identified within a window of ~ 10 ms or less (Pagliaroli et al., 2009a; Halzen and Raffelt, 2009). The use of this information improves the background reduction of gravitational wave detectors, with consequent increases of the detection capability (Nakamura et al., 2016). In the case of long-lasting GW emission due to neutron star oscillations (Radice et al., 2019) the identification of the time of the bounce through neutrinos could provide a reference point to start the search.

2.3. Electromagnetic Signals

EM radiation in the first hours to days after core collapse explosion provides critical information about the progenitor star and the overall energy budget and dynamics of the core collapse explosion. A few hours to days after the core collapse, the supernova shock breaks out of the progenitor surface, suddenly releasing the photons behind the shock in a flash bright in UV and X-rays, known as shock breakout (SBO) emission. SBO has been observed on rare occasions in extragalactic systems (Soderberg et al., 2008; Gezari et al., 2010; Bersten et al., 2018). The SBO signal provides important information about the supernova, such as the radius, mass, and structure of the progenitor star, and the kinematic energy associated with the rapidly expanding ejecta. Initial observations of the gamma flux from the first moments of a SN will be also be important to help constrain the terrestrial effects of gamma rays from historical SNe on atmospheric chemistry and climate science (Brakenridge, 2020; Jull et al., 2018). Knowledge of where and when to anticipate the signal will ensure that the peak luminosity and duration of the SBO (strongest at UV and soft X-ray wavelengths) is not lost. Even including SN1987A, the precise time between onset of core collapse and shock break out has never been measured (Arnett et al., 1989; Ensman and Burrows, 1992). Prompt alert and coordinated follow up with SNEWS 2.0 will make this possible.

2.4. Other Transients

While core collapse supernovae are expected to be the dominant type of supernovae in the Milky Way, they are not the only astrophysical sources of neutrino bursts. Bursts are also expected from Type Ia supernovae (SNIae), pair-instability supernovae (PISNe), compact object mergers, and possibly others yet unknown. There are a number of questions, many fundamental, about these other neutrino transients so that a neutrino signal from any one of them would represent as rich an opportunity to advance our knowledge as the signal from a core collapse.

2.4.1. Type Ia Supernovae The progenitor systems of Type Ia supernovae and their associated explosion mechanisms remain debated. The possible progenitors of SNIae — and the observational constraints upon the various scenarios — are discussed extensively in Maoz, Mannucci and Nelemans (Maoz et al., 2014) and Ruiz-Lapuente (Ruiz-Lapuente, 2014). Even if we accept the canonical model of a SNIa as the disruption of a Chandrasekhar mass $(1.4 M_{\odot})$ carbon-oxygen white dwarf, many different scenarios for how the explosion proceeds can be found in the literature (Khokhlov, 1991; Plewa et al., 2004; Bravo and García-Senz, 2006). We refer the reader to Hillebrandt *et al.* (Hillebrandt et al., 2013) for a review.

The neutrino emission from a limited number of SNIa simulations has been computed (Odrzywolek and Plewa, 2011; Wright et al., 2016, 2017). Wright *et al.* considered the most optimistic case (known as the DDT) and a more general case (their GCD case). The number of events they expect in a 374 kt water-Cherenkov detector from a SNIa at a distance of $10 \,\mathrm{kpc}$ is of order 1 for the DDT case and 0.01 for the less optimistic GCD. A SNIa would have to be within a few kpc in order to detect tens of events but the probability the next Galactic supernova is within 5 kpc is only of order 10% according to Adams *et al.* (Adams et al., 2013).

2.4.2. Pair Instability Supernovae Very massive stars can explode as a PISN if they form a carbon-oxygen core in the range of $64 \,\mathrm{M}_{\odot} < M_{\rm CO} < 133 \,\mathrm{M}_{\odot}$ (Heger and Woosley, 2002). The temperatures in these cores are sufficiently high and the electron degeneracy sufficiently low that electron-positron pairs are created. The formation of the pairs softens the equation of state causing a contraction of the core triggering explosive burning of the oxygen (Barkat et al., 1967; Rakavy and Shaviv, 1967; Fraley, 1968). The energy released is enough to unbind the entire star leaving behind no remnant. Some models of PISNe produce very large amounts of ⁵⁶Ni and PISN are candidates for some superluminous supernovae (Smith et al., 2007; Gal-Yam et al., 2009; Cooke et al., 2012; Lunnan et al., 2016).

The long-standing expectation of theorists is that only metal-free stars could remain sufficiently massive to explode as PISN (Heger and Woosley, 2002). However this expectation has been challenged in recent years. (Langer et al., 2007) found PISN can occur in stars with metallicities as large as $Z_{\odot}/3$ while (Georgy et al., 2017) obtained the conditions for a PISN at near solar metallicities if they included surface magnetic fields. Thus, theoretically at least, a PISN in the Milky Way or one of its satellites cannot be ruled out.

The rate of PISNe is uncertain because a) observationally we lack an unambiguous method for discriminating these kind of supernovae from the others and b) theorists have not reached a consensus on which masses at a given metallicity produce these kinds of events. The estimate by Langer *et al.* is for a rate of 10^{-4} yr⁻¹ but that could be larger by an order of magnitude if the recent revisions to the progenitor are correct.

The neutrino signals from two PISN simulations have been computed by (Wright et al., 2017). The two models they considered were a low-mass and high-mass case so that the computed signals spanned the range of possibilities. The flux at Earth from a 'small' PISN at 10 kpc was similar to the most optimistic SNIa case i.e. around 1-2 events, but for a 'large' PISN at the same distance the flux was much larger, between 50–100 events depending upon the equation of state and the neutrino mass ordering.

2.4.3. Compact Object Mergers The neutrino emission from merging neutron stars has been computed by (Rosswog and Liebendörfer, 2003) and the neutrino emission from a black-hole-neutron star merger simulation was computed by (Caballero et al., 2009). In both cases the neutrino emission is similar to that from a core-collapse supernova *i.e.*, the neutrino luminosities and mean energies are within a factor of a a few of those found in core-collapse simulations), and therefore give similar event rates in detectors. However there are differences: in a core-collapse there are more neutrinos than antineutrinos emitted and the duration of the burst is of order 10 s. In a neutron star merger the opposite matter-anti-matter ratio is expected and the signal lasts for 1 second unless the supermassive neutron star can be prevented from forming a black hole. The rate of black-hole - neutron star mergers in not known precisely but the rate of neutron star-neutron star mergers can be better estimated because there exist a number of such systems in the Milky Way. (Abadie et al., 2010) calculate the likely event rate to be 10^{-4} yr⁻¹ while (Kalogera et al., 2004a,b) give the plausible range to be from 10^{-6} yr⁻¹ to 10^{-3} yr⁻¹.

To detect neutrinos from black-hole-neutron star and neutron star-neutron star mergers is challenging. A promising strategy is to search for neutrinos in timecoincidence with detections of mergers in gravitational waves, using a time window of, e.g., 1s after each merger (Kyutoku and Kashiyama, 2018; Lin and Lunardini, 2020). This strategy reduces the backgrounds very effectively so that, in fortunate circumstances, even the detection of a single, time-coincident neutrino can be statistically significant. If alerts from Advanced LIGO (Abadie et al., 2010) (which has a distance of sensitivity to mergers of about $200 \,\mathrm{Mpc}$) were used, a megaton water Cherenkov detector could record about 1 neutrino detection per century (Kyutoku and Kashiyama, 2018). When operating in synergy with third-generation gravitational wave observatories, like the proposed Einstein Telescope (Punturo et al., 2010), and Cosmic Explorer (Abbott et al., 2017b) (sensitivity up to redshift $z \sim 2$), the same detector could identify of up to a few neutrinos from mergers per decade, and start placing constraints on the parameters space already after a decade or so of operation (Lin and Lunardini, 2020).

3. Pointing to the Supernova with Neutrinos

While supernovae are optically highly luminous, a large fraction are anticipated to be heavily attenuated by dust along the line of sight, typically within the disk of the Milky Way. The supernova optical signal as observed at Earth has been estimated adopting a standard intrinsic supernova luminosity distribution, Galactic distribution for supernova occurrence, and a simple model of Galactic dust extinction. According to (Nakamura et al., 2016; Adams et al., 2013), the dominant fraction (some 50%) will be observable with 1–2 meter class telescopes in the optical band. An additional 10% of supernova can be observed by larger 4–8 meter class telescopes, while the faintest 25% will be as faint as 25–26 magnitudes and require dedicated observations by the largest available telescopes (however, dust attenuation uncertainties are large in this regime, being at least a few magnitudes). This is illustrated in the top panel of Figure 2. The fields of view of the relevant telescopes typically do not cover more than several degrees in a single pointing, as shown by the rectangular boxes on the bottom panel of Figure 2. This highlights the quantitative demands for a combined rapid (in time) and accurate (in direction pointing) alert.

In order to be an effective trigger, the neutrino alert needs to be sent faster than the delay between neutrinos and the first electromagnetic signal, and also alert the pointing

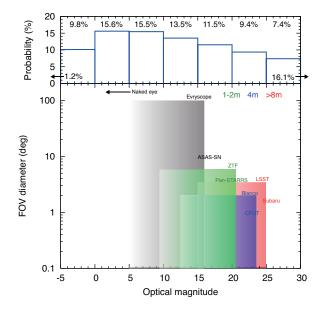


Figure 2. Optical follow-up requirements for the next Galactic supernova. The top panel shows a histogram of the apparent magnitude probability distribution for the shock breakout signal of a Galactic supernova (uncertainties not shown; see text). The bottom panel shows the magnitude sensitivity range and fields of view (FOV) of optical telescopes: ASAS-SN, Blanco, CFHT, Evryscope, LSST, Pan-STARRS, Subaru, and ZTF. When the optical magnitude is brighter than ~ 15 mag, early detection is feasible thanks to the wide FOV of small-aperture telescopes. However, fainter cases are more challenging since there are no > 1 m telescope with a FOV larger than ~ 6° diameter. Therefore, this sets the target accuracy for triangulation by SNEWS 2.0. Note that for the brightest supernovae, telescopes will need high-quality filters for accurate photometry, shown by the fading color. Adapted from (Nakamura et al., 2016).

in the sky to within a few degrees. The SNEWS 2.0 alert will be automated and sent electronically to meet the timing demands (see Section 5). Triangulation-based pointing will be implemented in SNEWS 2.0. Such pointing techniques were originally explored in (Beacom and Vogel, 1999) and further developed by (Mühlbeier et al., 2013; Brdar et al., 2018; Linzer and Scholberg, 2019).

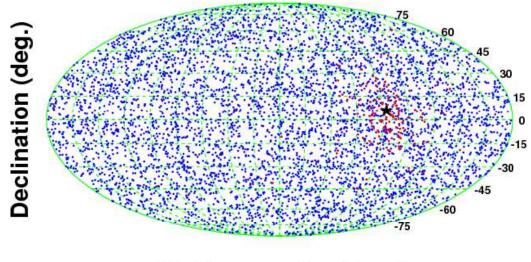
An important consideration is that an alert may be associated with an event that is challenging to observe at EM wavelengths. Possible scenarios include a distant supernova associated with large extinction due to dust and/or formation of a black hole with a weak explosion. In these cases follow up strategies informed by the neutrino alert are needed. For example, in extreme scenarios the Vera Rubin Observatory's field of view and photometric depth are uniquely suited (Walter et al., 2019).

3.1. Anisotropic Interactions

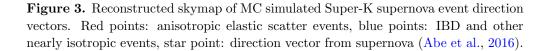
3.1.1. Water Cherenkov Large water Cherenkov detectors (WCDs), such as Super-K and the future Hyper-K, have potentially good supernova pointing capability through the anisotropic neutrino-electron elastic scattering (ES) interaction (Beacom and Vogel,

1999; Tomas et al., 2003). The majority of supernova neutrinos interact in WCDs through inverse beta decay (IBD). In IBD the direction of the outgoing positron is nearly random with respect to the direction of the incoming supernova neutrino. The angular distribution of measured positron directions from a large number of IBD events is necessary to detect (and possibly use) the small anisotropy in the direction of the neutrino flux.

Fortunately, a few percent of the interactions are due to elastic scatter of the supernova neutrinos from electrons. The outgoing electrons are preferentially forward-scattered and the reconstructed direction of the scattered electron is correlated to the direction of the incoming neutrino. The angular distribution of measured electron directions from ES shows a strong correlation with the direction of the neutrino flux. The magnitude of the anisotropy varies with neutrino energy and flavor. However, since the ES cross sections are small, a large detector mass is required to measure enough ES interactions for direction finding. At present WCDs cannot accurately differentiate between IBD and ES interactions, although adding increasing amounts of Gadolinium to Super-K will improve this. Thus, the high ratio of IBD to ES interactions reduces the signal-to-noise ratio of the direction signal, as shown in Figure 3.



Right ascension (deg.)



In a large WCD the direction of the neutrino flux (and therefore the supernova

direction) may be found by analyzing the energies and direction vectors of the electrons/positrons, reconstructed from the Cherenkov ring for each event. For example, the current Super-K real-time supernova burst monitor performs SN direction finding using a maximum likelihood method (Abe et al., 2016). The direction and energy of each event is used to calculate the likelihood of a given supernova direction and event reaction channel based on a probability density function (PDF) determined from supernova neutrino flux models and Super-K MC simulations. The supernova direction angles, and other parameters, are varied until the total likelihood is maximized. The pointing accuracy for a supernova at 10 kpc is estimated using a modern supernova model to be 4.3–5.9° (68.2% C.L.) covering all combinations of neutrino oscillations and mass orderings. This will improve to 3.3–4.1° for the fully doped SK-Gd.

The accuracy of supernova direction finding based on the anisotropy of ES events depends on the number of events. This varies with detector volume, supernova distance, neutrino oscillations and supernova mass and neutrino emission mechanisms. The coming Mtonne-scale water Cherenkov detectors, such as Hyper-Kamiokande, will also have improved direction finding due to increased statistics in the ES channel. The pointing accuracy for Hyper-K is expected to be $1-1.3^{\circ}$ (Abe et al., 2018).

The introduction of small amounts of gadolinium into the water volume of WCDs will allow accurate tagging of individual IBD events. Thus, direction finding routines could de-weight or exclude the IBD events, potentially increasing the speed and pointing accuracy. Super-K will be implementing such an upgrade in the near future.

3.1.2. Liquid Argon Liquid argon time projection chambers (LArTPC) detectors have the ability to do fine-grained tracking of the final-state particles, and, like water Cherenkov detectors, can exploit the intrinsic directionality of anisotropic interactions in the detector. Ability to tag different interaction channels also helps. Elastic scattering interactions on electrons with well-known energy dependence can be used, as well as the charged-current ν_e absorption interactions on ⁴⁰Ar. The latter have a relatively weak anisotropy but large statistics.

Unlike water Cherenkov signals, the tracked electrons have a head-tail ambiguity that results in about half of them with a fake reconstructed backwards direction. This ambiguity can be resolved statistically using sophisticated reconstruction techniques. Improvement by using the directionality of bremsstrahlung gammas, which are emitted preferentially in the electron travel direction, has been demonstrated in DUNE. Using a likelihood technique with the ensemble of electron scattering and ν_e CC events, DUNE has demonstrated about 5° pointing for a 10 kpc supernova signal (Abi et al., 2020a).

3.1.3. Liquid Scintillator Liquid scintillator and water Cherenkov detectors alike are mostly sensitive to IBD interactions – the major difference between the two being that such interactions are considered a background for supernova pointing in the latter while they are considered a signal in the former. Indeed, while considered isotropic at first order, the positron and neutron emitted after an IBD interaction both possess a slight energy-dependent anisotropy (Strumia and Vissani, 2003). At the energies of interest for supernova neutrino detection, the positron quickly deposits its energy and therefore most of the anisotropy is carried away by the neutron, always emitted in the forward direction. Although this appears to be similar to the forward emission of an electron in elastic scattering, detecting a neutron direction is arduous in large scintillator detectors.

elastic scattering, detecting a neutron direction is arduous in large scintillator detectors. In the vast majority of cases, only the position of the neutron capture vertex after thermalization and diffusion can be determined. For each IBD interaction, a direction vector, starting at the reconstructed positron vertex and ending at the reconstructed neutron capture vertex, can be defined. Due to the smearing caused by the neutron transport after its creation, a single IBD vector is not sufficient to efficiently reconstruct its neutrino incoming direction. However, the analysis of thousands or more of IBD interactions can help reconstruct the statistical direction of an incoming neutrino flux, as demonstrated by the CHOOZ collaboration with about 2,700 events (Apollonio et al., 2000).

Such an analysis can be performed to determine the expected direction of a supernova-induced neutrino flux, as shown in (Fischer et al., 2015). In this study, the statistical nature of the supernova direction reconstruction through IBD anisotropy was exploited by combining the direction vectors of all IBD interactions from several liquid scintillator-based detectors, existing or proposed. While the pointing capabilities of individual existing detectors, shown in Figure 4, are no match for the accuracy of Super-K, their combination, as well as the introduction of JUNO in a near future, provides non-negligible pointing information. With the addition of JUNO to the existing large liquid scintillator detectors, supernova pointing accuracy through IBD interactions could reach 12 degrees (68% C.L) for a supernova located 10 kpc away.

It is worth noting that efforts are underway to extract directional information from the small amount of Cherenkov light which leads the largely isotropic scintillation light (Aberle et al., 2014). The CHESS experiment found that a time resolution of 338 ± 12 ps (FWHM) was required for reasonable efficiency in separating the two light components in a mixture of LAB with 2g/L PPO (Caravaca et al., 2017). An alternative to fast PMT's is to slow the emission of scintillation light (e.g., (Wang and Chen, 2020; Biller et al., 2020)), which is possible with different scintillators and fluors. Finally, the different spectra of the two components may be exploited using dichroic filters (Kaptanoglu et al., 2019, 2020). Such ideas may be exploited in future liquid scintillator detectors, or upgrades of current ones.

3.2. Triangulation

In triangulation, the time delays of neutrino events observed between detectors at different geographical locations are used to infer the direction of the supernova. For a pair of detectors i and j, the delay between them Δt_{ij} is defined as follows:

$$\Delta t_{ij} = d_{ij} \cdot \vec{n}/c,\tag{1}$$

where $\vec{d_{ij}}$ is the vector connecting two detector sites and \vec{n} is the unit vector defining

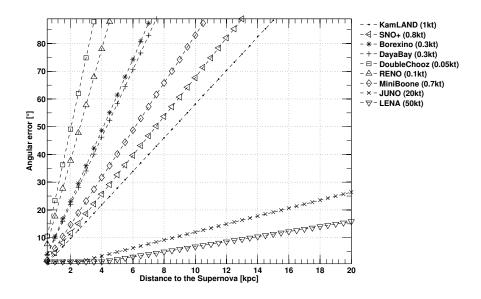


Figure 4. Angular uncertainty (68% C.L.) as a function of a galactic supernova distance for different existing and proposed detectors along, with their associated masses (Fischer et al., 2015).

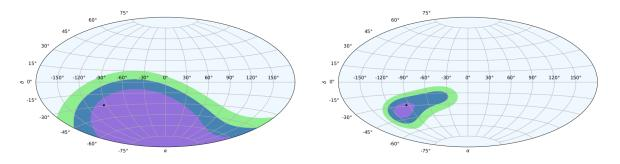


Figure 5. Left: Sky area determined at 1σ by combining IceCube timing information with Super-K, assuming normal hierarchy and the (Hudepohl, 2014) model for a supernova at 10 kpc. The true direction is shown with a black dot. Right: Sky area determined by combining IceCube, DUNE, JUNO, and Hyper-K (Linzer and Scholberg, 2019).

the direction of the CCSN. The vector \vec{n} is calculated from the right ascension, α , declination, δ , of the source in the geographic horizontal coordinate system, and the event Greenwich mean sidereal time, γ , expressed as an angle (Coleiro et al., 2020):

$$\vec{n} = (-\cos(\alpha - \gamma)\cos\delta, -\sin(\alpha - \gamma)\cos\delta, -\sin\delta).$$
⁽²⁾

For simplicity, in recent studies (Brdar et al., 2018; Linzer and Scholberg, 2019; Coleiro et al., 2020) γ has been fixed to 0°; we note that the results are expected to be qualitatively insensitive on the choice of such parameter, especially for supernovae in the galactic center (where α is large). For a known Δt_{ij} and \vec{d}_{ij} , Eq. 1 defines a cone that has a thickness $2\delta(\cos\theta_{ij})$ due to the uncertainty $\delta(\Delta t_{ij})$. Typically, $\Delta t_{ij} \approx 30 \text{ ms}$ for pairs of neutrino detectors since the Earth diameter corresponds to a time delay of

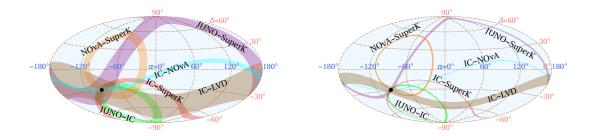


Figure 6. Regions constrained at 1σ CL by two-detector combinations, adopted from Ref. (Brdar et al., 2018). The left and right panels show scenarios of the supernova core-collapse into a neutron star or a black hole, respectively. All regions expectedly overlap at the supernova location (black dot) which are set in the Galactic center.

~40 ms. The uncertainty $\delta(\Delta t_{ij})$ can be evaluated for each detector pair as in (Linzer and Scholberg, 2019; Coleiro et al., 2020); or as $\delta(\Delta t_{ij}) = \text{Max}(\delta t_i, \delta t_j)$, where $\delta t_i, \delta t_j$ are each detector uncertainties defined independently as in (Brdar et al., 2018). The probability that a test position in the sky (α, δ) coincides with the equatorial coordinates of the CCSN can be evaluated with the following χ^2 function:

$$\chi_{ij}^2(\alpha,\delta) = \left(\frac{\Delta t_{ij}(\alpha,\delta) - \Delta t_{ij}^{\text{data}}}{\delta(\Delta t_{ij})}\right)^2, \qquad (3)$$

the minimum of the function gives the best estimate for the angles (α, δ) for the searched CCSN location in the sky.

Different detector pairs can be combined into a total χ^2 by summing each contribution:

$$\chi^2(\alpha,\delta) = \sum_{i,j}^{i
(4)$$

The $\chi^2(\alpha, \delta)$ function is converted into a p-value, $p(\alpha, \delta) = p(\chi^2(\alpha, \delta) \leq \chi^2_{\min})$, which is the probability of observing a χ^2 smaller or equal to the minimum χ^2 value obtained scanning all possible directions (α, δ) . The 90% confidence level (C.L.) error box of the source localization area is determined as a collection of all points on the sky with a p-value $p(\alpha, \delta) < 0.9$.

Figure 5 shows the results of some early studies (Linzer and Scholberg, 2019) performed using the time of arrival of the first events of a burst in each detector simulated with SNOwGLoBES, and correcting for biases due to relative event rates in each detector. This method is quite robust against flux uncertainties. This approach requires additional data processing for long-string Cherenkov detectors, such as IceCube and KM3NeT, where an event-by-event reconstruction is not feasible.

The authors of (Brdar et al., 2018) have demonstrated that by fitting the temporal shape of the neutrino flux, the uncertainty on the supernova onset time, δt , decreases in comparison to what was reported in earlier studies (Beacom and Vogel, 1999) where, in the absence of results from supernova simulations that we have nowadays, simple forms

Experiments	major process	target	δt	δt (BH)
Super-K	$\overline{\nu}_e + p \to e^+ + n$	$32\mathrm{kt}\mathrm{H_2O}$	$0.9\mathrm{ms}$	$0.14\mathrm{ms}$
JUNO	$\overline{\nu}_e + p \to e^+ + n$	$20 \mathrm{kt} \mathrm{C}_n\mathrm{H}_m$	$1.2\mathrm{ms}$	$0.19\mathrm{ms}$
DUNE	$\nu_e + {}^{40}\mathrm{Ar} \to e^- + {}^{40}\mathrm{K}^*$	$40\mathrm{kt}\mathrm{LAr}$	$1.5\mathrm{ms}$	$0.18\mathrm{ms}$
$NO\nu A$	$\overline{\nu}_e + p \to e^+ + n$	$14 \mathrm{kt} \mathrm{C}_n\mathrm{H}_m$	$1.4\mathrm{ms}$	$0.24\mathrm{ms}$
CJPL	$\overline{\nu}_e + p \to e^+ + n$	$3\mathrm{kt}~\mathrm{H_2O}$	$3.8\mathrm{ms}$	$0.97\mathrm{ms}$
IceCube	noise excess	H_2O	$1\mathrm{ms}$	$0.16\mathrm{ms}$
ANTARES	noise excess	H_2O	$100\mathrm{ms}$	$32\mathrm{ms}$
Borexino	$\overline{\nu}_e + p \to e^+ + n$	$0.3\mathrm{kt}\mathrm{C}_n\mathrm{H}_m$	$16\mathrm{ms}$	$5.5\mathrm{ms}$
LVD	$\overline{\nu}_e + p \to e^+ + n$	$1 \mathrm{kt} \mathrm{C}_n\mathrm{H}_m$	$7.5\mathrm{ms}$	$2.4\mathrm{ms}$
XENON1T	coherent scattering	$2t~X_e$	$27\mathrm{ms}$	$10\mathrm{ms}$
DARWIN	coherent scattering	$40t~X_{\rm e}$	$1.3\mathrm{ms}$	$0.7\mathrm{ms}$

Table 1. A summary of supernova neutrino arrival time uncertainties (δt) estimated in Ref. (Brdar et al., 2018). In the second and third columns, the main detection channel as well as the target are shown for each of the experiments listed in the first column. The next (last) two columns show the δt values for the galactic supernova core-collapse into a neutron star (black hole).

for the event rates were assumed. See also (Hansen et al., 2020) for a recent timing analysis.

Fig. 6 shows the 1σ regions of supernova directions constrained by several twodetector combinations. The left and right panel correspond to the case of core-collapse into a neutron star and black hole, respectively. Table 1 summarizes arrival time uncertainties for a number of present and future neutrino detectors, for neutron star and black hole final states. The advantage of this method is most evident in cases with rapid temporal variation, in particular the sharp cut-off in the flux arising from the formation of a black hole. Namely, it was found in (Brdar et al., 2018) that a small fraction of events around the cut-off chiefly determines the timing uncertainty in this scenario (while the events around the onset were also considered, their effect turned out to be marginal for obtaining δt in the performed statistical analysis). The disadvantage of the applied fit is its dependence on the theoretical prediction of the flux.

Ideally, one would want to exploit advantages of both *first-event* method (Linzer and Scholberg, 2019) and the χ^2 fit of the full-spectrum (Brdar et al., 2018). For instance, including the first couple of events in the fit (or last few events in case of the black hole scenario), would be less model-dependent than the latter and statistically more robust than the former.

In order to reduce model dependency for the χ^2 fit of the full light-curve, direct matching of the detected neutrino light-curves has been explored in (Coleiro et al., 2020) using two different techniques to evaluate the signal arrival time and its uncertainty: χ^2 and normalized cross-correlation. The results reproduced in Fig. 7 and Table 2 show that an uncertainty area of ~70 deg² (at 1 σ level) in the sky can be achieved when combining four current and near-future detectors sensitive to IBD (IceCube, KM3NeT-ARCA,

Hyper-Kamiokande and JUNO). Techniques for further data-driven optimization, once the supernova has been observed, have also been investigated. Systematic effects will be explored using detailed core collapse supernova explosion models and more realistic detector descriptions.

	KM3NeT/ARCA	Super-Kamiokande	Hyper-Kamiokande	JUNO
IceCube	$6.65 {\pm} 0.15$	$1.95 {\pm} 0.04$	$0.55 {\pm} 0.01$	$1.95 {\pm} 0.04$
KM3NeT/ARCA	-	7.4 ± 0.2	$6.70 {\pm} 0.15$	7.4 ± 0.2
Super-Kamiokande	-	-	-	2.75 ± 0.06
Hyper-Kamiokande	-	-	-	$1.99{\pm}0.04$

Table 2. Uncertainty δt in milliseconds obtained with the chi-square method using average background subtraction and unity normalization of the detector neutrino light-curves. The detector pairs are listed in row and column names.

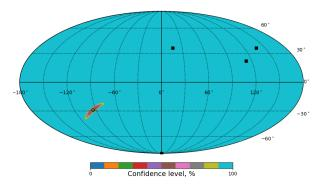


Figure 7. Confidence area in equatorial coordinates for a CCSN at the Galactic Center (black dot) computed using triangulation between four detectors: IceCube, KM3NeT/ARCA, Hyper-Kamiokande and JUNO. Their position is indicated with the black squares. Figure from (Coleiro et al., 2020).

4. Presupernova Neutrinos

Several days before core collapse begins, neutrino production in the core and inner shells of the star increases dramatically, as nuclear fusion proceeds through its final stages of carbon, oxygen and silicon burning. These pre-supernova neutrinos are due to enhanced thermal emission (Odrzywolek et al., 2004a,b; Odrzywolek and Heger, 2010) — as the temperature inside the star increases progressively — and to beta processes involving a large network of nuclear species (Kato et al., 2017; Patton et al., 2017; Patton et al., 2017). The emissivity is dominated by ν_e and $\bar{\nu}_e$ (the flux of non-electron neutrino species will be comparable after flavor conversion inside the star); their energy spectra are typically sub-MeV, with a peak at ~ 1–3 MeV in the last hours of the emission.

The total energy emitted in pre-supernova neutrinos is weak, orders of magnitude below the energy of the post-collapse burst. Therefore, its detectability is limited

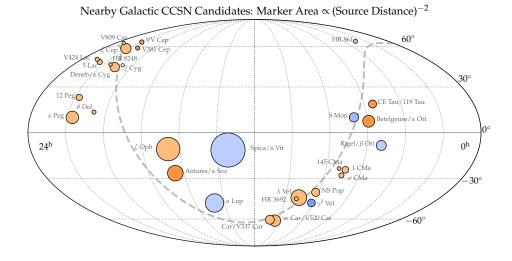


Figure 8. Equatorial coordinates of supernova-ready blue and red supergiant stars within ~ 1 kpc of Earth (adapted from (Mukhopadhyay et al., 2020)).

to nearby stars, at distances up to ~1 kpc (see, *e.g.*, (Yoshida et al., 2016; Patton et al., 2017)). There are about 40 supernova-ready stars (stars that are already in the supergiant stage) within this radius from Earth, the best known of which are Betelgeuse and Antares. The detection of pre-supernova neutrinos will thus be a much rarer event than the detection of a supernova burst; considering its exceptional character, every possible measure should be put in place the ensure it is not missed. A pre-supernova alert, made hours before the collapse, would provide precious extra time to prepare multi-messenger observations of the collapse and ensure all detectors are taking data (in neutrinos and gravitational waves, and possibly exotic particles, like the axion) and of the explosion of the star. It would be especially important if the collapsing star has already shed its envelope and is left with a relatively low mass, resulting in a short time (possibly under one hour, see, *e.g.*, (Müller et al., 2019)) between the collapse and the explosion.

A methodology for a pre-supernova alert has been implemented in Kam-LAND (Asakura et al., 2016). It is estimated that it could provide a 3σ detection 48 hours prior to the explosion of a $25 \,\mathrm{M}_{\odot}$ star at 690 pc. Extending this alert to those experiments in the network with low enough thresholds should expand the sensitivity to a larger fraction of the galaxy. At this time, the potential to identify the progenitor star — possibly using a combination of directional neutrino detections and theoretical priors — has not yet been studied. In the near future, Super-Kamiokande will be loaded with gadolinium to improve its neutron tagging efficiency. Once completed, its sensitivity to pre-supernova neutrinos is expected to be similar to that of KamLAND (Simpson et al., 2019).

Large direct dark matter detection experiments based on argon and xenon can constitute efficient pre-supernova detectors (Raj et al., 2020), because of scalable fiducial volumes as well as very low thresholds. Due to heavy nuclear targets, these

experiments can take full advantage of coherent neutrino-nucleus scattering from presupernova neutrinos, allowing to bypass the kinematic threshold limiting IBD scattering to neutrinos with energies above 1.8 MeV as well as sensitivity to all neutrino flavors. Hence, large dark matter detectors can provide complementary pre-supernova neutrino information to that of dedicated neutrino experiments.

5. The SNEWS Alert and Followup

The science of SNEWS depends upon developing and sustaining a software stack with a number of separate but interrelated components:

- A neutrino data aggregator
- A platform for analyzing this data to generate alerts
- A system for tracking and updating alerts from SNEWS 2.0 and member experiments
- A system for combining and summarizing alerts intelligently
- A system for distributing and archiving alerts

Aggregating Neutrino Data: SNEWS 1.0 has a long track record of receiving certified, confidential burst alerts from neutrino detectors. These alerts currently contain very little information about the burst, but it should be straight-forward to expand the types of information that can be reported. For example, neutrino "light curves" for triangulation calculations, neutrino-electron scattering directional error boxes, and constant time-series of significances to allow detection of sub-threshold bursts or pre-SN neutrinos.

Analyzing Burst Data: Because SNEWS receives certified data from a large number of experiments, it can serve as a platform for performing analyses that are enhanced by combining information from multiple detectors. The data of course belong to those experiments not to SNEWS, and it is vital that the experiments are happy with the way their data are being used and credited. Any specific combination analysis could be considered a "virtual experiment". Before an analysis is implemented, each detector participating in a given virtual experiment will have signed MOUs with SNEWS and the other detectors involved in that analysis, so that exactly who is sharing what and what the output will look like is carefully defined in advance. Some examples of these virtual experiments would be the SNEWS burst trigger itself, a pre-supernova neutrino trigger, a triangulation-based pointing algorithm, and combining skymaps from multiple pointing methods.

Tracking and Updating Alerts: As new information comes in, either updates and refinements from a previously reporting experiment or late-arriving measurements from a different experiment, the alert will be updated.

Combining and Summarizing Alerts: In the event of a galactic supernova, there will be many observation reports coming in very quickly on a number of alert networks. In this case, the goal for SNEWS 2.0 should be to quickly summarize the

information from the neutrino community so that it is digestible for the astronomy community. In particular, SNEWS should have a mechanism for intelligently combining sky maps from multiple experiments without human intervention.

5.1. Real-Time Algorithmics

A new suite of software beyond the existing SNEWS coincidence server will need to be designed, written, tested, commissioned, and sustained. The success of SNEWS depends on having robust and reliable cyberinfrastructure, which requires developing and supporting intracollaboration code from SNEWS itself while leveraging other prior MMA investments when applicable. For instance, the Scalable Cyberinfrastructure to support Multi-Messenger Astrophysics (SCIMMA) project (https://scimma. org/) (Chang et al., 2019) is already developing tools for general purpose multi messenger astronomy software infrastructure, including user management and messaging backend that could be leveraged for SNEWS 2.0. SNEWS and SCIMMA have created a joint prototype, replicating SNEWS 1.0 functionality using SCIMMA's "Hopskotch" toolkit. Other software infrastructure also exist that SNEWS can integrate into, especially to provide machine-readable output to facilite follow-up observations; *e.g.*, the Astrophysical Multimessenger Observatory Network (AMON; (Smith et al., 2013)).

To ensure the provenance of message origin, SNEWS incorporates software infrastructure to facilitate digital certificate generation, signing, distribution, and revocation for the purpose of signing and encrypting neutrino event messages. Messages not signed and encrypted with a valid client certificate are ignored and discarded. This software will need to be upgraded for the enhanced trigger. Effort needs to be made to ensure reliable time synchronization throughout the participating instruments and analysis hosts. Monitoring and alerting to system time deviations as well as host, network, and detector down times will be developed.

The triangulation calculations will require access to adequate computation resources in order to process incoming neutrino event messages to generate alerts in a timely manner. Investigation will need to be undertaken to determine the adequacy of existing compute infrastructure for this purpose. Should it prove inadequate, software systems will be developed to leverage additional, existing compute resources for this purpose. Standard software libraries and programming practices will be utilized to the fullest extent possible.

Finally, given the rarity of the occurrence of events this system is designed to detect, end-to-end online testing will need to be integrated into the software design. It should be possible to fully test and verify the system without affecting the live monitoring for neutrino event messages.

5.2. Multimessenger Follow-Up

The part of the long-standing SNEWS project which has always been about true multimessenger astrophysics has been exploiting the \sim hours head start neutrinos have on

electromagnetic radiation, to provide astronomers across the electromagnetic spectrum with an early warning, so they can make the best use of the once-in-a-career event of a galactic supernova. The existing simple coincidence of experimental neutrino triggers has no directional information. Currently, only Super-K has any directional sensitivity to [10 - 100] MeV neutrinos, via the forward nature of neutrino-electron scattering. This analysis can be published via SNEWS, but not automatically. In the SNEWS 2.0 coincidence network, an automated analysis of the fine timing signals in various detectors has the possibility of producing intersecting error bands on the sky. This can provide direction for astronomers to start looking and thus enhances the prospect that very early light from a supernova, just as the shock breaks out through the photosphere, can be recorded in multiple wavelengths.

Notably, modern transient surveys are now capable of promptly mapping large regions of sky on rapid timescales. In the case of GW170817, an extensive observing campaign of facilities covering the electromagnetic spectrum was able to discover optical counterpart to the merger within 11 hours using 31 deg^2 localization provided by the Advanced LIGO and Advanced Virgo detectors. The Zwicky Transient Facility (ZTF), operating in the northern hemisphere, uses custom-built wide-field camera on the Palomar 48 inch Schmidt that provides a 47 deg^2 field of view capable of mapping the entire visible sky in ≈ 4 hours to a limiting magnitude of $r \sim 21 \,\mathrm{mag}$ (Bellm et al., 2019). Soon, the Rubin Observatory operating the Legacy Survey of Space and Time (LSST) will be operational. The LSST camera will have a field of view of 9.6 deg². Though smaller than ZTF, LSST will have substantially improved sensitivity, reaching $r \approx 24$ mag in a single 10 second exposure. Wide-field imaging at near-infrared wavelengths is also now possible (e.q., Palomar Gattini-IR; (Moore et al., 2016)). These individual facilities, along with networks of telescopes already familiar with how to effectively coordinate multi-messenger follow up (e.g., Global Relay of Observatories Watching Transients Happen (Kasliwal et al., 2019); Global Rapid Advanced Network Devoted to the Multi-messenger Addicts (Agayeva et al., 2020)) can provide precise localization at optical and near-infrared wavelengths that other ground- and spacebased observatories sensitive to emission from the supernova across the electromagnetic spectrum can act upon.

Additionally, gravitational wave astronomy is now a reality. Gravitational waves also escape the nascent supernova promptly. However, unlike merging compact objects, the expected signal of a core collapse supernova in gravitational waves is highly dependent upon asymmetries in the matter distribution. A symmetric collapse, even if nearby, could make very little signal in gravitational wave detectors, but whatever signal it does provide will be an important component to understanding the supernova itself. Knowing the detailed neutrino "light curve" as soon as possible will help the gravitational wave community to unravel what they are seeing in their detectors, facilitating rapid followup campaigns. In particular, by using the same analysis used to do triangulation, SNEWS 2.0 can provide, to the GW community, the temporal window in which to look for the GW signal. The gain that this information produces has been

investigated in (Nakamura et al., 2016) for a CCSN located in the Galactic center and emitting the GW signals of Fig. 1. The observation of the CCSN with neutrinos from Super-K alone allows the identification of a time window of 60 ms around the time of the bounce where the GW signal is expected; the SNEWS 2.0 triangulation goal (Sec. 3.2) hopes to identify this time to an order of magnitude tighter precision. By using this information the SNR of the GW signal increases from ~ 3.5 to ~ 7.5 (for 60 ms precision), expanding the gravitational detection horizon. This is especially important for GW from CCSN, since the amplitude of the GW from CCSN are a strong function of the asymmetry in the collapse, and so could be weak even for a galactic SN.

With the detection of gravitational waves, and a better understanding of the mechanism of collapse of the supernova, it could thus be possible to measure the absolute mass of the neutrino via the time difference of detection between the two signals (*e.g.* (Vissani et al., 2010)).

5.3. Alert Broadcasting and Optimized Observing Strategies

The existing SNEWS project relies on a mailing list of interested individuals and direct connections to experiments (such as NOvA and XENON1T) and projects (GCN) to promulgate any alert to the wider community. SNEWS2.0 will take advantage of new infrastructure for rapid dissemination (see Section 5.1).

Established communication networks (Astronomer's Telegram, LIGO-Virgo Collaboration Alerts) will also be part of the dissemination network. Broadcasting of alerts with the SNEWS 2.0 mobile app will reach both professional and public audiences.

Alerts under SNEWS 2.0 will be accompanied by suggestions for optimized observing strategies and alerts to suitable facilities. Given the wide range of phenomena that may trigger an alert and the short turn-around time for response, pre-planned strategies for coordinated response of facilities are necessary to avoid missed scientific opportunities that may result from observers acting independently. Detection, location, and information regarding explosion type (e.q., formation of neutron star vs. black hole)will inform follow-up strategies and ensure that it is optimized to maximize scientific return. Strategy suggestions will leverage the Recommender Engine for Intelligent Transient Tracking (REFITT) being developed at Purdue University (Sravan et al., 2020). REFITT is an Artificial Intelligence transient inference and strategy engine that designs and co-ordinates optimal follow-up of supernova events in real-time. Having observing strategies that leverage an observing alliance of professional and amateur observers that join the SNEWS 2.0 response network will maximize use of available technological resources while reducing redundancy and missed observing opportunities, enabling the extraction of as much science as possible, particularly during the first few hours following core collapse.

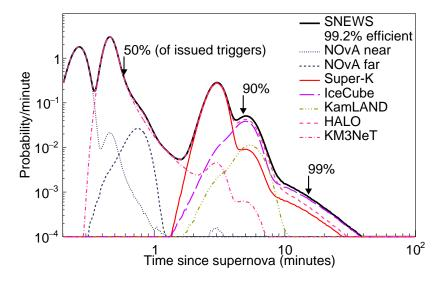


Figure 9. Estimated latency (horizontal axis) for an example configuration of SNEWS 1.0 including the set of experiments most likely to be in the network in 2021. Each experimental curve is the probability of an alert from that experiment arriving at SNEWS at the given time and being one of the first two experiments to do so (Abe et al., 2016; Acero et al., 2020; Agafonova et al., 2008; Wei et al., 2016) The combined curve is the probability of a SNEWS alert being formed.

5.4. Latency

Another challenge concerns timing latency. While the delay time between the neutrino emission and the first electromagnetic signal (arising from the shock breakout) is typically considered to be on the scale of hours, as it was in SN1987A, this is only true for the supernova explosion of supergiant stars such as the one shown in Fig. 1. However, not all massive stars end their lives as supergiants, and the delay time may be much less. The delay time has dependencies on multiple parameters including the stellar interior structure and explosion energy, but is largely driven by the stellar envelope radius which the shock wave must cross before it can burst out of the star's photosphere.

In the local Universe, some 25% of core-collapse supernovae are Types Ib or Ic (Li et al., 2011), indicating that the progenitor stars have shed their hydrogen and/or helium envelopes prior to explosion. These stars, known as Wolf-Rayet stars, have radii that are some $\sim 1/100$ compared to supergiants, thus reducing the time delay between neutrino emission and first light to a mere minutes. This places stringent requirements on real-time analysis, on the release of the neutrino trigger information, and on established follow-up strategies. The inputs to the present SNEWS network will need to be upgraded in order to meet these stringent requirements, which will require dedicated inter-experiment coordination and collaboration.

As an example of the risk inherent in the current system, Fig. 9 shows an estimate of the probability as a function of time that a SNEWS alert is issued for a set of participating experiments similar to that expected in late 2020 or 2021: NOvA, Super-Kamiokande, IceCube, HALO, KamLAND and KM3NeT. Estimated livetimes and galactic coverage for each participant have been used to produce this estimate, along with available information for latency, or reasonable estimates when this is not available. Each experiment's curve in this figure is the probability of it being one of the first two to send its trigger to SNEWS, since the latency of the current SNEWS system is driven by how long it takes two experiments to report a supernova, forming a coincidence. The calculation of these probabilities is done by a toy Monte Carlo, drawing supernova distances from the distribution of progenitors, combining this with published experimental sensitivity curves and livetime fractions, and then drawing a latency from a distribution corresponding to published experimental trigger reaction times. NOvA, KM3NeT and HALO typically send their triggers to SNEWS in under a minute. If two of these experiments are live and the supernova is near enough (all three of these fast experiments also have a limited range), a very rapid alert can be issued. Otherwise, the alert is much slower and the probability of sending it does not reach 99%until nearly 20 minutes after the neutrino burst. This delay is partly a consequence of the SNEWS 1.0 requirement of once-per-century false alarm rates, which imposes a high burden on individual experiments to vet their data, sometimes involving human intervention. Tolerance of a higher false alarm rate is therefore essential to delivering timely alerts.

5.5. Data Sharing

The extent to which experiments share data will be key to how much we can learn from the next galactic core-collapse supernova. In the current version of SNEWS, experiments send a packet stating that they have seen something consistent with a burst of supernova neutrinos at some time. If multiple experiments see a burst within 10 s, an alert will be issued (Sec. 1.1). More information exchanged would make the most of this rare opportunity. For example, individual experiments' neutrino "light curves" may provide the quickest, albeit rough, triangulation (Sec. 3.2) which can help prepare telescopes set up for electromagnetic observations. Features evident only in the combined light curves may also influence follow-up strategy (see Sec. 5.3), and a precise neutrino arrival time can help define a gravitational wave search in the case of spherical symmetry producing smaller waves (Sec. 5.2).

Extensive data sharing may be even more important for the detection of low-flux events such as SNIa, pair instability SNe, and pre-supernova neutrinos, which may yield only marginally significant signals in any individual experiment. If experiments share rolling updates of their "pre-supernova significance", their combination would increase the sensitive range and advance warning time for the explosion, and indeed provide important information on the dynamics within the supernova progenitor (see Sec. 1.3).

Participating experiments will choose the degree of data sharing that they are most comfortable with. Functional levels of data sharing for a given detector can be divided into three example tiers:

(i) Alert Tier: The detector sends a message to SNEWS 2.0 indicating that it sees

above-threshold activity. Detectors could also send status messages to indicate whether they are taking data or not; the status messages are used to evaluate the joint significance of coincident activity, and can also be used to avoid collective down-times.

- (ii) Significance Tier: In addition to sending Alert Tier messages, the detector sends messages indicating the signal significance and other aggregate characteristics of current observations (or null observations), *e.g.*, a *p*-value for background or signal (such as the "pre-supernova significance"), or a skymap of *p*-values when relevant. These messages can be sent periodically or when the significance changes rapidly (albeit below the threshold of the Alert Tier).
- (iii) Timing Tier: In addition to Alert and Significance Tier messages, the detector sends information related to the time series underlying the Significance Tier information. The time series may consist of individual event information (such as time stamps and energy), or a distribution of events binned in time, as appropriate for the detector. Different interaction channels are sent in different time series.

Individual detectors may opt to share at different tiers for pre-supernova and supernova data. In the case of pre-supernova data, it is clear that Significance Tier sharing allows SNEWS 2.0 to extend sensitivity beyond what each individual experiment can manage, while Timing Tier sharing could provide further information on what may be expected from the subsequent burst.

For supernova data, the Alert Tier is similar to what is already done in the original SNEWS. Significance Tier sharing enables pointing back to the supernova, since it is at this level detectors might share derived quantities such as a common t_0 or a pointing based on anisotropic interactions. The drawback is that such derivations may take considerable time, introducing a latency which could limit its usefulness. Timing Tier sharing, on the other hand, is intended to gather information which is available with low latency and from which a rough pointing can be derived; this could help telescopes prepare their observation strategies, which can then be refined with further data (some of which may fall under Significance Tier sharing). As mentioned earlier, Timing Tier data sharing may also reveal features which would be important in multi-messenger follow-up.

All the data shared with SNEWS remains the property of the originating experiment, and each experiment will have its own connection with the SNEWS server which will be private from all other users. SNEWS will store different categories of shared data for the following periods of time: one month, for all Alert Tier data, and overall *p*-values under the Significance Tier, in order to catch irregularities; 48 hours, for pre-supernova data under Significance and Timing Tiers; and one hour, for supernova data under Significance and Timing Tiers.

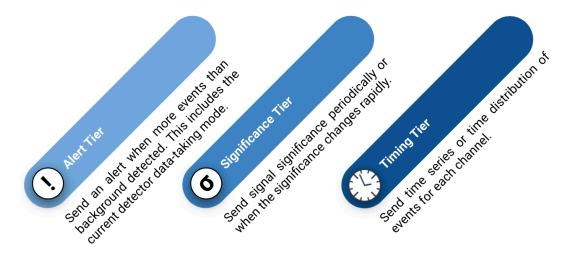


Figure 10. The three example tiers of data sharing, increasing in complexity (and usefulness) from left to right, as described in Sec. 5.5.

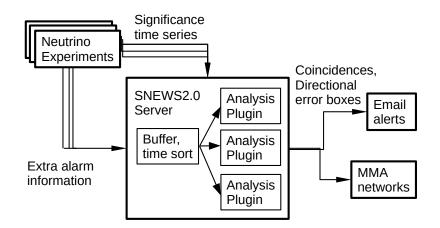


Figure 11. An example flowchart of how the new SNEWS 2.0 network might function. Each neutrino experiment will contribute to one or more streams of information. The server will collate, buffer, and sort that information, which analysis plugins will operate on to produce various outputs.

5.6. Walkthrough Example

While the details of the implementation are still being developed, a block diagram of the flow of an improved SNEWS 2.0 network is shown in Fig. 11. Each experiment can contribute to one or more data streams, *e.g.*, a time series of the significance of a supernova neutrino signal over time in that experiment, or a traditional alert to be used to form a coincidence, as in the original SNEWS. In the event of an alert, extra information to be used in triangulation could be sent, or neutrino "lightcurves", distance estimates, or other useful items.

The server itself will sort, collate, and buffer the incoming information, making it available to analysis plugins that operate on that data. One plugin will combine significance time series to search for signals that might be sub-threshold in any given experiment. Another might combine t0's to calculate direction from triangulation, or take and combine maps of error boxes on the sky from experiments capable of finding direction in their neutrino signals.

Outputs will also be varied. The traditional SNEWS email alert list will be maintained. Multiple thresholds of alarms will be available. Also, machine readable outputs formatted for use by existing multi-messenger astronomy networks will be provided, to allow automated followups of any signals detected in neutrinos.

6. Supernova-Neutrino Sensitive Detectors

There are a growing number of detectors sensitive to neutrinos from a galactic supernova. They vary widely in size, detection strategy, and sensitivity. This section provides an overview of the capabilities of experiments that might contribute to the future efforts described above. This whitepaper simply describes possibilities, the details of any given experiment's participation in SNEWS 2.0 would be defined at a later date in a formal MOU.

6.1. Water Cherenkov Detectors

Water Cherenkov detectors are based in the instrumentation of a mass of water with photomultiplier tubes. The principle is exploited in two different detector designs. The first, oriented to low-energy neutrinos, is based on water tanks located in an underground laboratory. This is the case for the current Super-Kamiokande and the future Hyper-Kamiokande experiment. The second makes use of long strings (hundreds of metres) of optical modules to instrument a natural environment, like the Antarctic ice (IceCube), a deep sea site (KM3NeT) or a lake (Baikal). These detectors are primarily aimed to high energy atmospheric and astrophysical neutrinos and can reach the cubic kilometre scale.

Water Cherenkov detectors are mainly sensitive to electron antineutrinos interacting via inverse beta decay with the protons in water. Secondary channels are elastic scattering on electrons and interactions with oxygen nuclei.

6.1.1. Super-Kamiokande The Super-Kamiokande detector consists in a cylindrical stainless-steel tank of 39 m diameter and 42 m height, filled with 50 kt of pure water (Fukuda et al., 2003). It is optically separated into an inner detector instrumented with 11,146 Hamamatsu R3600 50 cm diameter hemispherical PMTs (facing inward and fixed at approximately 2.5 m from the wall) and an outer detector instrumented with 1,885 Hamamatsu R1408 20 cm diameter hemispherical PMTs (facing outward and fixed at 2 m from the wall). For supernova detection, only events in the inner detector are used, corresponding to a mass of 32 kt.

The detector is located in the Mozumi mine in the Gifu prefecture, Japan. It lies under Mt. Ikeno (Ikenoyama) with a total of 2.700 mwe mean overburden. Data taking

began in April, 1996 and has been separated (at the time of the writing) into six periods from SK-I to SK-V, plus SK-Gd starting in July, 2020. SK-Gd is the first period where gadolinium sulfate is dissolved in the tank (0.02% at first). This allows the detection of a delayed signal from neutron capture on gadolinium following inverse beta decays.

Supernova neutrinos are mainly detected through the inverse beta decay channel $(\bar{\nu}_e + p \rightarrow e^+ + n, \sim 4 - 8K \text{ events at 10 kpc})$ but elastic scatterings on electrons $(\nu + e^- \rightarrow \nu + e^-, \bar{\nu} + e^- \rightarrow \bar{\nu} + e^-)$ and interactions on oxygen $(\nu_e + {}^{16}O \rightarrow e^- + X, \bar{\nu}_e + {}^{16}O \rightarrow e^+ + X)$ are also detected (with respectively $\sim 120 - 250$ and $\sim 80 - 250$ events at 10 kpc).

The current real-time supernova system only uses events in the SK fiducial volume (inner detector volume reduced by 2 meters from the walls, leading to a fiducial volume of 22.5 kt) and with visible energy greater than 7 MeV[‡]. For each selected event, a 20 s time-window is opened backward in time. The total number of selected events N_{cluster} in this time window is computed, as well as the variable D that identifies the dimension of the vertex position distribution ($D \in \{0, 1, 2, 3\}$, corresponding respectively to point-, line-, plane- and volume-like distributions) (Abe et al., 2016).

If $N_{\text{cluster}} \geq 60$ events and D = 3, a "golden" warning is generated, without needing any combination with other detectors before worldwide announcement. If $25 \leq N_{\text{cluster}} < 60$ events and D = 3, a "normal" warning is generated and is sent to Super-Kamiokande experts as well as to SNEWS for combination. "Golden" and "normal" warning correspond respectively to 100% supernova detection efficiency at the Large Magellanic Cloud (LMC) and at the Small Magellanic Cloud (SMC). The direction of the supernova event can be recovered using the elastic scatterings with a typical angular resolution of 3–5° (depending on supernova model) for an event at 10 kpc (Abe et al., 2016) and is announced independently by the collaboration in a later notice.

6.1.2. Hyper-Kamiokande The Hyper-Kamiokande detector will be located 8 km south of Super-Kamiokande, under the peak of Mt. Nijuugo with an overburden of 1.750 mwe. It will be conceptually very similar to the Super-Kamiokande detector, with an enlarged volume of 260 kt (217 kt fiducial for supernova), instrumented with $\sim 40,000$ inward-facing 50 cm diameter PMTs and $\sim 6,700$ outward-facing 20 cm diameter PMTs (Abe et al., 2018).

The 50 cm PMTs for the inner detector are the newly developed Hamamatsu R12860 model, which improves the timing resolution and detection efficiency by a factor of 2 compared to the model used in Super-Kamiokande. Alternative designs are currently under consideration, which use $\sim 20,000$ 50 cm diameter PMTs, complemented with several thousand multi-PMT modules, each consisting of multiple 7.7 cm diameter PMTs. An alternative design for the outer detector, which uses a larger number of 7.7 cm diameter PMTs to increase the granularity at reduced cost, is also under development (Zsoldos, 2020).

For a supernova located at 10 kpc, $\mathcal{O}(10\text{-}100\text{k})$ inverse beta decays and $\mathcal{O}(1\text{k})$ electron scatterings are expected in the detector, allowing precise determination of the energy and time profile of the event, as well as a pointing accuracy of about 1–1.5° (Abe et al., 2018). By using the reconstructed time and energy of all events, Hyper-Kamiokande will be able to distinguish clearly between different supernova models even at distances of up to 60–100 kpc (Migenda, 2020).

A special trigger for supernovae is currently being designed for the Hyper-Kamiokande DAQ system and the experiment is expected to start data taking in 2027.

6.1.3. IceCube The IceCube Neutrino Observatory is an array of 5,160 digital optical modules (DOMs) instrumenting 1 km³ of clear Antarctic ice at the geographic South Pole (Aartsen et al., 2017). The DOMs are deployed on 86 strings, with 60 DOMs per string, at depths ranging from 1.450 m to 2.450 m below the surface of the ice sheet. The strings have an average nearest-neighbor separation of 125 m, and on each string the DOMs are spaced vertically by 17 m. The detector records the Cherenkov light produced by cosmic ray muons and the charged particles created by neutrinos interacting in the ice, and uses the relative timing of direct and indirect Cherenkov photons to reconstruct the energies and arrival directions of the cosmic muons and neutrinos.

The sparse geometry of IceCube is optimized to reconstruct the arrival directions of neutrinos with energies between 10 GeV and 10 PeV (Aartsen et al., 2017), so the detector cannot be used to reconstruct tracks from the $\mathcal{O}(10 \text{ MeV})$ neutrinos produced in CCSNe. However, IceCube is sensitive to the positrons generated during the inverse beta decay of $\bar{\nu}_e$, which arrive over ~ 10 s during the accretion and cooling phases of a CCSN (Abbasi et al., 2011). The optical absorption length in the ice is > 100 m, so the effective volume of each DOM is several hundred cubic meters. The positrons produced in the ice during the $\bar{\nu}_e$ burst are therefore observable as a rise in the background count rates in the DOMs over a period of 0.5 s to 10 s.

Depending on the mass of the stellar progenitor, IceCube will record 10^5 to 10^6 photoelectrons from a supernova located 10 kpc from Earth, enabling detailed measurements of the neutrino light curve (Abbasi et al., 2011; Cross et al., 2019). If the light curve has significant time structure, such as a cutoff in the $\bar{\nu}_e$ flux due to the creation of a black hole, IceCube can provide limited pointing toward the source with a resolution $\Delta \psi \approx 10^\circ - 100^\circ$, depending on distance and model assumptions. The DOM counts can also constrain the shape and average energy the $\bar{\nu}_e$ spectral energy distribution with a resolution of $\Delta E/E 25\%$ (Köpke, 2018).

Construction of IceCube finished in 2011, and since 2015 the trigger-capable live time of the detector has averaged 99.7% per year. IceCube thus provides a critical high-uptime monitor for CCSNe in the Milky Way and Magellanic Clouds. A realtime monitor tracks the photoelectron rates in the IceCube DOMs in with a resolution of 2 ms. The monitor performs a moving-average search for a collective rise in the DOM rates in sliding bins of 0.5 s, 1.5 s, 4 s, and 10 s (Abbasi et al., 2011), as well as an unbinned search for significant changes in the collective count rate (Cross and BenZvi, 2018). When a statistically significant increase in the DOM counts is observed, an alert is sent to SNEWS with a latency of $\sim 5 \text{ min}$. The software also buffers the full DOM waveforms in a 600 s window around the time of the alert. The buffered waveforms are not limited by the 2 ms resolution of the online system, and can be used for detailed model fits of the CCSN light curve (Köpke, 2018).

The IceCube detector is currently being upgraded with two new strings instrumented with multi-anode DOMs (Ishihara, 2019; Classen et al., 2019), which if deployed in large numbers can improve constraints on the CCSNe neutrino average energy to $\Delta E/E \approx 5\%$ (Lozano Mariscal, 2018). A build-out of the detector to 8 km³ and ~ 10,000 optical modules (IceCube Gen-2), planned for the late 2020s, will more than double the photocathode area in the detector (Aartsen et al., 2019).

6.1.4. KM3NeT is a research infrastructure under construction in the Mediterranean Sea. It comprises two deep-sea neutrino detectors, ORCA, located offshore Southern France, optimised for neutrino oscillation studies and ARCA, located offshore Sicily, optimised for neutrino astronomy. They respectively focused on neutrino oscillations and astrophysics. KM3NeT detectors are arrays of multi-PMT digital optical modules (DOMs). The two sites will be instrumented with over 6,000 DOMs for a total of about 200,000 PMTs. KM3NeT DOMs are arranged in vertical detection lines of 18 DOMs, which are deployed at depths between 2,500-3.400 m to form a three-dimensional array (S Adrián-Martínez et al., 2016).

KM3NeT sensitivity to CCSN neutrinos on the tens-of-MeV energy scale is mainly achieved through the detection of inverse beta decay interaction products in the proximity of the DOMs. A supernova neutrino burst is expected to produce an increase in the coincidence rate between different PMTs on the same optical module. The number PMTs detecting a photon in coincidence can be used to discriminate the signal from the natural backgrounds, namely bioluminescence, ⁴⁰K-dominated radioactive decays and atmospheric muons (S Adrián-Martínez et al., 2020).

To achieve the best detection sensitivity, a selection based on coincidences with at least six hit PMTs is defined. The background from atmospheric muons is reduced by rejecting events which are correlated over multiple DOMs. This reduces the expected background rate below 1 Hz per detection unit. With this selection, the signal expectation for the accretion phase of a CCSN exploding at 10 kpc is between 50 and 250 events for a 115-lines instrumented block. This selection is used for the sensitivity estimation and implemented in the real-time KM3NeT supernova trigger.

The KM3NeT detectors will be sensitive beyond the Galactic Centre, reaching the coverage of $\sim 90-95\%$ of progenitors in the Galaxy. Both the online and offline searches are applied within a time window of 500 ms, covering the accretion phase. For the real-time trigger, data is sampled with a frequency of 10 Hz. The expected detection horizon for a false alert rate compatible with the SNEWS requirement varies between 13 and 26 kpc, depending on the considered flux model.

For the purpose of CCSN astrophysics studies, the signal statistics can be improved

using a selection of all coincidences (two or more hit PMTs on a DOM) at the cost of a lower purity. With a complete detector at each site (one instrumented block in ORCA and two in ARCA), KM3NeT is expected to collect 20-50,000 events (see Table 4). It will be able to study the neutrino light-curve for signatures of time-dependent patterns, the determination of the arrival time of the burst and the characterisation of the neutrino spectrum (M.Colomer et al., 2019).

The effective mass of a KM3NeT 115-lines instrumented block is 40-70 kt for all coincidences and 1-3 kt for coincidences with six or more hit PMTs.

The KM3NeT real-time supernova search is currently operational with a dedicated data processing pipeline, running on the already connected detection units. Alerts can be sent within 20 s from the generation of the corresponding data off-shore. The triggering capability under SNEWS requirements already reaches sensitivity to progenitors closer than 4.5-8.5 kpc. This horizon will increase in the near future with the deployment of new detection lines.

6.2. Scintillator Detectors

6.2.1.Baksan The Baksan Underground Scintillation Telescope was one of the detectors which observed neutrinos from SN1987A (Alekseev et al., 1987) and is still operational, having continuously watched for SN neutrinos from 1980 till the present (Novoseltsev et al., 2020). The experiment is at a depth of 850 mwe in the Baksan Valley, Kabardino-Balkari, Russia. The experiment's 330 t of liquid scintillator is primarily sensitive to positrons produced by IBD, and is divided into two independent sub-detectors operating in coincidence with each other. The detector elements are grouped by background rate (and thus threshold), with "D1" having 130 t at a 8 MeV threshold and a background rate of 0.02 Hz, and "D2" 110 t at 10 MeV and 0.12 Hz. This arrangement further reduces the already low background rate, contributing to the detector's long-term stability and >90% uptime. In event of a supernova, the remaining 90 t of scintillator would also record events, but this section has a background rate of 1.4 Hz so is excluded from the online SN trigger. The detector and its supernova trigger are detailed in (Novoseltsev et al., 2020). A future 10 kt detector is under development, to be placed at a depth of 4800 mwe (Petkov et al., 2020).

6.2.2. LVD The Large Volume Detector (LVD) is a modular 1 kt liquid scintillation detector and consists of an array of 840 counters located underground (minimal depth 3000 mwe), in the INFN Gran Sasso National Laboratory (Italy). It has been designed to study neutrinos from CCSN mainly through IBD interactions (Aglietta et al., 1992). The detector modularity allows the experiment to achieve a very high duty cycle, essential in the search of unpredictable sporadic events, typically greater than 99% over more than 20 years. LVD has been in operation since 1992, after a short commissioning phase, with an active mass increasing from 300 t to 1000 t at the time of completion in 2001. The experiment is approaching the decommissioning phase planned for the end of 2020,

after almost 30 years of continuous operations.

During these years, as shown in (Agafonova et al., 2015), LVD has been monitoring the entire Galaxy. The number of expected neutrino events in LVD from a CCSN have been evaluated via a parameterised model based on a maximum likelihood procedure based on the SN1987A data assuming energy equipartition and normal mass hierarchy for neutrino oscillations (Pagliaroli et al., 2009b). The resulting average $\bar{\nu}_e$ energy is $\bar{E}_{\bar{\nu}_e} = 14 \text{ MeV}$, for a $E_b = 2.4 \times 10^{53} \text{ erg}$ total energy SN. At a reference distance of 10 kpc, we expect a total of 300 events, 88% due to IBD. The burst search, i.e. the search of cluster of events in the time series of triggers, is performed on a pure statistical basis as explained in detail in (Agafonova et al., 2015).

LVD is a founding member of the SNEWS project and it has been participating in the on-line operations since the beginning in 2005 together with the SuperK and SNO detectors (Antonioli et al., 2004).

6.2.3. Borexino is an ultra-pure liquid organic scintillation detector designed to study solar neutrinos (Alimonti et al., 2009) in real time. There are two main interaction channels, namely elastic scattering on electrons and inverse beta decay, by which neutrinos are seen. In case of a supernova, observation of other processes becomes important including elastic scattering on protons and various reactions on carbon. Nevertheless it is reasonable due to low statistics to organize alarm datagram generation for SNEWS based on searching for IBD event bursts and/or point-like event excesses.

Despite the relatively small mass of the target (278 t) and therefore the quite limited event numbers from nearby supernovae compared to other modern detectors, Borexino is a rather sensitive apparatus because of very low background levels. If the Borexino SN alarm is the result of searching for an excess of point-like events, the respective mean background rate is $\mathcal{O}(0.01 \,\mathrm{Hz})$ above 1 MeV. Since the alarm is generated based on the IBD analysis, the background level is even lower. For example, only 154 golden IBD candidates were found in a live time of approximately 9 years in the last geoneutrino investigation with Borexino (Agostini et al., 2020). Such low background conditions were achieved thanks to a number of features of the detector, its special location and applied methods of data analysis. To begin with, Borexino is placed in the underground laboratory (LNGS) under a thick layer of rocks that provide the shielding against cosmogenic background equivalent 3800 mwe and therefore the muon flux is decreased up to $(3.432 \pm 0.003) \times 10^{-4} \,\mathrm{m}^{-2} \,\mathrm{s}^{-1}$ (Agostini et al., 2019). There are no nuclear power plants in Italy and the mean weighted distance of the reactors from the LNGS site is more than 1000 km, resulting in a low antineutrino background in the detector. Other reasons for the low background rates are concentric multilayer shielding and ultra-radiopurity of all materials. The complex selection and refinement of the detector materials, accurate assembling guarantee extremely low levels of ²³⁸U and ²³²Th contamination that are less than $< 9.4 \times 10^{-20}$ g/g (95% C.L.) and $< 5.7 \times 10^{-19}$ g/g (95% C.L.) respectively (Agostini et al., 2020).

The light yield in Borexino is approximately 500 photoelectrons (p.e.) per 1 MeV

and the energy resolution scales as $\sim 5\%/\sqrt{E}$ (MeV) (Alimonti et al., 2009). Borexino is a position sensitive detector. The absolute errors of the reconstructed coordinates x, y, z for a point-like event in the target are virtually the same and depend on the energy as $\sim 10 \text{ cm}/\sqrt{E}$ (MeV). To classify the events, pulse shape discrimination methods (PSD) are actively applied.

Since the main DAQ of the Borexino detector ("LABEN") was designed for spectroscopy of solar neutrinos with energies in the sub-MeV energy range, a special additional data acquisition system based on flash ADCs ("FADC") was designed to record neutrinos with energies up to $\sim 50 \text{ MeV}$ from supernovae. Both systems are working and will continue to function until the end of the experiment.

Borexino joined the SNEWS community in 2009. Originally there were two independent modules for the LABEN data analysis and generation the alarms: the Echidna Online supernova monitor and the Princeton supernova monitor. Currently only the latter is operational. The Borexino experiment is approaching its end. The data taking is planned to stop in 2021.

6.2.4. KamLAND Kamioka Liquid Scintillator Anti-Neutrino Detector (KamLAND) is an experiment to detect $\bar{\nu}_e$ signals using 1000 t of ultra pure liquid scintillator. The KamLAND detector occupies the former site of the Kamiokande experiment in the Kamioka mine (2700 mwe overburden). A spherical balloon of 13.0 m diameter is suspended in the center of the KamLAND detector and filled with 1000 t $((1171 \pm 25) \text{ m}^3)$ of ultra pure LS. Scintillation photons are detected by 1,325 fast 17-inch aperture Hamamatsu PMT custom-designed for KamLAND, and 554 20-inch PMTs inherited from Kamiokande. The PMT array are attached inside on the spherical stainless steel tank of 18.0m diameter. The outside of the tank is a water Cherenkov detector for veto with approximately 3000 m³ of pure water and 140 high-QE PMTs (Ozaki and Shirai, 2017). Event vertex and energy reconstruction is based on the timing and charge distributions of scintillation photons. In 2013, they are estimated to be $\sim 12 \text{ cm}/\sqrt{E}$ (MeV) and 6.4 %/ \sqrt{E} (MeV), respectively (Gando et al., 2013).

The main channel for supernova neutrinos in KamLAND is $\bar{\nu}_e$ via inverse beta decay. 200–300 events are expected from a galactic supernova at 10 kpc. Because of delayed coincidence measurements with temporal and spatial correlation between the positron and neutron events resulting from IBD, very low backgrounds for $\bar{\nu}_e$ are possible. KamLAND uses this channel for supernova alarms. If the online process finds two IBD events during 10 s, KamLAND will send an supernova alert to the SNEWS server.

The proton recoil $(\nu + p \rightarrow \nu + p)$ is one of the unique features in LS detectors (Beacom et al., 2002). This channel provides a chance to study the total energy, temperature (Beacom et al., 2002) and reconstruction of the ν_x spectrum (Dasgupta and Beacom, 2011). Since this channel does not have background rejections like the delayed coincidence measurements, low-background measurements are required. KamLAND had performed a purification campaign from 2007 to 2009, enabling measurements of supernova neutrinos using proton recoils. In the current

configuration of the KamLAND trigger, the expected number of events is about 60 with assumptions of total luminosity of 3×10^{53} erg and $\langle E_{\nu_e} \rangle = 12 \text{ MeV}, \langle E_{\bar{\nu}_e} \rangle = 15 \text{ MeV},$ and $\langle E_{\nu_x} \rangle = 18 \text{ MeV}.$

It is also possible to detect neutrinos emitted before collapse ("pre-supernova neutrinos") using IBD. KamLAND is able to detect pre-supernova neutrinos from nearby stars, such as Betelgeuse and Antares, before their cores collapse. The background rate of low energy IBD in KamLAND is typically 0.1 event/day. This strongly depends on the reactor on/off status in Japan since the main background is neutrinos emitted from reactors. Even if the expected cumulative number of IBD events from a pre-supernova in a 48 h period is only a few, the background is low enough that this is a statistically significant detection (Asakura et al., 2016). With a latency of about 25 minutes, this detection significance is open for authorized users. If a detection significance is larger than 3σ (approximately three IBD events in the last 48 h), the KamLAND collaboration has a special meeting to discuss the result. Based on that discussion, KamLAND will send a message to The Astronomer's Telegram. The connection from KamLAND to The Gamma-ray Coordinates Network (GCN) and SNEWS 2.0 will be implemented.

KamLAND is planning new electronics and DAQ systems which will improve the latency of supernova alarms. To better measure proton recoils with a low energy threshold, the trigger threshold will be changed just after the detection of the first 10 events.

Unfortunately, supernova neutrino observations in KamLAND has a small conflict to KamLAND-Zen, an experiment to search for neutrino-less double-beta decay of ¹³⁶Xe with the existing KamLAND detector. In 2011, a inner balloon with a 3.08 m diameter was installed in the center of the KamLAND detector (Gando et al., 2012). Xe-loaded LS was filled in the inner balloon. Because of double-beta decays of ¹³⁶Xe and backgrounds from the balloon materials, an additional cut for $\bar{\nu}_e$ analysis (Gando et al., 2013) is applied. In 2018, an updated inner balloon with a 3.84 m diameter was installed. Improvements of the analysis methods are being studied to maximize the sensitivity to supernova neutrinos.

6.2.5. JUNO The Jiangmen Underground Neutrino Observatory (JUNO) is a multipurpose neutrino experiment (An et al., 2016). It primarily aims to determine the neutrino mass ordering using reactor antineutrinos. The facility is under construction in Jiangmen city, Guangdong province, China and expected to start data taking in 2022. The detector consists of a central detector, a water Cherenkov detector and a muon tracker, deployed in a laboratory 700 m underground (~ 1800 mwe). The central detector is a 20 kt liquid organic scintillation (LS) detector with a designed energy resolution of $3\%/\sqrt{E(MeV)}$, with a goal to reach a rather low detection energy threshold of 0.2 MeV with a conservative PMT dark noise rate of 50 kHz (Fang et al., 2020), limited by the intrinsic radioactive background mainly from ¹⁴C in the LS.

Supernova detection is one of the major purposes for JUNO. Given the large fiducial mass and low energy threshold of the LS detector, JUNO is able to register all flavors

of $\mathcal{O}(10 \text{ MeV})$ supernova burst neutrinos with relatively high statistics. For a typical CCSN at 10 kpc, there could be ~5000 events from the inverse beta decay (golden) channel, ~2000 events from neutrino-proton elastic scattering, more than 300 events from neutrino-electron elastic scattering, as well as charged current and neutral current interactions of neutrinos on ¹²C nuclei expected in JUNO (Lu et al., 2016). IBD events with anisotropic prompt and delayed signals could determine the supernova pointing with an uncertainty of $\mathcal{O}(10^{\circ})$ (Apollonio et al., 2000). By combining all these channels, JUNO has the unique opportunity to provide flux information and to reconstruct the energy spectrum of ν_x (ν_μ , ν_τ and $\overline{\nu}_\mu$, $\overline{\nu}_\tau$) supernova burst neutrinos (Li et al., 2018, 2019).

For the nearby galactic CCSN within ~1 kpc, JUNO is also sensitive to the $\mathcal{O}(1 \text{ MeV})$ pre-supernova neutrinos via inverse beta decay and neutrino-electron elastic scattering, thanks to its low energy threshold. The IBD events could be clearly distinguished using the coincidence signals, while the neutrino-electron interaction of pre-supernova suffers from the high rate of background induced by the radioactivity of detector materials and cosmogenic isotopes. Therefore, the pre-supernova could be monitored online with the IBD candidates in JUNO, including possibly pointing information once a large number of the IBD events are accumulated (Li et al., 2020). In addition, 2 GB DDR3 memory will be embedded on the global control units in the front-end electronics design of JUNO (Pedretti et al., 2018), to buffer the rapid increase of events from supernova burst neutrinos from a nearby galactic CCSN.

Currently the real-time monitor strategy for both supernova burst neutrinos and pre-supernova neutrinos is under progress in JUNO, which consists of prompt monitor on hardware and DAQ monitor. The experiment is capable of providing the supernova alerts as well as the pre-supernova ones to SNEWS in the near future.

6.2.6. SNO+ The SNO+ experiment is a liquid scintillator detector situated 2092 m underground at SNOLAB (Andringa et al., 2016). It reuses much of the infrastructure of the SNO detector, which first demonstrated flavor conversion in ⁸B solar neutrinos, including the 12 m-diameter acrylic vessel (AV) containing the active material, and some 9,300 PMTs arranged in a geodesic support structure with a diameter of approximately 17.8 m. The flat rock overburden provides (5890 ± 94) mwe shielding and reduces the cosmic muon flux to 63 muons per day through an 8.3 m-radius circular area.

The main goal of SNO+ is to observe neutrinoless double- β decay of the ¹³⁰Te nucleus. Tellurium will be dissolved in a cocktail of linear alkylbenzene (LAB) and 2,5-diphenyloxazole (PPO). The expected light yield is over 400 PMT hits per MeV. In addition to the new infrastructure needed to handle and purify liquid scintillator, upgrades have been made to the buffered readout electronics, cover gas system, and calibration systems using LED, laser, and radioactive sources. The trigger readout window is roughly 400ns and is essentially deadtime-less. SNO+ began taking data with an AV filled with water in May 2017. Over the course of 2020, SNO+ is replacing the water in the AV with 780 t of scintillator, and soon after expects to load the detector

with 0.5% (by mass) of tellurium, resulting in 1330kg of the target isotope. Techniques for increasing the Te load are promising.

As with other liquid scintillator experiments, SNO+ will be sensitive to IBDs and neutrino elastic scatters off electrons. The high IBD efficiency, combined with a very low background rate, will be exploited to add to the SNEWS pre-supernova alert. In addition, the low background rate makes it possible to observe elastic scattering off protons. Though the energy deposit from such scatters is highly quenched, they may represent nearly half of the neutrinos observed from a supernova at SNO+, and are an important channel for flavor-agnostic neutral current interactions. Table 3 illustrates yields from different interaction channels for a lower, conservative light yield of 200 hits per MeV (*i.e.*, less than half of the expected light yield given above). Efforts are also underway to investigate whether different fluors can help distinguish directional Cherenkov light (*e.g.*, (Biller et al., 2020)).

Reaction	Yield
NC: $\nu p \rightarrow \nu p$	429.1 ± 12.0
CC: $\overline{\nu}_e p \to e^+ n$	194.7 ± 1.0
CC: $\overline{\nu}_e {}^{12}\text{C} \rightarrow e^+ {}^{12}\text{B}_{gs}$	7.0 ± 0.7
CC: $\nu_e {}^{12}\text{C} \rightarrow e^{-12}\text{N}_{gs}$	2.7 ± 0.3
NC: ν $^{12}{\rm C} \rightarrow \nu'$ $^{12}{\rm C}^*(15.1~{\rm MeV})$	43.8 ± 8.7
CC/NC: ν ¹² C \rightarrow ¹¹ C or ¹¹ B+X	2.4 ± 0.5
νe elastic scattering	13.1

Table 3. Illustrative neutrino interaction yields, from (Andringa et al., 2016), for 780 t of LAB-PPO and a supernova at 10 kpc. The supernova model releases 3×10^{53} erg equally partitioned among all neutrino flavors and considers no flavor changing mechanisms. The NC νp yield will be reduced to 118.9 ± 3.4 if the trigger threshold is set at 0.2 MeV. The uncertainties quoted here include only cross section uncertainties (the Standard Model cross section uncertainty on νe elastic scattering is less than 1%).

6.2.7. NOvA The NOvA experiment consists of two segmented liquid scintillator detectors. They are functionally identical, and mainly differ by mass and location. The 300 t Near Detector is located at Fermilab, near Chicago, at a depth of 100 m. The 14 kt Far Detector is located near Ash River, Minnesota, and sits on the Earth's surface with a modest barite overburden. The detectors are composed of hollow extruded PVC cells $3.9 \text{ cm} \times 6.6 \text{ cm}$ in cross-sectional area, which are connected together to form planes. The planes are glued together to form the full body of the detector, alternating between vertical and horizontal orientations to allow for reconstruction in three dimensions. The PVC cells are filled with a mixture of mineral oil and pseudocumene. Scintillation photons produced by the passage of charged particles through the cells bounce off of the highly-reflective cell walls until they are absorbed by a wavelength-shifting fiber. The fiber is looped through the length of the cell, with both ends terminating on the same

channel of an avalanche photodiode.

Inverse beta decay ($\bar{\nu}_e + p \rightarrow e^+ + n$) is the most common interaction mode for supernova neutrinos in the NOvA detectors, followed by elastic scattering on electrons, and neutral current interactions on carbon nuclei. Detection threshold is ~8–15 MeV, depending on how close to the readout the energy deposition occurred, meaning many of the expected interactions will be detectable.

There are several challenges to reconstructing supernova neutrinos with NOvA. Due to its size, the Far Detector will see many more neutrino interactions than the Near Detector, but it is on the surface and subject to a cosmic ray muon rate of ~ 148 kHz. It is easy to identify and veto the muons themselves with software, along with the Michel electrons that are often produced at the end of stopping tracks, but identifying the spallation products they leave in their wake is more difficult.

The NOvA DAQ employs a buffered readout system that allows for continuous readout of the detector. In its current configuration, the DAQ writes 45 s of continuous data to disk in the event of a supernova trigger. NOvA subscribes to SNEWS and issues a supernova trigger for any SNEWS alert. A data-driven supernova trigger has also been developed and running on both detectors since November 2017 (Acero et al., 2020). This data-driven trigger removes known backgrounds and groups hits into candidate IBD interactions. A supernova will manifest as a sudden increase in the rate of IBD candidates, which then slowly returns back to baseline.

A time series of IBD candidates is constructed in real time and compared against two hypotheses, one which represents the background only and another which represents a signal superposed on the background. A log likelihood ratio is computed, which is then converted into a signal significance. Several models for the signal shape, including a flat one, have been tested for this method, and they all show similar discrimination power. With this method, NOvA can identify a potential supernova signal in a modelindependent way. A trigger is issued when the signal significance exceeds a threshold, which is currently chosen to be 5.6 σ and corresponds to a SNEWS-inspired false alarm rate of one per week.

6.3. Lead-Based Detectors

6.3.1. HALO The Helium And Lead Observatory (HALO) utilizes lead-based detection, and has been operating at SNOLAB since 2012. HALO consists of 79 t of lead, instrumented with ³He neutron counters. These counters have a very low background rate, which allows sufficient trigger discrimination for HALO to be used in the SNEWS network.

Lead-based neutrino detection is possible through charged current or neutral current interactions with lead nuclei. The charged current interactions are: $\nu_e + {}^{208}\text{Pb} \rightarrow {}^{207}\text{Bi} + n + e^- \text{ and } \nu_e + {}^{208}\text{Pb} \rightarrow {}^{206}\text{Bi} + 2n + e^-$. Their kinematic threshold energies (weighted over the isotopic abundances) are 10.2 MeV and 18.1 MeV, respectively. The neutral current interactions: $\nu_e + {}^{208}\text{Pb} \rightarrow {}^{207}\text{Pb} + n \text{ and } \nu_e + {}^{208}\text{Pb} \rightarrow {}^{206}\text{Pb} + 2n$

have weighted threshold energies 7.4 MeV and 14.4 MeV, respectively. Because these interactions have different cross sections and thresholds the number of 1n and 2nevents depends of the incident neutrino energy. The neutrons that result from these interactions can travel some distance through the lead; they are thermalized by collisions with the lead and with the polyethylene moderator prior to being captured by ³He gas in the proportional counters. Lead-based neutrino detectors are sensitive primarily to electron neutrinos, because $\bar{\nu}_e$ charged-current reactions are strongly suppressed via Pauli blocking.

The relatively small lead mass of HALO limits its effectiveness for studying supernovae from distances beyond $\sim 5 \,\mathrm{kpc}$.

6.3.2. Future Lead-Based Detectors HALO-1kT is a proposed upgrade to HALO to be sited at LNGS which would leverage 1000 t of lead from the decommissioned OPERA experiment in order to create a low cost and low maintenance neutrino detector. The much larger target mass will greatly increase the sensitivity to supernova neutrinos. The lead will be instrumented with a 28×28 array of ³He detectors, comprising 10 000 L atm of ³He. The greatly increased target mass should allow detection of supernova at much greater distances. The major advantage of these lead-based detectors is the very low maintenance and high livetime, which could allow them to maintain continuous operation for decades. Supernova neutrino detection would be a primary mission for HALO-1kT, with the expectation of a multiple decade long uninterrupted search for supernovae.

RES-NOVA (Pattavina et al., 2020) aims to obtain a large SN signal in a lead detector using a small amount of very low-background archaeological lead, allowing the lowering of the threshold and giving sensitivity to the higher-rate $CE\nu$ Ns interactions.

6.4. Liquid Noble Dark Matter Detectors

Noble liquids are one of the leading targets for dark matter direct detection efforts, assuming that dark matter is composed of WIMPs (Weakly Interacting Massive Particles). In the currently planned future noble liquid detectors, the active volume of liquid is hosted in a dual-phase time projection chamber (TPC) containing also a gas pocket of the same target material above the active volume. The two volumes are separated by a drift-electron extraction grid positioned just below the liquid surface, thus establishing the uniform drift region in the active liquid volume and the electroluminescene in the gaseous volume.

When the incident particle, WIMP as well as supernova neutrinos, scatters on the noble liquid atom, the recoil energy goes into phonons (not detected), scintillation light that is detected by the photosensors and called the S1 signal, and ionization electrons. The ionization electrons are drifted by an electric field parallel to the axis of the chamber towards the grid at the top of the detector, where they are extracted into a region of the gaseous noble element and accelerated, emitting a delayed photon achievable with S2-only signals allow for detection of Type Ia supernova neutrinos (Raj, 2020) in addition to the core-collapse neutrinos which are the usual supernova neutrino burst targets (Sec. 2.4.1).

6.4.1. Global Argon Dark Matter Collaboration The Global Argon Dark Matter Collaboration's (GADMC) aim is the direct detection of WIMPs in liquid argon (LAr). Strong exclusion limits for WIMP-nucleon spin-independent interactions have already been set by the running detectors, DarkSide-50 (50 kg of LAr) (Agnes et al., 2018) and DEAP-3600 (3279 kg of LAr) (Ajaj et al., 2019). In order to improve the sensitivity, a future detector's target mass must be scaled up to tonnes and be extremely radiopure. Hence, the upcoming multi-tonne detectors, DarkSide-20k (DS-20k) (47 t LAr) and Argo (300 t LAr), will be built with radiopure materials including underground argon as the detection target (Agnes et al., 2016), and use silicon photomultipliers (SiPM) rather than PMTs for photon detection. Based on an analysis done with an input supernova neutrino flux from the Garching group simulation for a $27 \,\mathrm{M}_{\odot}$ progenitor mass following the LS220K equation of state (Mirizzi et al., 2016), DS-20k will be capable of observing \sim 340 neutrino events after selection cuts at a distance of 10 kpc. This shows that DS-20k will be capable of observing the neutrino signal from such a core-collapse supernovae with more than 5σ significance up to 40 kpc(Agnes et al., 2020).

6.4.2. Xenon The LZ and XENON Collaborations aim for the direct detection of WIMPs, but using liquid xenon (LXe) TPCs (Akerib et al., 2020a; Aprile et al., 2017). The XENON1T experiment, with about 2t of active target mass, has set the most stringent limits on WIMP cross-sections for masses above 6 GeV (Aprile et al., 2018). It has also measured the half life of ¹²⁴Xe decaying via two-neutrino double electron capture, the rarest decay process to have ever been directly measured (Aprile et al., 2019a).Through its lifetime, XENON1T has been directly connected with SNEWS in order to receive alarms and promptly save any related data of interest for later analysis (Aprile et al., 2019b).

The future LZ and XENONnT detectors will have about 6 to 7 t of active target mass (Akerib et al., 2020a; Aprile et al., 2020). Detectors of this size are sensitive to extremely rare decay processes such as neutrinoless double beta decay (Akerib et al., 2020b) and will be able to observe the neutrino signal from a core-collapse supernova with a 27 M_{\odot} progenitor happening anywhere in the Milky Way with 5 σ significance (Lang et al., 2016). Such a supernova at 10 kpc will produce 350 neutrino interactions in total in the active volume of LZ (Khaitan, 2018). More specifically, for a threshold of ~3 detected electrons, the number of supernova neutrino events for the 27 M_{\odot} supernova progenitor with the LS220 EoS is 17.6 events/tonne over the first seven seconds post bounce (Lang et al., 2016). Both the LZ and XENON collaborations are currently

developing a real-time supernova trigger to be incorporated in their detectors and data framework, aiming to actively contribute to SNEWS in the near future (Khaitan, 2018).

A next-generation xenon detector, such as the one proposed by the DARWIN collaboration (Aalbers et al., 2016), will further increase the sensitivity to core-collapse supernovae. It is expected to discern with 5σ significance such an event from a $27 \,\mathrm{M}_{\odot}$ progenitor beyond 60 kpc and possibly distinguish between different supernova models and progenitor masses for a close supernova event (Lang et al., 2016; Aalbers et al., 2016).

6.5. Liquid Argon Time Projection Chamber Neutrino Detectors

The detection of a supernova neutrino burst through the $\nu_e + {}^{40}\text{Ar} \rightarrow e^- + {}^{40}\text{K}^*$ channel is especially interesting due to the enhanced sensitivity to the electron-neutrino flux, which is complementary to the dominant electron-antineutrino flux from other detectors. Liquid argon time projection chambers (LArTPCs) drift ionization charge created by particle tracks through liquid argon volumes; the drifted charged is measured in a 2D plane projection using various possible readout methods. The relative drift arrival times of the measured charges then provide the third dimension for track reconstruction. Liquid argon also scintillates at 128 nm, and these fast scintillation photons can also be measured to determine position along the drift direction as well as a measure of energy deposition. LArTPCs do not require energies above the Cherenkov threshold and with sufficiently fine-grained readout can provide precision particle track reconstruction.

The future DUNE very large LArTPC experiment has the detection of neutrinos from a core-collapse supernova within our galaxy as one of its primary science goals, but the data taking with the first module is not expected before 2026. In the meantime, a series of smaller LArTPCs already or soon to be in operation represent our best chance to detect supernova neutrinos in argon. Among these, the Fermilab Short-Baseline Neutrino Program experiments MicroBooNE (Acciarri et al., 2017) (taking neutrino beam data since October 2015) and SBND (Antonello et al., 2015) (expected to begin data taking in 2021) are pioneering a novel approach for the detection of the supernova neutrinos. Due to their active masses (90 t for MicroBooNE, 112 t for SBND), only tens of events are expected for a canonical core-collapse supernova at 10 kpc. Their location near surface exposes them to a large flux of cosmic rays of a few kHz, making triggering on the supernova neutrinos very challenging. For these reasons, the MicroBooNE and SBND detectors, rather than sending alerts to SNEWS, are instead SNEWS consumers, using the "Gold" alert as DAQ trigger. In order to accommodate the latency of the SNEWS alert, both experiments feature a continuous readout of the TPC (Abratenko et al., 2020), which is written to disk for several hours and subsequently deleted if no SNEWS alert is received.

6.5.1. DUNE The Deep Underground Neutrino Experiment (DUNE) is a 40 kt (fiducial mass) LArTPC detector, made of four 17 kt (10 kt fiducial) modules to be constructed

underground in South Dakota. There are two designs under consideration for the DUNE far detector TPCs: a "single-phase" design that features horizontal drift along with readout comprising one charge-collection wire plane and two induction wire plane with 5 mm pitch, and a "dual-phase" design that features vertical charge drift and charge amplification and collection at a top gas-phase interface. Both designs also feature scintillation photon detection. DUNE expects around 3000 ν_e CC events from a 10 kpc supernova, providing a ν_e sensitivity which complements the $\bar{\nu}_e$ ability of most other detectors. Elastic scattering on electrons and $\bar{\nu}_e$ CC events are also expected. NC nuclear excitations which produce deexcitation gammas are also expected, although the cross sections are currently poorly known. Preliminary studies based on full simulation and reconstruction chains indicate thresholds for efficient reconstruction of between 5– 10 MeV neutrino energy and energy resolution of around 20% (Abi et al., 2020a,b). The tracking capability of the TPC enables pointing to the supernova at the several degree level — see Sec. 3.1.2.

6.6. Detection in Other Low-background Detectors

6.6.1. The nEXO Experiment nEXO is a proposed neutrinoless double-beta decay $(0\nu\beta\beta)$ experiment which aims to employ 5t of liquid xenon, enriched to 90% in the target isotope ¹³⁶Xe, inside a cylindrical Time-Projection Chamber (TPC). Both xenon scintillation light (175 nm wavelength) as well as ionization charge signals will be recorded in the detector using silicon photo-multipliers (Gallina et al., 2019) and specialized charge-readout tiles (Jewell et al., 2018), respectively. The simultaneous detection of scintillation and ionization signals allows for reconstruction of an event's energy, position, and multiplicity. The TPC and its cryostat will be located in a 1.5 kt water tank instrumented with up to 125 PMTs. These PMTs will detect Cherenkov radiation from traversing muons and allow for a veto to subsequent cosmogenic backgrounds. This muon veto is referred to as the nEXO Outer Detector. Monte Carlo work is being undertaken to optimize PMT placement, develop a trigger scheme, define water-purity requirements, and investigate background contributions from the Outer Detector. Details of the nEXO project and the Outer Detector are described in (Al Kharusi et al., 2018); nEXO's projected sensitivity to $0\nu\beta\beta$ is discussed in (Albert et al., 2018).

While being optimized for the search for $0\nu\beta\beta$, the sizable mass of xenon and water allows for the detection of SN neutrinos from within the galaxy. The 1.5 kt of water in the Outer Detector is expected to have a typical response of ~250 neutrino interactions (calculated using the GVKM model (Gava et al., 2009)) for a supernova event at a distance of 10 kpc. The dominant interaction channel will be inverse-beta decay, as expected for a water Cherenkov detector. Supernova neutrinos will also interact with nEXO's xenon volume. The TPC is being optimized to detect β -like events around the ¹³⁶Xe *Q*-value of 2.46 MeV. Thus, ν_e charged current interactions producing excited ¹³⁶Cs will be detectable via the nucleus' gamma de-excitation. For supernovae at 2 kpc,

the expected event rate of this interaction channel is ~5 events over a few seconds. Slightly lower rates are expected for the neutral current inelastic scatters that will produce excited ¹³⁶Xe nuclei. However, the majority of supernova-neutrino interactions in the liquid xenon will be through the CE ν Ns channel. Here, we expect on the order of 100 supernova neutrino interactions from a GVKM supernova at 10 kpc, as calculated using methods found in (Lang et al., 2016; Abe et al., 2017) and cross sections adopted from (Pirinen et al., 2018). These CE ν Ns events are unlikely to trigger data acquisition readout on their own due to the small number of ionization electrons being generated; nevertheless, by employing a buffered readout system and receiving a SNEWS trigger, nEXO could store this data.

6.7. Detection Estimates

For reference, we have compiled estimates of the number of detected events in each of the above neutrino detection experiments for three representative models of the neutrino emission from core-collapse supernovae in Tab. 4. The models span the range of the expected diversity in massive stars, however, due to the initial mass function of massive stars, the lower mass models are expected to dominate the population of core-collapse supernovae. The $11.2 \,\mathrm{M}_{\odot}$ and $27.0 \,\mathrm{M}_{\odot}$ presupernova models are taken from (Woosley et al., 2002) and modeled in (Mirizzi et al., 2016) (the precise models are LS220-s11.2c and LS220-s20.0c and they are taken from the Garching Core-Collapse Supernova Data archive https://wwwmpa.mpa-garching.mpg.de/ccsnarchive/). The models are simulated until ~7 s after core bounce. The 40.0 M_{\odot} presupernova models is taken from (Woosley and Heger, 2007) and modeled in (O'Connor, 2015) until black hole formation at ~540 ms after core bounce. Unless otherwise noted, we include estimates for each detector using SNOwGLoBES (Beck et al., 2016) and assume MSW neutrino oscillations via the adiabatic approximation for the normal and inverted mass ordering. All channels included in SNOwGLoBES are included in the total.

7. Amateur Astronomer Engagement

The next galactic core-collapse supernova will be a once-in-a-lifetime event. Amateur astronomers will play a vital role in identifying and observing the optical component of the explosion in real time when it appears in the sky. Because SNEWS is designed to provide an early warning of the appearance of such an explosion, the interface between SNEWS and the astronomical community—and particularly amateur astronomers—is critically important. We aim to reinforce these connections and provide the community with information and resources to ensure they are ready to receive SNEWS alerts and participate in the global effort to spot the optical signal. This outreach effort will be guided by three broad thrusts, as described below: awareness, preparedness, and follow-up.

Experiment	Type	Mass [kt]	Location	$11.2{ m M}_{\odot}$	$27.0{\rm M}_\odot$	$40.0{ m M}_{\odot}$
Super-K	$\mathrm{H}_{2}\mathrm{O}/\bar{\nu}_{e}$	32	Japan	4000/4100	7800/7600	7600/4900
Hyper-K	$\mathrm{H}_{2}\mathrm{O}/\bar{\nu}_{e}$	220	Japan	$28\mathrm{K}/28\mathrm{K}$	$53\mathrm{K}/52\mathrm{K}$	$52\mathrm{K}/34\mathrm{K}$
IceCube	$\mathrm{String}/\bar{\nu}_e$	2500*	South Pole	$320\mathrm{K}/330\mathrm{K}$	$660 \mathrm{K}/660 \mathrm{K}$	$820 \mathrm{K}/630 \mathrm{K}$
KM3NeT	$\mathrm{String}/\bar{\nu}_e$	150^{*}	Italy/France	$17\mathrm{K}/18\mathrm{K}$	$37 \mathrm{K} / 38 \mathrm{K}$	$47 \mathrm{K}/38 \mathrm{K}$
LVD	$C_n H_{2n} / \bar{\nu}_e$	1	Italy	190/190	360/350	340/240
KamLAND	$C_n H_{2n} / \bar{\nu}_e$	1	Japan	190/190	360/350	340/240
Borexino	$C_n H_{2n} / \bar{\nu}_e$	0.278	Italy	52/52	100/97	96/65
JUNO	$C_n H_{2n} / \bar{\nu}_e$	20	China	3800/3800	7200/7000	6900/4700
SNO+	$C_n H_{2n} / \bar{\nu}_e$	0.78	Canada	150/150	280/270	270/180
$\mathbf{NO}\nu\mathbf{A}$	$C_n H_{2n} / \bar{\nu}_e$	14	USA	1900/2000	3700/3600	3600/2500
Baksan	$C_n H_{2n} / \bar{\nu}_e$	0.24	Russia	45/45	86/84	82/56
HALO	Lead/ν_e	0.079	Canada	4/3	9/8	9/9
HALO-1kT	Lead/ν_e	1	Italy	53/47	120/100	120/120
DUNE	Ar/ν_e	40	USA	2700/2500	5500/5200	5800/6000
MicroBooNe	Ar/ν_e	0.09	USA	6/5	12/11	13/13
\mathbf{SBND}	Ar/ν_e	0.12	USA	8/7	16/15	17/18
DarkSide-20k	Ar/any ν	0.0386	Italy	-	250	-
XENONnT	Xe/any ν	0.006	Italy	56	106	-
LZ	Xe/any ν	0.007	USA	65	123	-
PandaX-4T	Xe/any ν	0.004	China	37	70	-

Table 4. Estimated interaction rates for the detectors (those in operation at the time of writing are bolded) described here for three different models at 10 kpc, s11.2c and s27.0c from (Mirizzi et al., 2016) that form neutron stars and s40 from (O'Connor, 2015) which forms a black hole. The two numbers given are the total events over all channels using SNOwGLoBES assuming adiabatic MSW oscillations only for the normal mass ordering (left number) and the inverted mass order (right number). For liquid scintillator experiments, the elastic proton scattering channel is not included; see the individual detector sections for more details on the rates of this interaction. For the string detectors, the mass is given as an effective mass based on $27.0 M_{\odot}$ and the normal mass ordering, for details on the calculation, please see https://doi.org/10.5281/zenodo.4498941

7.1. Thrusts of Amateur Astronomer Engagement

Thrust 1: Awareness Because amateur astronomers will play such an important role in the optical observation of the next galactic supernova, SNEWS intends to strengthen its relationship with the global amateur astronomical community in the coming months and years. The reason is simple: astronomers can only participate if they know that SNEWS exists. This effort will involve reaching out to groups, attending conferences, and engaging with individuals on social media. Cultivating these community connections will be an ongoing process which will support the important goal of maintaining and maximizing observational readiness.

50

Thrust 2: Preparedness To prepare the amateur astronomical community to respond quickly and effectively to a neutrino-indicated galactic supernova, it is critical to provide training and guidance regarding how to receive and interpret SNEWS alerts, and what to do when those alerts arrive.

SNEWS maintains a public mailing list that is used to distribute alert notifications in the event of a supernova-like neutrino burst, and anyone can subscribe at the official SNEWS website (https://snews.bnl.gov/). Alert emails distributed to the list are PGP-signed for authenticity. SNEWS also plans to develop additional notification vectors in order to maximize the reach of our alerts to the community. These will likely include utilizing existing multi-messenger networks, such as the Astrophysical Multimessenger Observatory Network (AMON) mentioned in Sec. 5.3.

In addition to connecting astronomers to the alert system, SNEWS will develop and distribute materials to teach subscribers about the information products available within the alerts and how that information will be updated as subsequent observations are made, so that amateur astronomers are able to easily and quickly identify potential supernova candidates associated with a coincident neutrino burst.

Thrust 3: Follow-up When the day finally arrives, the initial SNEWS alert may contain little or no pointing information. It will therefore be up to the professional and amateur astronomy communities to identify and report the precise right ascension and declination of the supernova as it becomes visible. Time will be of the essence; it is imperative that clear and simple reporting mechanisms exist and that observers are aware of them. SNEWS will develop and distribute training materials so that alert subscribers can familiarize themselves with the follow-up reporting process before and during a galactic supernova event.

7.2. Assessing Observational Readiness

Galactic core-collapse supernova events are sufficiently rare that most of us will likely only have one opportunity in our lives to observe one. It is therefore of critical importance that the process of disseminating alert information to the astronomical community and facilitating the reporting of real-time follow-up observations be as robust as possible. To characterize this, SNEWS will conduct occasional drills. A drill would involve sending a test alert to SNEWS subscribers which closely resembles a real SNEWS alert and implores subscribers to immediately begin their search for a transient object in the night sky. The transient object would, of course, not be a real supernova, but some other point-like transient source in the sky, and the alert would be clearly labeled as a test.

In fact, such a drill was once conducted in February of 2003 (Telescope, 2003). A test alert was distributed to $Sky \ \ensuremath{\mathscr{C}}$ Telescope AstroAlert subscribers, which provided right ascension and declination coordinates, an uncertainty radius, and a note that the expected magnitude was unknown. Subscribers were encouraged to scan the sky with

their eyes, binoculars, and telescopes, and to report any suspected candidates through a web form. The transient test object in this case was the asteroid Vesta, which was successfully identified by six of the 83 submitted reports.

Each drill will be a valuable case study of our ability to minimize the time between receiving an early sign of an imminent supernova and performing the first optical observations of the explosion. There is much to learn from such a simulation which will allow us to identify potential blind spots and bottlenecks in the process and to mitigate them. For example, the distribution of contributed observations could allow us to identify regions of the world where more engagement between SNEWS and the community is needed. We hope that these drills will also provide valuable feedback to the astronomical community and empower it to identify potential areas for improved training or resource development regarding these types of observations.

SNEWS aims to provide the earliest warning of an imminent galactic supernova, and our ability as a community to identify its precise location in the sky as soon as the optical signal arrives will rely on a global corps of amateur astronomers and their observational expertise. Such timely localization will be vitally important for maximizing the scientific potential of this rare event. Engaging with the amateur astronomer community and providing the training and access to resources necessary to carry out this vital task is essential to the mission of SNEWS.

8. Summary

The SuperNova Early Warning System is one of the oldest multi-messenger astronomy networks, set up to provide advance warning of the next galactic core collapse supernova by forming a coincidence between multiple neutrino detectors around the world. However, it is also a system which has not yet made a live observation, because such supernovae occur only a few times per century. Today, multi-messenger astronomy is a burgeoning field across many messengers, and experience gained from successes in simultaneous detection of gamma ray bursts, gravitational waves, and ultra-high energy neutrinos can be applied to creating a new "SNEWS 2.0" network which will deliver more neutrino-based information and do so reliably and promptly, to enable the best science possible from the next nearby supernova.

9. Acknowledgements

This work is supported by the National Science Foundation "Windows on the Universe: The Era of Multi-Messenger Astrophysics" program: "WoU-MMA: Collaborative Research: A Next-Generation SuperNova Early Warning System for Multimessenger Astronomy" through grants 1914448, 1914409, 1914447, 1914418, 1914410, 1914416, and 1914426; and via the "HDR-Harnessing the Data Revolution" program, grant 1940209. Participation of individual researchers has been supported by funds from the European Union's Horizon 2020 Research and Innovation Programme under the Marie

REFERENCES

Sklodowska-Curie grant agreement no. 754496, and research grant number 2017W4HA7S "NAT-NET: Neutrino and Astroparticle Theory Network" under the program PRIN 2017 funded by the Italian Ministero dell'Istruzione, dell'Universita' e della Ricerca (MIUR).

References

- Pietro Antonioli et al. SNEWS: The Supernova Early Warning System. New J. Phys., 6:114, 2004. doi:10.1088/1367-2630/6/1/114.
- B. P. Abbott et al. Multi-messenger Observations of a Binary Neutron Star Merger. Astrophys. J., 848(2):L12, 2017a. doi:10.3847/2041-8213/aa91c9.
- M. G. Aartsen et al. Multimessenger observations of a flaring blazar coincident with high-energy neutrino IceCube-170922A. *Science*, 361(6398):eaat1378, 2018. doi:10.1126/science.aat1378.
- Karolina Rozwadowska, Francesco Vissani, and Enrico Cappellaro. On the rate of core collapse supernovae in the milky way. New Astron., 83:101498, 2021. doi:10.1016/j.newast.2020.101498.
- S. D. Barthelmy, P. Butterworth, T. L. Cline, N. Gehrels, G. J. Fishman, C. Kouveliotou, and C. A. Meegan. BACODINE, the Real-Time BATSE Gamma-Ray Burst Coordinates Distribution Network. *Astrophysics and Space Science*, 231(1-2):235-238, September 1995. doi:10.1007/BF00658623. URL https://gcn.gsfc. nasa.gov/.
- K. Scholberg. The SuperNova Early Warning System. Astron. Nachr., 329:337–339, 2008. doi:10.1002/asna.200710934.
- D. Akimov et al. Observation of Coherent Elastic Neutrino-Nucleus Scattering. *Science*, 357(6356):1123–1126, 2017. doi:10.1126/science.aao0990.
- Rafael F. Lang, Christopher McCabe, Shayne Reichard, Marco Selvi, and Irene Tamborra. Supernova neutrino physics with xenon dark matter detectors: A timely perspective. *Phys. Rev.*, D94(10):103009, 2016. doi:10.1103/PhysRevD.94.103009.
- Sovan Chakraborty, Pijushpani Bhattacharjee, and Kamales Kar. Observing supernova neutrino light curve in future dark matter detectors. *Phys. Rev.*, D89(1):013011, 2014. doi:10.1103/PhysRevD.89.013011.
- E. Aprile et al. Observation and applications of single-electron charge signals in the XENON100 experiment. J. Phys., G41:035201, 2014. doi:10.1088/0954-3899/41/3/035201.
- P. Sorensen. Electron train backgrounds in liquid xenon dark matter search detectors are indeed due to thermalization and trapping. arXiv: Instrumentation and Detectors, 2017.
- P. Sorensen and K. Kamdin. Two distinct components of the delayed single electron noise in liquid xenon emission detectors. JINST, 13(02):P02032, 2018. doi:10.1088/1748-0221/13/02/P02032.

- A. Odrzywolek, Marcin Misiaszek, and M. Kutschera. Detection possibility of the pair
 annihilation neutrinos from the neutrino cooled pre-supernova star. Astropart. Phys., 21:303-313, 2004a. doi:10.1016/j.astropartphys.2004.02.002.
- Chinami Kato, Hiroki Nagakura, Shun Furusawa, Koh Takahashi, Hideyuki Umeda, Takashi Yoshida, Koji Ishidoshiro, and Shoichi Yamada. Neutrino emissions in all flavors up to the pre-bounce of massive stars and the possibility of their detections. Astrophys. J., 848(1):48, 2017. doi:10.3847/1538-4357/aa8b72.
- Kelly M. Patton, Cecilia Lunardini, and Robert J. Farmer. Presupernova neutrinos: realistic emissivities from stellar evolution. Astrophys. J., 840(1):2, 2017. doi:10.3847/1538-4357/aa6ba8.
- K. Asakura et al. KamLAND Sensitivity to Neutrinos from Pre-Supernova Stars. Astrophys. J., 818(1):91, 2016. doi:10.3847/0004-637X/818/1/91.
- Shirley Weishi Li, Luke F. Roberts, and John F. Beacom. Exciting Prospects for Detecting Late-Time Neutrinos from Core-Collapse Supernovae. arXiv e-prints, art. arXiv:2008.04340, August 2020.
- John F. Beacom and Mark R. Vagins. Antineutrino Spectroscopy with Large Water Čerenkov Detectors. *Phys.Rev.Lett.*, 93(17):171101, October 2004. doi:10.1103/PhysRevLett.93.171101.
- Nirmal Raj, Volodymyr Takhistov, and Samuel J. Witte. Presupernova neutrinos in large dark matter direct detection experiments. *Phys. Rev. D*, 101(4):043008, 2020. doi:10.1103/PhysRevD.101.043008.
- C. Simpson et al. Sensitivity of Super-Kamiokande with Gadolinium to Low Energy Anti-neutrinos from Pre-supernova Emission. Astrophys. J., 885:133, 2019. doi:10.3847/1538-4357/ab4883.
- Hui-Ling Li, Yu-Feng Li, Liang-Jian Wen, and Shun Zhou. Prospects for Pre-supernova Neutrino Observation in Future Large Liquid-scintillator Detectors. JCAP, 05:049, 2020. doi:10.1088/1475-7516/2020/05/049.
- Chinami Kato, Milad Delfan Azari, Shoichi Yamada, Koh Takahashi, Hideyuki Umeda, Takashi Yoshida, and Koji Ishidoshiro. Pre-supernova Neutrino Emissions from ONe Cores in the Progenitors of Core-collapse Supernovae: Are They Distinguishable from Those of Fe Cores? Astrophys. J., 808(2):168, August 2015. doi:10.1088/0004-637X/808/2/168.
- Takashi Yoshida, Koh Takahashi, Hideyuki Umeda, and Koji Ishidoshiro. Presupernova neutrino events relating to the final evolution of massive stars. *Phys. Rev. D*, 93(12): 123012, Jun 2016. doi:10.1103/PhysRevD.93.123012.
- Ko Nakamura et al. Multi-messenger signals of long-term core-collapse supernova simulations : synergetic observation strategies. Mon. Not. Roy. Astron. Soc., 461 (3):3296-3313, 2016. doi:10.1093/mnras/stw1453.

Shunsaku Horiuchi and James P Kneller. What can be learned from a

future supernova neutrino detection? J. Phys., G45(4):043002, 2018. doi:10.1088/1361-6471/aaa90a.

- Ken'ichiro Nakazato and Hideyuki Suzuki. A New Approach to Mass and Radius of Neutron Stars with Supernova Neutrinos. Astrophys. J., 891:156, 2020. doi:10.3847/1538-4357/ab7456.
- MacKenzie L. Warren, Sean M. Couch, Evan P. O'Connor, and Viktoriya Morozova. Constraining Properties of the Next Nearby Core-collapse Supernova with Multimessenger Signals. Astrophys. J., 898(2):139, 2020. doi:10.3847/1538-4357/ab97b7.
- H. Th. Janka. Neutrino-driven Explosions. 2 2017. doi:10.1007/978-3-319-21846-5_109.
- Kei Kotake. Multiple physical elements to determine the gravitational-wave signatures of core-collapse supernovae. Comptes Rendus Physique, 14:318–351, 2013. doi:10.1016/j.crhy.2013.01.008.
- Viktoriya Morozova, David Radice, Adam Burrows, and David Vartanyan. The gravitational wave signal from core-collapse supernovae. Astrophys. J., 861(1):10, 2018. doi:10.3847/1538-4357/aac5f1.
- Kazuhiro Hayama, Takami Kuroda, Kei Kotake, and Tomoya Takiwaki. Circular polarization of gravitational waves from non-rotating supernova cores: a new probe into the pre-explosion hydrodynamics. *Mon. Not. Roy. Astron. Soc.*, 477(1):L96–L100, 2018. doi:10.1093/mnrasl/sly055.
- Ernazar Abdikamalov, Giulia Pagliaroli, and David Radice. Gravitational Waves from Core-Collapse Supernovae. 10 2020.
- G. Pagliaroli, F. Vissani, E. Coccia, and W. Fulgione. Neutrinos from Supernovae as a Trigger for Gravitational Wave Search. *Phys. Rev. Lett.*, 103:031102, 2009a. doi:10.1103/PhysRevLett.103.031102.
- Francis Halzen and Georg G. Raffelt. Reconstructing the supernova bounce time with neutrinos in IceCube. Phys. Rev. D, 80:087301, 2009. doi:10.1103/PhysRevD.80.087301.
- David Radice, Viktoriya Morozova, Adam Burrows, David Vartanyan, and Hiroki Nagakura. Characterizing the Gravitational Wave Signal from Core-Collapse Supernovae. Astrophys. J. Lett., 876(1):L9, 2019. doi:10.3847/2041-8213/ab191a.
- A. M. Soderberg et al. An Extremely Luminous X-ray Outburst Marking the Birth of a Normal Supernova. *Nature*, 453:469–474, 2008. doi:10.1038/nature06997.
- S. Gezari et al. GALEX and Pan-STARRS1 Discovery of SN IIP 2010aq: The First Few Days After Shock Breakout in a Red Supergiant Star. Astrophys. J., 720:L77–L81, 2010. doi:10.1088/2041-8205/720/1/L77.
- M. C. Bersten et al. A surge of light at the birth of a supernova. *Nature*, 554(7693): 497–499, 2018. doi:10.1038/nature25151.
- G. Robert Brakenridge. Solar system exposure to supernova γ radiation. International Journal of Astrobiology, page 1–14, 2020. doi:10.1017/S1473550420000348.

- A J Timothy Jull, Irina Panyushkina, Fusa Miyake, Kimiaki Masuda, Toshio Nakamura, Takumi Mitsutani, Todd E Lange, Richard J Cruz, Chris Baisan, Robert Janovics, and et al. More rapid 14c excursions in the tree-ring record: A record of different kind of solar activity at about 800 bc? *Radiocarbon*, 60(4):1237–1248, 2018. doi:10.1017/RDC.2018.53.
- W. D. Arnett, John N. Bahcall, R. P. Kirshner, S. and E. Woosley. Supernova 1987A. Ann. Rev.Astron. Astrophys., 27:629-700,1989. doi:10.1146/annurev.aa.27.090189.003213.
- Lisa Ensman and Adam Burrows. Shock breakout in SN1987A. *Astrophys. J.*, 393:742, 1992. doi:10.1086/171542.
- D. Maoz, F. Mannucci, and G. Nelemans. Observational Clues to the Progenitors of Type Ia Supernovae. Ann. Rev. Astron. & Astrophys., 52:107–170, August 2014. doi:10.1146/annurev-astro-082812-141031.
- P. Ruiz-Lapuente. New approaches to SNe Ia progenitors. New Astr. Rev., 62:15–31, October 2014. doi:10.1016/j.newar.2014.08.002.
- A. M. Khokhlov. Delayed detonation model for type IA supernovae. Astron. & Astrophys., 245:114–128, May 1991.
- T. Plewa, A. C. Calder, and D. Q. Lamb. Type Ia Supernova Explosion: Gravitationally Confined Detonation. Astrophys. J. Lett., 612:L37–L40, September 2004. doi:10.1086/424036.
- E. Bravo and D. García-Senz. Beyond the Bubble Catastrophe of Type Ia Supernovae: Pulsating Reverse Detonation Models. Astrophys. J. Lett., 642:L157–L160, May 2006. doi:10.1086/504713.
- W. Hillebrandt, M. Kromer, F. K. Röpke, and A. J. Ruiter. Towards an understanding of Type Ia supernovae from a synthesis of theory and observations. *Frontiers of Physics*, 8:116–143, April 2013. doi:10.1007/s11467-013-0303-2.
- A. Odrzywolek and T. Plewa. Probing thermonuclear supernova explosions with neutrinos. A&A, 529:A156, May 2011. doi:10.1051/0004-6361/201015133.
- W. P. Wright, G. Nagaraj, J. P. Kneller, K. Scholberg, and I. R. Seitenzahl. Neutrinos from type Ia supernovae: The deflagration-to-detonation transition scenario. *Phys. Rev. D*, 94(2):025026, July 2016. doi:10.1103/PhysRevD.94.025026.
- W. P. Wright, J. P. Kneller, S. T. Ohlmann, F. K. Röpke, K. Scholberg, and I. R. Seitenzahl. Neutrinos from type Ia supernovae: The gravitationally confined detonation scenario. *Phys. Rev. D*, 95(4):043006, February 2017. doi:10.1103/PhysRevD.95.043006.
- Scott M. Adams, C. S. Kochanek, John F. Beacom, Mark R. Vagins, and K. Z. Stanek. Observing the Next Galactic Supernova. Astrophys. J., 778:164, 2013. doi:10.1088/0004-637X/778/2/164.
- A. Heger and S. E. Woosley. The Nucleosynthetic Signature of Population III. Astrophys. J., 567:532–543, March 2002. doi:10.1086/338487.

- Z. Barkat, G. Rakavy, and N. Sack. Dynamics of Supernova Explosion Resulting from Pair Formation. *Physical Review Letters*, 18:379–381, March 1967. doi:10.1103/PhysRevLett.18.379.
- G. Rakavy and G. Shaviv. Instabilities in Highly Evolved Stellar Models. Astrophys. J., 148:803, June 1967. doi:10.1086/149204.
- Gary S. Fraley. Supernovae explosions induced by pair-production instability. Astrophysics and Space Science, 2(1):96–114, 1968. ISSN 1572-946X. doi:10.1007/BF00651498. URL http://dx.doi.org/10.1007/BF00651498.
- Nathan Smith et al. The brightest supernova ever recorded, powered by the death of an extremely massive star. Astrophys. J., 666:1116–1128, 2007. doi:10.1086/519949.
- A. Gal-Yam et al. Supernova 2007bi as a pair-instability explosion. *Nature*, 462:624–627, December 2009. doi:10.1038/nature08579.
- J. Cooke et al. Superluminous supernovae at redshifts of 2.05 and 3.90. *Nature*, 491: 228–231, November 2012. doi:10.1038/nature11521.
- R. Lunnan et al. PS1-14bj: A Hydrogen-Poor Superluminous Supernova with a Long Rise and Slow Decay. Astrophys. J., 831(2):144, 2016. doi:10.3847/0004-637X/831/2/144.
- N. Langer, C. A. Norman, A. de Koter, J. S. Vink, M. Cantiello, and S.-C. Yoon. Pair creation supernovae at low and high redshift. A&A, 475:L19–L23, November 2007. doi:10.1051/0004-6361:20078482.
- C. Georgy, G. Meynet, S. Ekström, G. A. Wade, V. Petit, Z. Keszthelyi, and R. Hirschi. Possible pair-instability supernovae at solar metallicity from magnetic stellar progenitors. *Astronomy & Astrophysics*, 599:L5, March 2017. doi:10.1051/0004-6361/201730401.
- Warren P. Wright, Matthew S. Gilmer, Carla Fröhlich, and James P. Kneller. Neutrino signal from pair-instability supernovae. *Phys. Rev. D*, 96:103008, Nov 2017. doi:10.1103/PhysRevD.96.103008. URL https://link.aps.org/doi/10. 1103/PhysRevD.96.103008.
- S. Rosswog and M. Liebendörfer. High-resolution calculations of merging neutron stars
 II. Neutrino emission. Mon. Not. Roy. Astron. Soc., 342(3):673-689, Jul 2003. doi:10.1046/j.1365-8711.2003.06579.x.
- O. L. Caballero, G. C. McLaughlin, and R. Surman. Detecting neutrinos from black hole-neutron star mergers. *Phys. Rev. D*, 80(12):123004, December 2009. doi:10.1103/PhysRevD.80.123004.
- J. Abadie et al. Predictions for the Rates of Compact Binary Coalescences Observable by Ground-based Gravitational-wave Detectors. *Class. Quant. Grav.*, 27:173001, 2010. doi:10.1088/0264-9381/27/17/173001.
- V. Kalogera et al. The cosmic coalescence rates for double neutron star binaries. The Astrophysical Journal, 601(2):L179–L182, jan 2004a. doi:10.1086/382155. URL https://doi.org/10.1086%2F382155.

- V. Kalogera et al. Erratum: "the cosmic coalescence rates for double neutron star binaries" ([URL ADDRESS="/cgi-bin/resolve?2004apj...6011.179k" STA-TUS="OKAY"]ApJ, 601, 1179 [2004][/URL]). The Astrophysical Journal, 614(2): L137-L138, oct 2004b. doi:10.1086/425868. URL https://doi.org/10.1086% 2F425868.
- Koutarou Kyutoku and Kazumi Kashiyama. Detectability of thermal neutrinos from binary-neutron-star mergers and implication to neutrino physics. *Phys. Rev.*, D97 (10):103001, 2018. doi:10.1103/PhysRevD.97.103001.
- Zidu Lin and Cecilia Lunardini. Observing cosmological binary mergers with next generation neutrino and gravitational wave detectors. *Phys. Rev. D*, 101(2):023016, 2020. doi:10.1103/PhysRevD.101.023016.
- M. Punturo et al. The Einstein Telescope: third-generation А grav-Grav., itational wave observatory. Class. Quant. 27:194002, 2010.doi:10.1088/0264-9381/27/19/194002.
- Benjamin P Abbott et al. Exploring the Sensitivity of Next Generation Gravitational Wave Detectors. Class. Quant. Grav., 34(4):044001, 2017b. doi:10.1088/1361-6382/aa51f4.
- John F. Beacom and P. Vogel. Can a supernova be located by its neutrinos? *Phys. Rev.*, D60:033007, 1999. doi:10.1103/PhysRevD.60.033007.
- T. Mühlbeier et al. Revisiting the Triangulation Method for Pointing to Supernova and Failed Supernova with Neutrinos. *Phys. Rev.*, D88:085010, 2013. doi:10.1103/PhysRevD.88.085010.
- Vedran Brdar, Manfred Lindner, and Xun-Jie Xu. Neutrino astronomy with supernova neutrinos. JCAP, 1804(04):025, 2018. doi:10.1088/1475-7516/2018/04/025.
- N.B. Linzer and K. Scholberg. Triangulation Pointing to Core-Collapse Supernovae with Next-Generation Neutrino Detectors. *Phys. Rev. D*, 100(10):103005, 2019. doi:10.1103/PhysRevD.100.103005.
- Christopher W. Walter, Daniel M. Scolnic, and Anže Slosar. LSST Target of Opportunity proposal for locating a core collapse supernova in our galaxy triggered by a neutrino supernova alert. *arXiv e-prints*, art. arXiv:1901.01599, Jan 2019.
- R. Tomas, D. Semikoz, G.G. Raffelt, M. Kachelriess, and A.S. Dighe. Supernova pointing with low-energy and high-energy neutrino detectors. *Phys. Rev. D*, 68:093013, 2003. doi:10.1103/PhysRevD.68.093013.
- K. Abe et al. Real-Time Supernova Neutrino Burst Monitor at Super-Kamiokande. *Astropart. Phys.*, 81:39–48, 2016. doi:10.1016/j.astropartphys.2016.04.003.
- K. Abe et al. Hyper-Kamiokande Design Report. 2018.
- Babak Abi et al. Deep Underground Neutrino Experiment (DUNE), Far Detector Technical Design Report, Volume II DUNE Physics. 2 2020a.
- Alessandro Strumia and Francesco Vissani. Precise quasielastic neutrino/nucleon section. *Phys. Lett.*, B564:42–54, 2003. doi:10.1016/S0370-2693(03)00616-6.

- M. Apollonio et al. Determination of neutrino incoming direction in the CHOOZ experiment and supernova explosion location by scintillator detectors. *Phys. Rev.*, D61:012001, 2000. doi:10.1103/PhysRevD.61.012001.
- V. Fischer et al. Prompt directional detection of galactic supernova by combining large liquid scintillator neutrino detectors. JCAP, 08:032, 2015. doi:10.1088/1475-7516/2015/08/032.
- C. Aberle, A. Elagin, H. J. Frisch, M. Wetstein, and L. Winslow. Measuring Directionality in Double-Beta Decay and Neutrino Interactions with Kiloton-Scale Scintillation Detectors. JINST, 9:P06012, 2014. doi:10.1088/1748-0221/9/06/P06012.
- J. Caravaca, F. B. Descamps, B. J. Land, J. Wallig, M. Yeh, and G. D. Orebi Gann. Experiment to demonstrate separation of Cherenkov and scintillation signals. *Phys. Rev.*, C95(5):055801, 2017. doi:10.1103/PhysRevC.95.055801.
- Zhe Wang and Shaomin Chen. Observing the Potassium Geoneutrinos with Liquid Scintillator Cherenkov Neutrino Detectors. *Chin. Phys.*, C44(3):033001, 2020. doi:10.1088/1674-1137/44/3/033001.
- Steven D. Biller, Edward J. Leming, and Josephine L. Paton. Slow Fluors for Highly Effective Separation of Cherenkov Light in Liquid Scintillators. Nucl. Instrum. Meth. A, 972:164106, 2020. doi:10.1016/j.nima.2020.164106.
- Tanner Kaptanoglu, Meng Luo, and Josh Klein. Cherenkov and Scintillation Light Separation Using Wavelength in LAB Based Liquid Scintillator. JINST, 14(05): T05001, 2019. doi:10.1088/1748-0221/14/05/T05001.
- Tanner Kaptanoglu, Meng Luo, Ben Land, Amanda Bacon, and Josh Klein. Spectral Photon Sorting For Large-Scale Cherenkov and Scintillation Detectors. *Phys. Rev. D*, 101(7):072002, 2020. doi:10.1103/PhysRevD.101.072002.
- Lorenz Hudepohl. Neutrinos from the Formation, Cooling and Black Hole Collapse of Neutron Stars. PhD thesis, Technische Universitat Munchen, Germany, 2014. URL http://hdl.handle.net/11858/00-001M-0000-0024-673D-3.
- A. Coleiro, M. Colomer Molla, D. Dornic, M. Lincetto, and V. Kulikovskiy. Combining neutrino experimental light-curves for pointing to the next Galactic Core-Collapse Supernova. *Eur. Phys. J. C*, 80:856, 2020. doi:10.1140/epjc/s10052-020-8407-7.
- Rasmus S.L. Hansen, Manfred Lindner, and Oliver Scholer. Timing the neutrino signal of a Galactic supernova. *Phys. Rev. D*, 101(12):123018, 2020. doi:10.1103/PhysRevD.101.123018.
- Andrzej Odrzywolek, M. Misiaszek, and M. Kutschera. Neutrinos from pre-supernova star. Acta Phys. Polon. B, 35:1981, 2004b.
- Andrzej Odrzywolek and Alexander Heger. Neutrino signatures of dying massive stars: From main sequence to the neutron star. *Acta Phys. Polon. B*, 41:1611–1628, 2010.
- Kelly M. Patton, Cecilia Lunardini, Robert J. Farmer, and F. X. Timmes. Neutrinos from Beta Processes in a Presupernova: Probing the Isotopic Evolution of a Massive Star. Astrophys. J., 851(1):6, Dec 2017. doi:10.3847/1538-4357/aa95c4.

- Mainak Mukhopadhyay, Cecilia Lunardini, F.X. Timmes, and Kai Zuber. Presupernova neutrinos: directional sensitivity and prospects for progenitor identification. Astrophys. J., 899(2):153, 2020. doi:10.3847/1538-4357/ab99a6.
- B. Müller et al. Three-Dimensional Simulations of Neutrino-Driven Core-Collapse Supernovae from Low-Mass Single and Binary Star Progenitors. Mon. Not. Roy. Astron. Soc., 484(3):3307-3324, 2019. doi:10.1093/mnras/stz216.
- Philip Chang et al. Cyberinfrastructure Requirements to Enhance Multi-messenger Astrophysics. 3 2019.
- M. W. E. Smith, D. B. Fox, D. F. Cowen, P. Mészáros, G. Tešić, J. Fixelle, I. Bartos, P. Sommers, Abhay Ashtekar, G. Jogesh Babu, S. D. Barthelmy, S. Coutu, T. DeYoung, A. D. Falcone, Shan Gao, B. Hashemi, A. Homeier, S. Márka, B. J. Owen, and I. Taboada. The Astrophysical Multimessenger Observatory Network (AMON). Astroparticle Physics, 45:56–70, May 2013. doi:10.1016/j.astropartphys.2013.03.003.
- Eric C. Bellm, Shrinivas R. Kulkarni, Matthew J. Graham, Richard Dekany, Roger M. Smith, Reed Riddle, Frank J. Masci, George Helou, Thomas A. Prince, Scott M. Adams, C. Barbarino, Tom Barlow, James Bauer, Ron Beck, Justin Belicki, Rahul Biswas, Nadejda Blagorodnova, Dennis Bodewits, Bryce Bolin, Valery Brinnel, Tim Brooke, Brian Bue, Mattia Bulla, Rick Burruss, S. Bradley Cenko, Chan-Kao Chang, Andrew Connolly, Michael Coughlin, John Cromer, Virginia Cunningham, Kishalay De, Alex Delacroix, Vandana Desai, Dmitry A. Duev, Gwendolyn Eadie, Tony L. Farnham, Michael Feeney, Ulrich Feindt, David Flynn, Anna Franckowiak, S. Frederick, C. Fremling, Avishay Gal-Yam, Suvi Gezari, Matteo Giomi, Daniel A. Goldstein, V. Zach Golkhou, Ariel Goobar, Steven Groom, Eugean Hacopians, David Hale, John Henning, Anna Y. Q. Ho, David Hover, Justin Howell, Tiara Hung, Daniela Huppenkothen, David Imel, Wing-Huen Ip, Zeljko Ivezić, Edward Jackson, Lynne Jones, Mario Juric, Mansi M. Kasliwal, S. Kaspi, Stephen Kaye, Michael S. P. Kelley, Marek Kowalski, Emily Kramer, Thomas Kupfer, Walter Landry, Russ R. Laher, Chien-De Lee, Hsing Wen Lin, Zhong-Yi Lin, Ragnhild Lunnan, Matteo Giomi, Ashish Mahabal, Peter Mao, Adam A. Miller, Serge Monkewitz, Patrick Murphy, Chow-Choong Ngeow, Jakob Nordin, Peter Nugent, Eran Ofek, Maria T. Patterson, Bryan Penprase, Michael Porter, Ludwig Rauch, Umaa Rebbapragada, Dan Reiley, Mickael Rigault, Hector Rodriguez, Jan van Roestel, Ben Rusholme, Jakob van Santen, S. Schulze, David L. Shupe, Leo P. Singer, Maayane T. Soumagnac, Robert Stein, Jason Surace, Jesper Sollerman, Paula Szkody, F. Taddia, Scott Terek, Angela Van Sistine, Sjoert van Velzen, W. Thomas Vestrand, Richard Walters, Charlotte Ward, Quan-Zhi Ye, Po-Chieh Yu, Lin Yan, and Jeffry Zolkower. The Zwicky Transient Facility: System Overview, Performance, and First Results. Publications of the Astronomical Society of the Pacific, 131(995):018002, January 2019. doi:10.1088/1538-3873/aaecbe.

Anna M. Moore, Mansi M. Kasliwal, Christopher R. Gelino, Jacob E. Jencson, Mike I.

Jones, J. Davy Kirkpatrick, Ryan M. Lau, Eran Ofek, Yuri Petrunin, Roger Smith, Valery Terebizh, Eric Steinbring, and Lin Yan. Unveiling the dynamic infrared sky with Gattini-IR. In *Ground-based and Airborne Telescopes VI*, volume 9906 of *Society* of Photo-Optical Instrumentation Engineers (SPIE) Conference Series, page 99062C, August 2016. doi:10.1117/12.2233694.

- M. M. Kasliwal, C. Cannella, A. Bagdasaryan, T. Hung, U. Feindt, L. P. Singer, M. Coughlin, C. Fremling, R. Walters, D. Duev, R. Itoh, and R. M. Quimby. The GROWTH Marshal: A Dynamic Science Portal for Time-domain Astronomy. *Publications of the Astronomical Society of the Pacific*, 131(997):038003, March 2019. doi:10.1088/1538-3873/aafbc2.
- S. Agayeva, S. Alishov, S. Antier, V. R. Ayvazian, J. M. Bai, A. Baransky, K. Barynova, S. Basa, S. Beradze, E. Bertin, J. Berthier, M. Blažek, M. Boër, O. Burkhonov, A. Burrell, A. Cailleau, B. Chabert, J. C. Chen, N. Christensen, A. Coleiro, D. Corre, M. W. Coughlin, D. Coward, H. Crisp, C. Delattre, T. Dietrich, J. G. Ducoin, P. A. Duverne, L. Eymar, P. Fock-Hang, B. Gendre, P. Hello, E. J. Howell, R. Ya. Inasaridze, N. Ismailov, D. A. Kann, G. V. Kapanadze, S. Karpov, A. Klotz, N. Kochiashvili, C. Lachaud, N. Leroy, A. Le Van Su, W. X. Li, W. L. Lin, P. Lognone, G. Marchal-Duval, R. Marron, M. Mašek, J. Mo, J. A. Moore, D. Morris, R. Natsvlishvili, K. Noysena, N. B. Orange, S. Perrigault, A. Peyrot, M. Prouza, T. Sadibekova, D. Samadov, A. Simon, C. Stachie, J. P. Teng, P. Thierry, C. C. Thöne, Y. Tillayev, D. Turpin, A. de Ugarte Postigo, F. Vachier, M. Vardosanidze, V. Vasylenko, Z. Vidadi, C. J. Wang, X. F. Wang, S. Y. Yan, J. C. Zhang, J. J. Zhang, and X. H. Zhang. Grandma: a network to coordinate them all. arXiv e-prints, art. arXiv:2008.03962, August 2020.
- F. Vissani, G. Pagliaroli, and F. Rossi-Torres. The use of supernova neutrinos to monitor the collapse, to search for gravity waves, to probe neutrino masses. 2010. doi:10.1142/S0218271811019888. [Int. J. Mod. Phys.D20,1873(2011)].
- Niharika Sravan, Dan Milisavljevic, Jack M. Reynolds, Geoffrey Lentner, and Mark Linvill. Real-time, Value-driven Data Augmentation in the Era of LSST. Astrophysical Journal, 893(2):127, April 2020. doi:10.3847/1538-4357/ab8128.
- M.A Acero et al. Supernova neutrino detection in NOvA. Journal of Cosmology and Astroparticle Physics, 2020(10):014-014,Oct 2020.doi:10.1088/1475-7516/2020/10/014.
- N.Yu. Agafonova et al. On-line recognition of neutrino supernova LVD bursts inthe detector. Astropart. Phys.,28:516-522,2008.doi:10.1016/j.astropartphys.2007.09.005.
- Hanyu Wei, Logan Lebanowski, Fei Li, Zhe Wang, and Shaomin Chen. Design, characterization, and sensitivity of the supernova trigger system at Daya Bay. *Astropart. Phys.*, 75:38–43, 2016. doi:10.1016/j.astropartphys.2015.10.011.
- Weidong Li et al. Nearby Supernova Rates from the Lick Observatory Supernova Search. II. The Observed Luminosity Functions and Fractions of Supernovae

- in a Complete Sample. Mon. Not. Roy. Astron. Soc., 412:1441, 2011. doi:10.1111/j.1365-2966.2011.18160.x.
- Y. Fukuda et al. The Super-Kamiokande detector. Nucl. Instrum. Meth., A501:418–462, 2003. doi:10.1016/S0168-9002(03)00425-X.
- Stephane Zsoldos. Large area photo-detection system using 3" PMTs for the Hyper-Kamiokande Outer-Detector. J. Phys. Conf. Ser., 1468(1):012240, 2020. doi:10.1088/1742-6596/1468/1/012240.
- Jost Migenda. Supernova Model Discrimination with Hyper-Kamiokande. PhD thesis, 2020.
- M. G. Aartsen et al. The IceCube Neutrino Observatory: Instrumentation and Online Systems. JINST, 12(03):P03012, 2017. doi:10.1088/1748-0221/12/03/P03012.
- R. Abbasi et al. IceCube Sensitivity for Low-Energy Neutrinos from Nearby Supernovae. Astron. Astrophys., 535:A109, 2011. doi:10.1051/0004-6361/201117810e, 10.1051/0004-6361/201117810. [Erratum: Astron. Astrophys.563,C1(2014)].
- Robert Cross et al. Eleven Year Search for Supernovae with the IceCube Neutrino Observatory. In Proceedings of the 36th International Cosmic Ray Conference (ICRC2019), 2019.
- Lutz Köpke. Improved Detection of Supernovae with the IceCube Observatory. J. Phys. Conf. Ser., 1029(1):012001, 2018. doi:10.1088/1742-6596/1029/1/012001.
- Robert Cross and Segev BenZvi. Searching for Arbitrary Low-Energy Neutrino Transients with IceCube. *PoS*, ICRC2017:936, 2018. doi:10.22323/1.301.0936.
- Aya Ishihara. The IceCube Upgrade Design and Science Goals. In Proceedings of the 36th International Cosmic Ray Conference (ICRC2019), 2019.
- Lew Classen et al. A multi-PMT Optical Module for the IceCube Upgrade. In *Proceedings of the 36th International Cosmic Ray Conference (ICRC2019)*, 2019.
- Cristian Jesus Lozano Mariscal. Sensitivity of multi-PMT optical modules to MeV supernova neutrinos in South Pole ice. In *Proceedings of the XXVIII International Conference on Neutrino Physics and Astrophysics (Neutrino2018)*, 2018.
- M. G. Aartsen et al. Neutrino astronomy with the next generation IceCube Neutrino Observatory. 2019.
- S Adrián-Martínez, , and others , KM3NeT Collaboration. Letter of intent for km3net 2.0. J of Phys. G, 43:084001, 2016.
- S Adrián-Martínez, , and others , KM3NeT Collaboration. Dependence of atmospheric muon flux on seawater depth measured with the first km3net detection units. *Eur. Phys. J. C*, 80:99, 2020.
- M.Colomer, M.Lincetto, and others, KM3NeT Collaboration. Offline performance studies and first real-time results on CCSN neutrinos with KM3NeT. *PoS(ICRC2019)857*, 2019.

- E. N. Alekseev, L. N. Alekseeva, V. I. Volchenko, and I. V. Krivosheina. Possible Detection of a Neutrino Signal on 23 February 1987 at the Baksan Underground Scintillation Telescope of the Institute of Nuclear Research. *JETP Lett.*, 45:589–592, 1987.
- Yu F. Novoseltsev, M.M. Boliev, I.M. Dzaparova, M.M. Kochkarov, A.N. Kurenya, R.V. Novoseltseva, V.B. Petkov, P.S. Striganov, and A.F. Yanin. Supernova Neutrino Burst Monitor at the Baksan Underground Scintillation Telescope. Astropart. Phys., 117: 102404, 2020. doi:10.1016/j.astropartphys.2019.102404.
- V.B. Petkov et al. Baksan large volume scintillation telescope: a current status. J. Phys. Conf. Ser., 1468(1):012244, 2020. doi:10.1088/1742-6596/1468/1/012244.
- M. Aglietta et al. The Most powerful scintillator supernovae detector: LVD. Nuovo Cim. A, 105:1793–1804, 1992. doi:10.1007/BF02740929.
- N.Yu. Agafonova et al. Implication for the core-collapse supernova rate from 21 years of data of the large volume detector. *The Astrophysical Journal*, 802:47, 2015. doi:10.1088/0004-637X/802/1/47.
- Giulia Pagliaroli et al. Improved analysis of SN1987A antineutrino events. Astr. Phys., 31:163, 2009b. doi:10.1016/j.astropartphys.2008.12.010.
- G. Alimonti et al. The Borexino detector at the Laboratori Nazionali del Gran Sasso. Nucl. Instrum. Meth., A600:568–593, 2009. doi:10.1016/j.nima.2008.11.076.
- M. Agostini et al. Comprehensive geoneutrino analysis with Borexino. *Phys. Rev.*, D101 (1):012009, 2020. doi:10.1103/PhysRevD.101.012009.
- M. Agostini et al. Modulations of the Cosmic Muon Signal in Ten Years of Borexino Data. JCAP, 1902:046, 2019. doi:10.1088/1475-7516/2019/02/046.
- Hideyoshi Ozaki and Junpei Shirai. Refurbishment of KamLAND Outer Detector. *PoS*, ICHEP2016:1161, 2017. doi:10.22323/1.282.1161.
- A. Gando et al. Reactor On-Off Antineutrino Measurement with KamLAND. Phys. Rev., D88(3):033001, 2013. doi:10.1103/PhysRevD.88.033001.
- John F. Beacom, Will M. Farr, and Petr Vogel. Detection of Supernova Neutrinos by Neutrino Proton Elastic Scattering. *Phys. Rev.*, D66:033001, 2002. doi:10.1103/PhysRevD.66.033001.
- Basudeb Dasgupta and John F. Beacom. Reconstruction of supernova ν_{μ} , ν_{τ} , anti- ν_{μ} , and anti- ν_{τ} neutrino spectra at scintillator detectors. *Phys. Rev.*, D83:113006, 2011. doi:10.1103/PhysRevD.83.113006.
- A. Gando et al. Measurement of the double-β decay half-life of ¹³⁶Xe with the KamLAND-Zen experiment. Phys. Rev., C85:045504, 2012. doi:10.1103/PhysRevC.85.045504.
- Fengpeng An et al. Neutrino Physics with JUNO. J. Phys., G43(3):030401, 2016. doi:10.1088/0954-3899/43/3/030401.

- X. Fang, Y. Zhang, G.H. Gong, G.F. Cao, T. Lin, C.W. Yang, and W.D. Li. Capability of detecting low energy events in JUNO Central Detector. *JINST*, 15(03):P03020, 2020. doi:10.1088/1748-0221/15/03/P03020.
- Jia-Shu Lu, Yu-Feng Li, and Shun Zhou. Getting the most from the detection of Galactic supernova neutrinos in future large liquid-scintillator detectors. *Phys. Rev.*, D94(2): 023006, 2016. doi:10.1103/PhysRevD.94.023006.
- Hui-Ling Li, Yu-Feng Li, Meng Wang, Liang-Jian Wen, and Shun Zhou. Towards a complete reconstruction of supernova neutrino spectra in future large liquid-scintillator detectors. *Phys. Rev.*, D97(6):063014, 2018. doi:10.1103/PhysRevD.97.063014.
- Hui-Ling Li, Xin Huang, Yu-Feng Li, Liang-Jian Wen, and Shun Zhou. Modelindependent approach to the reconstruction of multiflavor supernova neutrino energy spectra. *Phys. Rev.*, D99(12):123009, 2019. doi:10.1103/PhysRevD.99.123009.
- Davide Pedretti et al. The Global Control Unit for the JUNO Front-End Electronics. Springer Proc. Phys., 212:186–189, 2018. doi:10.1007/978-981-13-1313-4_37.
- S. Andringa et al. Current Status and Future Prospects of the SNO+ Experiment. Adv. High Energy Phys., 2016:6194250, 2016. doi:10.1155/2016/6194250.
- Luca Pattavina, Nahuel Ferreiro Iachellini, and Irene Tamborra. Neutrino observatory based on archaeological lead. *Phys. Rev. D*, 102(6):063001, 2020. doi:10.1103/PhysRevD.102.063001.
- Nirmal Raj. Neutrinos from Type Ia and failed core-collapse supernovae at dark matter detectors. *Phys. Rev. Lett.*, 124(14):141802, 2020. doi:10.1103/PhysRevLett.124.141802.
- P. Agnes et al. DarkSide-50 532-day Dark Matter Search with Low-Radioactivity Argon. Phys. Rev., D98(10):102006, 2018. doi:10.1103/PhysRevD.98.102006.
- R Ajaj et al. "search for dark matter with a 231-day exposure of liquid argon using deap-3600 at snolab", collaboration = "deap". *Phys. Rev. D*, 100:022004, 2019. doi:10.1103/PhysRevD.100.022004.
- P. Agnes et al. Results From the First Use of Low Radioactivity Argon in a Dark Matter Search. *Phys. Rev.*, D93(8):081101, 2016. doi:10.1103/PhysRevD.93.081101, 10.1103/PhysRevD.95.069901. [Addendum: Phys. Rev.D95,no.6,069901(2017)].
- Alessandro Mirizzi et al. Supernova Neutrinos: Production, Oscillations and Detection. *Riv. Nuovo Cim.*, 39(1-2):1, 2016. doi:10.1393/ncr/i2016-10120-8.
- P. Agnes et al. Sensitivity of future liquid argon dark matter search experiments to core-collapse supernova neutrinos. 11 2020.
- D.S. Akerib et al. The LUX-ZEPLIN (LZ) Experiment. Nucl. Instrum. Meth. A, 953: 163047, 2020a. doi:10.1016/j.nima.2019.163047.
- E. Aprile et al. The XENON1T Dark Matter Experiment. Eur. Phys. J., C77(12):881, 2017. doi:10.1140/epjc/s10052-017-5326-3.

- E. Aprile et al. Dark Matter Search Results from a One Ton-Year Exposure of XENON1T. *Phys. Rev. Lett.*, 121(11):111302, 2018. doi:10.1103/PhysRevLett.121.111302.
- E. Aprile et al. Observation of two-neutrino double electron capture in ¹²⁴Xe with XENON1T. *Nature*, 568(7753):532–535, 2019a. doi:10.1038/s41586-019-1124-4.
- E. Aprile et al. The XENON1T Data Acquisition System. JINST, 14(07):P07016, 2019b. doi:10.1088/1748-0221/14/07/P07016.
- E. Aprile et al. Projected WIMP Sensitivity of the XENONnT Dark Matter Experiment. 7 2020.
- D.S. Akerib et al. Projected sensitivity of the LUX-ZEPLIN experiment to the $0\nu\beta\beta$ decay of ¹³⁶Xe. *Phys. Rev. C*, 102(1):014602, 2020b. doi:10.1103/PhysRevC.102.014602.
- D. Khaitan. Supernova neutrino detection in LZ. *JINST*, 13(02):C02024, 2018. doi:10.1088/1748-0221/13/02/C02024.
- J. Aalbers et al. DARWIN: towards the ultimate dark matter detector. *JCAP*, 11:017, 2016. doi:10.1088/1475-7516/2016/11/017.
- R. Acciarri et al. Design and Construction of the MicroBooNE Detector. *JINST*, 12 (02):P02017, 2017. doi:10.1088/1748-0221/12/02/P02017.
- M. Antonello et al. A Proposal for a Three Detector Short-Baseline Neutrino Oscillation Program in the Fermilab Booster Neutrino Beam. 2015.
- P. Abratenko et al. The Continuous Readout Stream of the MicroBooNE Liquid Argon Time Projection Chamber for Detection of Supernova Burst Neutrinos. 8 2020.
- B. Abi et al. Supernova Neutrino Burst Detection with the Deep Underground Neutrino Experiment. 8 2020b.
- G. Gallina et al. Characterization of the Hamamatsu VUV4 MPPCs for nEXO. Nuclear Instruments and Methods in Physics Research Section A: Accelerators, Spectrometers, Detectors and Associated Equipment, 940:371 – 379, 2019. ISSN 0168-9002. doi:https://doi.org/10.1016/j.nima.2019.05.096. URL http://www. sciencedirect.com/science/article/pii/S0168900219308034.
- M. Jewell et al. Characterization of an Ionization Readout Tile for nEXO. Journal of Instrumentation, 13(01):P01006-P01006, jan 2018.
 doi:10.1088/1748-0221/13/01/p01006. URL https://doi.org/10.1088% 2F1748-0221%2F13%2F01%2Fp01006.
- Soud Al Kharusi et al. nEXO Pre-Conceptual Design Report. arXiv:1805.11142, pages 1–182, 08 2018. URL https://arxiv.org/abs/1805.11142.
- J. B. Albert et al. Sensitivity and discovery potential of the proposed nEXO experiment to neutrinoless double-β decay. *Phys. Rev. C*, 97:065503, Jun 2018. doi:10.1103/PhysRevC.97.065503. URL https://link.aps.org/doi/10.1103/ PhysRevC.97.065503.

- Jérôme Gava et al. Dynamical Collective Calculation of Supernova Neutrino Signals. *Phys. Rev. Lett.*, 103:071101, Aug 2009. doi:10.1103/PhysRevLett.103.071101. URL https://link.aps.org/doi/10.1103/PhysRevLett.103.071101.
- K. Abe et al. Detectability of galactic supernova neutrinos coherently scattered on xenon nuclei in XMASS. Astropart. Phys., 89:51-56, 2017. doi:10.1016/j.astropartphys.2017.01.006.
- P. Pirinen, J. Suhonen, and E. Ydrefors. Neutral-current neutrino-nucleus scattering off Xe isotopes. Adv. High Energy Phys., 2018:9163586, 2018. doi:10.1155/2018/9163586.
- S.E. Woosley, A. Heger, and T.A. Weaver. The evolution and explosion of massive stars. *Rev. Mod. Phys.*, 74:1015–1071, 2002. doi:10.1103/RevModPhys.74.1015.
- S.E. Woosley and Alexander Heger. Nucleosynthesis and Remnants in Massive Stars of Solar Metallicity. *Phys. Rept.*, 442:269–283, 2007. doi:10.1016/j.physrep.2007.02.009.
- Evan O'Connor. An Open-Source Neutrino Radiation Hydrodynamics Code for Core-Collapse Supernovae. Astrophys. J. Suppl., 219(2):24, 2015. doi:10.1088/0067-0049/219/2/24.
- A. Beck et al. SNOwGLoBES: SuperNova Observatories with GLoBES. https://github.com/SNOwGLoBES/snowglobes, 2016.
- Sky & Telescope, 2003. See https://skyandtelescope.org/astronomy-news/ test-possible-galactic-supernova/ and https://skyandtelescope.org/ astronomy-news/results-of-nearby-supernova-astroalert-test/.