# **Log(Graph): A Near-Optimal High-Performance Graph Representation**

Maciej Besta<sup>†</sup>, Dimitri Stanojevic, Tijana Zivic, Jagpreet Singh, Maurice Hoerold, Torsten Hoefler<sup>†</sup>
Department of Computer Science, ETH Zurich

†Corresponding authors (maciej.besta@inf.ethz.ch, htor@inf.ethz.ch)

#### **ABSTRACT**

Today's graphs used in domains such as machine learning or social network analysis may contain hundreds of billions of edges. Yet, they are not necessarily stored efficiently, and standard graph representations such as adjacency lists waste a significant number of bits while graph compression schemes such as WebGraph often require time-consuming decompression. To address this, we propose Log(Graph): a graph representation that combines high compression ratios with very low-overhead decompression to enable cheaper and faster graph processing. The key idea is to encode a graph so that the parts of the representation approach or match the respective storage lower bounds. We call our approach "graph logarithmization" because these bounds are usually logarithmic. Our high-performance Log(Graph) implementation based on modern bitwise operations and state-of-the-art succinct data structures achieves high compression ratios as well as performance. For example, compared to the tuned Graph Algorithm Processing Benchmark Suite (GAPBS), it reduces graph sizes by 20-35% while matching GAPBS' performance or even delivering speedups due to reducing amounts of transferred data. It approaches the compression ratio of the established WebGraph compression library while enabling speedups of up to more than  $2\times$ . Log(Graph) can improve the design of various graph processing engines or libraries on single NUMA nodes as well as distributed-memory systems.

## **CCS CONCEPTS**

• Information systems → Data structures; Data access methods; Data layout; Data compression; Storage management; • Theory of computation → Graph algorithms analysis; Data compression; Design and analysis of algorithms; Data structures design and analysis; Mathematical optimization;

#### **KEYWORDS**

graph compression; graph representation; graph layout; parallel graph algorithms; ILP; succinct data structures

This is a full version of a paper published at PACT'18 under the same title

#### Code:

http://spcl.inf.ethz.ch/Research/Performance/LogGraph

#### 1 INTRODUCTION

Large graphs form the basis of many problems in machine learning, social network analysis, and computational sciences [70]. For example, graph clustering is important in discovering relationships in graph data. The sheer size of such graphs, up to hundreds of billions of edges, exacerbates the number of needed memory banks, increases the amount

of data transferred between CPUs and memory, and may lead to I/O accesses while processing graphs. Thus, reducing the size of such graphs is becoming increasingly important.

However, state-of-the-art graph representations and compression schemes, for example the well-known WebGraph [22], use techniques such as reference encoding or interval encoding that may require costly decompression. For example, consider two vertices,  $v_1$  and  $v_2$ , and assume that some of the neighbors of  $v_1$  and  $v_2$  are identical. In reference encoding, these shared neighbors are stored only once, in the adjacency array of either  $v_1$  or  $v_2$ . The other adjacency array contains a pointer to the location of these neighbors in the first array. Such encoding may be nested arbitrarily deeply, leading to pointer chasing. Such schemes may degrade performance of graph accesses (e.g., verifying if an edge exists) that are performance critical operations in various graph algorithms such as triangle counting. An ideal graph representation should not only provide high compression ratios but also reduce or eliminate decompression overheads when accessing a graph.

In this work, we propose Log(Graph): a representation that achieves the above goals. The key idea is to *encode different graph elements using the associated storage lower bounds*. We apply this idea to the popular adjacency array (AA) graph representation and its elements, including vertex IDs, edge weights, offsets, and the whole arrays with offsets and with adjacency data. We call this approach "graph logarithmization" as most considered storage lower bounds are *logarithmic* (one needs at least  $\lceil \log |S| \rceil$  bits to store an object from a set S). We illustrate that the main advantage of this approach is its *very low overhead of decompression* combined with *high compression ratios*. For example, the compression ratio of Log(Graph) is often negligibly lower than that of WebGraph. Yet, processing these graphs with algorithms such as BFS or PageRank is faster (up to  $>2\times$ ) when using the Log(Graph) schemes.

Simultaneously, we illustrate that one must be careful when selecting an element of AA to logarithmize. For example, a straightforward bit packing scheme [3, 94], in which one uses

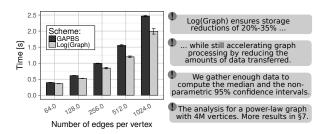


Figure 1: Log(Graph) performance with SSSP when compressing vertex IDs (the *local* approach § 3.2.2), compared to the tuned GAPBS [11].

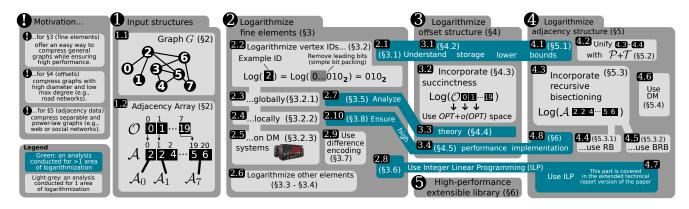


Figure 2: (§ 2) The roadmap of incorporated schemes. The green areas indicate analyzes and themes shared by multiple logarithmization areas.

 $\lceil \log n \rceil$  bits to store a vertex ID from the set of all vertices  $V = \{1,...,n\}$  in a given graph, brings only modest storage reductions, as shown later (§ 7). In this particular case, we separately consider the neighborhood  $N_v$  of each vertex v, and encode any vertex  $w \in N_v$  using  $\lceil \log |N_v| \rceil$  bits.

We motivate Log(Graph) in Figure 1 with example results for the Single Source Shortest Path (SSSP) algorithm. Log(Graph) outperforms a tuned SSSP code from the GAP Benchmark Suite [11], a state-of-the-art graph benchmarking platform, by 20%, while reducing the required storage by 20-35%. Thus, Log(Graph) does *not only compress graphs with negligible preprocessing costs*, but it even *delivers speedups* by combining storage reductions with fast decompression.

To further accelerate Log(Graph) and enhance its compression ratios, we use *modern bitwise operations* to efficiently extract data from its logarithmic encoding. Moreover, we develop an Integer Linear Programming (ILP) heuristic that reorders vertex IDs to save space. Third, to compress offsets into graph adjacency data, we use *succinct data structures* [58] that approach theoretical storage lower bounds while enabling constant-time data accesses. We show that they asymptotically reduce the usual  $O(n \log n)$  bits used in traditional offset arrays. In addition, we provide *the first performance analysis of succinct data structures in a parallel setting* and we conclude that, in the context of graph accesses, succinct data structures deliver nearly identical performance to that of offset arrays.

We target shared- and distributed-memory settings, and a wide selection of graph algorithms: BFS, PageRank (PR), Connected Components (CC), Betweenness Centrality (BC), Triangle Counting (TC), and SSSP. We conclude that Log(Graph) reduces storage required for graphs while enabling low-overhead decompression, matching the performance of tuned graph processing codes, and outperforming established compression systems.

#### 2 BACKGROUND AND NOTATION

We first describe the used concepts and notation; see Table 1 for summarized symbols. In Log(Graph), we use multiple techniques and we postpone describing some of them to their related sections for better readability.

## 2.1 Used Models

We first describe models used in this work.

2.1.1 Graph Model. We model an undirected graph G as a tuple (V, E); V is a set of vertices and  $E \subseteq V \times V$  is a set of edges; |V| = n, |E| = m. Vertices are identified by contiguous IDs ( $\equiv$  labels) from  $\{1, ..., n\}$ .  $N_v$  and  $d_v$  denote the neighbors and the degree of a vertex v.  $N_{i,v}$  is v's ith neighbor.  $\widehat{X}$  indicates the maximum value in a given set or sequence X, for example  $\widehat{N}_v$  is the maximum ID among v's neighbors.  $\widehat{W}$  is the maximal edge weight in a given graph G.

2.1.2 Machine and System Model. For more storage reductions on today's hardware, we consider arbitrary hierarchical machines where, for example, cores reside on a socket, sockets constitute a node, and nodes form a rack. N is the number of hierarchy levels and  $H_i$  is the total number of elements from level i. The first level corresponds to the whole machine; thus  $H_1 = 1$ . We also refer specifically to the number of compute nodes as  $\mathcal{H}$ . Finally, the numbers of used threads per node and processes are T and T. The memory word size is T.

## 2.2 Used Concepts

We next explain concepts related to the structures used in Log(Graph) and their size; see also Figure 2 for an overview.

First, we discuss **succinctness**. Assume *OPT* is the optimal number of bits to store some data. A representation of this data is *compact* if it uses  $\mathcal{O}(OPT)$  bits and *succinct* if it uses OPT + o(OPT) bits. They all should support *a reasonable set of queries in (ideally)* O(1) *time* [20]. Now, they differ from *compression* mechanisms such as zlib as they do not entail expensive decompression. To avoid confusion, we use the term *condensing* to refer in general to reducing the size of some data.

Finally, we describe **graph separability**. Intuitively, G is vertex (or edge) *separable* (i.e., has *good separators*) if we can divide V into two subsets of vertices of approximately the same size so that the size of a vertex (or edge) cut between these two subsets is much smaller than |V|.

#### 2.3 Used Data Structures

2.3.1 Adjacency Array Data Structures. Log(Graph) builds upon the traditional **adjacency array** (AA) representation. One part of AA is an array (denoted as  $\mathcal{A}$ ) with adjacency data.  $\mathcal{A}$  consists of n subarrays  $\mathcal{A}_i$ ,  $i \in V$ . Subarray  $\mathcal{A}_v$  contains neighbors

of vertex v. We have  $\mathcal{A} = \{\mathcal{A}_1, ..., \mathcal{A}_v\}$ . Each  $\mathcal{A}_v$  is sorted by vertex IDs. The second part of AA is an array  $\mathcal{O}$  with offsets (or pointers) to each  $\mathcal{A}_v$ .  $\mathcal{O}_v$  denotes the offset to  $\mathcal{A}_v$ .  $|\mathcal{O}|$  and  $|\mathcal{A}|$  denote the sizes of  $\mathcal{O}$  and  $\mathcal{A}$ .

2.3.2 Bit Vectors. Next, we use simple bit vectors to enhance  $\mathcal{O}$  (§ 4.1, § 4.3). A bit vector S of length L takes only L bits, but uses  $\mathcal{O}(L)$  time to answer two important queries:  $rank_S(x)$  and  $select_S(x)$ . For a given S,  $rank_S(x)$  returns the number of ones in S up to and including the xth bit. Conversely,  $select_S(x)$  returns the position of the xth one in S. These queries are widely used for implementing structures such as binary trees and sets [39, 83]. For example, if S represents a set with an order imposed on its elements,  $rank_S(x)$  gives the number of elements in the set up to x. Thus, many designs with rank and select answering in o(L) time have been proposed. An important family are succinct bit vectors.

## 2.4 Roadmap of Schemes

To enhance readability, we summarize Log(Graph) in Figure 2. We divide the Log(Graph) schemes into three categories, based on what they compress: fine graph elements (§ 3), offset structure  $\mathcal{O}$  (§ 4), and adjacency data  $\mathcal{A}$  (§ 5). Each of these sections is structured similarly. We first describe lower bounds associated with a compressed object (e.g., § 3.1) and the actual compression schemes (e.g., § 3.2–§ 3.4), then conduct a theoretical analysis (e.g., § 3.5), describe further enhancements such as an ILP heuristic (e.g., § 3.6) or gapencoding (§ 3.7), and the implementation (e.g., § 3.8).

As we show empirically in § 7, each of the three classes of logarithmization schemes has slightly different characteristics and thus application domains. First, compressing fine graph elements (§ 3) brings storage reductions of 20-35% compared to the traditional AA while delivering performance close to or matching or even exceeding that of tuned graph processing codes. Second, compressing offset structures  $\mathcal{O}$  (§ 4) can enhance any parallel graph processing computation because it does not impact performance in parallel settings while it

does reduce storage required for offsets  $\mathcal{O}$  even by >90%. Finally, adjacency data  $\mathcal{A}$  (§ 5) is the most aggressive in reducing storage, in some cases by up to  $\approx\!80\%$  compared to the adjacency array, approaching the compression ratios of modern graph compression schemes and simultaneously offering speedups of more than  $2\times$ .

#### **3 LOGARITHMIZING FINE ELEMENTS**

We first logarithmize fine elements of the adjacency array: vertex IDs, vertex offsets, and edge weights; see Figure 2 (2).

## 3.1 Understanding Storage Lower-Bounds

A simple storage lower bound is the logarithm of the number of possible instances of a given entity, which corresponds to the number of bits required to distinguish between these instances. Now, bounds derived for fine-grained graph elements are illustrated in Table 2. First, a storage lower bound for a single vertex ID is  $\lceil \log n \rceil$  bits as there are n possible numbers to be used for a single vertex ID. Second, a corresponding bound to store an offset into the neighborhood of a single vertex is  $\lceil \log 2m \rceil$ ; this is because in an undirected graph with m edges there are 2m cells. Third, a storage lower bound of an edge weight from a discrete set  $\{0,...,\widehat{w}\}$  is  $\lceil \log \widehat{w} \rceil$  (for continuous weights, we first scale them appropriately to become elements of a discreet set).

## 3.2 Logarithmization of Vertex IDs

We first logarithmize vertex IDs.

3.2.1 Vertex IDs: The Global Approach. The first and simplest step in Log(Graph) is to use  $\lceil \log n \rceil$  bits to store a vertex ID in a graph with n vertices. In this case, the total size of the adjacency data  $|\mathcal{A}|$  is  $2m\lceil \log n \rceil$ . This simple bit packing was mentioned in past work [3, 94] and it modestly reduces  $|\mathcal{A}|$  (as we show in § 7). We now extend it with schemes that deliver more storage reductions and performance (§ 3.2.2–§ 3.2.3).

| Graph model        | $G$ $n, m$ $W_{(v,w)}$ $d_v, N_v, N_{i,v}$ $\overline{x}, \hat{x}$ $\alpha, \beta; p$  | A graph $G=(V,E); V$ and $E$ are sets of vertices and edges. Numbers of vertices and edges in $G;  V =n,  E =m$ . The weight of an edge $(v,w)$ . Degree, neighbors, and $i$ th neighbor of a vertex $v; N_{0,v} \equiv v$ . The average and the maximum value in a set or sequence $x$ . Parameters of a power-law graph and an Erdős-Rényi graph. |
|--------------------|--|---|
| Adjacency<br>array | $ \mathcal{A}, \mathcal{A}_v $<br>$ \mathcal{O}, \mathcal{O}_v $<br>$ \mathcal{A} ,  \mathcal{O} $<br>$ \mathcal{L}[\mathcal{A}], \mathcal{L}[\mathcal{O}]$<br>$ \mathcal{B}, \mathcal{L}, \mathcal{W} $ | The adjacency array of a given graph and a given vertex. The offset structure of a given graph and an offset to $\mathcal{A}_v$ . The sizes of $\mathcal{A}$ and $\mathcal{O}$ . Logarithmization schemes acting upon $\mathcal{A}$ and $\mathcal{O}$ . Various parameters of $\mathcal{A}$ and $\mathcal{O}$ ; see § 4.2–§ 4.3 for details.        |
| Machine<br>model   | $egin{array}{c} N \ H_i, \mathcal{H} \ T, P \ W \ t_x \end{array}$   | The number of levels in a hierarchical machine. The number of elements at level $i$ , the number of compute nodes. The number of threads/processes. The memory word size [bits]. Time to do a given operation $x$ .   |
| Others             | $egin{array}{c} \mathcal{P} \\ \mathcal{T}_x, \mathcal{T} \\ G_x \end{array}$  | Permuter: function that relabels vertices.  Transformers: functions that arbitrarily modify $\mathcal{A}$ .  Subgraphs of $G$ constructed in recursive bisectioning.  |

Table 1: Symbols used in the paper gathered for the reader's convenience.

|                       | Entity      | Bound                             | Assumptions, remarks                          |  |  |
|-----------------------|-------------|-----------------------------------|---|--|--|
| Fine elements (§ 3.1) | Vertex ID   | log n                             | In the global approach.                       |  |  |
| lете<br>3.1)          | Vertex ID   | $\log \hat{N}_v$                  | In the local approach.                        |  |  |
| ne el<br>(§           | Offset      | log 2m                            | For unweighted graphs.                        |  |  |
| Œ                     | Edge weight | $\log \widehat{\mathcal{W}}$      | =   |  |  |
| O<br>(§ 4.2)          | Bit vector  | $\log \left(\frac{2Wm}{B}\right)$ | <i>n</i> set bits among $\frac{2Wm}{B}$ bits. |  |  |
| A<br>(§ 5.2)          | Graph       | $\log \binom{\binom{n}{2}}{m}$    | The graph is undirected.                      |  |  |

Table 2: Storage lower bounds for various parts of an AA. The ceiling function  $\lceil \cdot \rceil$  surrounding each  $\log \cdot$  was omitted for aesthetic purposes.

3.2.2 Vertex IDs: The Local Approach. Even if the above global approach uses an optimum number or bits to store a vertex ID, it may be far from optimum when considering subsets of these vertices. For example, consider a vertex v with very few neighbors  $(d_v \ll n)$  that all have small IDs  $(\widehat{N}_v \ll n)$ . Here, the optimum number of bits for a vertex ID in  $\mathcal{A}_v$  is  $\left\lceil \log \widehat{N}_v \right\rceil$ , which may be much lower than  $\left\lceil \log n \right\rceil$ . However, one must also keep the information on the number of bits required for each  $N_v$ . We use a fixed number of bits; it is lower bounded by  $\left\lceil \log \log \widehat{N}_v \right\rceil$  bits. The size of  $\mathcal{A}$  is in this case

$$|\mathcal{A}| = \sum_{v \in V} \left( d_v \left\lceil \log \widehat{N}_v 
ight
ceil + \left\lceil \log \log \widehat{N}_v 
ight
ceil 
ight)$$

3.2.3 Vertex IDs in Distributed-Memories. We now extend vertex logarithmization to the distributed-memory setting. We divide a vertex ID into an *intra* part that ensures the uniqueness of IDs within a given machine element (e.g., a compute node), and an *inter* part that encodes the position of a vertex in the distributed-memory structure. The intra part can be encoded with either the local or the global approach.

We first only consider the level of compute nodes; each node constitutes a cache-coherent domain and they are connected with non-coherent network. The number of vertices in one node is  $\frac{n}{\mathcal{H}}$ . The intra ID part takes  $\lceil \log \frac{n}{\mathcal{H}} \rceil$ ; the inter one takes  $\lceil \log \mathcal{H} \rceil$ . As the inter part is unique for a given node, it is stored once per node. Thus

$$|\mathcal{A}| = n \left\lceil \log \frac{n}{\mathcal{H}} \right\rceil + \mathcal{H} \left\lceil \log \mathcal{H} \right\rceil$$

Next, we consider the arbitrary number of memory hierarchy levels. Here, the number of vertices in one element from the bottom of the hierarchy (e.g., a die) is  $\frac{n}{H_N}$ . Thus, the intra ID part requires  $\left\lceil \log \frac{n}{H_N} \right\rceil$  bits. The inter part needs  $\sum_{j \in \{2...N-1\}} \left\lceil \log H_j \right\rceil$  bits and has to be stored once per each machine element, thus

$$|\mathcal{A}| = n \left[ \log \frac{n}{H_N} \right] + \sum_{j=2}^{N-1} H_j \left[ \log H_j \right]$$

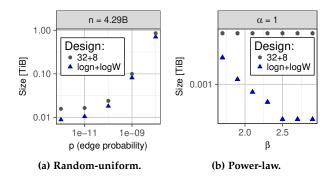


Figure 3: (§ 3.5) The analysis of the size of random-uniform and power-law graphs with Log(Graph) and traditional adjacency array.

## 3.3 Logarithmization of Edge Weights

We similarly condense edge weights. The storage lower bound for storing a maximal edge weight is  $\lceil \log \widehat{W} \rceil$  bits. Thus, if G is weighted, we respectively have (for the global and local approach applied to the weights)

$$|\mathcal{A}| = 2m \left( \lceil \log n \rceil + \lceil \log \widehat{\mathcal{W}} \rceil \right)$$

$$|\mathcal{A}| = \sum_{v \in V} \left( d_v \left( \left\lceil \log \widehat{N}_v \right\rceil + \left\lceil \log \widehat{\mathcal{W}} \right\rceil \right) + \left\lceil \log \log \widehat{N}_v \right\rceil + \left\lceil \log \log \widehat{\mathcal{W}} \right\rceil \right)$$

## 3.4 Logarithmization of Single Offsets

Finally, one can also "logarithmize" other AA elements, including offsets. Each offset must be able to address any position in  $\mathcal{A}$  that may reach 2m. Thus, the related lower bound is  $\lceil \log 2m \rceil$ , giving  $|\mathcal{O}| = n \lceil \log 2m \rceil$ .

## 3.5 Theoretical Storage Analysis

Next, we show how the above schemes reduce the size of graphs generated using two synthetic graph models (random uniform and power-law) for the global approach.

3.5.1 Erdős-Rényi (Uniform) Graphs. We start with Erdős-Rényi random uniform graphs. Here, every edge is present with probability p. The expected degree of any vertex is pn, thus

$$\begin{split} E[|\mathcal{A}|] &= \left( \lceil \log n \rceil + \left\lceil \log \widehat{\mathcal{W}} \right\rceil \right) p n^2 \\ E[|\mathcal{O}|] &= n \left\lceil \log \left( 2p n^2 \right) \right\rceil = n \left\lceil \log 2p + 2 \log n \right\rceil \end{split}$$

3.5.2 *Power-Law Graphs*. We next analyze power-law graphs; the derivation is in the Appendix. Here, the probability that a vertex has degree d is  $f(d) = \alpha d^{-\beta}$ , and

$$E[|\mathcal{A}|] \approx \frac{\alpha}{2-\beta} \left( \left( \frac{\alpha n \log n}{\beta - 1} \right)^{\frac{2-\beta}{\beta - 1}} - 1 \right) \left( \lceil \log n \rceil + \left\lceil \log \widehat{\mathcal{W}} \right\rceil \right)$$

The results are in Figure 3. "32+8" indicates an AA with 32 bits for a vertex ID and 8 bits for a weight; the other target is Log(Graph). Compressing fine-grained elements consistently reduces storage. Yet, it may offer suboptimal space and performance results as it ignores the *structure of* 

the graph and the structure of the memory with fixed-size words. We now address these issues with ILP and gap encoding (for less storage) and efficient design (for more performance).

## 3.6 Adding Integer Linear Programming

We now enhance the local logarithmization (§ 3.2) to further reduce  $|\mathcal{A}|$ . Consider any  $\mathcal{A}_v$ . We observe that a single neighbor in  $\mathcal{A}_v$  with a large ID may vastly increase  $|\mathcal{A}_v|$ : we use  $\lceil \widehat{N}_v \rceil$  bits to store each neighbor in  $\mathcal{A}_v$  but other neighbors may have much lower IDs. Thus, we permute vertex IDs to reduce maximal IDs in as many neighborhoods as possible without modifying the graph structure. We illustrate an ILP formulation and then propose a heuristic.

The new objective function is shown in Eq. (5). It minimizes the weighted sum of  $\widehat{N}_v$ ,  $v \in V$ . Each maximal ID is given a positive weight which is the inverse of the neighborhood size; this intuitively decreases  $\widehat{N}_v$  in smaller  $\mathcal{A}_v$ .

$$\min \sum_{v \in V} \widehat{N}_v \cdot \frac{1}{d_v} \tag{1}$$

In Constraint (2), we set  $\widehat{N}_v$  to be the maximum of the new IDs assigned to the neighbors of v.  $\mathcal{N}(v)$  is the new ID of v.

$$\forall_{v,u\in V} (u\in N_v) \Rightarrow \left[\mathcal{N}(u)\leq \widehat{N}_v\right]$$
 (2)

Listing 1 describes a greedy polynomial time heuristic for changing IDs. We sort vertices in the increasing order of their degrees (Line 8). Next, we traverse vertices in the sorted order, beginning with the smallest  $|A_v|$ , and assign a new smallest ID possible (Line 9). The remaining vertices that are not renamed by now are relabeled in Line 16. This scheme acts similarly to the proposed ILP.

Listing 1: (§ 3.6) The greedy heuristic for vertex relabeling.

## 3.7 Adding Fixed-Size Gap Encoding

We next use gap encoding to further reduce  $|\mathcal{A}|$ . Traditionally, in gap encoding one calculates differences between all consecutive neighbors in each  $\mathcal{A}_v$ . These differences are then encoded with a variable-length code such as Varint [20]. Now, this may entail significant decoding overheads. We alleviate these overheads with *fixed-size gap encoding* where the maximum difference within a given neighborhood determines the number of bits used to encode other differences in this

neighborhood. In the local approach (§ 3.2.2), the maximum difference in each  $A_v$  determines the number of bits to encode any difference in the same  $A_v$ .

## 3.8 High-Performance Implementation

We finally describe the high-performance implementation. We focus on the global approach due to space constraints, the local approach entails an almost identical design.

3.8.1 Bitwise Operations. We analyzed Intel bitwise operations to ensure the fastest implementation. Table 3 presents the used operations together with the number of CPU cycles that each operation requires [52].

| Name  | C++ syntax | Description                                | Cycles |
|-------|------------|--|--------|
| BEXTR | _bextr_u64 | Extracts a contiguous number of bits.      | 2      |
| SHR   | »          | Shifts the bits in the value to the right. | 1      |
| AND   | &          | Performs a bitwise AND operation.          | 1      |
| ADD   | +          | Performs an addition between two values.   | 2      |

Table 3: (§ 3.8) The utilized Intel bitwise operations.

3.8.2 Accessing An Edge  $(N_i(v))$ . We first describe how to access a given edge in A that corresponds to a given neighbor of v $(N_{i,v})$ ; see Listing 2 for details. The main issue is to access an s-bit value from a byte-addressable memory with  $s = \lceil \log n \rceil$ . In short, we fetch a 64-bit word that contains the required s-bit edge. In more detail, we first load the offset  $\mathcal{O}[v]$  of v's neighbors' array (Line 3). This usually involves a cache miss, taking  $t_{cm}$ . Second, we derive  $o = s \cdot \mathcal{O}[v]$  (the exact bit position of  $N_{i,v}$ ); it takes  $t_{mul}$  (Line 3). Third, we find the closest byte alignment before o by right-shifting o by 3 bits, taking  $t_{shf}$  (Line 4). Instead of byte alignment we also considered any other alignment but it entailed negligible (<1%) performance differences. Next, we derive the distance d from this alignment with a bitwise and acting on o and binary 111, taking  $t_{and}$ . We can then access the derived 64-bit value; this involves another cache miss ( $t_{cm}$ ). If we shift this value by d bits and mask it, we obtain  $N_i(v)$ . Here, we use the x86 bextr instruction that combines these two operations and takes  $t_{bxr}$ . In the local approach, we also maintain the bit length for each neighborhood. It is stored next to the associated offset to avoid another cache miss.

Listing 2: (§ 3.8) Accessing an edge in Log(Graph)  $(N_i(v))$ .

3.8.3 Accessing Neighbors ( $N_v$ ). Once we have calculated the exact bit position of the first neighbor as described in Listing 2, we simply add  $s = \lceil \log n \rceil$  to obtain the bit position of the next neighbor. Thus, the multiplication that is used to get the exact bit position is only needed for the first neighbour, while others are obtained with additions instead.

3.8.4 Accessing a Degree ( $d_v$ ).  $d_v$  is simply calculated as the difference between two offsets:  $\mathcal{O}[v+1] - \mathcal{O}[v]$ .

3.8.5 Accessing an Edge Weight. Finally, we describe how Log(Graph) handles edge weights. We store the weight of each edge directly after the corresponding vertex ID in  $\mathcal{A}$ . The downside is that every weight is thus stored twice for undirected graphs. However, it enables accessing the weight and the vertex ID together. We model fetching the ID and the weight as a single cache line miss overhead  $t_{cm}$ .

3.8.6 Performance Model. We finally present the performance model that we use to understand better the behavior of Log(Graph). First, we model accessing an edge  $(N_{i,v})$  as

$$t_{edge} = 2t_{cm} + t_{mul} + t_{shf} + t_{and} + t_{bxr}$$

The model for accessing  $N_v$  looks similar with the difference that only one multiplication is used:

$$t_{neigh}(v) = t_{edge} + (d_v - 1)(t_{add} + t_{shf} + t_{and} + t_{bxr})$$

As A is contiguous we assume there are no more cache misses from prefetching. Now, we model the latency of  $d_v$  as

$$t_{degree} = 2t_{cm} + t_{sub}$$

## **4 LOGARITHMIZING OFFSETS**

We now logarithmize *the whole offset structure*  $\mathcal{O}$ , treating it as a single entity with its own associated storage lower bound. Our main technique for combining storage reductions and low-overhead decompression is to *store the offsets*  $\mathcal{O}$  *as a bitvector* and then *encode it as a succinct bit vector* [48] that approaches the storage lower bound while providing fast accesses to its contents.

## 4.1 Arrays of Offsets vs. Bit Vectors for $\mathcal{O}$

Usually,  $\mathcal{O}$  is an array of n offsets and the size of  $\mathcal{O}$ ,  $|\mathcal{O}|$ , is much smaller than |A|. Still, in sparse graphs with low maximal degree  $\hat{d}$ ,  $|\mathcal{O}| \approx |\mathcal{A}|$  or even  $|\mathcal{O}| > |\mathcal{A}|$ . For example, for the USA road network, if  $\mathcal{O}$  contains 32-bit offsets,  $|\mathcal{O}| \approx$  $0.83|\mathcal{A}|$ . To reduce  $|\mathcal{O}|$  in such cases, one can use a bit vector instead of an array of offsets. For this, A is divided into blocks (e.g., bytes or words) of a size B [bits]. Then, if the ith bit of  $\mathcal{O}$  is set (i.e.,  $\mathcal{O}[i] = 1$ ) and if this is the *j*th set bit in  $\mathcal{O}$ , then  $A_i$  starts at the *i*th block. The key insight is that getting the position of jth set bit and thus the offset of the array  $A_i$  is equivalent to performing a certain operation called  $select_{\mathcal{O}}(j)$ that returns the position of the *j*th one in  $\mathcal{O}$ . Yet, select on a raw bit vector of size L takes O(L) time. Thus, we first incorporate two designs that enhance select: Plain (bvPL) and Interleaved (bvIL) bit vectors [49]. They both trade some space for a faster *select*. bvPL uses up to  $0.2|\mathcal{O}|$  additional bits in an auxiliary data structure to enable select in O(1) time. In bvIL, the original bit vector data is interleaved (every L bits) with 64-bit cumulative sums of set bits up to given positions; select has  $O(\log |\mathcal{O}|)$  time [49]. Neither bvPL nor bvIL are succinct; we use them (1) as reference points and (2) because they also enable a smaller yet simple offset structure  $\mathcal{O}$ .

## 4.2 Understanding Storage Lower Bounds

A bit vector that serves as an  $\mathcal{O}$  and corresponds to an offset array of a G takes  $\frac{2Wm}{B}$  bits. This is because it must be able

to address up to  $2m \cdot W$  bits (there are 2m edges in  $\mathcal{A}$ , each stored using W bits in a memory word) grouped in blocks of size B bits. There are exactly  $\mathcal{Q} = \binom{\frac{2Wm}{B}}{n}$  bit vectors of length  $\frac{2Wm}{B}$  with n ones and the storage lower bound is  $\lceil \mathcal{Q} \rceil$  bits.

## 4.3 Incorporating Succinct Bit Vectors

To reduce the size of  $\mathcal{O}$  and improve the performance of its *select* query, we use *succinct bit vectors*.

4.3.1 Succinct Data Structures. Assume OPT is the optimal number of bits to store some data. A representation of this data is succinct if it uses OPT + o(OPT) bits and if it supports a reasonable set of queries in (ideally) O(1) time [20]. Thus, succinct designs differ from compression mechanisms such as zlib as they do not entail expensive decompression.

4.3.2 Succinct Bit Vectors: Preliminaries. Succinct bit vectors use  $[\mathcal{Q}] + o(\mathcal{Q})$  bits assuming a storage lower bound of  $[\mathcal{Q}]$  and they answer the *select* query in o(Q) time. Many such designs exist [83] and are widely used in space-efficient trees and other schemes such as dictionaries. The high-level idea behind their design is to divide the bit vector to be encoded into small parts (i.e., contiguous bit vector chunks of equal sizes), group these chunks in an auxiliary table, and represent them with the indices into this table [17]. This table should contain all possible chunks so that any bit vector could be constructed from them. These small chunks are again divided into yet smaller (tiny) chunks, stored similarly in other auxiliary tables. Now, the size of both small and tiny chunks is selected in such a way that the sum of the sizes of all the indices and all the auxiliary tables is [Q] + o(Q). The central observation that enables these bounds is that the bit vector representation consisting of small and tiny chunks can be hierarchical: tiny chunks only need pointers

4.3.3 Succinct Bit Vectors in Log(Graph). First, we use the entropy based bit vector (bvEN) [83]. The key idea behind bvEN is to use a dictionary data structure [27] that achieves the lower bound for storing bit vectors of length 2Wm/B with n ones. Second, we use sparse succinct bit vectors (bvSD) [81]. Here, positions of ones are represented as a sequence of integers, which is then encoded using the Elias-Fano scheme for nondecreasing sequences. As bvSD specifically targets sparse bit vectors, we expect it to be a good match for various graphs where m = O(n). Third, we investigate the *B-tree based* bit vector (bvBT) [1]. This data structure supports inserts, making the bit vector dynamic. It is implemented with B-trees where leaves contain the actual bit vector data while internal nodes contain meta data for more performance. Finally, the gapcompressed (bvGC) dynamic variant is incorporated [1] that along with bvSD also compresses sequences of zeros.

## 4.4 Theoretical Storage & Time Analysis

We now analyze the storage/time complexity of the described offset structures in Table 4. For completeness, we present the asymptotic and the exact size as well the time to derive  $\mathcal{O}_v$ . Now, ptrW (array of offsets) together with bvPL and bvSD feature the fastest  $\mathcal{O}_v$ ; we select them as the most promising candidates for  $\mathcal{O}$  in Log(Graph).

| O                      | ID   | Asymptotic size [bits]                        | Exact size [bits]                                     | rank                               | select                            | Deriving $\mathcal{O}_v$          |
|------------------------|------|---|---|------------------------------------|-----------------------------------|-----------------------------------|
| Pointer array          | ptrW | O(Wn)   | W(n+1)  | -                                  | -                                 | O(1)                              |
| Plain [49]             | bvPL | $O\left(\frac{Wm}{B}\right)$                  | $\frac{2Wm}{B}$                                       | $O\left(\frac{Wm}{B}\right)$       | O(1)                              | O(1)                              |
| Interleaved [49]       | bvIL | $O\left(\frac{Wm}{B} + \frac{Wm}{L}\right)$   | $2Wm\left(\frac{1}{B}+\frac{64}{L}\right)$            | O(1)                               | $O\left(\log \frac{Wm}{B}\right)$ | $O\left(\log \frac{Wm}{B}\right)$ |
| Entropy based [34, 83] | bvEN | $O\left(\frac{Wm}{B}\log\frac{Wm}{B}\right)$  | $\approx \log \left( \frac{2\dot{W}m}{B} \right)$     | O(1)                               | $O\left(\log \frac{Wm}{B}\right)$ | $O\left(\log \frac{Wm}{B}\right)$ |
| Sparse [81]            | bvSD | $O\left(n + n\log\frac{Wm}{Bn}\right)$        | $\approx n \left(2 + \log \frac{2Wm}{Bn}\right)$      | $O\left(\log \frac{Wm}{Bn}\right)$ | O(1)                              | O(1)                              |
| B-tree based [1]       | bvBT | $O\left(\frac{Wm}{B}\right)$                  | $\approx 1.1 \cdot \frac{2Wm}{B}$                     | $O(\log n)$                        | $O(\log n)$                       | $O(\log n)$                       |
| Gap-compressed [1]     | bvGC | $O\left(\frac{Wm}{B}\log\frac{Wm}{Bn}\right)$ | $\approx 1.3 \cdot \frac{2Wm}{B} \log \frac{2Wm}{Bn}$ | $O(\log n)$                        | $O(\log n)$                       | $O(\log n)$                       |

Table 4: (§ 4.3) Theoretical analysis of various types of  $\mathcal{O}$  and time complexity of associated queries.

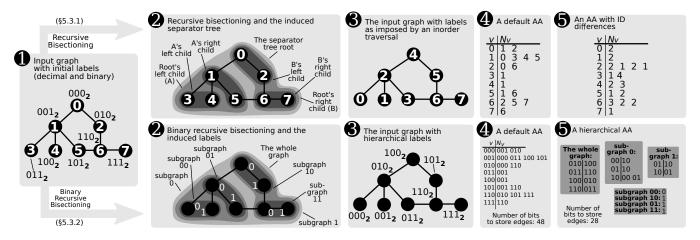


Figure 4: An example graph representation logarithmized with Recursive Bisectioning (RB [20], § 5.3.1), and Binary Recursive Bisectioning (BRB, § 5.3.2).

### 4.5 High-Performance Implementation

For high performance, we use the sdsl-lite library [50] that provides fast codes of various succinct and compact bit vectors. Yet, it is fully sequential and oblivious to the utilized workload. Thus, we evaluate its performance tradeoffs (§ 7) and identify the best designs for respective graph families, illustrating that the empirical results follow the theoretical analysis from § 4.4.

#### 5 LOGARITHMIZING ADJACENCY DATA

In this section, we logarithmize the adjacency data  $\mathcal{A}$ .  $\mathcal{A}$  is usually more complex than  $\mathcal{O}$  as it encodes the whole structure of a graph. To facilitate logarithmizing  $\mathcal{A}$ , we first develop a formal model and we show that various past schemes are its special cases. We illustrate that these schemes entail inherent performance or storage issues and we then propose novel schemes to overcome these problems.

Similarly to compressing fine elements and offsets, the schemes from this section provide low-overhead decompression combined with large storage reductions, enabling high-performance graph processing running over compressed graphs. The difference is that the main focus is on reducing storage overheads with performance being the secondary priority,

while compressing fine elements comes with *reverse* objectives. Selecting the most appropriate set of schemes depends on the specific requirements of the user of Log(Graph).

#### 5.1 A Model for Logarithmizing A

Log(Graph) comes with many compression schemes for  $\mathcal{A}$  that target various classes of graphs. We define any such scheme to be a tuple  $(\mathcal{P},\mathcal{T})$ .  $\mathcal{P}$  is the *permuter*: a function that relabels the vertices. We introduce  $\mathcal{P}$  to explicitly capture the notion that appropriate labeling of vertices significantly reduces  $|\mathcal{A}|$ . We have  $\mathcal{P}:V\to\mathbb{N}$  such that (the condition enforces the uniqueness of IDs)):

$$\forall_{v,u \in V} \ (v \neq u) \Rightarrow [\mathcal{P}(v) \neq \mathcal{P}(u)] \tag{3}$$

Next,  $\mathcal{T} = \{\mathcal{T}_x \mid x \in \mathbb{N}\}$  is a *set* of *transformers*: functions that map sequences of vertex labels into sequences of bits:

$$\mathcal{T}_x: \overbrace{V \times ... \times V}^{x \text{ times}} \rightarrow \{0,1\} \times ... \times \{0,1\}$$

We introduce  $\mathcal{T}$  to enable arbitrary operations on sequences of relabeled vertices, for example be the Varint encoding [38].

## 5.2 Understanding Storage Lower Bounds

 $\mathcal{A}$  is determined by the corresponding G and thus a simple storage lower bound is determined by the number of graphs with n vertices and m edges and equals  $\left\lceil \log \binom{n \choose 2}{2} \right\rceil$  (Table 2). Now, today's graph codes already approach this bound. For example, the Graph500 benchmark [78] requires  $\approx 1,126$  TB for a graph with  $2^{42}$  vertices and  $2^{46}$  edges while the corresponding lower bound is merely  $\approx 350$  TB. We thus propose to assume more about G's structure on top of the number of vertices and edges. We now target *separable* graphs (cf. Section 2).

## 5.3 Incorporating Compactness

We use compact graph representations that take O(n) bits to encode graphs. The main technique that ensures compactness that we incorporate is *recursive bisectioning*. We first describe an existing recursive bisectioning scheme (§ 5.3.1) and then enhance it for more performance (§ 5.3.2).

5.3.1 Recursive Bisectioning (RB). Here, we first illustrate a representation introduced by Blandford et al. [20] (referred to as the RB scheme) that requires O(n) bits to store a graph that is separable. Figure 4 contains an example. The basic method is to relabel vertices of a given graph G to minimize differences between the labels of consecutive neighbors of each vertex v in each adjacency list. Then, the differences are recorded with any variable-length gap encoding scheme such as Varint [38]. Assuming that the new labels of v's neighbors do not differ significantly, the encoded gaps use less space than the IDs [20]. Now, to reassign labels in such a way that the storage is reduced, the graph (see 11 in Figure 4 for an example) is bisected recursively until the size of a partition is one vertex (for edge cuts) or a pair of connected vertices (for vertex cuts); in the example we focus on edge cuts. Respective partitions form a binary separator tree with the leaves being single vertices **2**. Then, the vertices are relabeled as imposed by an inorder traversal over the leaves of the separator tree 3. The first leaf visited gets the lowest label (e.g., 0); the label being assigned is incremented for each new visited leaf. This minimizes the differences between the labels of the neighboring vertices (the leaves corresponding to the neighboring vertices are close to one another in the separator tree), reducing AA's size 4, 5

Using Permuters and Transformers One can easily express RB using  $\mathcal{P}$  and  $\mathcal{T}$ . First,  $\mathcal{P}$  relabels the vertices according to the order in which they appear as leaves in the inorder traversal of the separator tree obtained after recursive graph bipartitioning. Here, we partition graphs to make subgraphs [almost] equal (<0.1% of difference) in size. Second, each transformer  $\mathcal{T} = \{\mathcal{T}_v(v, N_v)\}$  takes as input v and v. It then encodes the differences between consecutive vertex labels using Varint. The respective differences are:  $|v - v_0|$ ,  $v - v_0|$ 

**Problems** RB suffers from very expensive preprocessing, as we illustrate later in § 7 (Table 6). Generation of RB usually takes more than 20x longer than that of AA.

5.3.2 Binary Recursive Bisectioning (BRB). The core idea is to relabel vertices so that vertices in clusters have large common

prefixes (clusters are identified during partitioning). One prefix is stored only once per each cluster.

What Does It Fix? BRB alleviates two issues inherent to RB. First, there is no costly inorder traversal over the separator tree. More importantly, there is no expensive derivation of the full separator tree. Instead, one sets the number of partitioning levels *upfront to control the preprocessing overhead*.

**Permuter (Relabeling Vertices)** We present an example in Figure 4. First, we recursively bipartition the input graph G to identify common prefixes and uniquely relabel the vertices. After the first partitioning, we label an arbitrarily selected subgraph as 0 and the other as 1, we denote these subgraphs as  $G_0$  and  $G_1$ , respectively. We then apply this step recursively to each subgraph for the specified number of steps or until the size of each partition is one (i.e., each partition contains only one vertex).  $G_0$  would be partitioned into subgraphs  $G_{00}$ ,  $G_{01}$  with labels 00 and 01 (we refer to a partition with label X as  $G_X$ ). Eventually, each vertex obtains a unique label in the form of a binary string; each bit of this label identifies each partition that the vertex belongs to.

**Transformer (Encoding Edges)** Here, the idea is to group edges within each subgraph derived in the process of hierarchical vertex labeling. Several leading bits are identical in each label and are stripped off, decreasing  $|\mathcal{A}|$ . To make such a hierarchical adjacency list decodable, we store (for each v) such labels of v's neighbors from the same subgraph contiguously in memory, together with the common associated prefix and the neighbor count.

## 5.4 Incorporating Integer Linear Programming

We next logarithmize *G* with ILP to target generic graphs and not just the ones that are separable. We first illustrate a simple existing scheme that uses ILP for graph storage reductions (§ 5.4.1) and then accelerate it (§ 5.4.2).

5.4.1 Optimal Difference-Based (ODB). There are several variants of ILP-based schemes [42] where the objective function minimizes: the sum of differences between consecutive neighbors in adjacency lists (minimum gap arrangement (MGapA)), the sum of logarithms of differences from MGapA (minimum logarithmic gap arrangement (MLogGapA)), the sum of differences of each pair of neighbors (minimum linear arrangement (MLinA)), and the sum of logarithms of differences from MLinA (minimum logarithmic arrangement (MLogA)).

Using Permuters and Transformers Now, ODB's  $\mathcal{T}$  is identical to that of RB as it encodes ID differences while  $\mathcal{P}$  determines the relabeling obtained by solving a respective ILP problem. Consider a vector  $\mathbf{v} = (\mathcal{P}(v_1),...,\mathcal{P}(v_n))^T$  that models new vertex labels (where  $v_1,...,v_n \in V$ ). For example, the MGapA and MLogA objective functions are respectively

$$\min_{\mathcal{P}(v), \forall v \in V} \sum_{v \in V} \sum_{i=0}^{|N_v|-1} |\mathcal{P}(N_{i+1,v}) - \mathcal{P}(N_{i,v})| \tag{4}$$

$$\min_{\mathcal{P}(v), \forall v \in V} \sum_{v \in V} \sum_{u \in N_n} \log |\mathcal{P}(v) - \mathcal{P}(u)| \tag{5}$$

Both functions use the uniqueness Constraint (3).

**Problems** All of the above schemes except MLogGapA were proved to be NP-hard [30] and do not scale with n. MLogGapA is still an open problem.

5.4.2 Positive Optimal Differences (POD). We now enhance the ODB MGapA (§ 5.4.1) by removing the absolute value | · | from the objective function, which accelerates relabeling. Yet, this requires additional constraints to enforce that the neighbors of each vertex are sorted according to their IDs. We present the constraints below; readers who are not interested in the mathematical details may proceed to § 5.5.

$$\forall_{v \in V} \forall_{i,j \in \{1..d_v\}} \left[ \mathcal{P}\left(N_{j,v}^I\right) + (x_{vij} - 1) \cdot n \le N_{i,v} \right]$$
 (6)

$$\forall_{v \in V} \forall_{i,j \in \{1..d_v\}} \left[ \mathcal{P} \left( N_{j,v}^I \right) + (1 - x_{vij}) \cdot n \ge N_{i,v} \right]$$
 (7)

$$\forall_{v \in V} \forall_{i \in \{1..d_v\}} \left[ \sum_{j=1}^{d_v} x_{vij} = 1 \right]$$

$$\tag{8}$$

$$\forall_{v \in V} \forall_{i \in \{1..d_v\}} \left[ N_{i,v} < N_{i+1,v} \right] \tag{9}$$

 $N_v^l$  is the initial labeling of  $N_v$ ,  $x_{vij}$  is a boolean variable that determines if neighbor  $j \in N_v^l$  must be ith neighbor in  $N_v$  according to relabeling  $\mathcal{P}$ . If  $x_{vij} = 1$ , constraints (6), (7) use  $N_{i,v} = \mathcal{P}\left(N_{j,v}^l\right)$ , otherwise they are trivially satisfied. Constraint (8) selects each neighbor once. Finally, constraint (9) sorts  $N_v$  in the increasing label order.

## 5.5 Combining Compactness and ILP (CMB)

Finally, we design combining (CMB) schemes that use the compact recursive partitioning approach to enhance ODB and others. The core idea is to first bisect the graph k times (within the given time constraints), and then encode independently each subgraph (cluster) with a selected ILP scheme. We illustrate an example of this scheme in Figure 5.

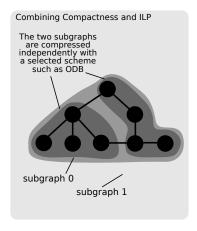


Figure 5: An example of Hybridization (§ 5.5).

What Does It Fix? First, the initial partitioning does not dominate the total runtime. Second, the NP-hardness of ODB is alleviated as it now runs on subgraphs that are k times

smaller than the initial graph. Finally, it is generic and one can use an arbitrary scheme instead of ODB.

**Using Permuters and Transformers** The exact design of  $\mathcal{P}$  and  $\mathcal{T}$  depend on the scheme used for condensing subgraphs. For example, consider ODB. The most significant k bits are now determined by G's partitioning. The remaining bits are derived from ODB independently for each subgraph. Their combination gives each final label.  $\mathcal{T}$  can be, e.g., Varint.

## 5.6 Incorporating Degree-Minimizing (DM)

The final step is to relabel vertices so that those with the highest degrees (and thus occurring more often in  $\mathcal{A}$ ) receive the smallest labels. Then, in one scheme variant (DMf, proposed in the past [3]), full labels are encoded using Varint ("f" stands for full). In another variant (DMd, offered in this work), labels are encoded as differences ("d" indicates differences), similarly to RB. Thus,  $|\mathcal{A}|$  is decreased as the edges that occur most often are stored using fewer bits.

What Does It Fix? First, DM trades some space reductions for faster accesses to  $\mathcal{A}$  compared to BRB (BRB's hierarchical encoding entails expensive queries). Second, it does not require costly recursive partitioning. Finally, we later (§ 7.4) show that DMd significantly outperforms DMf and matches the compression ratios of the WebGraph library [23].

**Permuter/Transformer** DM's  $\mathcal{T}$  is identical to that of RB. DM's  $\mathcal{P}$  differs as the relabeling is now purely guided by vertex degrees: higher  $d_v$  enforces lower v's label.

## **6 HIGH-PERFORMANCE LIBRARY**

Past sections (§ 3–§ 5) illustrate a plethora of logarithmization schemes and enhancements for various graph families and scenarios. This large number poses design challenges. We now present the Log(Graph) C++ library that ensures: (1) a straightforward development, analysis, and comparison of graph representations composed of any of the proposed schemes, and (2) high-performance. The implementation of the Log(Graph) library is available online<sup>1</sup>.

## 6.1 Modular Design and Extensibility

Any graph compressed with Log(Graph) can be represented as a tuple  $(G,\mathcal{O},\mathcal{A},\mathcal{L}[\mathcal{O}],\mathcal{L}[\mathcal{A}])$ . These tuple elements corresponds to *modules* in the Log(Graph) library. These modules gather variants of  $\mathcal{O}$ ,  $\mathcal{A}$ , and two logarithmization schemes,  $\mathcal{L}[\mathcal{O}]$  and  $\mathcal{L}[\mathcal{A}]$ , that act upon  $\mathcal{O}$  and  $\mathcal{A}$ . The  $\mathcal{L}[\mathcal{A}]$  module contains submodules for  $\mathcal{P}$  and  $\mathcal{T}$ . This enables us to seamlessly implement, analyze, and compare the described Log(Graph) variants.

## **6.2** High Performance

Combinations of the variants of  $\mathcal{O}$ ,  $\mathcal{L}[\mathcal{O}]$ ,  $\mathcal{A}$ , and  $\mathcal{L}[\mathcal{A}] = (\mathcal{P}, \mathcal{T})$  give many possible designs. For example,  $\mathcal{O}$  can be any succinct bit vector. Now, selecting a specific variant takes place in a performance-critical region such as querying  $\hat{a}$ . We identify four C++ mechanisms for such selections: #if pragmas, virtual functions, runtime branches, and templates. The first one results in unmanageably complex code. The next two entail performance overheads. We thus use templates to reduce code complexity while retaining high performance.

<sup>&</sup>lt;sup>1</sup>https://spcl.inf.ethz.ch/Research/Performance/LogGraph

Listing 3 illustrates: a generic LogGraph template class for defining different Log(Graph) representations, the constructor of a Log(Graph) representation, and a function  $N_v$  for accessing neighbors of a given vertex v. LogGraph only requires defining the following *types*: the offset structure ( $\mathcal{O}$ ) type, the offset compression structure ( $\mathcal{L}[\mathcal{O}]$ ) type, and the transformer ( $\mathcal{T}$ ) type.

```
1 template<typename \mathcal{O}, typename \mathcal{L}[\mathcal{O}], typename \mathcal{T}> 2 class LogGraph : public BaseLogGraph { //Class template. 3 \mathcal{O}* offsets; //Opaque structure for storing offsets 4 \mathcal{L}[\mathcal{O}]* compressor; //Logarithmization scheme for offsets 5 \mathcal{T}* transformer; //Scheme acting upon permuted vertex IDs 6 }; 7 8 template<typename \mathcal{O}, typename \mathcal{L}[\mathcal{O}], typename \mathcal{T}> // Constructor. 9 LogGraph<\mathcal{O}, \mathcal{L}[\mathcal{O}], \mathcal{T}>::LogGraph(Permutation \mathcal{P}, AA* aa) { 10 //aa is an instance of an adjacency array. 11 aa->permute(\mathcal{P}); //Relabel vertices. Note that \mathcal{P} isn't a type 12 transformer = new \mathcal{T}(); //Create a new transformer object. 13 transformer = new \mathcal{D}(); //Create a new object for offsets. 15 compressor = new \mathcal{L}[\mathcal{O}](); 16 compressor = new \mathcal{L}[\mathcal{O}](); 17 compressor = new \mathcal{L}[\mathcal{O}](); 18 template<typename \mathcal{O}, typename \mathcal{L}[\mathcal{O}], typename \mathcal{T}> 20 //v_id is an opaque type for a vertex ID. 19 template<typename \mathcal{O}, typename \mathcal{L}[\mathcal{O}], typename \mathcal{T}> 20 //v_id is an opaque type for a vertex ID. 21 v_id* LogGraph<\mathcal{O}, \mathcal{L}[\mathcal{O}], \mathcal{T}>:: getNeighbors(v_id v) {//Resolve N_v. 22 v_id offset = offsets->getOffset(v); 23 v_id* neighbors = tr->decodeNeighbors(v, offset); 24 return neighbors; 25 1
```

Listing 3: (§ 6) A graph representation from the Log(Graph) library.

Note that the permuter  $\mathcal{P}$  is an *object*, not *type*. As relabeling is executed only during preprocessing, it does not impact time-critical functions. Thus, selecting a given permutation can be done with simple branches based on the value of  $\mathcal{P}$ .

## 7 EVALUATION

We now illustrate that Log(Graph) offers the sweetspot between low-overhead decompression and high compression ratios, enabling high-performance graph processing on top of compressed datasets.

#### 7.1 Evaluation Methodology

We first describe evaluation methodology.

- 7.1.1 Goals. We illustrate that the Log(Graph) schemes offer (1) storage reductions, in many cases comparable to those of the state-of-the-art graph compression schemes, and (2) low-overhead decompression that enables high-performance graph processing running over compressed graph datasets.
- 7.1.2 Considered Algorithms. We consider the following algorithms included in the GAP Benchmark Suite [11]: Breadth-First Search (BFS), PageRank (PR), Single Source Shortest Paths (SSSP), Betweenness Centrality (BC), Connected Components (CC), and Triangle Counting (TC). BFS, SSSP, and BC represent various types of traversals. PR is an iterative scheme where all the vertices are accessed in each iteration. CC represents protocols based on pointer-chasing. Finally, TC stands for non-iterative compute-intensive tasks.
- BFS: A state-of-the-art variant with direction-optimization and other enhancements that reduce data transfer [10, 11].
- **SSSP**: An optimized  $\Delta$ -Stepping algorithm [11, 71, 76].
- CC: A variant of the Shiloach-Vishkin scheme [8, 88].
- BC: An enhanced Brandes' scheme [11, 24, 72].

| Type          | ID   | Name                      | n     | m     | đ     |  |  |
|---------------|--|---------------------------|-------|-------|-------|--|--|
|               | uku  | Union of .uk domain       | 133M  | 4.66B | 34.9  |  |  |
|               | uk   | .uk domain                | 110M  | 3.45B | 31.3  |  |  |
|               | sk   | .sk domain                | 50.6M | 1.81B | 35.75 |  |  |
|               | gho  | Hosts of the gsh webgraph | 68.6M | 1.5B  | 21.9  |  |  |
| Web graphs    | wb   | WebBase                   | 118M  | 855M  | 7.24  |  |  |
|               | tpd  | Top private domain        | 30.8M | 490M  | 15.9  |  |  |
|               | wik  | Wikipedia links           | 12.1M | 288M  | 23.72 |  |  |
|               | tra  | Trackers                  | 27.6M | 140M  | 5.08  |  |  |
|               | Others   | s: tra, ber, gog, sta     |       |       |       |  |  |
| Affiliation   | orm  | Orkut Memberships         | 8.73M | 327M  | 37.46 |  |  |
| graphs        | ljm  | LiveJournal Memberships   | 7.48M | 112M  | 15    |  |  |
|               | fr   | Friendster                | 65.6M | 1.8B  | 27.53 |  |  |
| Social        | tw   | Twitter                   | 49.2M | 1.5B  | 30.5  |  |  |
| networks      | ork  | Orkut                     | 3.07M | 117M  | 38.14 |  |  |
|               | Others: ljn, pok, flc, gow, sl1, sl2, epi, you, dbl, amz     |                           |       |       |       |  |  |
| Road networks | usrn   | USA road network          | 23.9M | 28.8M | 1.2   |  |  |
|               | Others: rca, rtx, rpa  |                           |       |       |       |  |  |
| Various       | Purchase networks (am1-am4), communication graphs (ema, wik) |                           |       |       |       |  |  |

Table 5: The used real-world graphs (sorted by m). The details are provided for  $n>10{\rm M}$  or  $m>100{\rm M}$ . The largest ones are bolded.

- PR: A variant without atomic operations [11, 85, 86].
- TC: An optimized algorithm that reduces the computational complexity by preprocessing the input graph [31].

7.1.3 Considered Graphs. We analyze synthetic power-law (the Kronecker model [67]), synthetic uniform (the Erdős-Rényi model [43]), and real-world datasets (including SNAP [68], KONECT [65], DIMACS [40], and WebGraph [23]); see Table 5 for details. Now, for Kronecker graphs, we denote them with symbols sX\_eY where s is the scale (i.e., log<sub>2</sub> n) and e is the average number of edges per vertex. Due to a large amount of data we present and discuss in detail a comprehensive subset; the remainder follows similar patterns.

7.1.4 Experimental Setup and Architectures. We use the following systems to cover various types of machines:

- CSCS Piz Daint is a Cray with various XC\* nodes. Each XC50 compute node contains a 12-core HT-enabled Intel Xeon E5-2690 CPU with 64 GiB RAM. Each XC40 node contains two 18-core HT-enabled Intel Xeons E5-2695 CPUs with 64 GiB RAM. The interconnection is based on Cray's Aries and it implements the Dragonfly topology [44, 62]. The batch system is slurm 14.03.7. This machine represents massively parallel HPC machines.
- Monte Leone is an HP DL 360 Gen 9 system. One node has: two Intel E5-2667 v3 @ 3.2GHz Haswells (8 cosocket), 2 hardware threads/core, 64 KB of L1 and 256 KB of L2 (per core), and 20 MB of L3 and 700 GB of RAM (per node). It represents machines with substantial amounts of memory.
- 7.1.5 Evaluation Methodology. We use the arithmetic mean for data summaries. We treat the first 1% of any performance data as warmup and we exclude it from the results. We gather enough data to compute the median and the nonparametric 95% confidence intervals.

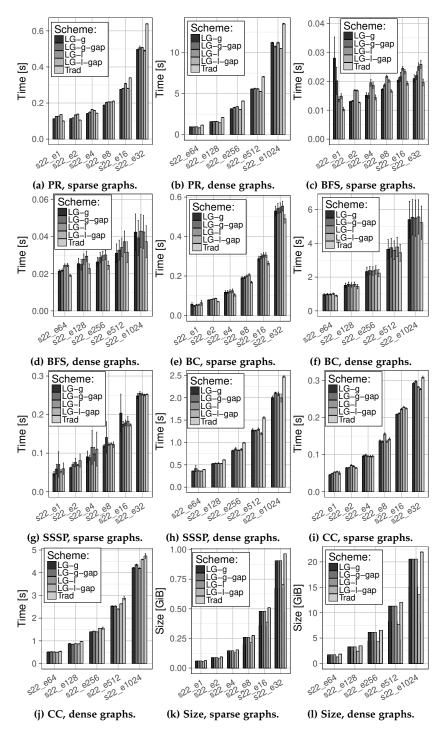


Figure 6: (§ 7.2) Log(Graph) performance analysis, logarithmizing fine elements,  $n = 2^{22}$ , T = 16 (full parallelism), Kronecker graphs.

## 7.2 Logarithmizing Fine Elements

We first illustrate that logarithmizing fine graph elements, especially vertex IDs, reduces the size of graphs compared to the traditional adjacency arrays and incurs negligible performance overheads (in the worst case) or offers speedups (in the best case). The former is due to overheads from bitwise manipulations over the input data. Simultaneously, smaller

pressure on the memory subsystem due to less data transferred to and from the CPU results in performance improvements. This class of schemes should be used in order to maintain highest performance of graph algorithms while enabling moderate reductions in storage space for the processed graphs.

7.2.1 Log(Graph) Variants and Comparison Targets. We consider four variants of Log(Graph): LG-g (the global approach),

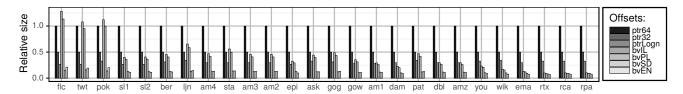


Figure 7: (§ 7.3) Illustration of the size differences of various  $\mathcal{O}$  (both offset arrays and bit vectors). The offset sizes are  $W \in \{32,64,\lceil \log n \rceil \}$ .

LG-g-gap (the global approach with fixed-size gap encoding), LG-1 (the local approach), and LG-1-gap (the local approach with fixed-size gap encoding). We also incorporate the ILP heuristic for relabeling from § 3.6 that enhances the local approach. We compare Log(Graph) to the tuned GAPBS code that uses a traditional adjacency array (Trad).

7.2.2 Performance and Size on Single Nodes. The results can be found in Figure 6. The collected data confirms our predictions. In many cases Log(Graph) offers performance comparable or better than that of the default adjacency array, for example for PR and SSSP. Simultaneously, it reduces  $|\mathcal{A}|$  compared to Trad; the highest advantages are due to LG-1-gap ( $\approx$ 35% over LG-1); LG-g-gap does not improve much upon LG-g.

7.2.3 Scalability. Log(Graph) advantages directly extend to distributed memories. Here, we measure the amount of communicated data and compare it to Trad. For example, in a distributed BFS and for 1024 compute nodes, this amount is consistently reduced by  $\approx$ 37% across the considered graphs. We also conducted scalability analyses; the performance pattern is not surprising and all the Log(Graph) variants finish faster as T increases. Full results are in the Appendix (§ 10.2.1, § 10.2.2).

7.2.4 ILP Heuristic. We also investigate the impact from the ILP heuristic from § 3.6. It reduces the size of graphs and we obtain consistent improvements or 1–4%, for example from 0.614 GB to 0.604 GB for the ork graph. The ILP heuristic could be used on top of gap-encoding when the user requires the highest compression ratio and still prefers to logarithmize fine elements (instead of logarithmizing  $\mathcal{A}$ ) to ensure highest performance of processing graphs.

7.2.5 Key Insights and Answers. The most important insights are as follows. First, logarithmizing fine elements does reduce storage for graphs while ensuring high-performance and scalability; both on shared- and distributed-memory machines. Second, both ILP (§ 3.6) and fixed-size (§ 3.7) gap encoding reduce  $|\mathcal{A}|$ , with the latter being a definite winner.

## 7.3 Logarithmizing Offset Structure $\mathcal{O}$

We show that logarithmizing  $\mathcal{O}$  with succinct bit vectors (1) brings large storage reductions over simple bit vectors and offset arrays and (2) enables low-overhead decompression, matching performance of adjacency arrays in parallel settings.

7.3.1 Log(Graph) Variants and Comparison Targets. We investigate all the described  $\mathcal{O}$  variants of offset arrays and bit vectors presented in Table 4. We also incorporate a variant, denoted as ptrLogn, where we logarithmize each offset treated as a fine

element, as described in § 3.4. We also consider compression with zlib [41].

7.3.2 Size: Which Bit Vector is the Smallest? We first compare the size of all bit vectors for graphs of various sparsities  $\overline{d}$ ; see Figure 8. Static succinct bit vectors consistently use the least space. Interestingly, bvSD uses more space than bvEN for graphs with lower  $\overline{d} \leq 15$ . This is because the term  $\log \binom{\frac{2Nm}{B}}{n}$  grows faster with the number of edges than that of bvEN.

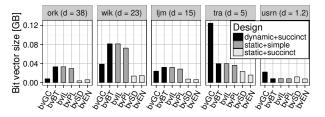


Figure 8: Analysis of the sizes of bit vectors (plots sorted by the average degree  $\overline{d}$ ).

7.3.3 Size: Bit Vectors or Offset Arrays? We next compare the size of offset arrays ( $W \in \{32,64, \lceil \log n \rceil\}$ ) and selected bit vectors in Figure 18. As expected, offset arrays are the largest except for graphs with very high  $\overline{d}$ . The sparser a graph, the bigger the advantage of bit vectors. Although  $|\mathcal{O}|$  grows linearly with m for bit vectors, the rate of growth is low (bit vector take only one bit for a single edge, assuming B is one word size). Again, bvEN is the smallest in most cases.

7.3.4 Size: When To Condense  $|\mathcal{O}|$ ? For many graphs,  $|\mathcal{A}| \gg |\mathcal{O}|$  and condensing  $|\mathcal{O}|$  brings only little improvement. Thus, we also investigate when to condense  $|\mathcal{O}|$ . We analyze the listed graphs and conclude that  $|\mathcal{O}| \approx |\mathcal{A}|$  if the graph is sparse enough:  $\overline{d} \leq 5$ . This is illustrated in Figure 9. In such cases, condensing  $\mathcal{O}$  is at least as crucial as  $\mathcal{A}$ .

7.3.5 Size: Succinctness or Compression? We finally analyze the effect of traditional compression included in  $C[\mathcal{O}]$  on the example of the well-known zlib [41]. We present the results in Figure 10; (64-bit offset arrays represent all pointer schemes that followed similar results). Compressed variants of ptr64 and bvPL are ptr64C and bvPLC. Once more, the results heavily depend on d. For bit vectors, the sparser the graph, the more compressible  $\mathcal{O}$  is; for d < 10, bvPLC is smaller than both bvSD and bvEN. Interestingly, ptr64C is smaller than ptr64 by an identical ratio regardless of d. We conclude that zlib offers comparable or slightly (by up to  $\approx$ 20%) better  $|\mathcal{O}|$  reductions than succinct designs. We now proceed to show that these advantages are annihilated by performance penalties.

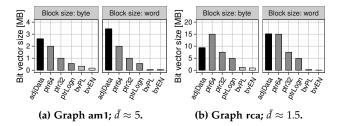
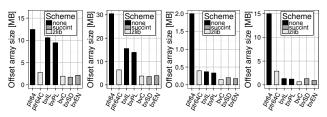


Figure 9: Illustration of storage required for both  $\mathcal A$  and  $\mathcal O$  for graphs with various average degrees  $\bar d$  when varying the block size B.



(a) pok;  $\bar{d}\approx 20$ . (b) ljn;  $\bar{d}\approx 10$ . (c) am1;  $\bar{d}\approx 5$ . (d) rca;  $\bar{d}\approx 1.5$ .

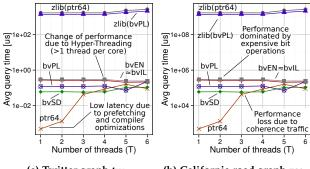
Figure 10:  $|\mathcal{O}|$  for various  $\overline{d}$  when varying the compression scheme.

7.3.6 Performance. Finally, we analyze the performance of various  $\mathcal{O}$  designs queried by T threads in parallel. Each thread fetches offsets of 1,000 random vertices. The results for twt and rca (representing graphs with high and low  $\bar{d}$ ) are in Figure 11. First, bvEN is consistently slowest due to its complex design; this dominates any advantages from its small size and better cache reuse. Surprisingly, bvEN is followed by bvIL that has the biggest  $|\mathcal{O}|$  (cf. Figure 18); its time/space tradeoff is thus not appealing for graph processing. Finally, bvPL and bvSD offer highest performance, with bvSD being the fastest for  $T \le 4$  (the difference becomes diluted for T > 4 due to more frequent cache line evictions). The results confirm the theory: bvPL offers O(1) time accesses (while paying a high price in storage, cf. Figure 18) and bvSD uses little storage and fits well in cache. Next, we study offset arrays. ptr64 is the fastest for  $T \le 4$  due to least memory operations. Interestingly, the smaller *T*, the lower the latency of ptr64. We conjecture this is because fewer threads cause less traffic caused by the coherence protocol. As for zlib, it entails costly performance overheads as it requires decompression. We tried a modified blocked zlib variant without significant improvements.

7.3.7 Further Analyses. We vary the block size B that controls the granularity of A to be an 8-bit byte or a 64-bit word; see Figure 9. First, larger B reduces each  $|\mathcal{O}|$  (as  $|\mathcal{O}|$  is proportional to B). Next,  $|\mathcal{A}|$  grows with B. This phenomenon is similar to the internal fragmentation in memory allocation. Here, each  $A_v$  is aligned with respect to B. The larger B, the more space may be wasted at the end of each array.

Other analyses are included in the Appendix (§ 10.3).

7.3.8 Key Insights and Answers. We conclude that succinct bit vectors are a good match for  $\mathcal{O}$ . First, they reduce  $|\mathcal{O}|$  more than any offset array and are comparable to traditional compression methods such as zlib. Next, they closely match the



(a) Twitter graph tw.

(b) California road graph rca.

Figure 11: (§ 7.3) Performance analysis of various types of  $\mathcal{O}$ .

performance of offset arrays for higher thread counts and are orders of magnitude faster than zlib. Finally, they consistently retain their advantages when varying the multitude of parameters, both related to input graphs  $(\overline{d})$  and to the utilized AA (B and A). They can enhance any system for condensing static or slowly changing graphs that uses  $\mathcal{O}$ .

## 7.4 Logarithmizing Adjacency Structure A

Finally, we evaluate the logarithmization of  $\mathcal{A}$  and show that it offers storage reductions that are in many cases comparable to that of modern graph compression schemes while providing significant speedups due to low-overhead decompression. This class of schemes should be used in order to maintain highest reductions in storage space for graphs while enabling large speedups over the existing graph compression schemes.

7.4.1 Log(Graph) Variants and Comparison Targets. We evaluate all the discussed schemes: RB (§ 5.3.1), BRB (§ 5.3.2), DMd as well as DMf (§ 5.6), the traditional adjacency array (Trad), the state-of-the-art WebGraph (WG) [22] compression system, POD (§ 5.4.2), and the combination of these two (§ 5.5). We use the WebGraph original tuned Java implementation for gathering the data on compression ratios but, as Log(Graph) is developed in C++, we use a proof-of-a-concept C++ implementation of WG schemes for a fair C++ based performance analysis.

7.4.2 BRB: Alleviating RB's Preprocessing. We start with illustrating that BRB alleviates preprocessing overhead inherent to RB. Table 6 shows the overhead from RB compared to a simple AA. Now, BRB's preprocessing takes equally long if we build the full separator tree. The idea is to build a given limited number of the separator tree levels. We illustrate this analysis in Figure 12. Using fewer partitioning levels increases  $|\mathcal{A}|$  but also reduces the preprocessing time (it approximately doubles for each new level). Interestingly, the storage overhead from preserving the recursive graph structure begins to dominate at a certain level, annihilating further  $|\mathcal{A}|$  reductions.

Yet, BRB comes with overheads while resolving  $N_v$  because one must construct vertex IDs from bit strings. This results in a 2-2.5x slowdown of obtaining  $N_v$ , depending on the graph. We conclude that whether to use RB or BRB should depend on the targeted workload: for frequent accesses to  $N_v$  one

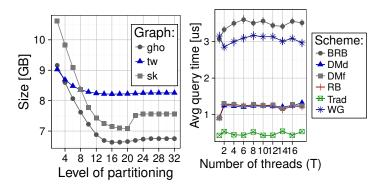


Figure 12: (§ 7.4) BRB analysis. Figure 13: (§ 7.4) The performance of  $N_v$  for the orm graph.

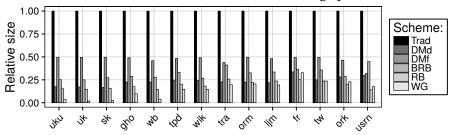


Figure 14: (§ 7.4) Illustration of the storage overhead of different types of A.

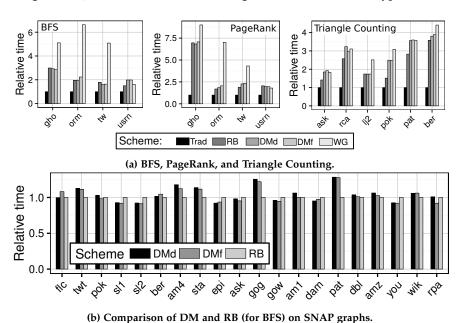


Figure 15: (§ 7.4) The analysis of the performance impact of Log(Graph) on parallel graph algorithms and comparison to the C++ implementation of WebGraph schemes. The geometric mean of ratios of DMd and WG is  $\approx$ 0.5 (BFS),  $\approx$ 0.6 (PageRank), and  $\approx$ 0.9 (TC).

should use RB while to handle large or evolving graphs that require continual preprocessing one should use BRB.

7.4.3 DMd: Approaching the Time/Space Sweetspot. Next, we illustrate that DMd significantly reduces  $|\mathcal{A}|$ , resolves  $N_v$  fast, outperforms WG, uses less storage than DMf, and can be generated fast. The size analysis is shown in Figure 14. We use

relative sizes for clarity of presentation; the largest graphs use over 60 GB in size (in Trad). DMf and DMd generate much smaller  $\mathcal A$  than Trad, with DMd outperforming DMf, being comparable or in many cases better than either RB or BRB (e.g., for ljm). Now, in various cases DMd closely matches WebGraph, for example for tw, fr, ljm. For others, it gives slightly larger  $\mathcal A$  (e.g., for wik). Next, we also derive time to

| Graph            | uku   | gho   | orm   | tw    | usrn | ema  | am1  |
|------------------|-------|-------|-------|-------|------|------|------|
| Generation of RB | 981.5 | 458.9 | 101.6 | 572.3 | 47.7 | 0.33 | 0.41 |
| Generation of AA | 19.5  | 5.9   | 1.1   | 5.8   | 0.3  | 0.02 | 0.02 |

Table 6: (§ 7.4) Illustration of preprocessing overheads [seconds].

obtain  $N_v$ ; WG is consistently slower (>2x) than DMd; more results are in Figure 13 and the Appendix (§ 10.4.4). We conclude that DMd offers the storage/performance sweetspot: it ensures high level of condensing, trades a little storage for fast  $N_v$ , and finally takes significantly (>10x for RB) less time to generate than any other scheme  $\mathcal{A}$ .

7.4.4 Preprocessing. Log(Graph) preprocessing time is negligible, except for BRB. WebGraph is consistently slower.

7.4.5 Further Analyses. Other analyses include: investigating the ILP schemes, using various types of cuts while building the separator tree, and varying the maximum allowed difference in the sizes of subgraphs derived while partitioning. These analyses are included in the Appendix (§ 10.4). Here, we conclude that ILP does improve upon RB and DM by reducing sums of differences between consecutive IDs.

7.4.6 Key Insights and Answers. We conclude that BRB alleviates RB's preprocessing overheads while DMd offers the best space/performance tradeoff.

## 7.5 The Log(Graph) Library

We finally evaluate the Log(Graph) library and show that it ensures high performance.

7.5.1 Performance: Graph Algorithms. We use the Log(Graph) library to implement graph algorithms. We present the results for BFS, PR, and TC. We use succinct bit vectors (bvSD) as  $\mathcal O$ and various schemes for A. Our modular design based on the established model enables quick and easy implementation of A; each variant requires at most 20 lines of code. The results are shown in Figure 15. The BFS and PR analyses for large graphs (gho, orm, tw, usrn) illustrate that DMd is comparable to RB and DMf, merely up to 2x slower than the uncompressed Trad, and significantly faster (e.g., >3x for orm) than WebGraph. The relative differences for TC are smaller because the high computational complexity of TC makes decompression overheads less severe. Finally, we also study the differences between DMd and RB as well as DMf in more detail in Figure 15b) for a broader set of SNAP graphs. We conclude that DMd offers performance comparable to the state-of-the-art RB as well as DMf, while avoiding costly overheads from recursive partitioning.

7.5.2 Performance: Graph Accesses. We also evaluate obtaining  $d_v$  and  $N_v$ . This also enables understanding the performance of succinct structures in a parallel setting, which is of independent interest. Full results are in the Appendix (§ 10.4.4). Trad is the fastest (no decoding). The difference is especially visible for bvSD and  $f_v$  due to the complex  $\mathcal O$  design. DMd, DMf, and RB differ only marginally (1-3%) due to decoding.

#### 7.6 Discussion of Results

Our evaluation confirms the characteristics of three logarithmization families of schemes.

First, **logarithmizing fine elements** does deliver storage reductions (20-35%) compared to the traditional adjacency array and it enables very high performance close to or even exceeding that of tuned graph processing codes. It enables its merits on both shared- and distributed-memory machines.

Next, **logarithmizing adjacency data** is somewhat an opposite to the logarithmization of fine elements: it aggressively reduces storage, in some cases by up to  $\approx\!80\%$  compared to the adjacency array, approaching the compression ratios of modern graph compression schemes and simultaneously offering speedups of around  $3\times$  over these schemes. Specifically, the BRB scheme alleviates RB's preprocessing overheads while the DMd scheme offers the best space/performance tradeoff. Yet, this family of schemes leads to higher overheads in performance than the logarithmization of fine elements. Thus, it should be used when reducing storage outweighs achieving highest performance.

Finally, **logarithmizing offset structures** can enhance *any* parallel graph processing computation because it does not incur performance overheads in parallel settings (for  $T \geq 4$  in our tests) while it does reduce storage required for offsets (a part of the adjacency array) even by >90%. We conclude that succinct bit vectors are a good match for  $\mathcal{O}$ . First, they reduce  $|\mathcal{O}|$  more than any offset array and are comparable to traditional compression methods such as zlib. Next, they closely match the performance of offset arrays for higher thread counts and are orders of magnitude faster than zlib. Finally, they consistently retain their advantages when varying the multitude of parameters.

#### **8 RELATED WORK**

We now discuss how Log(Graph) differs from or complements various aspects of graph processing and compression. As we illustrated, *Log(Graph)* is a tool that can enhance any graph processing engine, benchmark, or algorithm that stores graphs as adjacency arrays, such as GAPBS [11], Pregel [73], HAMA [87], GraphLab [69], Spark [102], Galois [63], PBGL [53], GAPS [11], Ligra [90], Gemini [103], Tux² [100], Green-Marl [56], and others [15, 19, 47]. It could also be used to enhance systems and schemes where graphs are modeled with their adjacency matrix [18, 29, 75, 92]. For example, one could use logarithmized vertex IDs to accelerate graph processing and reduce the pressure on the memory subsystem [12] or network in distributed-memory environments [13, 14, 16, 46, 85].

## 8.1 Log(Graph) and Compact Schemes

A graph representation based on recursive partitioning, proposed by Blandford et al. [20], was proved to be *compact*: it takes O(n) bits for an input graph with n vertices. It reduces  $|\mathcal{A}|$  for several real-world graphs. Yet, its preprocessing is costly. Log(Graph) alleviates it with the BRB scheme.

#### 8.2 Log(Graph) and Succinct Schemes

Log(Graph) uses and puts in practice succinct designs to enhance graph storage and processing. There are various succinct graph representations [5, 9, 21, 34, 39, 50, 51, 57–60, 77, 81, 83, 97]

but they are mostly theoretical structures with large hidden constants, negligible asymptotic enhancements over the respective storage lower bound, or no practical codes. Succinct [4] is a data store that uses succinct data structures; yet, it does not specifically target graphs or graph processing. Some works [89] construct succinct structures in parallel, but they do *not* process them in parallel. Finally, there are several libraries of succinct data structures [2, 37, 45, 48, 49, 54]. Contrarily to our work, none of these designs enhances graph processing and they do not address parallel processing of a succinct data structure.

## 8.3 Log(Graph) and Compression Schemes

A mature compression system for graphs is WebGraph [22]. There are also other works [3, 6, 7, 17, 25, 26, 28, 30, 32, 33, 35, 42, 55, 61, 66, 74, 79, 80, 82, 84, 93, 94, 96]. Some mention encoding some vertex IDs with the logarithmic number of bits [3, 94]; Log(Graph) extends them with schemes such as local logarithmization § 3.2.2. Several works use ILP to relabel vertices to reduce |A| [30, 42]. Others collapse specified subgraphs into supervertices and merge edges between them into a superedge [28, 82, 93]. These systems come with complex compression and costly decompression. Next, Ligra+ [91] compresses graphs while ensuring high performance of graph algorithms. It is orthogonal to Log(Graph) as it uses parallel compute power to provide fast decoding while Log(Graph) relies on simplicity and it can can be used to enhance Ligra+ (e.g., with local vertex ID or  $\mathcal{O}$  logarithmization) and ensure even more performance. Moreover, G-Store [64] is a storage system for graphs that, among others, removes most signigicant bit (MSB) zeros of vertex IDs within one tile of 2D partitioning. In general, removing MSB zeros was proposed even before G-Store [3, 94]. We enhance this technique and apply it holistically to all the considered fine graph elements. The technique in G-Store is orthogonal to ours and can be combined with the hierarchical logarithmization to reduce space even further. There are also several works that reorder vertex IDs for more performance. For example, Wei et al. [98] reduce cache miss rate. As their most important goal is to accelerate graph processing without storage reductions, we exclude this work from a more detailed discussion as less related. We conclude that Log(Graph), on one hand, enables simple and generic logarithmization of fine elements for inexpensive storage reductions and possible performance improvements. Simultaneously, it comes with more sophisticated schemes for graphs with more specific properties such as separability.

## 9 CONCLUSION

Reducing graph storage overheads is important in large-scale computations. Yet, established schemes such as WebGraph [22] negatively impact performance. To address this, we propose Log(Graph): a graph representation that applies logarithmic storage lower bounds to (aka "logarithmizes") various graph elements.

First, logarithmizing fine elements offers simplicity and negligible performance overheads or even speedups from reducing data transfers. It can enhance virtually any graph processing engine in shared- and distributed-memory settings. For example, we accelerate SSSP in the GAP Benchmark [11] by  $\approx$ 20% while reducing the required storage by 20-35%.

To logarithmize offset or adjacency data, we use *succinct data structures* [58, 81] and ILP. We investigate the associated tradeoffs and identify as well as tackle the related issues, enhancing the processing and storing of both specific and general graphs. For example, Log(Graph) outperforms Web-Graph schemes while nearly matching its compression ratio with various schemes. We provide a carefully crafted and extensible, high-performance implementation.

Finally, to the best of our knowledge, our work is the first performance analysis of accessing succinct data structures in a parallel environment. It illustrates surprising differences between succinct bit vectors and offset arrays when varying the amount of parallelism. Our insights can be used by both theoreticians and practitioners to develop more efficient succinct schemes for parallel settings.

## **ACKNOWLEDGEMENTS**

We thank Juraj Hromkovič for inspiring discussions and useful comments that helped us improve the quality of the paper. We thank Guy Blelloch for providing us with the source code of some succinct and compact designs, and Simon Gog for help and useful information. We thank the CSCS and ALCF teams granting access to the Piz Dora and Vesta machines, and for their excellent technical support.

## 10 APPENDIX

## 10.1 Theory: Additional Analyses

Here, we first provide the derivation of the expressions for  $\mathscr O$  and  $\mathscr A$  for power-law graphs. We assume that the minimum degree is 1 and also use the recent result that bounds the maximum degree in a power-law graph with high  $\left(1-\frac{1}{\log n}\right)$ 

probability [18]:  $\hat{d} \leq \left(\frac{\alpha n \log n}{\beta - 1}\right)^{\frac{1}{\beta - 1}}$ . We now aim to derive an expression for m as a function of  $\alpha$  and  $\beta$ . Using the degree distribution we have

$$m = \frac{1}{2} \sum_{x=1}^{\hat{d}} x f(x) = \frac{1}{2} \sum_{x=1}^{\hat{d}} \alpha x^{1-\beta}$$
 (10)

This can be approximated with an integral

$$m \approx \frac{1}{2} \int_{x=1}^{\hat{d}} \alpha x^{1-\beta} dx = \frac{\alpha}{2} \frac{1}{(2-\beta)} \left( \hat{d}^{2-\beta} - 1 \right)$$
 (11)

Plugging this into the storage expression, we obtain

$$E[|\mathscr{A}|] \approx \frac{\alpha}{2-\beta} \left( \left( \frac{\alpha n \log n}{\beta - 1} \right)^{\frac{2-\beta}{\beta - 1}} - 1 \right) \left( \lceil \log n \rceil + \lceil \log \widehat{\mathcal{W}} \rceil \right)$$
(12)

$$E[|\mathscr{O}|] \approx n \left[ \log \left( \frac{\alpha}{2 - \beta} \left( \left( \frac{\alpha n \log n}{\beta - 1} \right)^{\frac{2 - \beta}{\beta - 1}} - 1 \right) \right) \right]$$
 (13)

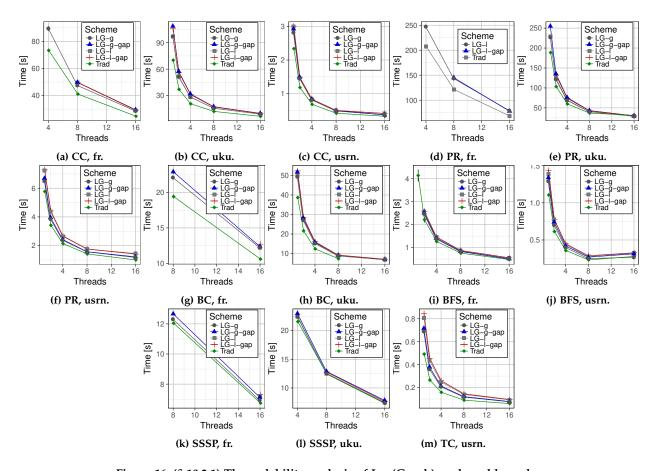


Figure 16: (§ 10.2.1) The scalability analysis of Log(Graph), real-world graphs.

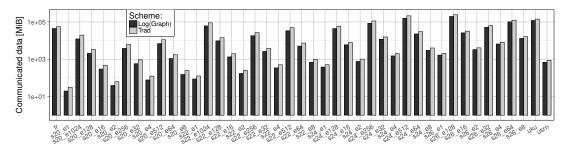


Figure 17: (§ 10.2.2) The amount of data communicated in a distributed-memory BFS for 1,024 compute nodes when logarithmizing fine-grained graph elements.

## 10.2 Logarithmizing Fine Elements: Additional Analyses

We now analyze in more detail how logarithmizing fine elements impacts aspects such as scalability or communicated data.

10.2.1 Investigating Scalability. We also provide the results of scalability analyses. We vary the number of threads *T* for various real-world graphs, see in Figure 16.

10.2.2 Investigating Distributed-Memory Settings. Finally, we also present results that show how Log(Graph) reduces the amount of communicated data in a distributed-memory environment

when logarithmizing fine-grained graph elements. This approach benefits from explicitly considering the locality of data [95]. The results are illustrated in Figure 17.

## 10.3 Logarithmizing $\mathcal{O}$ : Additional Analyses

In the main body of the work, we have only analyzed the influence of  $\mathscr{O}$ 's properties on  $|\mathscr{O}|$ . Yet, the scope of the interplay between AA's parameters is much broader:  $|\mathscr{O}|$  is also impacted by  $\mathscr{A}$ 's design. Specifically, if  $\mathscr{A}$  is encoded using a scheme that shrinks adjacency arrays, such as Blandford's RB scheme, then the size of  $\mathscr{O}$  based on pointer arrays should remain the same (as W is fixed) while bvPL and bvIL should shrink. Succinct designs are harder to predict due to more

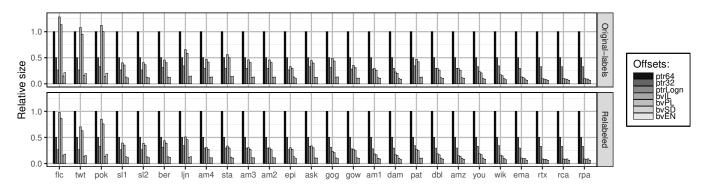


Figure 18: (§ 10.3) Illustration of the size of various  $\mathcal{O}$  with and without relabeling vertex IDs (with a traditional adjacency data structure  $\mathscr{A}$ ).

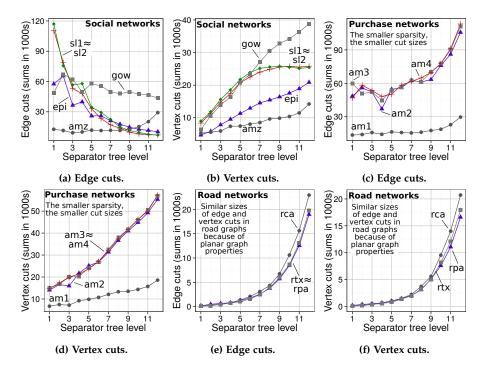


Figure 19: (§ 10.4.1) An illustration of sums of edge and vertex cuts at various levels of separator trees in different types of graphs.

complex dependencies; for example bvSD's length also gets smaller but as the ratio of ones to zeros gets higher,  $|\mathcal{O}|$  may as well increase; a similar argument applies to bvEN. We now analyze these effects by comparing the original  $|\mathcal{O}|$  to  $|\mathcal{O}|$  after relabeling of vertices according to the inorder traversal of the separator tree as performed in the Blandford's scheme; see Figure 18. As expected, all offset arrays remain identical because they only depend on fixed parameters. Contrarily, all the bit vectors shrink (e.g., bvPL and bvSD are on average  $\approx$ 25% and  $\approx$ 12% smaller). This is because the relabelled  $\mathscr A$  uses less storage, requiring shorter bit vectors.

## 10.4 Logarithmizing A: Additional Analyses

We also illustrate more analyses related to logarithmizing  $\mathscr{A}$ .

10.4.1 Using Vertex Cuts Instead of Edge Cuts. So far, we have only considered edge cuts (ECs) in the considered recursive partitioning schemes (RB and BRB). Yet, as explained in § 5.3.1, vertex cuts (VCs) can also be incorporated to enhance RB. They seem especially attractive as it can be proven that they are always smaller or equal than the corresponding ECs [99]. In our setting, this relationship is more complicated as we partition graphs recursively and the correspondence between ECs and VCs is lost. Thus, we first compute the total sums of sizes of ECs and VCs at various levels of respective separator trees, see Figure 19. We ensure that the respective partitions are of almost equal sizes. We did not find strong correlation between cut sizes and sparsities  $\bar{d}$ . We group selected representative graphs into social networks (SNs), purchase networks (PNs), and road graphs (RNs). For most SNs, ECs start from numbers much larger than in the corresponding

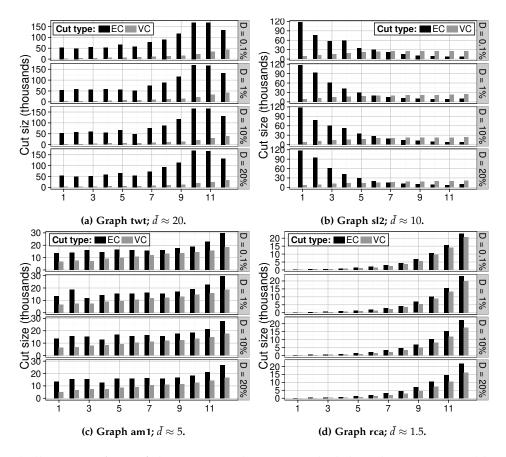


Figure 20: (§ 10.4.2) Illustration of vertex/edge cut sizes when varying the balancedness ratio  $\mathcal{D}$  and levels of respective separator trees.

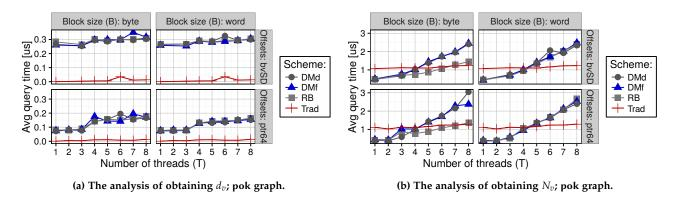


Figure 21: (§ 10.4.4) Performance analysis of accessing a graph in a parallel setting.

VCs, and then steadily decrease. This is due to vertices with very high degrees whose edges are cut early during recursive partitioning. Contrarily, VCs in SNs start from very small values and then grow. This is because it is easy to partition initial input SNs using VCs as they are rich in communities [101], but later on, as communities become harder to find, cut sizes grow. Then, ECs and VCs in PNs follow similar patterns; they increase together with levels of separator trees. This suggests that in both cases it becomes more difficult to find clusters after several initial partitioning rounds. Finally, ECs and VCs

in RNs differ marginally because these graphs are almost planar.

We conclude that, in most cases, VCs are significantly smaller than ECs, being potentially a more appealing tool in reducing  $|\mathscr{A}|$  because less information crosses partitions and has to be encoded as large differences in RB. Yet,  $\mathscr{A}$  based on VCs introduces redundancy as now some vertices are present in graph separators as well as in graph partitions. It requires additional lookup structures with *shadow pointers* [20] for mapping between such vertex clones (i.e., *shadow* 

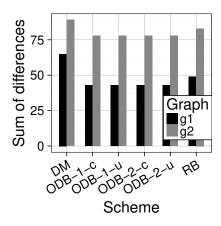


Figure 22: (§ 10.4.3) Analysis of POD/CMB.

vertex trees [20]). We calculated the number of shadow pointers in such structures and the resulting storage overheads in  $|\mathcal{A}|$  based on VCs. All the graphs follow similar trends. For example, twt requires 3.53M additional pointers, giving 4.81MB for  $|\mathcal{A}|$  (VCs, ptrLogn), as opposed to 3.1MB (ECs). Thus, the additional complexity from shadow vertex trees removes advantages from smaller cuts, motivating us to focus on ECs.

10.4.2 Relaxing Balancedness of Partitions. While bisecting G, we now let the maximum relative imbalance between the partition sizes be at most  $\mathcal{D}$ . We first analyze how changing  $\mathcal{D}$ influences sizes of ECs and VCs for each level of separator trees. We plot the findings for representative graphs in Figure 20. As expected, cuts become smaller with growing  $\mathcal{D}$ : more imbalance more often prevents partitioning clusters. Yet, these differences in sizes of both ECs and VCs are surprisingly small. For example, the difference between ECs for twt (level 1) is only around  $\approx$ 2%; other cases follow similar patterns. They do not impact the final  $|\mathcal{A}|$ , resulting in minor  $(\approx 1\%)$  differences.

10.4.3 Approaching the Optimal Labeling with POD/CMB. We now use POD and HYB to approach optimal labeling and outperform RB and DM. We use IBM CPLEX [36] to solve the ILP problems formulated in § 5.4.1 and § 5.4.2. We use two graphs g1 and g2, both consisting of two communities with few (<0.2m) edges in-between. Here, we illustrate (Figure 22) that POD/HYB do improve upon RB and DM by reducing sums of differences between consecutive labels. Each scheme is denoted as ODB-y-z: y indicates the variant of the objective function (y=1 for Eq. (4) and y=2 for Eq. (5)) and z determines if we force the obtained labels to be contiguous (z=c) or not (z=u). Each proposed scheme finds a better labeling than RB (by 5-10%) and DM (by 30-40%).

10.4.4 Investigating Performance of Graph Accesses. Here, we present the full results of the performance of obtaining  $d_v$  and  $N_v$ that we discussed briefly in § 7.4.

## REFERENCES

- [1] DYNAMIC: a succinct and compressed dynamic data structures library.
- Sux Implementing Succinct Data Structures. available at: http://sux. dsi.unimi.it.

- [3] M. Adler and M. Mitzenmacher. Towards compressing web graphs. DCC, 2001.
- R. Agarwal, A. Khandelwal, and I. Stoica. Succinct: Enabling Queries on Compressed Data. NSDI, 2015.
- [5] S. Alvarez-Garcia, G. de Bernardo, N. R. Brisaboa, and G. Navarro. A succinct data structure for self-indexing ternary relations. Journal of Discrete Algorithms, 43:38-53, 2017.
- [6] A. R. Asadi, E. Abbe, and S. Verdú. Compressing data on graphs with clusters. In Information Theory (ISIT), 2017 IEEE International Symposium on, pages 1583-1587. IEEE, 2017.
- Y. Asano, Y. Miyawaki, and T. Nishizeki. Efficient compression of web graphs. Computing and Combinatorics, pages 1-11, 2008.
- [8] D. A. Bader, G. Cong, and J. Feo. On the architectural requirements for efficient execution of graph algorithms. In Parallel Processing, 2005. ICPP 2005. International Conference on, pages 547-556. IEEE, 2005
- [9] J. Barbay, L. Castelli Aleardi, M. He, and J. Munro. Succinct Representation of Labeled Graphs. Algorithms and Computation, 2007.
- [10] S. Beamer, K. Asanovic, and D. Patterson. Direction-optimizing breadthfirst search. SC, 2012.
- [11] S. Beamer, K. Asanovic, and D. Patterson. The GAP benchmark suite. arXiv preprint arXiv:1508.03619, 2015.
- [12] M. Besta, S. M. Hassan, S. Yalamanchili, R. Ausavarungnirun, O. Mutlu, and T. Hoefler. Slim noc: A low-diameter on-chip network topology for high energy efficiency and scalability. ACM SIGPLAN Notices, 53(2):43-55,
- [13] M. Besta and T. Hoefler. Fault tolerance for remote memory access programming models. In ACM HPDC, pages 37–48, 2014.
- [14] M. Besta and T. Hoefler. Slim fly: A cost effective low-diameter network topology. In SC'14: Proceedings of the International Conference for High Performance Computing, Networking, Storage and Analysis, pages 348-359. IEEE, 2014
- [15] M. Besta and T. Hoefler. Accelerating irregular computations with hardware transactional memory and active messages. In Proceedings of the 24th International Symposium on High-Performance Parallel and Distributed Computing, pages 161-172. ACM, 2015.
- [16] M. Besta and T. Hoefler. Active access: A mechanism for highperformance distributed data-centric computations. In ACM ICS, 2015.
- [17] M. Besta and T. Hoefler. Survey and taxonomy of lossless graph compression and space-efficient graph representations. arXiv preprint arXiv:1806.01799, 2018.
- [18] M. Besta, F. Marending, E. Solomonik, and T. Hoefler. Slimsell: A vectorizable graph representation for breadth-first search. In Proc. IEEE IPDPS, volume 17, 2017.
- [19] M. Besta, M. Podstawski, L. Groner, E. Solomonik, and T. Hoefler. To push or to pull: On reducing communication and synchronization in graph computations. In Proceedings of the 26th International Symposium on High-Performance Parallel and Distributed Computing, pages 93-104. ACM,
- [20] D. K. Blandford, G. E. Blelloch, and I. A. Kash. Compact Representations of Separable Graphs. SODA, 2003.
- [21] G. Blelloch and A. Farzan. Succinct representations of separable graphs. In A. Amir and L. Parida, editors, Combinatorial Pattern Matching, volume 6129 of Lecture Notes in Computer Science, pages 138-150. Springer Berlin Heidelberg, 2010.
- [22] P. Boldi and S. Vigna. The WebGraph Framework I: compression echniques. WWW, 2004.
- [23] P. Boldi and S. Vigna. The WebGraph framework I: Compression techniques. In World Wide Web Conf. (WWW), pages 595-601, 2004.
- [24] U. Brandes. A faster algorithm for betweenness centrality. Journal of
- mathematical sociology, 25(2):163–177, 2001.
  [25] N. R. Brisaboa, S. Ladra, and G. Navarro. k2-trees for compact web graph representation. In *SPIRE*, volume 9, pages 18–30. Springer, 2009. [26] N. R. Brisaboa, S. Ladra, and G. Navarro. Compact representation of
- web graphs with extended functionality. Information Systems, 39:152-174,
- A. Brodnik and J. I. Munro. Membership in Constant Time and Almost-Minimum Space. SIAM J. Comput., 28(5):1627-1640, May 1999.
- G. Buehrer and K. Chellapilla. A scalable pattern mining approach to web graph compression with communities. WSDM, 2008.
- A. Buluç and J. R. Gilbert. The combinatorial blas: Design, implementation, and applications. The International Journal of High Performance Computing Applications, 25(4):496–509, 2011.
- [30] F. Chierichetti, R. Kumar, S. Lattanzi, M. Mitzenmacher, A. Panconesi, and P. Raghavan. On compressing social networks. In Proceedings of the 15th ACM SIGKDD international conference on Knowledge discovery and data mining, pages 219-228. ACM, 2009.
- [31] S. Chu and J. Cheng. Triangle listing in massive networks and its applications. In Proceedings of the 17th ACM SIGKDD international conference on Knowledge discovery and data mining, pages 672-680. ACM, 2011.
- [32] F. Claude and S. Ladra. Practical representations for web and social graphs. In Proceedings of the 20th ACM international conference on Information and knowledge management, pages 1185-1190. ACM, 2011.

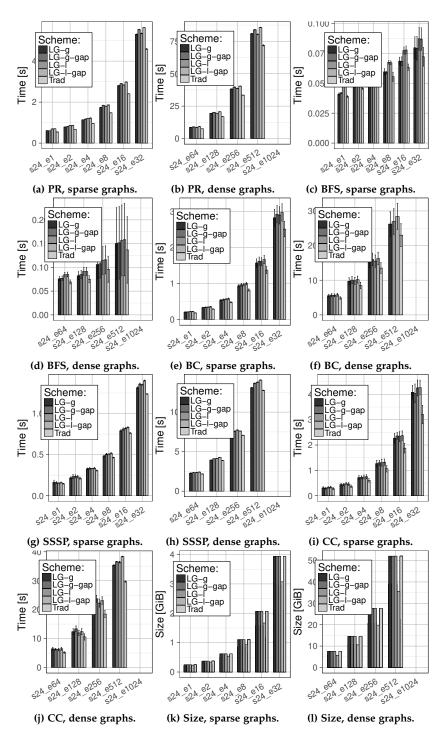


Figure 23: Log(Graph) performance analysis, logarithmizing fine elements,  $n=2^{24}$ , T=16 (full parallelism), Kronecker graphs.

- [33] F. Claude and G. Navarro. A fast and compact web graph representation. In International Symposium on String Processing and Information Retrieval,
- pages 118–129. Springer, 2007.
  [34] F. Claude and G. Navarro. Practical rank/select queries over arbitrary sequences. In *In Proc. 15th SPIRE*, *LNCS 5280*, pages 176–187, 2008.
- [35] F. Claude and G. Navarro. Extended compact web graph representations.
- Algorithms and Applications, 6060:77–91, 2010.
  [36] I. I. CPLEX. V12. 1: User's Manual for CPLEX. International Business Machines Corporation, 46(53):157, 2009.
- [37] Daisuke Okanohara. rsdic Compressed Rank Select Dictionary. avail-
- able at: http://code.google.com/p/rsdic.
  J. Dean. Challenges in building large-scale information retrieval systems.
  In Keynote of the 2nd ACM International Conference on Web Search and Data Mining (WSDM), 2009.
- [39] E. Demaine. Advanced Data Structures, 2012. Lecture Notes.
- [40] C. Demetrescu, A. V. Goldberg, and D. S. Johnson. The Shortest Path Problem: Ninth DIMACS Implementation Challenge, volume 74. American Math. Soc., 2009.

- [41] P. Deutsch and J.-L. Gailly. ZLIB Compressed Data Format Specification, 1996.
- [42] J. Diaz, J. Petit, and M. Serna. A survey of graph layout problems. CSUR, 2002.
- [43] P. Erdős and A. Rényi. On the evolution of random graphs. Selected Papers of Alfréd Rényi, 2:482–525, 1976.
- [44] G. Faanes, A. Bataineh, D. Roweth, T. Court, E. Froese, R. Alverson, T. Johnson, J. Kopnick, M. Higgins, and J. Reinhard. Cray cascade: a scalable HPC system based on a Dragonfly network. In SC, page 103. IEEE/ACM, 2012.
- [45] Francisco Claude. libcds. https://github.com/fclaude/libcds.
- [46] R. Gerstenberger, M. Besta, and T. Hoefler. Enabling Highly-scalable Remote Memory Access Programming with MPI-3 One Sided. In ACM/IEEE Supercomputing, SC '13, pages 53:1–53:12, 2013.
- [47] L. Gianinazzi, P. Kalvoda, A. De Palma, M. Besta, and T. Hoefler. Communication-avoiding parallel minimum cuts and connected components. In *Proceedings of the 23rd ACM SIGPLAN Symposium on Principles and Practice of Parallel Programming*, pages 219–232. ACM, 2018.
- [48] Giuseppe Ottaviano. Succinct library. https://github.com/ot/succinct. [49] S. Gog, T. Beller, A. Moffat, and M. Petri. From Theory to Practice: Plug
- and Play with Succinct Data Structures. SEA, 2014.
- [50] S. Gog and M. Petri. Optimized succinct data structures for massive data. Software: Practice and Experience, 2014.
- [51] R. Gonzalez, S. Grabowski, V. Makinen, and G. Navarro. Practical implementation of rank and select queries. In Poster Proceedings Volume of 4th Workshop on Efficient and Experimental Algorithms (WEA), pages 27–38, 2005.
- [52] T. Granlund. Instruction latencies and throughput for AMD and Intel x86 Processors. Technical revort. KTH, 2012.
- x86 Processors. Technical report, KTH, 2012.
   [53] D. Gregor and A. Lumsdaine. The parallel BGL: A generic library for distributed graph computations. Parallel Object-Oriented Scientific Computing (POOSC), page 2, 2005.
- [54] R. Grossi and G. Ottaviano. Design of practical succinct data structures for large data collections. In Experimental Algorithms, pages 5–17. Springer, 2013.
- [55] C. Hernandez and G. Navarro. Compressed representation of web and social networks via dense subgraphs. In *International Symposium on String Processing and Information Retrieval*, pages 264–276. Springer, 2012.
- [56] S. Hong, H. Chafi, E. Sedlar, and K. Olukotun. Green-Marl: A DSL for Easy and Efficient Graph Analysis. In Proceedings of the Seventeenth International Conference on Architectural Support for Programming Languages and Operating Systems, ASPLOS XVII, pages 349–362, New York, NY, USA, 2012. ACM.
- [57] G. Jacobson. Space-efficient Static Trees and Graphs. In Proceedings of the 30th Annual Symposium on Foundations of Computer Science, SFCS '89, pages 549–554, Washington, DC, USA, 1989. IEEE Computer Society.
- [58] G. J. Jacobson. Succinct Static Data Structures. PhD thesis, 1988.
- [59] J. Jansson, K. Sadakane, and W.-K. Sung. Ultra-succinct representation of ordered trees. In Proceedings of the Eighteenth Annual ACM-SIAM Symposium on Discrete Algorithms, SODA '07, pages 575–584, Philadelphia, PA, USA, 2007. Society for Industrial and Applied Mathematics.
- [60] S. Kannan, M. Naor, and S. Rudich. Implicit Representation of Graphs. In SIAM Journal On Discrete Mathematics, pages 334–343, 1992.
- [61] A. Khan, S. S. Bhowmick, and F. Bonchi. Summarizing static and dynamic big graphs. *Proceedings of the VLDB Endowment*, 10(12):1981–1984, 2017.
- [62] J. Kim, W. J. Dally, S. Scott, and D. Abts. Technology-Driven, Highly-Scalable Dragonfly Topology. In Proceedings of the 35th Annual International Symposium on Computer Architecture, ISCA '08, pages 77–88, Washington, DC, USA, 2008. IEEE Computer Society.
- [63] M. Kulkarni, K. Pingali, B. Walter, G. Ramanarayanan, K. Bala, and L. P. Chew. Optimistic parallelism requires abstractions. In ACM SIGPLAN Conf. on Prog. Lang. Des. and Impl., PLDI '07, pages 211–222, New York, NY, USA, 2007. ACM.
- [64] P. Kumar and H. H. Huang. G-store: high-performance graph store for trillion-edge processing. In High Performance Computing, Networking, Storage and Analysis, SC16: International Conference for, pages 830–841. IEEE, 2016.
- [65] J. Kunegis. Konect: the koblenz network collection. In Proc. of Intl. Conf. on World Wide Web (WWW), pages 1343–1350. ACM, 2013.
- [66] S. Ladra. Algorithms and compressed data structures for information retrieval. 2011.
- [67] J. Leskovec, D. Chakrabarti, J. Kleinberg, C. Faloutsos, and Z. Ghahramani. Kronecker graphs: An approach to modeling networks. *Journal of Machine Learning Research*, 11(Feb):985–1042, 2010.
- [68] J. Leskovec and A. Krevl. SNAP Datasets: Stanford large network dataset collection. http://snap.stanford.edu/data, 2014.
- [69] Y. Low, J. Gonzalez, A. Kyrola, D. Bickson, C. Guestrin, and J. M. Hellerstein. Graphlab: A new framework for parallel machine learning. preprint arXiv:1006.4990, 2010.
- [70] A. Lumsdaine, D. Gregor, B. Hendrickson, and J. W. Berry. Challenges in Parallel Graph Processing. Par. Proc. Let., 2007.

- [71] K. Madduri, D. A. Bader, J. W. Berry, and J. R. Crobak. An experimental study of a parallel shortest path algorithm for solving large-scale graph instances. In 2007 Proceedings of the Ninth Workshop on Algorithm Engineering and Experiments (ALENEX), pages 23–35. SIAM, 2007.
- [72] K. Madduri, D. Ediger, K. Jiang, D. A. Bader, and D. Chavarria-Miranda. A faster parallel algorithm and efficient multithreaded implementations for evaluating betweenness centrality on massive datasets. In Parallel & Distributed Processing, 2009. IPDPS 2009. IEEE International Symposium on, pages 1–8. IEEE, 2009.
- [73] G. Malewicz et al. Pregel: a system for large-scale graph processing. SIGMOD, 2010.
- [74] S. Maneth and F. Peternek. Grammar-based graph compression. arXiv preprint arXiv:1704.05254, 2017.
- [75] T. Mattson, D. Bader, J. Berry, A. Buluc, J. Dongarra, C. Faloutsos, J. Feo, J. Gilbert, J. Gonzalez, B. Hendrickson, J. Kepner, C. Leiserson, A. Lumsdaine, D. Padua, S. Poole, S. Reinhardt, M. Stonebraker, S. Wallach, and A. Yoo. Standards for graph algorithm primitives. arXiv preprint arXiv:1408.0393, 2014.
- [76] U. Meyer and P. Sanders. δ-stepping: a parallelizable shortest path algorithm. Journal of Algorithms, 49(1):114–152, 2003.
- [77] J. I. Munro and V. Raman. Succinct representation of balanced parentheses and static trees. SIAM J. Comput., pages 762–776, 2002.
- [78] R. C. Murphy, K. B. Wheeler, B. W. Barrett, and J. A. Ang. Introducing the graph 500. Cray User's Group (CUG), 2010.
- [79] G. Navarro. Compressing web graphs like texts. Technical report, Technical Report TR/DCC-2007-2, Dept. of Computer Science, University of Chile. 2007.
- [80] S. Navlakha et al. Graph summarization with bounded error. In Proc. of ACM SIGMOD Intl. Conf. on Management of Data, pages 419–432. ACM, 2008
- [81] D. Okanohara and K. Sadakane. Practical Entropy-Compressed Rank/Select Dictionary. ALENEX, 2007.
- [82] S. Raghavan and H. Garcia-Molina. Representing web graphs. In Data Engineering, 2003. Proceedings. 19th International Conference on, pages 405– 416. IEEE, 2003.
- [83] R. Raman, V. Raman, and S. R. Satti. Succinct Indexable Dictionaries with Applications to Encoding k-ary Trees, Prefix Sums and Multisets. CoRR, abs/0705.0552, 2007.
- [84] K. H. Randall, R. Stata, R. G. Wickremesinghe, and J. L. Wiener. The link database: Fast access to graphs of the web. In *Data Compression Conference*, 2002. Proceedings. DCC 2002, pages 122–131. IEEE, 2002.
- [85] P. Schmid, M. Besta, and T. Hoefler. High-performance distributed RMA locks. In ACM HPDC, pages 19–30, 2016.
- [86] H. Schweizer, M. Besta, and T. Hoefler. Evaluating the cost of atomic operations on modern architectures. In *IEEE PACT*, pages 445–456, 2015.
- [87] S. Seo, E. J. Yoon, J. Kim, S. Jin, J.-S. Kim, and S. Maeng. HAMA: An Efficient Matrix Computation with the MapReduce Framework. In Intl. Conf. on Cloud Comp. Tech. and Science, CLOUDCOM'10, pages 721–726, Washington, DC, USA, 2010. IEEE Computer Society.
- [88] Y. Shiloach and U. Vishkin. An o (logn) parallel connectivity algorithm. Journal of Algorithms, 3(1):57–67, 1982.
- [89] J. Shun. Parallel wavelet tree construction. In *Data Compression Conference (DCC)*, 2015, pages 63–72. IEEE, 2015.
- [90] J. Shun and G. E. Blelloch. Ligra: a lightweight graph processing framework for shared memory. In ACM Sigplan Notices, volume 48, pages 135–146. ACM, 2013.
- [91] J. Shun, L. Dhulipala, and G. E. Blelloch. Smaller and faster: Parallel processing of compressed graphs with Ligra+. DCC, 2015.
  [92] E. Solomonik, M. Besta, F. Vella, and T. Hoefler. Scaling betweenness
- [92] E. Solomonik, M. Besta, F. Vella, and T. Hoefler. Scaling betweenness centrality using communication-efficient sparse matrix multiplication. In Proceedings of the International Conference for High Performance Computing, Networking, Storage and Analysis, page 47. ACM, 2017.
- [93] N. Stanley, R. Kwitt, M. Niethammer, and P. J. Mucha. Compressing networks with super nodes. arXiv preprint arXiv:1706.04110, 2017.
- [94] T. Suel and J. Yuan. Compressing the graph structure of the web. DCC, 2001.
- [95] A. Tate, A. Kamil, A. Dubey, A. Größlinger, B. Chamberlain, B. Goglin, C. Edwards, C. J. Newburn, D. Padua, D. Unat, et al. Programming abstractions for data locality. 2014.
- [96] Y. Tian, R. A. Hankins, and J. M. Patel. Efficient aggregation for graph summarization. In Proceedings of the 2008 ACM SIGMOD international conference on Management of data, pages 567–580. ACM, 2008.
- [97] S. Vigna. Broadword implementation of rank/select queries. In Experimental Algorithms, pages 154–168. Springer, 2008.
- [98] H. Wei, J. X. Yu, C. Lu, and X. Lin. Speedup graph processing by graph ordering. In Proceedings of the 2016 International Conference on Management of Data, pages 1813–1828. ACM, 2016.
- [99] D. B. West. Introduction to graph theory, volume 2. Prentice hall Upper Saddle River, 2001.
- [100] W. Xiao, J. Xue, Y. Miao, Z. Li, C. Chen, M. Wu, W. Li, and L. Zhou. Tux2: Distributed graph computation for machine learning. In NSDI, pages 669–682, 2017.

- [101] J. Yang and J. Leskovec. Defining and evaluating network communities based on ground-truth. *Knowledge and Information Systems*, 42(1):181–213, 2015.
  [102] M. Zaharia, M. Chowdhury, T. Das, A. Dave, J. Ma, M. McCauley, M. J. Franklin, S. Shenker, and I. Stoica. Resilient Distributed Datasets: A Fault-tolerant Abstraction for In-memory Cluster Computing. In *Proc. of the USENIX Conf. on Net. Sys. Design and Impl.*, NSDI'12, pages 2–2, Berkeley, CA, USA, 2012. USENIX Association.
  [103] X. Zhu, W. Chen, W. Zheng, and X. Ma. Gemini: A computation-centric distributed graph processing system. In *OSDI*, pages 301–316, 2016.