Learning Deep Interleaved Networks with Asymmetric Co-Attention for Image Restoration

Feng Li, Runmin Cong, Huihui Bai, Yifan He, Yao Zhao, Senior Member, IEEE, and Ce Zhu, Fellow, IEEE

Abstract—Recently, convolutional neural network (CNN) has demonstrated significant success for image restoration (IR) tasks (e.g., image super-resolution, image deblurring, rain streak removal, and dehazing). However, existing CNN based models are commonly implemented as a single-path stream to enrich feature representations from low-quality (LQ) input space for final predictions, which fail to fully incorporate preceding low-level contexts into later high-level features within networks, thereby producing inferior results. In this paper, we present a deep interleaved network (DIN) that learns how information at different states should be combined for high-quality (HQ) images reconstruction. The proposed DIN follows a multi-path and multi-branch pattern allowing multiple interconnected branches to interleave and fuse at different states. In this way, the shallow information can guide deep representative features prediction to enhance the feature expression ability. Furthermore, we propose asymmetric co-attention (AsyCA) which is attached at each interleaved node to model the feature dependencies. Such AsyCA can not only adaptively emphasize the informative features from different states, but also improves the discriminative ability of networks. Our presented DIN can be trained end-to-end and applied to various IR tasks. Comprehensive evaluations on public benchmarks and real-world datasets demonstrate that the proposed DIN perform favorably against the state-of-the-art methods quantitatively and qualitatively. Code is available at https://github.com/lifengshiwo/DIN.

Index Terms—Convolutional neural network, deep interleaved network, image restoration, asymmetric co-attention

1 INTRODUCTION

MAGE Restoration (IR), with the goal of recovering a high-quality (HQ) image from a degraded low-quality (LQ) observation, is a classical low-level vision problem and has drawn much attention in a variety of applications. However, IR is an ill-posed inverse problem since there are multitudes of latent clean images can be corrupted to LQ one. In general, the degradation process of a HQ image x can be formulated as $y = \mathcal{D}x + n$, where \mathcal{D} denotes degradation operator, and n denotes additive noise. x and y are the original HQ image and the corrupted counterpart, respectively. With different mathematical settings of \mathcal{D} and noise type, one can correspondingly express different IR tasks. For example, IR task can be denoising problem [1], [2], [3], [4] when \mathcal{D} is defined as an identical matrix, deblurring problem [5], [6], [7] when \mathcal{D} is a blur kernel, and superresolution (SR) [8], [9], [10], [11] when \mathcal{D} is a composite operator of a blur convolution and a subsampling matrix.

To tackle these IR problems, in the past few decades, numerous algorithms have been proposed to reconstruct the underlying HQ image from the single LQ input including model-based methods [4], [7], [12], [13] and learning-based methods [3], [14], [15], [16], [17]. Model-based methods consider IR as an optimization problem based on the maximum

a posterior (MAP) framework, which design image prior as regularization term, such as total variation (TV) [18], sparsity [12], [19], and non-local means [1], [2], [13], et al., to enforce desired property of HQ output. Learning-based methods aims at learning mapping functions to restore desirable HQ images from the distorted input. Inspired by the powerful leaning ability of convolutional neural networks (CNN) in high-level vision problems [20], [21], [22], many CNN models have been proposed for a variety of IR tasks, such as image super-resolution (SR) [8], [10], [11], [23], [24], motion deblurring [16], [25], deraining [17], [26], and image dehazing [27], [28]. Dong et al. [8] first employ shallow CNN for image SR and significantly outperform conventional algorithms. VDSR [10] and DnCNN [3] increase the depth to exploit the contextual information over large regions and employ global residual learning to ease training difficulty. Lim et al. [11] modify the residual blocks in SRResNet [23] and employ a much deeper and wider network for image SR (EDSR).

Hierarchical features under different receptive fields can provide abundant information. It is crucial to incorporate features from multiple layers for IR tasks. Some methods [3], [10], [11], [23], [29] directly stack convolutional layers [3], [10], [29] or build ResNet-like blocks [11], [23], which fail to fully exploit hierarchical features and thus cause relativelylow SR performance. Existing methods adopt two ways for this problem: 1) *Global dense connections*. Tai *et al.* [15] present to explicitly mine persistent memory through densely connected memory blocks, which can help information flow between intermediate states for IR problems. Hu *et al.* [30] utilize gated fusion nodes to concatenate hierarchical features from preceding modules. However, inside of the internal blocks of these methods, the subsequent convolutional layers don't have access to receive information from pre-

Feng Li, Yifan He, Runmin Cong, Huihui Bai, and Yao Zhao are with the Beijing Key Laboratory of Advanced Information Science and Network Technology, Beijing 100044, China; and also with the Institute of Information Science, Beijing Jiaotong University, Beijing 100044, China. Email: {l1feng, rmcong, yifanhe, hhbai, yzhao}@bjtu.edu.cn.

C. Zhu is with the School of Electronic Engineering, University of Electronic Science and Technology of China, Chengdu 611731, China, and also with the Center for Robotics, University of Electronic Science and Technology of China, Chengdu 611731, China (e-mail: eczhu@uestc.edu.cn)

This work was supported in part by the Fundamental Research Funds for the Central Universities (2019JBZ102) and the National Natural Science Foundation of China (No. 61972023). Corresponding author: Huihui Bai.

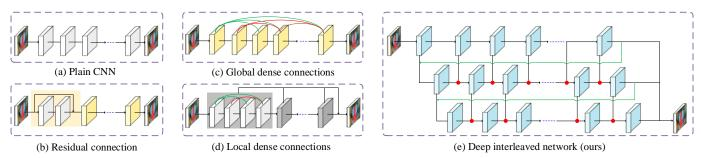


Fig. 1. Comparisons of Deep IR Networks. (a) Plain CNN (e.g., SRCNN [8], VDSR [10] and DnCNN [3]). (b) Residual connections (e.g., EDSR [11] and SRResNet [23]). (c) Global dense connections (e.g., MemNet [15] and CSFM [30]). (d) Local dense connections (e.g., SRDenseNet [31] and RDN [24]). (e) The basic structure of our proposed DIN, which is a multi-path and multi-branch framework. The light blue block is our built multi-path block in DIN, which will be shown in Section 3.1.

ceding layers. 2) *Local dense connections and global fusion*. Tong *et al.* [31] leverage the basic block in DenseNet [22] to obtain abundant dense features from different levels to boost the reconstruction performance. Zhang *et al.* [24] propose a residual dense network (RDN) to extract abundant local features with the combination of dense connections and residual learning. Nevertheless, the two methods only utilize dense connections to fuse hierarchical features from all the convolutional layers within each block, the information from these blocks are only combined at the tail of networks. By this way, preceding low-level features lack full incorporation with later high-level features. These basic design methodologies are illustrated in Fig. 1.

In this work, to address this problem, we propose a novel deep interleaved network (DIN) that aggregates multi-level features and learns how information at different states should be combined for IR tasks. We enrich the feature representations from two aspects: internal multipath blocks and cross-branch connections. Specifically, we propose weighted residual dense block (WRDB) to exploit hierarchical features that gives more clues for better reconstruction. The key component of WRDB lies in the densely weighted connections (DWC) among several residual dense blocks (RDB). In the WRDB, besides the direct connection from current RDB to the next one, we assign different weighted parameters to different outputs from preceding states fed into all the subsequent RDBs. The internal multipath RDBs and DWCs can ensure persistent memory and more precise features aggregation. Then, to mitigate the restricted multi-level context incorporation of solely feedforward architectures, we implement an interconnected cross-branch framework, where each branch consists of multiple cascading WRDBs. Between adjacent branches, the WRDBs are interleaved horizontally and vertically to progressively incorporate multi-level contexts from different states. With this methodology, the shallow information guide deep representative features prediction, and later branches can generate more powerful feature representations in combination with former branches.

Besides, at each interleaved node between adjacent branches, we consider to implement an effective method to adjust received information from different states for feature fusion. The features from different states have different degrees of importance for the representational ability of networks. Commonly element-wise summation and concatenation treat all input features equally, which lack flexibility to modulate these features. To handle this issue, in this paper, we propose asymmetric co-attention (AsyCA) that performs feature recalibration and learns to adaptively emphasize input informative features. The AsyCA are attached at the interleaved nodes for trainable weights generation to fuse important information from different states. Hence, the AsyCA can effectively improve the discriminative capacity of our DIN for high-frequency details. Moreover, global feature fusion (GFF) and residual learning (GFL) are utilized to further boost the restoration performance.

Overall, the main contributions of our work are summarized as follows:

- We propose a novel deep interleaved network (DIN) which employs a multi-path and multibranch framework to fully exploit informative hierarchical features and learn how information at different states should be combined for various IR tasks.
- We propose weighted residual dense block (WRDB) composed of multiple residual dense blocks in which different weighted parameters are assigned to different inputs for more precise features aggregation and propagation.
- 3) In the proposed DIN, asymmetric co-attention (AsyCA) is proposed and attached to the interleaved nodes to adaptively emphasize informative features from different states, which can effectively improve the discriminative ability of networks for high-frequency details recovery.
- Extensive experiments results on image superresolution, motion blur removal, deraining, and dehazing have demonstrated the superiority of our DIN over state-of-the-art methods.

A preliminary version of this work has been presented as a conference version earlier [32]. In this work, we add to the initial version in significant ways: 1). According to the characteristics of different IR tasks, we research a flexible framework of DIN to meet the need of different problems. 2) Considerable new analyses and intuitive ablations are added to the initial results. We also extend the original image SR experiments from $2\times$, $3\times$, $4\times$ to $8\times$ and other degradation models, such as blur degradation (**BD**) and noise degradation (**DN**). 3). We extend the DIN to process a variety of IR tasks including image SR, motion deblurring, rain streak removal and image dehazing. It is shown that the proposed DIN achieves superior performance in comparison with existing methods for these tasks, respectively.

2 RELATED WORK

Numerous IR methods have been extensively studied in the literature. In this section, we briefly review several IR tasks that are related to the proposed method.

2.1 Image Super-Resolution

Image SR has gained increasing attention and achieved dramatic improvements using deep learning based methods in recent years. As a pioneer work, Dong et al. [8] propose SRCNN to minimize the mean square error (MSE) between the bicubic-interpolated image and HR image. Kim et al. [10] construct a very deep SR network (VDSR) with global residual learning that improves the reconstruction performance with more convolutional layers. DRCN [33] introduce recursive supervision that shares weights across different layers to reduce the model complexity. Tai et al. [34] combines global/local residual connections and recursive learning to control the number of parameters while increasing the depth. In recent years, many methods [11], [24], [29], [36], [37] take original LR images as input and leverage transposed convolution [29], [37] or sub-pixel layer [36] to upscale final learned LR feature maps into HR space. Lai et al. [29] propose LapSRN to progressively reconstruct the sub-band residuals of HR images at multiple pyramid levels. Haris et al. [38] introduce DBPN which incorporates error feedbacks in multiple iterative up- and down stages to accumulate the self-correcting features for image SR. Li et al. [37] present SRFBN that combines recurrent neural network (RNN) and feedback mechanism to refine low-level representations with high-level information. Motivated by the efficiency of the sub-pixel convolution in ESPCN [36], some models [11], [24], [39] adopt the similar post-upsampling approach at the end of networks to recover HR images.

2.2 Motion Deblurring

Earlier works [41], [42], [43] mainly remove motion blurs depending on synthesized images with uniform blur kernel, which cannot suit spatially vary blurs. Recently, Gong *et al.* [44] propose to estimate pixel-wise motion flow and remove heterogeneous motion blue using by learning from simulated examples. In [16], a multi-scale CNN is presented to remove non-uniform blind blurs in a coarse-to-fine manner. Zhang *et al.* [45] construct a recurrent encoder-decoder network and introduce temporal feature transfer for motion deblurring. Kupun *et al.* [25] introduce DeblurGAN based on conditional generative adversarial network (GAN) [46] to handle blind motion deblurring by optimize a multicomponent loss function upon a hand-crafted datasets with more complex blur kernels.

2.3 Rain Streak Removal

Rain streaks in images and videos often cause severely undesirable impact on outdoor vision conditions. Traditional optimization based methods [47], [48] separate the rain streaks based on the statistical properties. In the past few years, we have witnessed unprecedented progress of CNN in image deraining. Fu et al. [17] propose deep detail network (DDN) which decomposes the rainy image into background and high-frequency rain content by a detail layer for image deraining. Yang et al. [26] introduce region-dependent models to jointly detect and remove raindrops via a multitask learning architecture. In [49], RESCAN divides the rain removal into multi-stages and uses contextual aggregation network in each stage to remove the rain streaks. Ren et al. [50] propose PReNet which combines multi-stage recursion and conventional ResNet to progressively remove the rain streaks. In [51], Wang et al. incorporate temporal priors and human supervision to remove the rains from observed rainy image sequences.

2.4 Image Dehazing

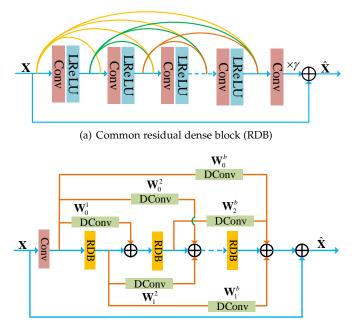
Haze is an atmospheric phenomenon where dust, smoke, and other obscure particulates cause blurring and contrast loss for the photographed image. He et al. [52] investigate the statistics of haze-free outdoor images and propose a dark channel prior based algorithm. Meng et al. [53] combine the inherent boundary constraint on the transmission function with weighted L_1 -norm based contextual regularization for haze removal. Recently, CNNs also have been utilized to tackle this problem [27], [28], [54], [55], [56]. DehazeNet [27] conducts medium transmission estimation to recover a clean image via an atmospheric scattering model. Ren et al. [28] construct GFN that computes pixel-wise confidence map based on white balance, contrast enhancing, and gamma correction for image dehazing. In [55], Zhang et al. adopt multi-level pyramid pooling module to estimate transmission map and introduce an edge-preserving loss to enhance dehazed results. Qu et al. [58] propose enhanced pix2pix dehazing network that embeds an enhancer to reinforce the output of the GAN for haze removal.

3 PROPOSED ALGORITHM

We take various image restoration problems into consideration, where the degradation patterns of these problems are known and the paired images of corrupted input and ground truth are available. In this section, we first elaborate the core components of our deep interleaved network (DIN) in detail including the weighted residual dense block (WRDB), asymmetric co-attention (AsyCA), and interleaved multi-branch framework (IMBF). Then, we introduce the architecture of DIN and provide the analysis of specific cases for different tasks.

3.1 Weighed Residual Dense Block

In order to exploit hierarchical features that enhance the quality of reconstructed HR images, we present weighted residual dense block (WRDB) which utilizes weighted identity shortcuts to combine immediate states and propagate more precise information flow across these states. Compared to common residual dense block (RDB, Fig. 2(a)), the main differences between WRDB and RDB lie in the densely weighted connections (DWCs) and local cascading construction, where Fig. 2(b) depicts the structure of WRDB.



(b) Weighted residual dense block

Fig. 2. The structures of (a) common residual dense block (RDB) and (b) the proposed weighted residual dense block (WRDB).

3.1.1 Revisiting RDB

Firstly, supposing there are K layers in one RDB, later layers receive the features from all preceding layers as input, the output of the k^{th} convolutional layer is

$$F_k^b = \sigma(w_k^b * [F^{b-1}, F_1^b, F_2^b, ..., F_{k-1}^b])$$
(1)

where w_k^b is the weights of the k^{th} layer in the b^{th} RDB and the bias term is omitted for simplicity. $[F^{b-1}, F_1^b, F_2^b, ..., F_{k-1}^b]$ represents the concatenation of the feature maps generated in the preceding layers. F^{b-1} is the output of last RDB and $\sigma(\cdot)$ denotes the LeakyReLU (LReLU) [59] activation function. We also exploit residual learning between input feature F^{b-1} and output feature F_K^b to help the information flow

$$F^b = F^b_K + \gamma * F^{b-1} \tag{2}$$

where F^b is the final output of the b^{th} RDB and γ is a constant as the residual scaling parameter to keep the training stability (Fig. 2(a)). We set $\gamma = 0.1$ in our experiments.

3.1.2 Densely Weighted Connections

According to the investigation in [22], [24], [31] that dense connections can reuse the feature maps from preceding layers and improve the information flow through networks, the proposed WRDB employs RDB as the basic element and builds a more effective structure. Specifically, as shown in Fig. 2(b), given an input feature $\mathbf{X} \in \mathbb{R}^{H \times W \times C}$ where H and W are the spatial height and width of C feature maps, B RDBs are utilized to extract local dense feature. Weighted connections are created between a RDB and every other RDB. In one WRDB, the output of b^{th} RDB can be formulated as

$$\mathbf{X}_{b} = sum(\mathbf{W}_{0}^{b} * \mathbf{X}_{0}, \mathbf{W}_{1}^{b} * \mathbf{X}_{1}, ..., \mathbf{W}_{b-1}^{b} * \mathbf{X}_{b-1})$$
$$\mathbf{X}_{0} = H_{0,d}(\mathbf{X})$$
(3)

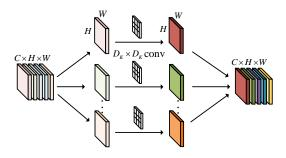


Fig. 3. The convolution processing of depth-wise convolutional filters.

where $sum(\cdot)$ represents element-wise summation. $H_{0,d}(\cdot)$ denotes the convolution operation of the first convolutional layer in WRDB. \mathbf{W}_0^b denotes the scaling weight set for the shortcut between the first convolutional layer and the b^{th} RDB and \mathbf{W}_{b-1}^b denotes the weight set that rescale the output feature of the $(b-1)^{th}$ block that are fed into the b^{th} block. Therefore, all the features from preceding states are rescaled by our densely weighted connections (DWC) and then fused at current state.

In contrast to simply using hyper-parameter or learned scalar for feature rescaling, we leverage depth-wise convolution to perform weight operation. As we know, each kernel in standard convolution filters all the input features and combines them to produce a new representation. Compared to standard convolution, as shown in Fig. 3, given an input feature $\mathbf{F} \in \mathbb{R}^{C \times H \times W}$ with *C* channels, depth-wise convolution applies one kernel on each channel respectively, which only conducts filtering operation but not combine them. Thus, each kernel in depth-wise convolution can be regarded as a weight parameter of an individual feature map. Besides, the computational cost of depth-wise convolution can be calculated as

$$D_K \times D_K \times C \times H \times W \tag{4}$$

where D_K is the spatial dimension of the kernel. In this work, the kernel size is set as 1×1 which involves very low computation and parameters. Based on the above analysis, the depth-wise convolutional layers can be easily applied to the immediate states within our WRDB to balance the importance of all preceding features and pass more detailed information flow across multiple states. Finally, the output of the d^{th} WRDB can be obtained via local residual learning

$$\mathbf{X} = \mathbf{X} + \mathbf{X}_B \tag{5}$$

where \mathbf{X}_B denotes the output of the B^{th} RDB in the WRDB.

3.2 Asymmetric Co-Attention

In a deep network, the features from different states make different contributions to the learning of latter feature representations. Simply combining these features using local residual connections or concatenation lack flexibility to modulate these features, which resultantly limits the discriminative ability of deep models. The proposed asymmetric co-attention (AsyCA) aims at adaptively emphasizing important information from different states. The structure of our AsyCA is sketched in Fig. 4, which consists of four steps: concat, squeeze, excitation & split, and fuse. As we

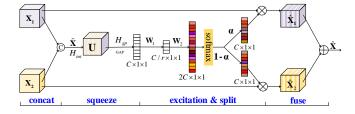


Fig. 4. The proposed asymmetric co-attention (AsyCA) architecture. "GAP" denotes the global average pooling.

can see, AsyCA receives features from multiple states and generates trainable weights for feature fusion. Here, we use the features from two states to depict the details.

Concat. Given features X_1 and X_2 are both with size of $C \times H \times W$, we first conduct concatenation operation on the two features

$$\mathbf{X} = concat(\mathbf{X}_1, \mathbf{X}_2) \tag{6}$$

where $concat(\cdot)$ denotes the concatenation operation. Then, we adjust and integrate the coming information flow, which are performed by one 1×1 convolutional layer

$$\mathbf{U} = H_{int}(\tilde{\mathbf{X}}) \tag{7}$$

where $H_{int}(\cdot)$ indicates the integration function that has C filters. Hence we can write the output as $\mathbf{U} = [\mathbf{u}_1, \mathbf{u}_2, ..., \mathbf{u}_C]$ that consists of C feature maps with the size of $H \times W$.

Squeeze. To ensure our network are sensitive to informative features and model the channel interdependencies for feature recalibration, we would like to squeeze the global spatial information of **U** into a channel descriptor. To this end, global average pooling is utilized to produce a channel-wise summary statistics $\mathbf{z} \in \mathbb{R}^{C \times 1 \times 1}$. The c^{th} element of \mathbf{z} can be computed by shrinking **U** through spatial dimensions $H \times W$

$$z_{c} = H_{gp}(\mathbf{u}_{c}) = \frac{1}{H \times W} \sum_{i=1}^{H} \sum_{j=1}^{W} \mathbf{u}_{c}(i, j)$$
(8)

where $\mathbf{u}_c(i, j)$ is the value at position (i, j) of the c^{th} channel \mathbf{u}_c . $H_{gp}(\cdot)$ denotes global average pooling operation.

Excitation & split. The goal of excitation operation is to capture the channel-wise dependencies based on the squeezed channel-wise statistics z. Here, two 1×1 convolutional layers are used to form a bottleneck that performs dimensionality-reduction and -increasing with reduction ratio r.

$$\mathbf{s} = \mathbf{W}_2 * \delta(\mathbf{W}_1 * \mathbf{z}) \tag{9}$$

where * denotes convolution operation and $\delta(\cdot)$ represents the ReLU [60] activation function. $\mathbf{W}_1 \in \mathbb{R}^{C/r \times C \times H \times W}$ and $\mathbf{W}_2 \in \mathbb{R}^{2C \times C/r \times H \times W}$ are the learned weights of the two convolutional layers. We set r = 4 in all of our experiments. In this way, we can obtain the channel statistics s with the size of $2C \times 1 \times 1$ that are corresponding to the received information flows.

Next, for the input X_1 and X_2 , there are totally 2C feature maps, where each input has C. We need to map the feature descriptor s to a set of channel-specific weights and adaptively emphasize the two information flows. For

this purpose, we employ a softmax operator to calculate the attention weighs across channels and split the output into two chunks

$$\alpha_{c} = \frac{exp(\mathbf{V}_{1}^{c}\mathbf{s})}{exp(\mathbf{V}_{1}^{c}\mathbf{s}) + exp(\mathbf{V}_{2}^{c}\mathbf{s})} - \alpha_{c} = \frac{exp(\mathbf{V}_{2}^{c}\mathbf{s})}{exp(\mathbf{V}_{1}^{c}\mathbf{s}) + exp(\mathbf{V}_{2}^{c}\mathbf{s})}$$
(10)

(TTO)

where $\mathbf{V}_1 \in \mathbb{R}^{C \times 1 \times 1}$ and $\mathbf{V}_2 \in \mathbb{R}^{C \times 1 \times 1}$ denote the attention vector of \mathbf{X}_1 and \mathbf{X}_2 , respectively. \mathbf{V}_1^c is the c^{th} row of \mathbf{V}_1 and α_c is the corresponding element of $\boldsymbol{\alpha}$.

Fuse. We obtain the attentive feature $\hat{\mathbf{X}}$ by conducting channel-wise multiplication between rescaling the input features \mathbf{X}_1 and \mathbf{X}_2 and resulted attention weights

$$\widehat{\mathbf{x}}_c = \alpha_c \mathbf{x}_{1,c} + (1 - \alpha_c) \mathbf{x}_{2,c} \tag{11}$$

where $\mathbf{x}_{1,c}$, $\mathbf{x}_{2,c}$, and $\hat{\mathbf{x}}_c \in \mathbb{R}^{H \times W}$ denote the c^{th} elements of \mathbf{X}_1 , \mathbf{X}_2 , and $\hat{\mathbf{X}}$, respectively. Therefore, the output of our AsyCA can be represented as

$$\mathbf{X} = \boldsymbol{\alpha} \cdot \mathbf{X}_1 + (\mathbf{1} - \boldsymbol{\alpha}) \cdot \mathbf{X}_2 \tag{12}$$

where $\widehat{\mathbf{X}} = [\widehat{\mathbf{x}}_1, \widehat{\mathbf{x}}_2, ..., \widehat{\mathbf{x}}_c].$

1

Conclusively, the proposed AsyCA transforms input features into compact descriptor and generate two sets of channel-specific weights to model channel-wise interdependencies. In this way, AsyCA can adaptively emphasize the important information from various states and generate trainable weights for feature fusion, which is beneficial for discriminative learning. It should be noticed that AsyCA can be extended to more states than the two shown in Fig. 4 and easily inserted in deep networks.

3.3 Interleaved Multi-Branch Framework

Our DIN follows a multi-branch pattern allowing multiple interconnected branches to interleave and fuse at different states. Now we present the backbone, interleaved multibranch framework (IMBF), in DIN for IR. As illustrated in Fig. 5, the main point of IMBF lies in a progressively cross-branch feature interleaving, and cascading WRDBs in each branch. We define the first branch as backbone which consists of *D* WRDBs. Given an input feature F_0 , the output of this basic branch can be represented as

$$F_D^1 = H_D^1(H_{D-1}^1(\dots(H_1^1(F_0))\dots))$$
(13)

where $H_D^1(\cdot)$ denotes the operation of the D^{th} WRDB in the first branch, which can be a composite function of operations. F_D^1 is the output feature. Then, we iteratively replicate the backbone many times to form a multi-branch framework. Therefore, in IMBF, each branch has the same structure but dose not share weight parameters.

The sub-network in each branch can be regarded as a refinement process by continuously fusing the features from different states. Specifically, as shown in Fig. 5, for two adjacent branches, the features in the same depth from these branches respectively are combined to incorporate preceding low-level contexts into current information flow. The output of a certain block in the previous branch is contributed to the input of its corresponding block in current branch. For the m^{th} branch, the learning process of the d^{th}

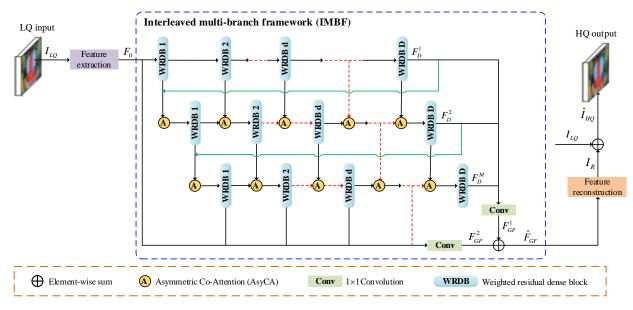


Fig. 5. The structural implementation of the proposed DIN for various IR tasks, where the input can be LR, blurry, rainy, or hazy images. Here, we only use LQ input for simply description.

block can be defined as $H^m_d(\cdot).$ Our multi-branch feature interleaving can be formulated as

$$F_d^m = \begin{cases} H_d^m(S_d^m([F_D^{m-1}, F_1^{m-1}])), & \text{if } d = 1\\ H_d^m(S_d^m([F_d^{m-1}, F_{d-1}^m])), & otherwise. \end{cases}$$
(14)

where $S_d^m(\cdot)$ denotes the fusion operation at the interleaved nodes (orange circles in Fig. 5). F_d^m is the output of the d^{th} block in branch m. m and d are integers in range [1, M] and [1, D], respectively. We can observe that, at the initial state in every branch, the first and last WRDBs in the previous branch are fused as input fed into current branch.

Finally, global feature fusion (GFF) strategy is adopted to aggregate features from all branches

$$F_{GF}^{1} = H_{GFF}^{1}(F_{D}^{1}, F_{D}^{2}, ..., F_{D}^{M-1}, F_{D}^{M})$$

$$F_{GF}^{2} = H_{GFF}^{2}(F_{1}^{M}, F_{2}^{M}, ..., F_{D-1}^{M}, F_{0})$$
(15)

where $H_{GFF}^1(\cdot)$ and $H_{GFF}^2(\cdot)$ denote the convolution operations of the two convolutional layers at the tail of IMBF to integrate received deep features, where each layer has 64 filters with the kernel size of 1×1 . After that, element-wise addition is used to combine the two integrated features

$$\hat{F}_{GF} = F_{GF}^1 + F_{GF}^2 \tag{16}$$

where F_{GF} is the output of our IMBF.

Benefiting from this structure, the network can progressively combine the contextual information from different states to generate more powerful feature representations. It should be noticed that every feature fusion operation can be used at the interleaved nodes, such as element-wise addition, concatenation, or even SE block [61]. In this work, we use the proposed AsyCA to make more representative feature fusion. More discussion will be shown in Section 4.

3.4 Network Architecture for IR

As can be seen in Fig. 5, the whole architecture of our DIN can be divided into three parts: feature extraction,

interleaved multi-branch framework (IMBF), and feature reconstruction.

Here, let's denote I_{LQ} as the LQ input image of DIN and I_{HQ} is the corresponding ground-truth HQ image. In DIN, a feature extraction module is first employed to extract the shallow feature from I_{LQ}

$$F_0 = H_0(I_{LQ}) \tag{17}$$

where $H_0(\cdot)$ denotes convolution operation. F_0 is the extracted feature and served as an input that is fed into further modules for deep feature extraction. Then, we utilize the proposed IMBF to perform hierarchical feature interleaving and fusion

$$F_{GF} = H_{IMBF}(F_0) \tag{18}$$

where $H_{IMBF}(\cdot)$ denotes the function of IMBF to produce a comprehensive feature \hat{F}_{GF} (same as Eq. (16)). Next, a feature reconstruction module and global residual learning (GRL) are used to generate HQ image

$$\begin{aligned} I_{HQ} &= H_{FR}(\bar{F}_{GF}) + I_{LQ} \\ &= I_R + I_{LQ} \end{aligned}$$
(19)

where H_{FR} denotes the feature reconstruction function to produce I_R . Noticed that, in image SR, we use the bicubic interpolated HR image for GRL.

We use L_1 loss to optimize our DIN. Given a training dataset with N LQ images and their HQ counterparts, denoted as $\{I_{LQ}^i, I_{HQ}^i\}_{i=1}^N$, the goal of training DIN is to optimize the L_1 loss function

$$L(\Theta) = \frac{1}{N} \sum_{i=1}^{N} \|H_{DIN}(I_{LQ}^{i};\Theta) - I_{HQ}^{i}\|_{1}$$

$$= \frac{1}{N} \sum_{i=1}^{N} \|\hat{I}_{HQ}^{i} - I_{HQ}^{i}\|_{1}$$
(20)

where Θ denotes the learned parameter set of DIN and $H_{DIN}(\cdot)$ is the LQ-to-HQ mapping function.

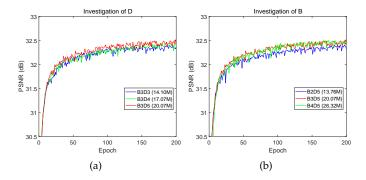


Fig. 6. Convergence analysis of DIN for $4\times$ SR with different number of D and B.

3.5 Implementation Details

In our proposed DIN, we set the number of branches M as 4, where each branch contains D WRDBs. All the WRDBs are composed of one 3×3 convolutional layer followed by *B* RDBs. The number of convolutional layers per RDB is 6, and the growth rate is 32. The convolutional layer in each RDB has 64 filters followed by LeakyReLU [59] with negative slope value 0.2. We utilize 1×1 depthwise convoluion to conduct densely weighted connections (DWCs) in every WRDB. The feature extraction module for motion deblurring and dehazing tasks contains one 64channel convolutional layer with the size of 3×3 and one strided layer with size of 8×8 for $4 \times$ downsampling. As for image SR and deraining, the feature extraction module only has one 3×3 convolutional layer. Correspondingly, in feature reconstruction module, for deblurring and dehazing, we use $4 \times$ sub-pixel layer in [32] for feature upscaling and HQ image reconstruction. This part for deraining only use single 3×3 convolutional layer to reconstruct HQ images. We adopt sub-pixel layer in [32] as our feature reconstruction module to super-resolve LR features to HR image for $2\times$, $3\times$, $4\times$, and $8\times$ SR.

4 ABLATION STUDY

In this section, we investigate the network structure and each key components in DIN. All experiments are conducted on image SR task for simplicity.

4.1 Study of D and B

In the proposed DIN, since we fix the branch number as 4, the main setting that involves network parameters is the number of WRDBs (denoted as D) in each branch and the number of RDBs (denoted as B) per WRDB. Here, we investigate the effects of two parameters for IR. As shown in Fig. 6(a) and 6(b), it can be observed that higher performance can be ensured by increase the number of D or B. The main reason of this condition is that larger D and B can lead to deeper networks and more parameters, which demonstrates that deeper models contribute to better reconstruction results. Besides, according to the comparison in Fig. 6(b), with the same number of D = 5, when we constantly increase the number of B, the improvements from model depth encounter a bottleneck, where B4D5

TABLE 1 Investigation of AsyCA, DWCs and GFF in DIN. We observe the best performance (PSNR) on Set5 with scaling factor $\times 2$ in 50 epochs.

		Different combinations of AsyCA, DWCs and GFF								
AsyCA	X	X	 ✓ 	Х	X	 Image: A start of the start of	 ✓ 	\checkmark		
DWCs	X	X	X	\checkmark	\checkmark	X	\checkmark	\checkmark		
GFF	X	\checkmark	X	X	\checkmark	\checkmark	X	\checkmark		
PSNR	37.72	37.76	37.86	37.83	37.90	37.89	37.95	37.99		

shows very close performance to B3D5 but more parameters (26.32M vs. 20.07M). Therefore, for good trade-offs between performance and model complexity, we adopt B = 3 and D = 5 as our DIN model for further experiments.

4.2 Effectiveness of AsyCA and DWC

We first investigate the effectiveness on the asymmetric co-attention (AsyCA) and densely weighted connections (DWCs) in WRDB. Besides, we also study the effects of the global feature fusion (GFF) strategy in DIN. As shown in Table 1, the eight networks have same structure. We first train a baseline model without these three components. We then add GFF to the baseline model. In the first and second columns, when both AsyCA and DWCs are removed, the PSNR on Set5 for $2 \times$ SR is relatively low, no matter the GFF is used or not. After adding one of AsyCA or DWCs to the first models, we can validate that both AsyCA and DWCs can efficiently improve the performance of networks. It can be seen that the two components respectively combined with GFF perform better than only one component adding in the GFF model. This is because that our DWCs can assign different weight parameters on different for more precise information propagation and the AsyCA can emphasize important features from different states for more discriminative feature representations. When we use these three components simultaneously, the model (the last column) achieves the best performance. These quantitative comparisons demonstrate the effectiveness and benefits of our proposed AsyCA and DWCs.

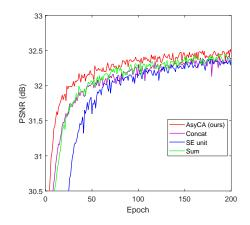


Fig. 7. Convergence analysis of DIN with different feature fusion strategies: concatenation (Concat), element-wise summation (Sum), SE unit, and AsyCA, for $4 \times$ SR.

4.3 Study of Feature Fusion Strategies

In DIN, any feature fusion operation can be used at the interleaved nodes within the proposed IMBF. In this subsection,

TABLE 2

PSNR (dB), SSIM, and parameter number (Param.) comparisons. The PSNR values are based on Set14 for $2 \times$ SR.

Methods	MemNet	EDSR	RDN	SRFBN	SAN	DIN
	[15]	[11]	[24]	[37]	[39]	(Ours)
PSNR	33.28	33.92	34.01	33.82	34.07	34.22
SSIM	0.9142	0.9195	0.9212	0.9196	0.9213	0.9236
Param.	677K	43M	22M	3.63M	15.70M	19.93M

we compare our method with another general feature fusion methods: concatenation (denoted as Concat), element-wise summation (denoted as sum) and SE unit [61]. For SE based feature fusion, we first concatenate the features from two adjacent branches. Then, SE unit is used to perform channelwise feature recalibration. We visualize the convergence process of these 4 feature fusion strategies in Fig. 7. It can be seen that Concat and Sum achieve slightly higher quantitative performance than SE unit, which suggests that SE unit is not robust for feature fusion at the interleaved nodes in our framework. On the other hand, the proposed AsyCA provides better PSNR scores, lighter fluctuation, and more stable convergence process, which demonstrate the effectiveness of AsyCA for HQ images recovery.

4.4 Model Size Analysis

In this subsection, we compare the SR performance and model size between our DIN and recent very deep CNNbased image SR models, where the comparisons are shown in Table 2. As we can see, MemNet and SRFBN contain much fewer parameters at the cost of performance degradation. Compared to EDSR and RDN, DIN achieves superior SR performance with smaller model size, especially the parameters of DIN are half less than that of EDSR. Though DIN has more parameters than SAN [39], it suppresses SAN in terms of PSNR and SSIM by a considerable margin. The comparison in Table 2 demonstrate that our DIN can achieve a good trade-off between reconstruction performance and model complexity.

5 EXPERIMENTAL RESULTS

In this section, we evaluate the proposed DIN and compare our models with existing state-of-the-art algorithms on several IR tasks including image SR, motion deblurring, rain streak removal, and image dehazing.

5.1 Datasets

Here, we provide the details of experimental setup for each specific task, *i.e.*, datasets and training settings.

Image SR. For the training set, we use 800 HR images from DIV2K [62] and 2650 HR images from Flickr2K [11], totally 3450 images (termed DF2K), for training. During training, we augment the training images by randomly flipping horizontally and rotating 90°. For testing, we evaluate our SR results on five public standard benchmark datasets: Set5 [63], Set14 [64], BSDS100 [65], Urban100 [9], and Manga109 [66]. All the SR results are evaluated with PSNR and SSIM on Y channel of the transformed YCbCr color space.

Motion Deblurring. Following the configuration of [16], [45], we train our models on GoPro dataset [16], which

consists of 3214 image pairs of blurry and sharp images at 720×1280 resolution. We use 2103 pairs for training and 1111 pairs for testing. Besides, we also conduct comparisons on HIDE dataset [68] that are comprised of 1063 long-shot images (HIDE I) which involves only weak independent human movement and 962 images (HIDE II) that focuses on foreground moving human. PSNR and SSIM are adopted for quantitative comparison.

Rain Streak Removal. For image deraining, we conduct comparisons on 3 synthetic benchmarks: Rain100L [26], Rain100H [26], Rain12¹ [70], and Rain1400 [17]. Rain100H contains 1800 pair images for training and 100 for testing. Rain100L consists of 200 training images and 100 testing images. Noticed that the models for Rain100L and Rain100H inference are trained respectively and the Rain100L model is directly employed for Rain12 testing. For Rain1400, according to [17], the model are trained on 12600 rainy images and evaluated on another 1400 images. PSNR and SSIM are used as comparison criteria.

Image Dehazing. In this paper, we use the large-scale synthetic dehazing dataset in RESIDE [71], *i.e.*, Indoor Training Set (ITS) and Outdoor Training Set (OTS), to train our DIN for haze removal. The ITS contains 13990 hazy indoor images, generated from 1399 clear images and OTS consists of 296695 outdoor hazy images, generated from 8477 clear ones. We adopt the Synthetic Objective Testing Set (SOTS) that is composed of 500 indoor and outdoor hazy images for testing. Besides, real-world evaluation is also conducted on the dataset from [72].

5.2 Training

For image SR and deraining, in each min-batch, we randomly extract 48×48 patch from LR images as input for training. With respect to dehazing and motion blur removal, we randomly crop every input image to a 256×256 patch for each iteration. All the models are trained by Adam optimizer [73] with $\beta_1 = 0.9$, $\beta_2 = 0.99$, and $\epsilon = 10^{-8}$. We used a batch size of 8 and implement our networks with Pytorch framework on Nvidia Titan RTX GPUs.

5.3 Comparing with the State-of-the-arts

5.3.1 Image Super-resolution

In order to demonstrate the effectiveness of our proposed method, we conduct the experiments on three degradation models. The first one is the bicubic degradation model (**BI**), which uses the bicubic downsampling to generate LR images from ground truth HR images with scaling factor $\times 2$, $\times 3$, $\times 4$ and $\times 8$. The second one, blur-downscale degradation (termed as **BD**), is to blur HR image by 7×7 Gaussian kernel of standard deviation 1.6 and then downsample the burred image with scaling factor $\times 3$. The third one is bicubic downsampling followed by adding Gaussian noise (**DN**), which conducts bicubic downsampling on HR image with scaling factor $\times 3$ and then add Gaussian noise with noise level 30. Self-ensemble strategy [11] is further employed to improve our DIN (denoted as DIN+).

BI Degradation Model. We compare our method with 13 CNN-based methods consisting of SRCNN [8],

1. http://yu-li.github.io/

9

TABLE 3 Quantitative results with **BI** degradation model. The best and second best results are **highlighted** and underlined.

Maila d	Carla		et5	Se	t14	BSD	S100	Urba	in100	Manga109	
Method	Scale	PSNR	SSIM	PSNR	SSIM	PSNR	SSIM	PSNR	SSIM	PSNR	SSIM
Bicubic	×2	33.66	0.9299	30.24	0.8688	29.56	0.8431	26.88	0.8403	30.80	0.9339
SRCNN [8]	×2	36.66	0.9542	32.45	0.9067	31.36	0.8879	29.50	0.8946	35.60	0.9663
FSRCNN [35]	×2	37.05	0.9560	32.66	0.9090	31.53	0.8920	29.88	0.9020	36.67	0.9710
VDSR [10]	×2	37.53	0.9590	33.05	0.9130	31.90	0.8960	30.77	0.9140	37.22	0.9750
LapSRN [29]	×2	37.52	0.9591	33.08	0.9130	31.08	0.8950	30.41	0.9101	37.27	0.9740
MemNet [15]	×2	37.78	0.9597	33.28	0.9142	32.08	0.8978	31.31	0.9195	37.72	0.9740
EDSR [11]	$\times 2$	38.11	0.9602	33.92	0.9195	32.32	0.9013	32.93	0.9351	39.10	0.9773
DBPN [38]	$\times 2$	38.09	0.9600	33.85	0.9190	32.27	0.9000	32.55	0.9324	38.89	0.9775
RDN [24]	$\times 2$	38.24	0.9600	34.01	0.9190	32.34	0.9000	32.89	0.9353	39.18	0.9773
SRFBN [37]	$\times 2 \times 2$	38.11	0.9609	33.82	0.9212	32.34	0.9017	32.69	0.9333	39.08	0.9780
					0.9196						0.9779
SAN [39]	×2	38.31	0.9620	34.07		32.42	0.9028	33.10	0.9370	39.32	
DIN (ours)	×2	38.33	<u>0.9621</u>	34.22	<u>0.9236</u>	<u>32.43</u>	<u>0.9030</u>	<u>33.36</u>	<u>0.9388</u>	<u>39.59</u>	<u>0.9790</u>
DIN+ (ours)	×2	38.38	0.9625	34.37	0.9245	32.48	0.9036	33.55	0.9403	39.74	0.9794
Bicubic	×3	30.39	0.8682	27.55	0.7742	27.21	0.7385	24.46	0.7349	26.95	0.8556
SRCNN [8]	×3	32.75	0.9090	29.30	0.8215	28.41	0.7863	26.24	0.7989	30.48	0.9117
FSRCNN [35]	×3	33.18	0.9140	29.37	0.8240	28.53	0.7910	26.43	0.8080	31.10	0.9210
VDSR [10]	×3	33.67	0.9210	29.78	0.8320	28.83	0.7990	27.14	0.8290	32.01	0.9340
LapSRN [29]	×3	33.82	0.9227	29.87	0.8320	28.82	0.7980	27.07	0.8280	32.21	0.9350
MemNet [15]	×3	34.09	0.9248	30.00	0.8350	28.96	0.8001	27.56	0.8376	32.51	0.9369
EDSR [11]	×3	34.65	0.9280	30.52	0.8462	29.25	0.8093	28.80	0.8653	34.17	0.9476
RDN [24]	×3	34.71	0.9296	30.57	0.8468	29.26	0.8093	28.80	0.8653	34.13	0.9484
SRFBN [37]	×3	34.70	0.9292	30.51	0.8461	29.24	0.8084	28.73	0.8641	34.18	0.9481
SAN [39]	×3	34.75	0.9300	30.59	0.8476	29.33	0.8112	28.93	0.8671	34.30	0.9494
DIN (ours)	×3	34.84	0.9305	30.71	0.8490	29.36	0.8115	29.20	0.8726	<u>34.73</u>	0.9509
DIN+ (ours)	×3	<u>34.90</u>	0.9309	30.78	0.8502	<u>29.40</u>	0.8123	<u>29.20</u> 29.36	0.8747	<u>34.93</u>	0.9518
. , ,				1			0.6675				
Bicubic	$\times 4$	28.42	0.8104	26.00	0.7027	25.96		23.14	0.6577	24.89	0.7866
SRCNN [8]	×4	30.48	0.8628	27.50	0.7513	26.90	0.7101	24.52	0.7221	27.58	0.8555
FSRCNN [35]	×4	30.72	0.8660	27.61	0.7550	26.98	0.7150	24.62	0.7280	27.90	0.8610
VDSR [10]	×4	31.35	0.8830	28.02	0.7680	27.29	0.0726	25.18	0.7540	28.83	0.8870
LapSRN [29]	$\times 4$	31.54	0.8850	28.19	0.7720	27.32	0.7270	25.21	0.7560	29.09	0.8900
MemNet [15]	$\times 4$	31.74	0.8893	28.26	0.7723	27.40	0.7281	25.50	0.7630	29.42	0.8942
SRDenseNet [31]	$\times 4$	32.02	0.8930	28.50	0.7780	27.53	0.7337	26.05	0.7819	N/A	N/A
EDSR [11]	$\times 4$	32.46	0.8968	28.80	0.7876	27.71	0.7420	26.64	0.8033	31.02	0.9148
DBPN [38]	$\times 4$	32.47	0.8980	28.82	0.7860	27.72	0.7400	26.38	0.7946	30.91	0.9137
RDN [24]	$\times 4$	32.47	0.8990	28.81	0.7871	27.72	0.7419	26.61	0.8028	31.00	0.9151
SRFBN [37]	$\times 4$	32.47	0.8983	28.81	0.7868	27.72	0.7409	26.60	0.8015	31.15	0.9160
SAN [39]	$\times 4$	32.64	0.9003	28.92	0.7888	27.78	0.7439	26.79	0.8068	31.18	0.9169
DIN (ours)	$\times 4$	32.72	0.9011	28.93	0.7899	27.81	0.7442	27.01	0.8129	31.55	0.9195
DIN+ (ours)	×4	32.76	0.9016	29.03	0.7914	27.87	0.7453	27.17	0.8160	31.80	0.9214
Bicubic	×8	24.40	0.6580	23.10	0.5660	23.67	0.5480	20.74	0.5160	21.47	0.6500
SRCNN [8]	×8	25.33	0.6900	23.76	0.5910	24.13	0.5660	21.29	0.5440	22.46	0.6950
FSRCNN [35]	×8	20.13	0.5520	19.75	0.4820	24.21	0.5680	21.32	0.5380	22.39	0.6730
VDSR [10]	$\times 8$	25.93	0.7240	24.26	0.4020	24.49	0.5830	21.52	0.5500	23.16	0.7250
LapSRN [29]	$\times 8$	26.15	0.7240	24.20	0.6200	24.49	0.5860	21.70	0.5810	23.39	0.7250
	$\times 0 \times 8$	26.15	0.7380	24.33	0.6200	24.54 24.58	0.5860	21.81	0.5810	23.59	0.7350
MemNet [15]	$\times 8$							21.89	0.5825		
EDSR [11]		27.12	0.7798	24.95	0.6421	24.84	0.5985			24.68	0.7826
MSLapSRN [67]	×8	26.34	0.7558	24.57	0.6273	24.65	0.5895	22.06	0.5963	23.90	0.7564
DBPN [38]	×8	27.21	0.7840	25.13	0.6480	24.88	0.6010	22.73	0.6312	25.14	0.7987
RDN [24]	×8	27.14	0.7799	25.06	0.6442	24.86	0.5992	22.62	0.6239	24.76	0.7830
MSRN [74]	$\times 8$	26.59	0.7254	24.88	0.5961	24.70	0.5410	22.37	0.5977	24.28	0.7517
SRFBN [37]	$\times 8$	27.19	0.7837	25.05	0.6455	24.86	0.5997	22.58	0.6256	24.86	0.7904
SAN [39]	$\times 8$	27.22	0.7829	25.14	0.6476	24.88	0.6011	22.70	0.6314	24.85	0.7906
DIN (ours)	$\times 8$	27.40	0.7903	25.33	0.6535	24.98	0.6053	23.05	0.6462	25.37	0.8045
DIN+ (ours)	$\times 8$	27.48	0.7934	25.41	0.6555	25.04	0.6070	23.20	0.6516	25.60	0.8092

FSRCNN [35], VDSR [10], LapSRN [29], MemNet [15], EDSR [11], SRDenseNet [31], MSLapSRN [67], MSRN [74], DBPN [38], RDN [24], SRFBN [37], and SAN [39]. Since EDSR, RDN and SRFBN did not report $8 \times$ SR results, we retrain their models according to the settings mentioned in their published manuscripts. The quantitative comparisons on 5 benchmark datasets are shown in Table 3. Obviously, compared with other methods, DIN+ performs the best results on all the datasets for various scaling factors SR. Besides, even without the self-ensemble strategy, the proposed DIN outperforms all methods in terms of both PSNR and SSIM, especially RDN and EDSR that involve much more parameters than ours.

In Fig. 8, we show the visual comparison on $4\times$ and $8\times$ SR. In general, compared to existing methods, the proposed DIN achieves the best high-frequency details recovery capacity and yields more convincing structures and textures. Specifically, For the $4\times$ SR results of the "8023" from BSDS100, most methods tend to produce HR image with severely deformed lines. Though SAN and SRFBN can generate images with correct structure, the local textures still remain visible blurs. For the "img_092" from Urban100, the

TABLE 4

Benchmark results with **BD** and **DN** degradation models. Average PSNR/SSIM values for scaling factor ×3. The best and second best results are **highlighted** and <u>underlined</u>.

Dataset	Model	bicubic	VDSR [10]	IRCNN [14]	EDSR [11]	RDN [24]	SRFBN [37]	DIN (ours)	DIN+ (ours)
Set5	-	32.05/0.8944 24.01/0.5369		33.38/0.9182 25.70/0.7379	34.66/0.9285 28.58/0.8192	34.58/0.9280 28.47/0.8151	34.66/0.9283 28.53/0.8182	$\frac{34.82}{0.9298}$ $\frac{28.68}{0.8215}$	34.88/0.9302 28.72/0.8222
Set14		26.38/0.7271 22.87/0.4724	29.46/0.8244 24.00/0.6112	29.63/0.8281 24.45/0.6305	30.56/0.8447 26.67/0.7144	30.53/0.8447 26.60/0.7101	30.48/0.8439 26.60/0.7144	$\frac{30.75}{26.74} / \frac{0.8482}{0.7166}$	30.84/0.8494 26.77/0.7174
BSDS100		26.33/0.6918 22.92/0.4449		28.65/0.7922 24.28/0.5900	29.25/0.8078 25.98/0.6619	29.23/0.8079 25.93/0.6573	29.21/0.8069 25.95/0.6625	$\frac{29.39}{26.02} / \frac{0.8113}{0.6633}$	29.43/0.8119 26.04/0.6640
Urban100		,	26.61/0.8136 22.22/0.6096	26.77/0.8154 22.90/0.6429	28.54/0.8593 25.09/0.7441	28.46/0.8582 24.92/0.7364	28.48/0.8581 24.99/0.7424	$\frac{29.11}{25.29} / \frac{0.8700}{0.7512}$	29.26/0.8722 25.36/0.7534
Manga109		25.46/0.8149 23.01/0.5381	31.06/0.9234 24.20/0.7525	31.15/0.9245 24.88/0.7765	34.14/0.9470 28.14/0.8624	33.97/0.9465 28.00/0.8591	34.07/0.9466 28.02/0.8618	$\frac{\underline{34.87}}{\underline{28.37}} / \frac{\underline{0.9506}}{\underline{0.8670}}$	35.07/0.9515 28.47/0.8687




Fig. 8. Visual comparisons (**BI** degradation) with scaling factors $\times 4$ (first two rows) and $\times 8$ (last two rows).

results of almost all compared methods are suffered from wrong texture directions and serious artifacts. In contrast, our DIN can produce HR images with more realistic textures and fewer artifacts. When super-resolving LR images on a larger scale ($8\times$), such as the "image_40" from Urban100, it can be observed whether bicubic or many state-of-the-art methods (*e.g.* DBPN, RDN, and SRFBN) lose information fidelity and produce wrong structures, whereas our DIN can recover them correctly. For the image "DualJustice" from Manga109, most methods show very limited ability to recover structural and high-frequency details. While, our DIN can reconstruct more pleasant results with informative context.

BD and **DN** Degradation Models. Following [24], [39], we additionally conduct our experiments on more challenging degradations, *i.e.*, **BD** and **DN**. Our DIN are compared with VDSR [10], IRCNN [14], EDSR [11], RDN [24], and SRFBN [37]. All of the results for $3 \times$ SR are illustrated in Table 4, from which we can observe that the proposed DIN and DIN+ perform the best on all 5 datasets over other state-of-the-art algorithms. For qualitative comparisons, we show the visual results of **BD** and **DN** degradations in Fig. 9. One can see that, for **BD** degradation, all compared algorithms suffer from critical blurs and wrong textures, whereas our

DIN can generate accurate and high perceptual quality results without unpleasant blurry contents. On the other hand, for **DN** degradation, as shown in Fig 9(b), conventional bicubic method can only increase the resolution of the image, but can not effectively remove the noise in corrupted images. Though EDSR and SRFBN can perform SR while reducing the noise to a certain extent, the reconstructed HR images still show worse perceptual quality than ours.

Super-resolving Real-world Images. To investigate the robustness of the proposed DIN, we conduct experiments on super-resolving historical photographs with JPEG compression artifacts. In this case, neither the degradation manner nor ground-truth are available. We compare our method with two state-of-the–art methods DBPN [38] and SRFBN [37] on $4 \times$ SR. As shown in Fig. 10, our DIN can accurately super-resolve the outlines of windows (top red), straight and clear railings, while the results of DBPN and SRFBN contain distorted local image details and severe artifacts. These comparisons demonstrate the effectiveness of our method for image SR.

5.3.2 Motion Deblurring

Comparing with the State-of-the-arts. We compare the proposed DIN with recently motion blur removal methods: Sun *et al.* [69], Nah *et al.* [16], Deblurgan [25], Tao *et*



(a) Visual comparisons (**BD** degradation)

(b) Visual comparisons (DN degradation)

Fig. 9. Visual comparisons of (a) **BD** degradation and (b) **DN** degradation with scaling factor ×3.


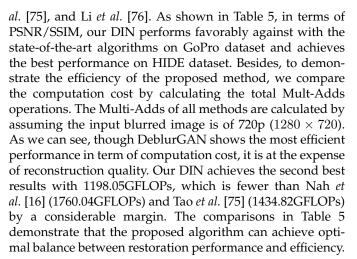


Fig. 10. Comparison of the real-world historical photograph for $4 \times$ SR.

TABLE 5 Performance on GoPro and HIDE test dataset, All models were tested on the linear image subset. The best and second best results are highlighted and underlined.

	GoPro [16]	HIDI	Mult-Adds	
Methods		HIDE I	HIDE II	With Auus
	PSNR/SSIM	PSNR/SSIM	PSNR/SSIM	FLOPs
Sun et al. [69]	24.64/0.843	23.21/0.797	22.26/0.796	N/A
Nah et al. [16]	28.94/0.880	27.43/0.902	26.18/0.878	1760.04G
DeblurGAN [25]	28.71/0.836	26.44/0.890	27.35/0.907	678.29G
Tao et al. [75]	30.26/0.934	28.60/0.928	25.37/0.867	1434.82G
Li et al. [76]	30.49/0.938	N/A	N/A	N/A
DIN (ours)	<u>30.43</u> / 0.938	29.48/0.919	28.00/0.902	1198.05G



We further show the visual comparisons of deblurred images from the GoPro dataset in Fig. 11. The results gen-




Fig. 11. Quantitative evaluations on GoPro dataset [16].




Fig. 12. Deblurred results on real blurry images.

erated by Sun *et al.* [69] and Nah *et al.* [16] suffer from heavy ringing artifacts and blurs. Tao *et al.* [75] adopt scalerecurrent network to remove the motion blurs, however, there is limited performance improvement than the former two methods. In contrast, our method can better handle the strong blur on background and moving objects and produce deblurred images with clearer details.

Real-world Motion Blurs Removal. We further conduct experiments on the real-world video blurry dataset (720p) collected by Su *et al.* [77] to study the effectiveness of our DIN. Fig. 12 shows the qualitative comparisons between our DIN and existing state-of-the-art methods. It can be observed that the compared methods fail to remove blur while preserving clear details. In contrast, the proposed DIN can restore the corrupted images with more clearer textures and fewer artifacts, which demonstrates the robustness of DIN.

TABLE 6 PSNR and SSIM comparisons on three benchmark datasets. The best and second best results are **highlighted** and <u>underlined</u>.

		•	•	
Methods	Rain100L	Rain100H	Rain12	Rain1400
wienious	PSNR/SSIM	PSNR/SSIM	PSNR/SSIM	PSNR/SSIM
Rainy input	26.90/0.838	13.56/0.379	30.14/0.856	25.24/0.810
GMM [48]	28.66/0.865	15.05/0.425	32.02/0.855	27.78/0.859
DDN [17]	32.16/0.936	21.92/0.764	31.78/0.900	28.45/0.889
JORDER [26]		26.54/0.835	33.92/0.953	32.00/0.935
RESCAN [49]	38.52/0.981	29.62/0.872	36.43/0.952	32.03/0.932
PReNet [50]	<u>37.48/0.979</u>	<u>29.46/0.899</u>	<u>36.66</u> / 0.961	<u>32.45/0.944</u>
DIN (ours)	40.00/0.986	31.24/0.914	37.01 / <u>0.954</u>	33.91/0.955



Fig. 13. Visual quality comparison on Rain100H.

5.3.3 Single Image Rain Streak Removal

We further apply our DIN to handle image deraining problem. Here, we evaluate the proposed method against the several representative single image deraining methods including GMM [48], DDN [17], RESCAN [49], PReNet [50], and SPANet [51]. The quantitative comparisons on 3 benchmark datasets Rain100L [26], Rain100H [26], and Rain12 [70] are shown in Table 6. It is seen that our DIN obtains the best objective quality among almost all methods on each dataset, especially exceeds the most state-of-the-art PReNet about 1.7dB in terms of PSNR on the heavy rain dataset Rain100H.

In Fig. 13, the results of one image sample from Rain100H generated by different algorithms are given, from which we can see that some deraining methods [48] produce the derained image with heavy blurs. DDN [17] and RES-CAN [49] can well remove the rain streaks in backgrounds but leave some visible dark noises or rain streaks in local regions. JORDER [26] is able to remove the heavy rain streaks and produce clearer derained images than former methods. However, this method tends to miss some important structures that are similar to rain streaks. This phenomenon

can also be seen in PReNet [50]. In comparison, DIN can effectively remove the rain streaks and generate accurate and visually promising results.

5.3.4 Haze Removal

Evaluation on Synthetic Dataset. We evaluate our methods on the Outdoor and Indoor datasets of SOTS for quantitative and qualitative evaluation with recent state-of-theart image dehazing algorithms: DCP [52], DehazeNet [27], MSCNN [54], AOD-Net [56], GFN [28], DCPDN [55], EPDN [58] and MSADN [57]. As illustrated in Table 7, our method achieves the best performance on both indoor and outdoor scenes in terms of PSNR and SSIM. Especially, compared with the-state-of-the-art method EPDN, our DIN obtains the gain with about 6.5dB. Fig. 14 shows the visual quality comparison on synthetic dataset. As we can see, the dehazed images by DCP suffer from critical color distortions (e.g. the sky). For the results of DehazeNet and MSCNN, there is still haze in local areas (the street of MSCNN in the 1st row and tree of DehazeNet in the 3rd row). For AOD-Net as well as EPDN, they effectively remove the haze but lead to exorbitant contrast, which seems over-dehazed. In contrast, our DIN can generate dehazed images that are more natural and visually faithful to the clear one.

Evaluation on Real-world Images. We further evaluate the qualitative results on real-world hazy images against the state-of-the-arts. As illustrated in Fig. 15, for the image with light haze (the top two rows), all the compared methods tend to darkened the input hazy image, whereas the proposed DIN can remove the haze effectively and generate the textures with less color distortion. For the heavy hazy image (the bottom two rows), DehazeNet and MSCNN leave lots of obvious haze residuals. Thought AOD-Net and EPDN can produce better results than the former two methods, the generated images still remain severe haze artifacts and show lower brightness than ours in general. The comparisons to these state-of-the-art methods demonstrate that the proposed DIN is more effective for natural haze removal.

6 CONCLUSION

In this paper, a novel deep interleaved network (DIN) is proposed to handle general image restoration tasks. In the DIN, we construct a interleaved multi-branch framework (IMBF) to learn how information at different states should be combined for high-quality image reconstruction. The main novel points of DIN lie in the built weighted residual dense block (WRDB) and asymmetric co-attention (AsyCA). The WRDB consists on multiple residual dense blocks (RDBs) and densely weighted connections (DWCs), in which different weighted connections are assigned to different states for more precise features aggregation and propagation. The AsyCA is attached at each interleaved node among adjacent branches to adaptively emphasize the informative features from different states and generate trainable weights for feature fusion. Extensive evaluation on public benchmarks and real-world scenes demonstrate that our DIN is more effective than state-of-the-art methods for image restoration.

ΤA	BL	.E	7

Comparison results of the state-of-the-art dehazing methods on SOTS. The best and second best results are highlighted and underlined.

Scene	DCP [52]	DehazeNet [27]	MSCNN [54]	AOD-Net [56]	DCPDN [55]	GFN [28]	EPDN [58]	MSADN [57]	DIN (ours)
Indoor	16.62/0.8179	21.14/0.8472	19.84/0.8327	19.06/0.8504	15.85/0.8175	22.30/0.8800	25.06/0.9232	24.02/0.9221	27.55/0.9423
Outdoor	19.13/0.8148	22.46/0.8514	22.06/0.9078	19.93/0.8449	20.29/0.8765	21.55/0.8444	22.57/0.8630	23.64/0.9137	31.62/0.9812




Fig. 14. Qualitative comparisons on SOTS outdoor scenes.




Fig. 15. Qualitative comparisons on real-world hazy images.

REFERENCES

- K. Dabov, A. Foi, V. Katkovnik, and K. Egiazarian, "Image denoising by sparse 3-d transform-domain collaborative filtering," *IEEE Trans. Image Process.*, vol. 16, no. 8, pp. 2080–2095, 2007.
- [2] J. Mairal, F. Bach, J. Ponce, G. Sapiro, and A. Zisserman, "Nonlocal sparse models for image restoration," in *Proc. IEEE Int. Conf. Comput. Vis.*, 2009, pp. 2272–2279.
- [3] K. Zhang, W. Zuo, Y. Chen, D. Meng, and L. Zhang, "Beyond a gaussian denoiser: Residual learning of deep cnn for image denoising," *IEEE Trans. Image Process.*, vol. 26, no. 7, pp. 3142–3155, 2017.
- [4] W. Dong, P. Wang, W. Yin, G. Shi, F. Wu, and X. Lu, "Denoising prior driven deep neural network for image restoration," *IEEE Trans. Pattern Anal. Mach. Intell.*, vol. 41, no. 10, pp. 2305–2318, 2019.
- [5] S. D. Babacan, R. Molina, M. N. Do, and A. K. Katsaggelos, "Bayesian blind deconvolution with general sparse image priors," In *Proc. Euro. Conf. Comput. Vis.*, 2012, pp. 341–355.
- [6] A. Danielyan, V. Katkovnik, and K. Egiazarian, "Bm3d frames and variational image deblurring," *IEEE Trans. Image Process.*, vol. 21, no. 4, pp. 1715–1728, 2012.
- [7] W. Dong, G. Shi, Y. Ma, and X. Li, "Image restoration via simultaneous sparse coding: Where structured sparsity meets gaussian scale mixture," *Int. J. Comput. Vis.*, vol. 114, no. 2, pp. 217-232, 2015.
- [8] C. Dong, C. C. Loy, K. He, X. Tang, "Image super-resolution using deep convolutional networks," *IEEE Trans. Pattern Anal. Mach. Intell.*, vol. 38, no. 2, pp. 295–307, 2015.
- [9] J.-B. Huang, A. Singh, and N. Ahuja, "Single image superresolution from transformed self-exemplars," in *Proc. IEEE Conf. Comput. Vis. Pattern Recognit.*, 2015, pp. 5197–5206.
- [10] J. Kim, J. K. Lee, and K. M. Lee, "Accurate image superresolution using very deep convolutional networks," in *Proc. IEEE Conf. Comput. Vis. Pattern Recognit.*, 2016, pp. 1646–1654.

- [11] B. Lim, S. Son, H. Kim, S. Nah, and K. M. Lee, "Enhanced deep residual networks for single image super-resolution," in *Proc. IEEE Conf. Comput. Vis. Pattern Recognit. Workshop*, 2017, pp. 1132–1140.
- [12] M. Elad and M. Aharon, "Image denoising via sparse and redundant representations over learned dictionaries," *IEEE Trans. Image Process.*, vol. 15, no. 12, pp. 3736–3745, 2006.
- [13] W. Dong, L. Zhang, G. Shi, and X. Li, "Nonlocally centralized sparse representation for image restoration," *IEEE Trans. Image Process.*, vol. 22, no. 4, pp. 1620–1630, 2013.
- [14] K. Zhang, W. Zuo, S. Gu, and L. Zhang, "Learning deep cnn denoiser prior for image restoration," in *Proc. IEEE Conf. Comput. Vis. Pattern Recognit.*, 2017, pp. 2808–2817.
- [15] Y. Tai, J. Yang, X. Liu, and C. Xu, "Memnet: A persistent memory network for image restoration," in *Proc. IEEE Int. Conf. Comput. Vis.*, 2017, pp. 4549–4557.
- [16] S. Nah, T. H. Kim, and K. M. Lee, "Deep multi-scale convolutional neural network for dynamic scene deblurring," in *Proc. IEEE Conf. Comput. Vis. Pattern Recognit.*, 2017, pp. 3883–3891.
- [17] X. Fu, J. Huang, D. Zeng, Y. Huang, X. Ding, and J. Paisley, "Removing rain from single images via a deep detail network," in *Proc. IEEE Conf. Comput. Vis. Pattern Recognit.*, 2017, pp. 1715– 1723.
- [18] S. Osher, M. Burger, D. Goldfarb, J. Xu, and W. Yin, "An iterative regularization method for total variation-based image restoration," *Multiscale Model. Simulation*, vol. 4, no. 2, pp. 460–489, 2005.
- [19] J. Mairal, M. Elad, and G. Sapiro, "Sparse representation for color image restoration," *IEEE Trans. Image Process.*, vol. 17, no. 1, pp. 53–69, 2008.
- [20] A. Krizhevsky, I. Sutskever, and G. E. Hinton, "Imagenet classification with deep convolutional neural networks," in *Proc. Int. Conf. Neural Inf. Process. Syst.*, 2012, pp. 1097–1105.
- [21] K. He, X. Zhang, S. Ren, and J. Sun, "Deep residual learning for image recognition," in *Proc. IEEE Conf. Comput. Vis. Pattern Recognit.*, 2016, pp. 770–778.
- [22] G. Huang, Z. Liu, K. Q. Weinberger, and L. van der Maaten,

"Densely connected convolutional networks," in Proc. IEEE Conf. Comput. Vis. Pattern Recognit., 2017, 2261–2269.

- [23] C. Ledig, L. Theis, F. Huszár, J. Caballero, A. Cunningham, A. Acosta, A. Aitken, A. Tejani, J. Totz, Z. Wang, and W. Shi, "Photo-realistic single image super-resolution using a generative adversarial network," in *Proc. IEEE Conf. Comput. Vis. Pattern Recognit.*, 2017, pp. 105–114.
- [24] Y. Zhang, Y. Tian, Y. Kong, B. Zhong, and Y. Fu, "Residual dense network for image super-resolution," in *Proc. IEEE Conf. Comput. Vis. Pattern Recognit.*, 2018, pp. 2472–2481.
- [25] O. Kupyn, V. Budzan, M. Mykhailych, D. Mishkin, and Jiři Matas, "DeblurGAN: Blind motion deblurring using conditional adversarial networks," in *Proc. IEEE Conf. Comput. Vis. Pattern Recognit.*, 2018, pp. 8183-8192.
- [26] W. Yang, R. T. Tan, J. Feng, J. Liu, Z. Guo, and S. Yan, "Deep joint rain detection and removal from a single image," in *Proc. IEEE Conf. Comput. Vis. Pattern Recognit.*, 2017, pp. 1357–1366.
- [27] B. Cai, X. Xu, K. Jia, C. Qing, and D. Tao, "Dehazenet: An endto-end system for single image haze removal," *IEEE Trans. Image Process.*, vol. 25, no. 11, pp. 5187–5198, 2016.
- [28] W. Ren, L. Ma, J. Zhang, J. Pan, X. Cao, W. Liu, and M.-H. Yang, "Gated fusion network for single image dehazing," in *Proc. IEEE Conf. Comput. Vis. Pattern Recognit.*, 2018, pp. 3253–3261.
- [29] W.-S. Lai, J.-B. Huang, N. Ahuja, and M.-H. Yang, "Deep laplacian pyramid networks for fast and accurate super-resolution," in *Proc. IEEE Conf. Comput. Vis. Pattern Recognit.*, 2017, pp. 5835-5843.
- [30] Y. Hu, J. Li, Y. Huang, and X. Gao, "Channel-wise and spatial feature modulation network for single image super-resolution," *IEEE Trans. Circuits Syst. Video Technol.*, pp. 1–1, 2019.
- [31] T. Tong, G. Li, X. Liu, and Q. Gao, "Image super-resolution using dense skip connections," in *Proc. IEEE Int. Conf. Comput. Vis.*, 2017, pp. 4809–4817.
- [32] F. Li, R. Cong, H. Bai, and Y. He, "Deep interleaved network for image super-resolution with asymmetric co-attention," in *Proc. Int. Joint Conf. Art. Intell.*, 2019, pp. 537–543.
- [33] J. Kim, J. K. Lee, and K. M. Lee, "Deeply-recursive convolutional network for image super-resolution," in *Proc. IEEE Conf. Comput. Vis. Pattern Recognit.*, 2016, pp. 1637–1645.
 [34] Y. Tai, J. Yang, and X. Liu, "Image super-resolution via deep re-
- [34] Y. Tai, J. Yang, and X. Liu, "Image super-resolution via deep recursive residual network," in *Proc. IEEE Conf. Comput. Vis. Pattern Recognit.*, 2017, pp. 2790–2798.
- [35] C. Dong, C. C. Loy, and X. Tang, "Accelerating the superresolution convolutional neural network," in *Proc. Eur. Conf. Comput. Vis.*, 2016, pp. 391–407.
- [36] W. Shi, J. Caballero, F. Huszár, J. Totz, A. P.Aitken, R. Bishop, D. Rueckert, and Z. Wang, "Real-time single image and video super-resolution using an efficient sub-pixel convolutional neural network," in *Proc. IEEE Conf. Comput. Vis. Pattern Recognit.*, 2016, pp. 1874–1883
- [37] Z. Li, J. Yang, Z. Liu, X. Yang, G. Jeon, and W. Wu, "Feedback network for image super-resolution," in *Proc. IEEE Conf. Comput. Vis. Pattern Recognit.*, 2019, pp. 3862–3871.
- [38] M. Haris, G. Shakhnarovich, and N. Ukita, "Deep back-projection networks for super-resolution," in Proc. IEEE Conf. Comput. Vis. Pattern Recognit., 2018, pp. 1664–1673.
- [39] T. Dai, J. Cai, Y. Zhang, S. T. Xia, L. Zhang, "Second-order attention network for single image super-resolution," in *Proc. IEEE Conf. Comput. Vis. Pattern Recognit.*, 2019, pp. 11057–11066.
- [40] Y. Chen and T. Pock, "Trainable nonlinear reaction diffusion: A flexible framework for fast and effective image restoration," *IEEE Trans. Pattern Anal. Mach. Intell.*, vol. 39, pp. 1256–1272, 2017.
- [41] L. Xu, S. Zheng, and J. Jia, "Unnatural 10 sparse representation for natural image deblurring," in *Proc. IEEE Conf. Comp. Vis. Patt. Recognit.*, 2013, pp. 1107–1114.
- [42] C. J. Schuler, M. Hirsch, S. Harmeling, and B. Scholköpf, "Learning to deblur," *IEEE Trans. Pattern Anal. Mach. Intell.*, vol. 38, no. 7, pp. 1439–1451, 2016.
- [43] A. Chakrabarti, "A neural approach to blind motion deblurring," in Proc. Eur. Conf. Comput. Vis., 2016, pp. 221–235.
- [44] D. Gong, J. Yang, L. Liu, Y. Zhang, I. Reid, C. Shen, A. van den Hengel, and Q. Shi, "From motion blur to motion flow: A deep learning solution for removing heterogeneous motion blur," in *Proc. IEEE Conf. Comput. Vis. Pattern Recognit.*, 2017, PP. 3806–3815.
- [45] J. Zhang, J. Pan, J. Ren, Y. Song, L. Bao, R. W.H. Lau, and M.-H. Yang, "Dynamic scene deblurring using spatially variant recurrent neural networks," in *Proc. IEEE Conf. Comput. Vis. Pattern Recognit.*, 2018, pp. 2521–2529.

- [46] M. Mirza and S. Osindero, "Conditional generative adversarial nets," arxive:1411.1784, 2014.
- [47] L.-W. Kang, C.-W. Lin, and Y.-H. Fu, "Automatic singleimagebased rain streaks removal via image decomposition," *IEEE Trans. Image Process.*, vol. 21, no. 4, pp. 1742–1755, 2012.
- [48] Y. Li, R. T. Tan, X. Guo, J. Lu, and M. S. Brown, "Rain streak removal using layer priors," in *Proc. IEEE Int. Conf. Comput. Vis.*, 2016, pp. 2736–2744.
- [49] X. Li, J. Wu, Z. Lin, H. Liu, and H. Zha, "Recurrent squeeze-andexcitation context aggregation net for single image deraining," in *Proc. Eur. Conf. Comput. Vis.*, 2018, pp. 262–277.
- [50] D. Ren, W. Zuo, Q. Hu, P. Zhu, and D. Meng, "Progressive image deraining networks: A better and simpler baseline," in *Proc. IEEE Conf. Comput. Vis. Pattern Recognit.*, 2019, pp. 3932–3941.
- [51] T. Wang, X. Yang, K. Xu, S. Chen, Q. Zhang, and R. W.H. Lau, "Spatial attentive single-image deraining with a high quality real rain dataset," in *Proc. IEEE Conf. Comput. Vis. Pattern Recognit.*, 2019, pp. 12270–12279.
- [52] K. He, J. Sun, and X. Tang, "Single image haze removal using dark channel prior," in Proc. IEEE Conf. Comput. Vis. Pattern Recognit., 2009, pp. 1956–1963.
- [53] G. Meng, Y. Wang, J. Duan, S. Xiang, and C. Pan, "Efficient image dehazing with boundary constraint and contextual regularization," in *Proc. IEEE Int. Conf. Comput. Vis.*, 2013, pp. 617–624.
- [54] W. Ren, S. Liu, H. Zhang, J. Pan, X. Cao, and M.-H. Yang, "Single image dehazing via multi-scale convolutional neural networks," in *Proc. Eur. Conf. Comput. Vis.*, 2016, pp. 154–169.
- [55] H. Zhang and V. M. Patel, "Densely connected pyramid dehazing network," in *Proc. IEEE Conf. Comput. Vis. Pattern Recognit.*, 2018, pp. 3194–3203.
- [56] B. Li, X. Peng, Z. Wang, J. Xu, and D. Feng, "Aod-net: All-in-one dehazing network," in *Proc. IEEE Int. Conf. Comput. Vis.*, 2017, pp. 4770–4778.
- [57] S. Chen, Y. Chen, Y. Qu, J. Huang, and M. Hong, "Multi-scale adaptive dehazing network," in *Proc. IEEE Int. Conf. Comput. Vis.*, 2019, pp. 2051–2059.
- [58] Y. Qu, Y. Chen, J. Huang, and Y. Xie, "Enhanced pix2pix dehazing network," in Proc. IEEE Conf. Comput. Vis. Pattern Recognit., 2019, pp. 8160–8168.
- [59] A. L. Maas, A. Y. Hannun, and A. Y. Ng, "Rectifier nonlinearities improve neural network acoustic models," in *Proc. Int. Conf. Mach. Learn.*, 2013, pp. 1–6.
- [60] V. Nair and G. Hinton, "Rectified linear units improve restricted boltzmann machines," in Int. Conf. Mach. Learn., 2010, pp. 807– 814.
- [61] J. Hu, L. Shen, S. Albanie, G. Sun, and E. Wu, "Squeeze-andexcitation networks," *IEEE Trans. Pattern Anal. Mach. Intell.*, vol. 42, no. 8, pp. 2011–2023, 2020.
- [62] R. Timofte, E. Agustsson, L. Van Gool, and M.-H. Yang, et al., "Ntire 2017 challenge on single image super-resolution: Methods and results," in *Proc. IEEE Conf. Comput. Vis. Pattern Recognit.* Workshop, 2017, pp. 1110–1121.
- [63] M. Bevilacqua, A. Roumy, C. Guillemot, and M. L. Alberi-Morel, "Low-complexity single-image super-resolution based on nonnegative neighbor embedding," in *Proc. Brit. Mach. Vis. Conf.*, 2012, pp. 135.1–135.10.
- [64] R. Zeyde, M. Elad, and M. Protter, "On single image scale-up using sparse-representations," in *Proc. Int. Conf. Curves Surf.*, 2010, pp. 711–730.
- [65] D. Martin, C. Fowlkes, D. Tal, and J. Malik, "A database of human segmented natural images and its application to evaluating segmentation algorithms and measuring ecological statistics," in *Proc. IEEE Int. Conf. Comput. Vis.*, 2001, pp. 416.
- [66] Y. Matsui, K. Ito, Y. Aramaki, A. Fujimoto, T. Ogawa, T. Yamasaki, and K. Aizawa, "Sketch-based manga retrieval using manga109 dataset," *Multimedia Tools and Applications*, vol. 76, pp.21811–21838, 2017.
- [67] W.-S. Lai, J.-B. Huang, N. Ahuja, and M.-H. Yang, "Fast and accurate image super-resolution with deep laplacian pyramid networks," *IEEE Trans. Pattern Anal. Mach. Intell.*, vol. 41, pp. 2599– 2613, 2019.
- [68] Z. Shen, W. Wang, X. Lu, J. Shen, H. Ling, T. Xu, and L. Shao, "Human-aware motion deblurring," in *Proc. IEEE Int. Conf. Comput. Vis.*, 2019, pp. 5571–5580.
- [69] J. Sun, W. Cao, Z. Xu, and J. Ponce, "Learning a convolutional neural network for non-uniform motion blur removal," in *Proc. IEEE Conf. Comput. Vis. Pattern Recognit.*, 2015, pp. 769–777.

- [70] Y. Li, R. T. Tan, X. Guo, J. Lu, and M. S. Brown, "Rain streak removal using layer priors," in *Proc. IEEE Conf. Comput. Vis. Pattern Recognit.*, 2016, pp. 2736–2744.
- [71] B. Li, W. Ren, D. Fu, D. Tao, D. Feng, W. Zeng, and Z. Wang, "Benchmarking singleimage dehazing and beyond," *IEEE Trans. Image Process.*, vol. 28, no. 1, pp. 492–505, 2019.
- [72] R. Fattal, "Dehazing using color-lines," ACM Trans Graph., vol. 34, no. 1, pp. 13:1–13:14, 2014.
- [73] D. Kingma and J. Ba, "Adam: A method for stochastic optimization," in Proc. Int. Conf. on Learn. Represent., 2014, pp. 1–15.
- [74] J. Li, F. Fang, K. Mei, and G. Zhang, "Multi-scale residual network for image super-resolution," in *Proc. Eur. Conf. Comput. Vis.*, 2018, pp. 527–542.
- [75] X. Tao, H. Gao, X. Shen, J. Wang, and J. Jia, "Scale-recurrent network for deep image deblurring," in *Proc. IEEE Conf. Comp. Vis. Patt. Recognit.*, 2018, pp. 8174–8182.
 [76] L. Li, J. Pan, W.-S. Lai, C. Gao, N. Sang, and M.-H. Yang, "Dynamic
- [76] L. Li, J. Pan, W.-S. Lai, C. Gao, N. Sang, and M.-H. Yang, "Dynamic scene deblurring by depth guided model," in *IEEE Trans. Image Process.*, vol. 29, pp. 5273–5288, 2020.
- [77] S. Su, M. Delbracio, J. Wang, G. Sapiro, W. Heidrich, and O. Wang, "Deep video deblurring for hand-held cameras," in *Proc. IEEE Conf. Comp. Vis. Patt. Recognit.*, 2017, pp. 1279–1288.