# Semantic video segmentation for autonomous driving

Chau, Minh Triet

Universität Bonn

**Abstract.** We aim to solve semantic video segmentation in autonomous driving, namely road detection in real time video, using techniques discussed in (Shelhamer et al., 2016a). While fully convolutional network gives good result, we show that the speed can be halved while preserving the accuracy. The test dataset being used is KITTI, which consists of real footage from Germany's streets (Geiger et al., 2013).

## 1 Introduction

Full convolution network has been successfully applied for recognition tasks. However, in the field of video semantic segmentation, it would make little sense to do the inference in every frame. Rather one should exploit the continuity of features through frame. Even in the in the field of image semantic segmentation, semantic segmentation has some difficulties with a pure convolution approach. This lab aims to take the best of both world from (Shelhamer et al., 2016a) for Clockwork convolution network and (Caesar et al., 2016) for Region-based semantic segmentation, then test on the KITTI dataset. dataset (Geiger et al., 2013)

# 2 Related work

## 2.1 Fully Convolutional Networks (FCN)

A fully convolutional network (FCN) is a model designed for pixelwise prediction (Shelhamer et al., 2016b). Every layer in an FCN computes a local operation, such as convolution or pooling, on relative spatial coordinates. This locality makes the network capable of handling inputs of any size while producing output of corresponding dimensions. These networks are fast at inference and learning time.

## 2.2 Spatiotemporal filtering

For video classification, networks can be integrated over time by fusion of frame features (Karpathy et al., 2014). Recurrence can capture long-term dynamics and propagate state across time, as in the popular long short-term memory (LSTM)

#### Chau, Minh Triet

(Hochreiter and Schmidhuber, 1997). Joint convolutional-recurrent networks filter within frames and recur across frames: the long-term recurrent convolutional network [17] fuses frame features by LSTM for activity recognition and captioning.

#### 2.3 Network Acceleration

Video demands faster segmentation speed. The spatially dense operation of the FCN amortizes the computation of overlapping receptive fields common to contemporary architectures. However, the standard FCN does nothing to temporally amortize the computation of sequential inputs. The clockwork presented in (Shelhamer et al., 2016a) holds for all layered architectures whatever the speed/quality operating point chosen.

# 3 Clockwork convolution network

#### 3.1 Structure

In the domain of spatiotemporal segmentation, recurrent neuron network has been proved to be useful. However, it has problem with exploding and vanishing gradient through long sequence of frames. Thus, the appearance of Clockwork network to solve that problem.

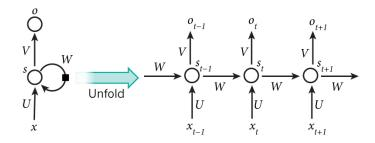


Fig. 1. A recurrent neural network and the unfolding in time of the computation involved in its forward computation. Source: Nature

#### 3.2 Clockwork Recurrent Neuron Network

Noted that the design of RNN, neurons in faster module i are connected to neurons in a slower module j only if a clock period  $T_i < T_j$ . That intuition also fits with the fact in CNN that the semantic of deep layers is relevant across frames whereas the shallow layers varies. Persisting these deep features over time can be seen as a temporal skip connection. That is why man can implement a

 $\mathbf{2}$ 

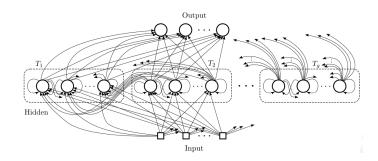


Fig. 2. The model of clockwork RNN. The hidden layer is partitioned into g modules each with its own clock rate. Within each module the neurons are fully interconnected. Neurons in faster module i are connected to neurons in a slower module j only if a clock period  $T_i < T_j$  (Koutník et al., 2014)

skip mechanism, known as clockwork, to route the processing progress. A clock is associated with a fixed or adaptable interval. It fires when the compute progress is allowed to pass through its layers that correspond

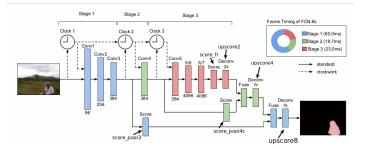
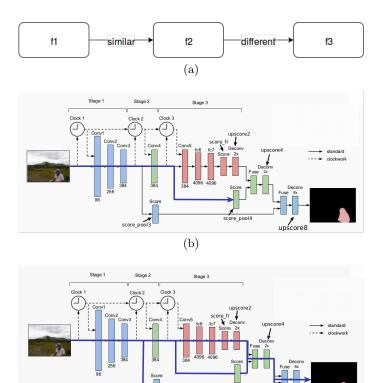


Fig. 3. The annotated network with same variable name from the code

To determine how much time should a clock fire, the execution of a stage on a given frame is determined by either a fixed clock rate or adaptive (data-driven). In the following examples, we further clarify the idea using adaptive clockwork, which we are convinced to be better (confirm section 3.3).

## 3.3 Clockwork

**Fixed rate** These clock rates are free parameters in the schedule for exchanging inference speed and accuracy. We again divide the network into three stages, and compare rates for the stages. The exponential clockwork schedule is the natural choice of halving the rate at each stage for more efficiency.



(c)

upscore8

0013

**Fig. 4.** 4(a) Frame configuration. 4(b) At the beginning of the video, the network do a full segmentation, and save the score of layer *score\_pool4* to variable *prev\_score*. 4(c) Since the difference between frame 1 and frame 2 are low, the difference between *score\_pool4* at frame 2 and *prev\_score* is low. The network stop at layer *score\_pool4*. *prev\_score* stays the same.

Adaptive clockwork After some experiences, we are convinced that adaptive is more suitable for segmenting videos collected in driving because there is no telling if the driver suddenly speed up or slow down in a short time interval. A fixed rate clockwork cannot capture this unexpected nature of behavior on the road, while adaptive clocks fire based on the input and network state, resulting in a responsive schedule that varies with the dynamism of the scene.

# 4 Result

# 4.1 KITTI Dataset

The KITTI dataset has been recorded from a moving platform while driving in and around Karlsruhe, Germany. It consists of three different types of roads UU, UM, UMM 4.1. Two main challenges of KITTI dataset beside the lacking of ground truth annotation are (1) lane detection, which requires our pre-trained network to unlearn the concept of road and learn the concept of the current lane of the car instead, and (2) The road being interested in, which appears in UMM and UM road, annotated in magenta and the other roads annotated in black.

Table 1. Size comparison between KITTI and other datasets

Dataset	Content			
Pascal	736 image subset of the PASCAL VOC 2011			
Youtube	10,167 frames from $126$ shots			
NYU Dataset	1449 densely labeled indoor images			
KITTI Road detection 289 training and 290 test images				

 Table 2. Clarification of the KITTI dataset

Name	Description	Training	Testing	Total	Frame and ground truth
UU	One way road	68	30	98	
UM	Two-way road		30	95	
UMM	Multilane road		30	96	

Chau,	Minh	Triet
-------	------	-------

#### 4.2 Test result

The network used fcn8 structure, which was proposed in (Shelhamer et al., 2016a) and pretrained weight on Cityscape dataset. It has been further fine tuned with Kitti dataset with the following test result.

Table 3. Test result using KITTI dataset

acc $(\%)$	$cl_acc (\%)$	$\texttt{mIU}\ (\%)$	fwIU $(\%)$
92.53	87.31	21.92	87.08

acc : Total accuracy

 $\tt cl \ \tt acc : Mean \ \tt accuracy \ for \ \tt each \ \tt classes \ (Road \ \tt and \ \tt non \ road)$ 

mIU: Intersection over Union = true positive / (true positive + false positive + false negative)

 $\texttt{fwIU}: Frequency weighted IU = \frac{\text{pixels of a class}}{\text{total pixels}} \texttt{mIU}$ 

We also compare with other methods in Table 4.

Table 4. Semantic segmentation	results on	UMM	Road and	UU Road
--------------------------------	------------	-----	----------	---------

Method	F1-score Avr H	Precision (%) Pre	cision (%) Re	ecall (%) False	Positive (%) False N	Negative (%)
UMMRoad						
Baseline	85.32	75.67	93.47	78.47	1.77	21.53
Clockwork Network	91.10	91.81	88.94	93.36	3.75	6.64
Full Convolution	92.78	91.90	91.85	94.05	2.41	5.95
UURoad						
Baseline	74.84	60.85	75.74	73.97	3.69	26.03
Clockwork Network	81.28	85.23	80.14	82.45	3.18	17.55
Full Convolution	88.94	86.22	81.25	84.25	2.55	15.75

The network fully annotated in 24.392047 seconds. Annotating every frames without clockwork network takes 55.790964 seconds.

# 5 Conclusion

The proposed method in (Shelhamer et al., 2016a) is is an extension of fully convolutional networks for image semantic segmentation to video semantic segmentation using the stability of deep level features in videos. Thanks to the idea of Recurrent Neural Nets, the computation can be stopped at earlier layers, and be preserved to be fused with results in the previous frames. Thus, the speed has

6

been roughly halved while the metrics like precision, recall, accuracy are similar to the full frame segmentation. The result is better in videos that took place in one way road, due to the fact of the fuzziness of road being interested in in marked multilane roads.

# References

- Caesar, Holger et al. (2016). "Region-based semantic segmentation with end-toend training". In: CoRR abs/1607.07671. URL: http://arxiv.org/abs/ 1607.07671.
- Geiger, Andreas et al. (Sept. 2013). "Vision meets Robotics: The KITTI Dataset". In: International Journal of Robotics Research 32.11, pp. 1231 –1237.
- Hochreiter, Sepp and Jürgen Schmidhuber (Nov. 1997). "Long Short-Term Memory". In: *Neural Comput.* 9.8, pp. 1735–1780. ISSN: 0899-7667. DOI: 10.1162/neco.1997.9.8.1735. URL: http://dx.doi.org/10.1162/neco.1997.9.8.1735.
- Karpathy, Andrej et al. (2014). "Large-scale Video Classification with Convolutional Neural Networks". In: *CVPR*.
- Koutník, Jan et al. (2014). "A Clockwork RNN". In: *CoRR* abs/1402.3511. URL: http://arxiv.org/abs/1402.3511.
- Shelhamer, Evan et al. (2016a). "Clockwork Convnets for Video Semantic Segmentation". In: CoRR abs/1608.03609. URL: http://arxiv.org/abs/1608. 03609.
- Shelhamer, Evan et al. (2016b). "Fully Convolutional Networks for Semantic Segmentation". In: CoRR abs/1605.06211. URL: http://arxiv.org/abs/ 1605.06211.