

Formation of Ultra-Short-Period Planets by Obliquity-Driven Tidal Runaway

SARAH C. MILLHOLLAND^{1,2,*} AND CHRISTOPHER SPALDING^{1,2,†}

¹*Department of Astrophysical Sciences, Princeton University, Princeton, NJ 08544, USA*

²*Department of Astronomy, Yale University, New Haven, CT 06511, USA*

ABSTRACT

Small, rocky planets have been found orbiting in extreme proximity to their host stars, sometimes down to only ~ 2 stellar radii. These ultra-short-period planets (USPs) likely did not form in their present-day orbits, but rather migrated from larger initial separations. While tides are the probable cause of this migration, the tidal source has remained uncertain. Here we introduce planetary obliquity tides as a natural pathway for the production of USPs within close-in multi-planet systems. The crucial idea is that tidal dissipation generally forces planetary spin vectors to equilibrium configurations called “Cassini states”, in which the planetary obliquities (axial tilts) are non-zero. In these cases, sustained tidal dissipation and inward orbital migration are inevitable. Migration then increases the obliquity and strengthens the tides, creating a positive feedback loop. Thus, if a planet’s initial semi-major axis is small enough ($a \lesssim 0.05$ AU), it can experience runaway orbital decay, which is stalled at ultra-short orbital periods when the forced obliquity reaches very high values ($\sim 85^\circ$) and becomes unstable. We use secular dynamics to outline the parameter space in which the innermost member of a prototypical *Kepler* multiple-planet system can become a USP. We find that these conditions are consistent with many observed features of USPs, such as period ratios, mutual inclinations, and occurrence rate trends with stellar type. Future detections of stellar obliquities and close-in companions, together with theoretical explorations of the potential for chaotic obliquity dynamics, can help constrain the prevalence of this mechanism.

1. INTRODUCTION

Small planets with extremely short orbital periods form a rare and fundamentally mysterious class of exoplanets. Notable early examples include CoRoT-7 b (Léger et al. 2009), which at its discovery had the smallest radius ($1.7 R_\oplus$) and shortest orbital period (0.85 days) of any known planet, 55 Cancri e (Dawson & Fabrycky 2010), and Kepler-10 b (Batalha et al. 2011). These “ultra-short period planets” (USPs), typically defined simply as planets with orbital periods $P < 1$ day (Winn et al. 2018), are about as rare as hot Jupiters. Unlike hot Jupiters, however, their occurrence rate increases for smaller stars; they exist around approximately $0.51 \pm 0.07\%$ of G-dwarf stars and $0.83 \pm 0.18\%$ of K-dwarf stars (Sanchis-Ojeda et al. 2014). Moreover, USP host stars do not exhibit the enhanced metallicity trend seen in hot Jupiter hosts (Winn et al. 2017),

and they almost always host additional planets within $P < 50$ days (Sanchis-Ojeda et al. 2014).

USPs are not likely to have formed where they’re found. Their present-day orbits lie interior to the dust sublimation radius of typical protoplanetary disks, suggesting that these objects assembled on wider orbits before undergoing inward migration. Additional observational evidence supports this interpretation. When found in systems of multiple transiting planets, the period ratio between a USP and its nearest neighbor is usually $P_2/P_1 \gtrsim 4$ (Steffen & Farr 2013; Winn et al. 2018), larger than the $P_{j+1}/P_j \sim 1.3 - 4$ typically seen in *Kepler* systems of short-period planets with $P \sim 1 - 100$ days (Fabrycky et al. 2014), which are the USPs’ closest counterparts.

USPs are statistically distinct from the *Kepler* multis in several additional respects, providing further evidence that they experienced a fundamentally different evolutionary history (Steffen & Coughlin 2016). The period distribution for planets with $P \lesssim 1$ day follows a steeper power law (Sanchis-Ojeda et al. 2014; Lee & Chiang 2017; Pu & Lai 2019) compared to that at $P \sim 1 - 100$ days, which is itself significantly different than the power

sarah.milholland@princeton.edu

* NASA Sagan Fellow

† 51 Pegasi b Fellow

law at $P \sim 10 - 100$ days (Petigura et al. 2018). The USP radius distribution is also notable in that USPs are largely super-Earths, not sub-Neptunes; that is, the planets are almost always smaller than $R_p \lesssim 1.8 R_\oplus$ (Sanchis-Ojeda et al. 2014; Lundkvist et al. 2016), on the smaller end of the observed radius valley (Fulton et al. 2017). This is evidence that any initial envelope of hydrogen/helium was lost either through photoevaporation driven by high-energy stellar irradiation (e.g. Owen & Wu 2017; Lopez 2017) and/or heat from formation (e.g. Ginzburg et al. 2018), leaving USPs as bare, rocky cores. These cores are observationally consistent with predominantly Earth-like compositions (Dai et al. 2019).

Finally, USPs have larger mutual inclinations than more distant *Kepler* multis (Dai et al. 2018). This has been attributed to the gravitational influence of the stellar quadrupolar potential (Li et al. 2020), which is strong early on ($\lesssim 1$ Gyr) when the star is highly oblate due to its rapid rotation (Spalding & Batygin 2016; Spalding & Millholland 2020). This explanation requires that USPs reach their current orbits within ~ 1 Gyr, thus favoring a fast migration process over a slow one. Additionally, Hamer & Schlaufman (2020) found that the ages of USP stellar hosts are indistinguishable from field star ages, which again supports an origin scenario faster than ~ 1 Gyr.

Most proposed origins of the present-day orbits of USPs involve inward migration driven by tidal dissipation.¹ The primary source of this dissipation remains unclear. One proposed source is stellar tides. In particular, Lee & Chiang (2017) posited that the proto-USP planets could form in situ near the innermost edge of the protoplanetary disk and migrate inwards due to tides raised in the star. With stellar tides alone, however, generating USPs from initial orbits $P > 1$ days would require stellar quality factors that are inconsistent with observational estimates (Hansen 2010; Penev et al. 2012; Petrovich et al. 2019; Pu & Lai 2019). Moreover, Hamer & Schlaufman (2020)’s finding that USP hosts have similar ages as field stars implies that USPs are generally stable against inspiral from stellar tides.

Another set of theories have explored tidal dissipation raised in the planet (i.e. planetary tides) as opposed to the star, which is stronger for planets in the USP mass regime. After the detection of CoRoT-7 b,

but before many other USPs had been found, Schlaufman et al. (2010) proposed that dynamical interactions in multi-planet systems could scatter super-Earths to short-period and eccentric orbits, at which point tides would lead to further orbital decay and circularization. More recently, Petrovich et al. (2019) proposed that USPs form in multi-planet systems with initial periods of $\sim 5 - 10$ days, before undergoing chaotic secular interactions that cause them to reach high eccentricities. Strong tidal dissipation then induces high eccentricity migration, ending with the planets on roughly circular orbits at very short periods. Pu & Lai (2019) examined a similar scenario of eccentricity-based tidal migration driven by secular planet-planet interactions, but they suggested a dynamically cooler evolution with eccentricities $e \sim 0.1 - 0.4$ and initial $\sim 1 - 3$ day orbital periods.

The present-day eccentricities of *Kepler* close-in, multi-transiting systems are generally quite low, $\bar{e} \sim 0.04$ (Xie et al. 2016; Van Eylen et al. 2019; Mills et al. 2019). Though their primordial values may have differed, stability arguments suggest similar values in order to match the observed system architectures (Wu et al. 2019). It is thus worthwhile to consider a USP formation scenario that could operate without any requirement on eccentricities. Moreover, this would avoid the complications of tidal disruption, which can be problematic for the high eccentricity migration scenario (Owen & Lai 2018), and orbital instability, which is a risk for the short-period, tightly-packed systems that USPs are often found in (e.g. MacDonald et al. 2016). In particular, observed USPs in multi-transiting systems often have companions with $P < 10$ days (Winn et al. 2018), which our new theory of USP production will aim to account for.

Apart from stellar tides and planetary eccentricity tides, a source of tidal dissipation that has not yet been considered is planetary obliquity tides. Here, the “planetary obliquity” refers to the axial tilt of the planet’s spin axis off its orbital axis ($\sim 23^\circ$ for Earth).² Both eccentricity and obliquity tides are important components of the overall tidal dissipation rate (e.g. Winn & Holman 2005; Wisdom 2008; Leconte et al. 2010; Millholland & Laughlin 2019). However, a critical feature is that, unlike eccentricity tides, the equilibrium state of obliquity tides is not generally a zero obliquity.

In short-period, multi-planet systems with non-zero mutual orbital inclinations, tidal dissipation leads plan-

¹ Several alternative USP origin theories have been proposed over the years, including that USPs are the remnant cores of hot Jupiters that underwent Roche lobe overflow (Jackson et al. 2013, 2016; Valsecchi et al. 2014; Königl et al. 2017). This is now disfavored based on the lack of correlation between USP occurrence and stellar metallicity (Winn et al. 2017).

² Throughout this work, we will refer to the planetary obliquity simply as the “obliquity”. We will use the term “stellar obliquity” when referencing the angle between the stellar spin and the orbital axes.

etary obliquities to non-zero states, making continued dissipation via obliquity tides inevitable (e.g. Peale 1974). This arises as a consequence of orbital precession induced by secular interactions. In an inclined and precessing orbit frame, the equilibrium positions of a planet’s spin vector have non-zero obliquities. Often the forced obliquities are $\lesssim 1^\circ$, but sometimes they are much larger (e.g. $\gtrsim 10^\circ$), particularly if the mutual orbital inclinations are large. These equilibrium configurations of the spin vector are called “Cassini states” (Peale 1969), and tidal dissipation will rapidly force short-period planets to occupy them. Historically, Cassini states were first studied in the context of the Moon (Colombo 1966) and thereafter in other Solar System bodies (e.g. Peale 1969, 1974; Ward 1975). Recent works have explored Cassini states within short-period exoplanetary systems and shown that these forced non-zero obliquities could help explain several disparate mysteries (Millholland & Laughlin 2018, 2019; Millholland & Batygin 2019).

Most often, non-zero obliquities do not affect orbital evolution substantially. However, for short-period planets, obliquities can manifest through sustained planetary tidal dissipation, generating semi-major axis decay and interior heating (Millholland & Laughlin 2019; Millholland 2019; Millholland et al. 2020). If a planet begins in a $P \sim 1 - 5$ day orbit, obliquity tides can lead to rapid runaway orbital decay, a scenario recently proposed for the hot Jupiter WASP-12 b (Millholland & Laughlin 2018). As the orbit shrinks, a high obliquity Cassini state evolves to even larger obliquities and eventually becomes unstable to tides (Fabrycky et al. 2007; Peale 2008). The obliquity then damps back down to a separate Cassini equilibrium with a low (but non-zero) obliquity, thereby stalling the rapid orbital decay.

In this paper, we show how obliquity tides driven by Cassini states with forced non-zero obliquities can naturally lead to rapid tidal migration of planets initially on $P \sim 1 - 5$ day orbits, turning them into USPs. This mechanism can act either as an accompaniment or alternative to eccentricity-based tidal migration. The paper is organized as follows. We begin by describing Cassini states and obliquity tides, before outlining their role in USP production (Section 2). We then use this theory to map out the parameter space in which the innermost member of a close-in, multi-planet system is susceptible to becoming a USP through obliquity tides (Section 3). We examine USP planets in observed systems in Section 4 and discuss limitations of the theory in Section 5. We discuss observational predictions and further extensions, such as chaos and early system evolution, in Section 6 and conclude in Section 7.

2. CASSINI STATES AND OBLIQUITY TIDES

Our proposed mechanism of USP production via *obliquity-driven tidal migration* can be divided into three stages, roughly representing the start, middle, and end:

1. Initial entry into Cassini states
2. Tidal migration and evolution of a forced Cassini state obliquity
3. Tidal breaking of Cassini states and stalling of migration at ultra-short period orbits

The following three sub-sections describe these stages.

2.1. Entry into Cassini states

The spin vectors of close-in planets are subject to a dissipative tidal torque that moves them towards equilibrium configurations. The tidal torque arises due to the gravitational deformation (or “bulge”) raised on the planet from its host star; it is dissipative because it involves this bulge sweeping across the planet every orbit. If the orbit is static, the tidally-relaxed equilibrium of the spin vector is a straightforward spin-synchronous and aligned state, where the spin rotation frequency, $\omega = 2\pi/P_{\text{rot}}$, is equal to the orbital mean motion, $n = 2\pi/P$, and the obliquity, ϵ , is zero. However, most planetary orbits are not static; they undergo precession due to interactions with other planets, the oblate host star, and any other gravitational sources that cause deviations from a $1/r$ potential. The equilibrium configurations of the spin pole in a uniformly precessing orbit frame are known as “Cassini states”. The dynamical origin and behavior of the Cassini states have been documented in many previous works (e.g. Colombo 1966; Peale 1969, 1974; Ward 1975; Ward & Hamilton 2004; Correia 2015; Su & Lai 2020). Here, we summarize the most relevant material.³

Cassini states are configurations in which the precession rate of the planet’s spin axis exactly matches that of its orbital plane. More specifically, the planetary spin axis, $\hat{\mathbf{s}}$, and unit orbit normal vector, $\hat{\mathbf{n}}$, precess at the same rate about the axis of the total system angular momentum vector, $\hat{\mathbf{k}}$. In a dissipationless Cassini state,

³ We have emphasized here that Cassini states are reached as the end-product of tidal dissipation, but it is important to note that planets/satellites can also enter Cassini states through resonant capture and excitation. For example, this process is what is thought to have generated Saturn’s 27° obliquity (Ward & Hamilton 2004; Hamilton & Ward 2004). The resonance is typically called a “secular spin-orbit resonance” in the literature (e.g. Touma & Wisdom 1993; Ward & Hamilton 2004; Saillenfest et al. 2019; Millholland & Laughlin 2019; Millholland & Batygin 2019), and it is an instance of a Cassini state. In this work, we primarily use the term “Cassini state” rather than “secular spin-orbit resonance” so as to highlight that no resonant sweeping of frequencies is required to produce the Cassini state here.

these three vectors are coplanar. Dissipation causes $\hat{\mathbf{s}}$ to shift out of the plane defined by $\hat{\mathbf{n}}$ and $\hat{\mathbf{k}}$. For a given orbital inclination, I , with respect to the invariable plane, the obliquities of Cassini states obey the relation (e.g. Ward 1975)

$$g \sin(\epsilon - I) + \alpha \cos \epsilon \sin \epsilon = 0. \quad (1)$$

Here, $g = \dot{\Omega}$ is the precession frequency of the longitude of the ascending node. This frequency is negative (corresponding to nodal recession) for the cases of interest here. The frequency α is the spin-axis precession constant, which sets the precession period, $T_\alpha = 2\pi/(\alpha \cos \epsilon)$, of the spin-axis due to the torque induced by the host star on the oblate planet. In the absence of satellites orbiting the planet, α is given by (Neron de Surgy & Laskar 1997)

$$\alpha = \frac{1}{2} \frac{M_\star}{M_p} \left(\frac{R_p}{a} \right)^3 \frac{k_2}{C} \frac{\omega}{(1 - e^2)^{3/2}}. \quad (2)$$

Here, M_\star is the stellar mass, M_p the planet mass, R_p the planet radius, a the semi-major axis, e the eccentricity, k_2 the planetary Love number, and C the planet's moment of inertia normalized by $M_p R_p^2$.

It is important to note that Cassini states are strictly only defined for uniform orbital precession, that is, when $g = \dot{\Omega}$ and I are constant. When the precession is non-uniform, the planet's orbital inclination/node solution is composed of a superposition of several modes with multiple frequencies $\{g_i\}$ and amplitudes $\{I_i\}$. The resulting spin vector equilibria are ‘‘quasi-Cassini states’’, which behave approximately like Cassini states with g in equation 1 equal to one of the g_i modes. For example, Saturn's proposed Cassini state is associated with the g_8 inclination/node fundamental frequency of the Solar System, which is dominated by Neptune's nodal precession (Ward & Hamilton 2004; Hamilton & Ward 2004). This multiple modes concept will be revisited several times in this work. For now, we will simply assume that the frequency g corresponds to one of the g_i secular modes of the system.

With g and α frequencies specified, there are either two or four well-defined Cassini states, depending on the frequency ratio $|g|/\alpha$ in reference to the critical frequency ratio,

$$(|g|/\alpha)_{\text{crit}} = (\sin^{2/3} I + \cos^{2/3} I)^{-3/2}. \quad (3)$$

This critical ratio decreases as a function of I for $I < 45^\circ$. When $|g|/\alpha < (|g|/\alpha)_{\text{crit}}$, equation 1 has four roots, corresponding to Cassini states 1-4. When $|g|/\alpha > (|g|/\alpha)_{\text{crit}}$, equation 1 has two roots, corresponding to Cassini states 2 and 3. States 1 and 2 are

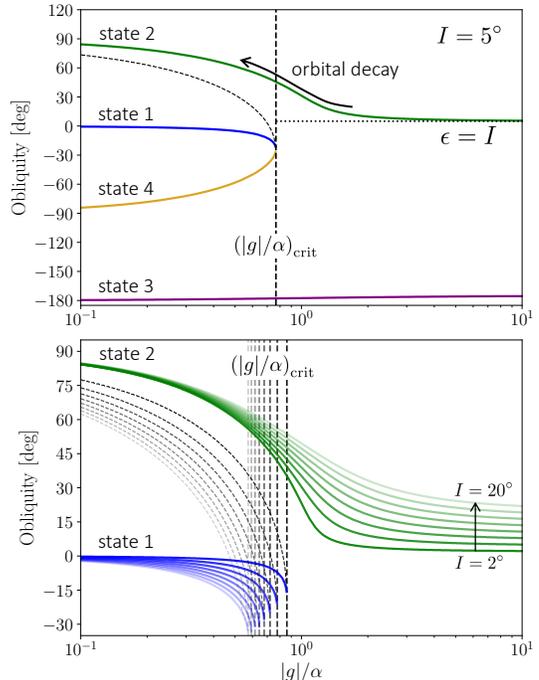


Figure 1. The tidal equilibrium positions of the planetary obliquity as a function of $|g|/\alpha$. *Top panel:* The obliquities of the four Cassini states are plotted versus $|g|/\alpha$ for an inclination of $I = 5^\circ$. For $|g|/\alpha > (|g|/\alpha)_{\text{crit}}$ (equation 3, vertical dashed line), states 1 and 4 disappear, and the obliquity of state 2 tends towards $\epsilon = I$ (horizontal dotted line). *Bottom panel:* The variation of Cassini states 1 and 2 is shown as a function of inclination, using equal steps from $I = 2^\circ$ (most opaque) to $I = 20^\circ$ (most transparent). The key observations are (1) the absolute value of the obliquity of both states increases with I , particularly beyond $(|g|/\alpha)_{\text{crit}}$; (2) the critical ratio decreases with I ; and (3) orbital decay leads to a decrease in $|g|/\alpha$ and an increase in the Cassini state 2 obliquity.

stable; state 3 is linearly stable but unstable to tidal evolution (Fabrycky et al. 2007); and state 4 is unstable. Thus, Cassini states 1 and 2 will be our primary focus, as they are the only ones that are stable in the presence of tides.

Cassini state 1 corresponds to the configuration in which $\hat{\mathbf{s}}$ and $\hat{\mathbf{n}}$ are on the same side of $\hat{\mathbf{k}}$. In this case, the convention is for the obliquity to be defined as negative. In state 2, $\hat{\mathbf{s}}$ and $\hat{\mathbf{n}}$ are on opposite sides of $\hat{\mathbf{k}}$, and the obliquity is positive. In the limit $|g|/\alpha \ll (|g|/\alpha)_{\text{crit}}$, the state 1 and 2 equilibrium obliquities are

$$\epsilon_1 \approx \tan^{-1} \left(\frac{\sin I}{1 + \alpha/g} \right); \quad \epsilon_2 \approx \cos^{-1} \left(\frac{-g \cos I}{\alpha} \right). \quad (4)$$

Figure 1 shows the obliquities of the Cassini states as a function of $|g|/\alpha$, through solving equation 1. The top panel shows all four states for $I = 5^\circ$, and the bot-

tom panel shows the evolution of states 1 and 2 and $(|g|/\alpha)_{\text{crit}}$ with respect to I . It is important to emphasize that both states 1 and 2 have non-zero obliquities whenever $I > 0^\circ$, making a misaligned planetary spin axis *unavoidable*. However, state 1's obliquity is very close to zero for small I and for $|g|/\alpha \lesssim 0.1$. Meanwhile, state 2 allows for very large obliquities. The absolute value of the obliquity of both states increases with I , and in the limit $|g|/\alpha \gg (|g|/\alpha)_{\text{crit}}$, the state 2 obliquity asymptotes at $\epsilon_2 = I$. Depending on the initial conditions, tides will carry the spin vector to either state 1 or state 2. When $|g|/\alpha > (|g|/\alpha)_{\text{crit}}$, state 2 is required. Thus, a high obliquity state is often the only option.

2.2. Obliquity-driven tidal migration (and evolution of Cassini states)

Assume, for now, that a planet initially tidally relaxes into Cassini state 2. (Later we will show that this is often the case.) Once this happens, the same dissipative tidal torque that brought the planet into the Cassini state will continue to generate heat in the planetary interior due to the non-zero obliquity. This dissipation affects the orbit too. It generates orbital decay, since the thermal energy dissipated in the interior is balanced by the conversion of orbital energy. The orbital decay, in turn, leads to a decrease in the ratio $|g|/\alpha$ (assuming that the orbital precession is arising from planet-planet interactions) and an increase in the equilibrium obliquity of Cassini state 2. This is depicted in the upper panel of Figure 1.

While tidal dissipation and orbital decay necessarily result from non-zero obliquities, quantifying the magnitude of energy dissipation and orbital decay is non-trivial, and there are many available tidal models (e.g. Efroimsky & Williams 2009; Ferraz-Mello 2013; Correia et al. 2014). The simplest and most widely-used approach is equilibrium tide theory (e.g. Darwin 1880; Goldreich & Soter 1966; Mignard 1979; Hut 1981; Eggleton et al. 1998), which we adopt here using the viscous approach (Levrard et al. 2007; Leconte et al. 2010).

The basic assumptions are that the planet's gravitational response to the tidal forces constitutes a hydrostatic deformation, or tidal bulge, and this bulge lags the star's position with a constant time lag, Δt . The constant time offset is often parameterized in terms of the annual tidal quality factor, Q , which is related to Δt through $Q = (\Delta t n)^{-1}$. Q quantifies the efficiency of tidal damping, and it is combined with k_2 into the "reduced tidal quality factor", $Q' = 3Q/2k_2$. Q is highly uncertain for individual planets but is known in an order-of-magnitude sense for different planetary archetypes. Rocky bodies in the Solar System have

$Q \sim 100$ (Goldreich & Soter 1966; Murray & Dermott 1999), while extrasolar super-Earths and sub-Neptunes have been found with $Q \sim 10^3 - 10^5$ (Morley et al. 2017; Puranam & Batygin 2018), similar to the estimated values for Uranus (Tittlemore & Wisdom 1989) and Neptune (Zhang & Hamilton 2008). We assume a range of plausible planetary Q values in this work. As for k_2 , constraints come from both the Solar System bodies (Lainey 2016) and from theoretical models (Kramm et al. 2011; Kellermann et al. 2018), which we will use to inform our fiducial values in this work.

Within the viscous equilibrium tide model, the tidal luminosity — or the rate at which orbital energy is converted into thermal energy — is given by the expression (Levrard et al. 2007; Leconte et al. 2010):

$$L_{\text{tide}}(e, \epsilon) = 2K \left[N_a(e) - \frac{N^2(e)}{\Omega(e)} \frac{2 \cos^2 \epsilon}{1 + \cos^2 \epsilon} \right]. \quad (5)$$

Here, $N_a(e)$, $N(e)$, $\Omega(e)$ are functions of eccentricity given by

$$N_a(e) = \frac{1 + \frac{31}{2}e^2 + \frac{255}{8}e^4 + \frac{185}{16}e^6 + \frac{25}{64}e^8}{(1 - e^2)^{\frac{15}{2}}} \quad (6)$$

$$N(e) = \frac{1 + \frac{15}{2}e^2 + \frac{45}{8}e^4 + \frac{5}{16}e^6}{(1 - e^2)^6} \quad (7)$$

$$\Omega(e) = \frac{1 + 3e^2 + \frac{3}{8}e^4}{(1 - e^2)^{\frac{9}{2}}}. \quad (8)$$

The magnitude of L_{tide} is dictated by K , the characteristic luminosity scale,

$$K = \frac{3n k_2}{2 Q} \left(\frac{GM_\star}{R_p} \right) \left(\frac{R_p}{a} \right)^6. \quad (9)$$

Equation 5 assumes that the planet's spin rotation frequency has reached its equilibrium rate given by

$$\omega_{\text{eq}} = n \frac{N(e)}{\Omega(e)} \frac{2 \cos \epsilon}{1 + \cos^2 \epsilon}. \quad (10)$$

The tidal luminosity is balanced by a decrease in the orbital energy, such that $L_{\text{tide}} = -(GM_\star M_p \dot{a})/(2a^2)$. Using this we may calculate the orbital decay timescale,

$$\tau_a = \frac{a}{\dot{a}} = -\frac{GM_\star M_p}{4aK} \left[N_a(e) - \frac{N^2(e)}{\Omega(e)} \frac{2 \cos^2 \epsilon}{1 + \cos^2 \epsilon} \right]^{-1}. \quad (11)$$

The τ_a timescale can be used to delineate the regime in which planets undergo significant tidal migration for a given initial semi-major axis. Note that all planets in the system, not just the innermost one, can be migrating due to non-zero obliquities and/or eccentricities. However, it is generally only the innermost planet that can

migrate fast enough to substantially separate itself from its neighbors within the age τ_{age} of the system, since the τ_a timescale depends strongly on a . Figure 2 shows $|\tau_a|$ as a function of P and ϵ for a fiducial set of rocky planet parameters. When $|\tau_a| \lesssim \tau_{\text{age}} \approx 1 - 10$ Gyr, corresponding to $P \lesssim 2 - 3$ days for $\epsilon \approx 10^\circ$, the semi-major axis will decrease by order unity during the system lifetime. The instantaneous $|\tau_a|$ timescale is an overestimate of the total time to decay, however, since orbital migration is a runaway process in which $|\tau_a|$ decreases as the orbit shrinks and the obliquity (in Cassini state 2) increases. Accordingly, it is useful to calculate the time, τ_{decay} , for complete decay from some initial $a = a_i$ to an ending position with $a \approx 0$. Using the fact that $\dot{a} \propto a^{-11/2}$ for constant obliquity and eccentricity, one can show that

$$\tau_{\text{decay}} \approx \frac{2}{13} |\tau_a(a = a_i)|. \quad (12)$$

Thus, for some initial a_i , the timescale for complete decay of order $\Delta a \sim a_i$ is nearly an order of magnitude smaller than the decay timescale at the initial separation, $|\tau_a(a = a_i)|$. In practice, a more accurate estimate of τ_{decay} than that provided by equation 12 can be obtained through numerical integration of \dot{a} in equation 11 using an evolving e and ϵ . This will be our approach in Section 3.3.

An orbit will only decay completely, however, if it maintains a non-zero eccentricity and/or obliquity. If these go to zero, the tidal dissipation and migration will stall. This stalling is expected due to the tidal breaking of Cassini state 2 at high obliquity.

2.3. Tidal breaking of Cassini state 2

Cassini state 2 cannot exist at an arbitrarily high obliquity in the presence of tides (Fabrycky et al. 2007; Peale 2008). As the obliquity increases due to the orbital decay, there becomes a point at which the dissipative tidal torque overwhelms the orbital precession torque; Cassini state 2 breaks, and the obliquity damps down to Cassini state 1. Fabrycky et al. (2007) showed that the breaking obliquity is related to the limits of a specific phase shift that appears in Cassini state 2 in the presence of steady tidal dissipation. The spin axis, $\hat{\mathbf{s}}$, shifts out of the plane containing $\hat{\mathbf{n}}$ and $\hat{\mathbf{k}}$, and this phase shift provides a balance of the tidal torque, up until the breaking point.

In order to identify this breaking obliquity, we consider the secular equation of motion of the spin vector, $\dot{\boldsymbol{\omega}} = \boldsymbol{\omega} \times \hat{\mathbf{s}}$, using the framework of Eggleton & Kiseleva-Eggleton (2001) and Fabrycky et al. (2007) with zero orbital eccentricity. The equation may be written as the sum of two torques: a non-dissipative torque due to the star's non-uniform gravitational force on the planet, and

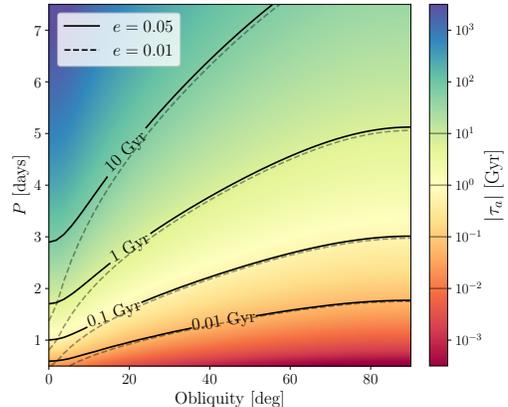


Figure 2. Tidal migration timescale, $|\tau_a|$ (equation 11), as a function of the orbital period and planetary obliquity for typical parameters. The colormap corresponds to an eccentricity of $e = 0.05$, which is also represented by the solid contour lines. We also show the $e = 0.01$ case with dashed contour lines. This figure assumes the following set of fiducial parameters: $M_\star = M_\odot$, $M_p = 6 M_\oplus$, $R_p = 1.63 R_\oplus$ (calculated from M_p using Zeng et al. 2016's Earth-like planetary composition curve), $Q = 10^3$, and $k_2 = 0.4$. For sufficiently small P and large enough e and/or ϵ , $|\tau_a|$ is fast enough to induce substantial migration during the system lifetime.

a dissipative tidal torque due to the lagged response of the tidal bulge raised in the planet. The non-dissipative torque generates the spin axis precession, and the dissipative tidal torque drives the spin vector towards the Cassini states. Explicitly, we may write

$$\dot{\boldsymbol{\omega}} = \dot{\boldsymbol{\omega}}_{\text{prec}} + \dot{\boldsymbol{\omega}}_{\text{tides}}, \quad (13)$$

where

$$\begin{aligned} \dot{\boldsymbol{\omega}}_{\text{prec}} &= \alpha \omega (\hat{\mathbf{s}} \cdot \hat{\mathbf{n}}) (\hat{\mathbf{s}} \times \hat{\mathbf{n}}) \\ \dot{\boldsymbol{\omega}}_{\text{tides}} &= \frac{n}{C} \left(\frac{a}{R_p} \right)^2 \left[-\frac{\boldsymbol{\omega}}{2nt_F} + \left(1 - \frac{\boldsymbol{\omega} \cdot \hat{\mathbf{n}}}{2n} \right) \frac{\hat{\mathbf{n}}}{t_F} \right]. \end{aligned} \quad (14)$$

Here, t_F is the tidal friction timescale given by

$$t_F = \frac{4Q'}{9} \left(\frac{a}{R_p} \right)^5 \frac{M_p}{M_\star} \frac{1}{n}. \quad (15)$$

Inspecting the expressions for $\dot{\boldsymbol{\omega}}_{\text{prec}}$ and $\dot{\boldsymbol{\omega}}_{\text{tides}}$, we observe that both torques exhibit the same dependencies with most physical parameters of the problem, including M_\star , M_p , R_p , a , k_2 , and C . The two exceptions are Q , which enters into $\dot{\boldsymbol{\omega}}_{\text{tides}}$ but not $\dot{\boldsymbol{\omega}}_{\text{prec}}$, and I , which factors into the equations via $\hat{\mathbf{n}}$. These dependencies imply that the breaking obliquity depends only on Q and I . Accordingly, in order to identify the breaking obliquity, we can simply select arbitrary system parameters and numerically integrate equation 13 in response to an evolving $|g|/\alpha$. Doing this for different values of Q

and I and determining the maximum obliquity in each case will provide the full range of outcomes.

For the purposes of this calculation, we will assume the normal vector $\hat{\mathbf{n}}$ precesses uniformly about the total angular momentum vector $\hat{\mathbf{k}}$ with a constant inclination I between them. We will initialize the system with $|g|/\alpha = 3 > (|g|/\alpha)_{\text{crit}}$ and let $|g|/\alpha$ exponentially decrease with a timescale equal to ten times the adiabatic limit given by Su & Lai (2020), i.e. firmly in the adiabatic regime. The planet starts in Cassini state 2 with an obliquity close to $\epsilon \sim I$ (see Figure 1). As $|g|/\alpha$ decreases, the obliquity rises up the Cassini state 2 branch until the dissipative torque becomes too strong, and the planet can no longer be maintained in the high obliquity state. Figure 3 shows the numerically-calculated breaking obliquity for a range of values of Q and I . We observe that the limit increases with both Q and I , indicating that planets with such properties can undergo more orbital decay before tidal breaking.

After Cassini state 2 is destabilized, the obliquity damps down from its excited state and settles into Cassini state 1. From equation 14, we see that this equilibration occurs on a fast timescale of roughly

$$\begin{aligned} \tau_{\text{equil}} &\approx t_f C \left(\frac{R_p}{a} \right)^2 \\ &= 135 \text{ yr} \left(\frac{Q'}{10^3} \right) \left(\frac{a}{0.03 \text{ AU}} \right)^{\frac{9}{2}} \left(\frac{\rho_p}{\rho_{\oplus}} \right) \left(\frac{C}{0.35} \right) \left(\frac{M_{\star}}{M_{\odot}} \right)^{-\frac{3}{2}}. \end{aligned} \quad (16)$$

Once in Cassini state 1, the obliquity is small but non-zero (equation 4 and Figure 1). For instance, when $I = 5^\circ$ and $|g|/\alpha = 0.1$, the obliquity of Cassini state 1 is equal to $\epsilon_1 \approx -0.5^\circ$. The planet may experience further orbital decay while in Cassini state 1, but it will generally be slow and stable, since the Cassini state 1 obliquity decreases in magnitude as $|g|/\alpha$ decreases.

3. PARAMETER SPACE FOR USP PRODUCTION

We have just outlined a mechanism by which a short-period planet can undergo full-scale orbital decay via obliquity-driven tidal migration. This process applies to a subset of planets that meet two criteria: (1) their tidally-relaxed spin states are forced to have non-zero obliquities; and (2) their initial semi-major axes are short enough to trigger tidal migration on a rapid timescale. These criteria must be concretely specified in terms of the planetary parameter space that is susceptible to USP production. To do this, we will first set up the system and identify its most relevant parameters (Section 3.1). Next, we will define the secular orbital frequencies (Section 3.2) and use these to delineate the

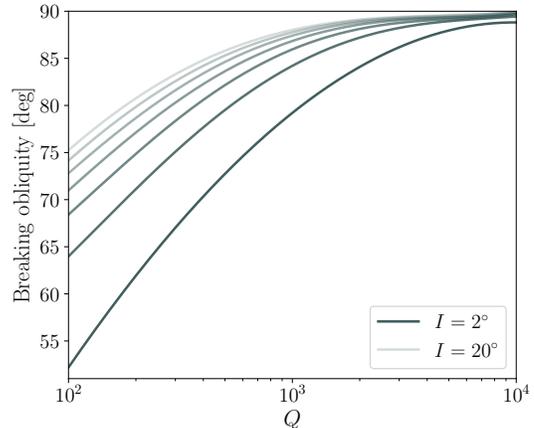


Figure 3. Breaking obliquity of Cassini state 2 (maximum obliquity that is stable to tidal dissipation) as a function of Q and I . Each curve corresponds to a different I , with the darkest curve being $I = 2^\circ$ and the lightest curve being $I = 20^\circ$. There is a change of $\Delta I = 3^\circ$ between each curve.

parameter region that is susceptible to USP production (Section 3.3).

3.1. System set-up and parameter space definition

We consider the innermost planet in a close-in, multi-planet system that is not perfectly coplanar. Mutual inclination constraints will be discussed in Section 5, but they do not matter in detail for now. In addition, we will adopt a three-planet system. This again does not strongly affect the overall picture. Although working with two-planet systems simplifies the dynamics, it is less generalizable, and three-planet systems are more representative of the observed multi-planet systems with USPs.

In the process of mapping out the parameter space, there are many system properties to consider, including M_p , R_p , a , period ratios P_{j+1}/P_j between neighboring planets, etc. We will reduce the exploration down to three essential parameters: M_p , $a_{1,i}$ (the innermost planet’s initial semi-major axis), and P_{j+1}/P_j . We assume that all planets in the system have uniform masses and orbital spacing, a simplifying assumption that we will later relax (Section 3.3.1) but which is justified on the basis of the observed intra-system uniformity of *Kepler* multis (Weiss et al. 2018; Millholland et al. 2017). In addition, we assume that the inner planet has an Earth-like composition (approximately 30% Fe, 70% MgSiO₃), and we use this assumption to calculate R_{p1} for a given M_{p1} (where the subscript ‘1’ refers to the innermost planet) using the mass-radius tables from Zeng et al. (2016). (In Section 6.2, we will discuss the implications of possible early mass loss from the inner

planet, which would be expected if the planet formed with a primordial envelope of hydrogen/helium.)

Apart from the three essential parameters (M_p , $a_{1,i}$, and P_{j+1}/P_j), there are several additional parameters that we will hold fixed. We will take the inner planet's Love number and moment of inertia factor (which enter into α in equation 2) to represent fiducial values for terrestrial planets, as determined observationally for Solar System bodies (Murray & Dermott 1999; Lainey 2016) and theoretically for extrasolar super-Earths (Kramm et al. 2011; Kellermann et al. 2018). We will use $Q = 10^3$, $k_2 = 0.4$, and $C = 0.35$, noting that changes in these parameters will only affect our results on a detailed level. We will also assume that the planet's spin rate is at equilibrium, $\omega = \omega_{\text{eq}}$, or approximately synchronous with the mean-motion, $\omega = n$, when eccentricities and obliquities are small.⁴ As for mutual inclinations, we will take the innermost planet to be misaligned by 10° with respect to the outer planets (approximately consistent with Dai et al. 2018), with a 1° mutual inclination between the outer planets. Finally, we will consider two different stellar masses, $M_\star = 0.6 M_\odot$ (K-dwarf star) and $M_\star = 1.0 M_\odot$ (G-dwarf star).

Before proceeding, we note that evolution by way of obliquity tides must conserve angular momentum, in spite of orbital decay. Accordingly, the inclination of the inner planet must change as its orbit shrinks (Fabrycky et al. 2007). Such inclination evolution does not affect this section substantially, since Cassini state 2 varies little with inclination at the high obliquity end (Figure 1). However, the inclination evolution is important to incorporate into our theory because angular momentum constraints can limit the total extent of the migration. Thus, we redress this omission in Section 5 and Appendix A, where we develop a secular model that self-consistently accounts for the tidal semi-major axis and inclination evolution.

3.2. Calculation of $|g|/\alpha$ using secular frequencies

The primary factor determining whether the innermost planet will become a USP is its Cassini state, and this depends most strongly on $|g|/\alpha$. Accordingly, our goal is to calculate this frequency ratio for the innermost planet across the parameter space we have just identified. While the spin-axis precession constant α has a straightforward analytic expression (equation 2), g is more complex. The planet's orbit nodal precession arises from gravitational interactions with its (poten-

tially oblate) host star and neighboring planets. Assuming the orbits are non-resonant, the set of orbital eigenfrequencies, $\{g_i\}$, may be approximated using Laplace-Lagrange secular theory.⁵ To second order in the eccentricities and inclinations, this solution depends only on the masses and semi-major axes, and the eccentricity and inclination solutions are decoupled. As discussed in Section 2.1, the relevant nodal frequency g for the Cassini state will be one of the multiple eigenfrequencies identified in this solution.

We begin by constructing a planetary disturbing function for N planets orbiting an oblate host star (Murray & Dermott 1999). The disturbing function is the non-Keplerian perturbing gravitational potential experienced by the planets due to their mutual interactions. Keeping only terms associated with the inclinations to second order, the disturbing function takes the form

$$\langle \mathcal{R}_j^{(\text{sec})} \rangle = n_j a_j^2 \left[\frac{1}{2} B_{jj} I_j^2 + \sum_{\substack{k=1 \\ k \neq j}}^N B_{jk} I_j I_k \cos(\Omega_j - \Omega_k) \right], \quad (17)$$

where the subscript j is the planet number, n is the mean motion, I is the inclination, and Ω is the longitude of the ascending node. The quantities B_{jj} and B_{jk} represent the interaction coefficients within the matrix \mathbf{B} and are given by

$$\begin{aligned} B_{jj} &= -n_j \left[\frac{3}{2} J_{2\star} \left(\frac{R_\star}{a_j} \right)^2 - \frac{27}{8} J_{2\star}^2 \left(\frac{R_\star}{a_j} \right)^4 \right. \\ &\quad \left. + \frac{1}{4} \sum_{\substack{k=1 \\ k \neq j}}^N \frac{M_{pk}}{M_\star + M_{pj}} \alpha_{jk} \bar{\alpha}_{jk} b_{3/2}^{(1)}(\alpha_{jk}) \right] \\ B_{jk} &= \frac{1}{4} \frac{M_{pk}}{M_\star + M_{pj}} n_j \alpha_{jk} \bar{\alpha}_{jk} b_{3/2}^{(1)}(\alpha_{jk}) \quad (j \neq k). \end{aligned} \quad (18)$$

Here, M_{pj} is the mass of the j th planet. When $a_j < a_k$, $\alpha_{jk} = \bar{\alpha}_{jk} = a_j/a_k$, and when $a_j > a_k$, $\alpha_{jk} = a_k/a_j$ and $\bar{\alpha}_{jk} = 1$. The quantity $b_{3/2}^{(1)}$ is a Laplace coefficient, defined by

$$b_{3/2}^{(1)}(\alpha) = \frac{1}{\pi} \int_0^{2\pi} \frac{\cos \psi \, d\psi}{(1 - 2\alpha \cos \psi + \alpha^2)^{3/2}}. \quad (20)$$

⁵ For closely-spaced planets with several degree mutual inclinations and eccentricities summing to ~ 0.1 , the nodal precession frequency can differ from Laplace-Lagrange by $\sim 10\%$ or even greater (Bailey & Fabrycky 2020). While this is significant, the range in possible α values (due to unknown k_2 and C) is at a similar level. Accordingly, for simplicity, we adopt Laplace-Lagrange secular frequencies throughout this work.

⁴ This assumption is appropriate because the synchronization timescale, $\tau_{\text{sync}} \approx \omega/\dot{\omega}$, which is the same as τ_{equil} in equation 16, is only $\sim 10^2 - 10^3$ yr for planets with $a \lesssim 0.05$ AU.

In equation 18, $J_{2\star}$ is the star’s second gravitational (quadrupole) moment. $J_{2\star}$ can be expressed in terms of R_\star , the stellar spin rate, $\omega_\star = 2\pi/P_\star$, and the tidal Love number $k_{2\star}$ using the approximate relationship (Sterne 1939; Ward et al. 1976; Spalding & Batygin 2016)

$$\begin{aligned} J_{2\star} &\approx \frac{1}{3} k_{2\star} \frac{\omega_\star^2}{GM_\star/R_\star^3} \\ &\sim 10^{-3} \left(\frac{k_{2\star}}{0.2}\right) \left(\frac{P_\star}{\text{day}}\right)^{-2} \left(\frac{R_\star}{R_\odot}\right)^3 \left(\frac{M_\star}{M_\odot}\right)^{-1}, \end{aligned} \quad (21)$$

where $\sqrt{GM_\star/R_\star^3}$ is the break-up rotational velocity. Here we have used fiducial values appropriate to young, rapidly-rotating stars (Batygin & Adams 2013; Spalding & Batygin 2016). As we will show, the inclusion of $J_{2\star}$ is not required for the mechanism but does make it more efficient. Going forward, unless otherwise noted, we will use $J_{2\star} = 10^{-4}$ to represent a typical star within the first several 100 Myrs of evolution.

Given the form of the disturbing function in equation 17, it is convenient and customary to use a transformation to the inclination “vectors”, defined by

$$\begin{aligned} p_j &= I_j \sin \Omega_j \\ q_j &= I_j \cos \Omega_j. \end{aligned} \quad (22)$$

The solutions to the equations of motion are then

$$\begin{aligned} p_j(t) &= \sum_{i=1}^N I_{ji} \sin(g_i t + \gamma_i) \\ q_j(t) &= \sum_{i=1}^N I_{ji} \cos(g_i t + \gamma_i), \end{aligned} \quad (23)$$

where the $\{g_i\}$ are the N eigenvalues of the matrix \mathbf{B} , and $\{I_{ji}\}$ are the corresponding eigenvectors.⁶ Since the eigenvectors of \mathbf{B} are only defined up to a scaling factor, one may use the initial conditions to determine the magnitudes of the eigenvectors and the phases γ_i . Finally, the time evolutions of the inclination and node are given by

$$\begin{aligned} I_j(t) &= \left[[p_j(t)]^2 + [q_j(t)]^2 \right]^{1/2} \\ \Omega_j(t) &= \tan^{-1} \left[\frac{p_j(t)}{q_j(t)} \right]. \end{aligned} \quad (24)$$

Equations 23 and 24 indicate that the inclination/node solution is composed of a superposition of

⁶ We note that Murray & Dermott (1999) use g_i and f_i to denote the eigenfrequencies corresponding to the eccentricity and inclination solutions, respectively. Here we use g_i to denote the inclination eigenfrequencies in order to maintain consistency with the notation of standard literature on Cassini states.

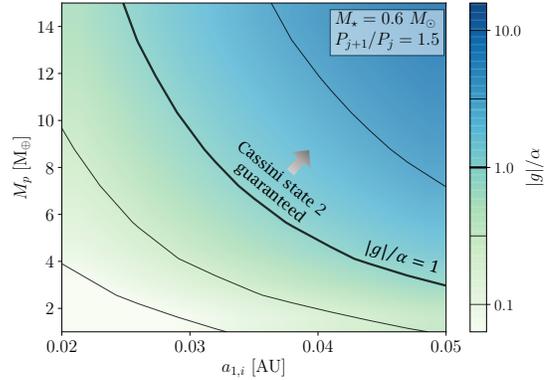


Figure 4. Variation of $|g|/\alpha$ as a function of M_p and $a_{1,i}$ for a fixed stellar mass, $M_\star = 0.6 M_\odot$ and period ratio, $P_{j+1}/P_j = 1.5$. The thick contour line corresponds to $|g|/\alpha = 1 \gtrsim (|g|/\alpha)_{\text{crit}}$. When $|g|/\alpha > 1$ and the spin direction is prograde, tidally-induced capture into Cassini state 2 is guaranteed.

modes from the N secular eigenfrequencies, $\{g_i\}$. Any of these modes may be the g frequency that is dominant for a planet’s Cassini state, such as in the case of Saturn, where the relevant g is that which is dominated by Neptune’s nodal precession (Ward & Hamilton 2004; Hamilton & Ward 2004). Determining the important $\{g_i\}$ mode is challenging, but for our regime of interest it will generally be the one that is closest to the spin-axis precession constant α . In the sections that follow, we will take the fastest frequency $|g|_{\text{max}}$ as the dominant mode. We will show in Section 3.3.2 that this is a good approximation. A robust determination of which of the $\{g_i\}$ modes dominates is the biggest area for follow-up of this work. This would include an investigation of when and how chaos arises from overlapping modes. We will return to this idea in the Discussion (Section 6).

3.3. Identifying the susceptible parameter space for USP production

With the $M_p - a_{1,i} - P_{j+1}/P_j$ parameter space and the calculation of $|g|/\alpha$ now specified, we can identify the region of this space that is susceptible to producing a USP via obliquity-driven tidal migration. To begin, we simply plot in Figure 4 $|g|/\alpha$ as a function of M_p and $a_{1,i}$ for a fixed P_{j+1}/P_j . There are several aspects to note. First, for a fixed M_p , the ratio $|g|/\alpha$ increases with $a_{1,i}$, while both $|g|$ and α independently decrease with increasing $a_{1,i}$. This highlights the fact that $|g|/\alpha$ will shrink upon the inner planet’s orbital decay, as depicted in Figure 1. (During the decay, however, the period ratio is also increasing, which leads to a more rapid decrease of $|g|/\alpha$ than for a fixed P_{j+1}/P_j .)

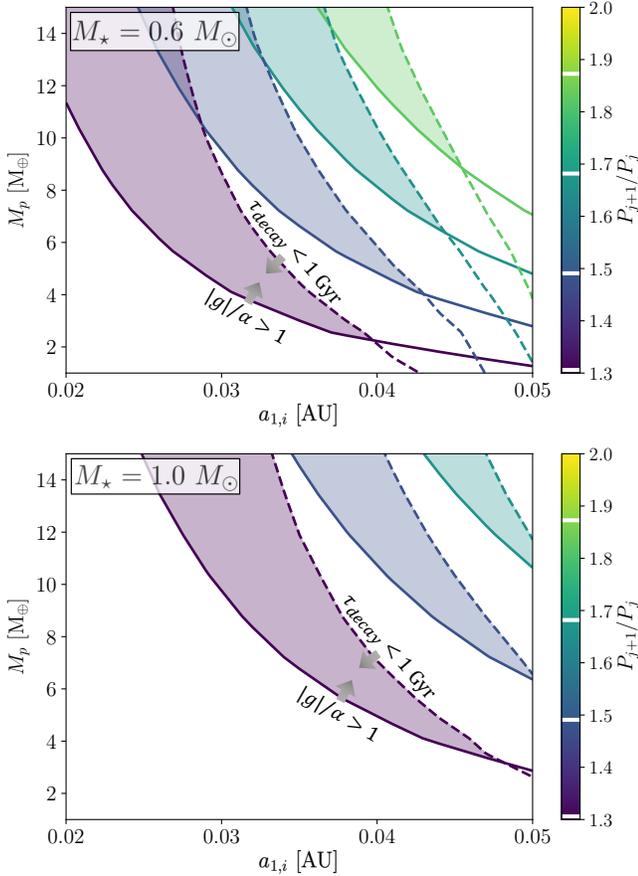


Figure 5. Allowable parameter space for USP formation. As a function of M_p and $a_{1,i}$, the solid lines show the $|g|/\alpha = 1$ contours (c.f. the thick contour line in Figure 4) for a range of period ratios, P_{j+1}/P_j , indicated with the colorbar and the white horizontal lines. The top and bottom panels are identical except for the stellar mass, $M_\star = 0.6 M_\odot$ (top) and $M_\star = 1.0 M_\odot$ (bottom). As in Figure 4, $|g|/\alpha$ increases towards the upper right. The dashed lines are the 1 Gyr contours of τ_{decay} , which decreases towards the left. This creates the shaded regions with $|g|/\alpha > 1$ and $\tau_{\text{decay}} < 1$ Gyr where USP formation can occur.

A second observation is that the $|g|/\alpha = 1$ contour crosses through the middle of this parameter space. For $|g|/\alpha > (|g|/\alpha)_{\text{crit}} \approx 1$, the inner planet is guaranteed to occupy Cassini state 2 (see Figure 1). This is not to say that the planet can't initially be captured into Cassini state 2 if $|g|/\alpha < (|g|/\alpha)_{\text{crit}}$. For $|g|/\alpha < (|g|/\alpha)_{\text{crit}}$ and when the obliquity is greater than the dashed separatrix curves in Figure 1, the obliquity tidally relaxes into state 2. In addition, the obliquity can also be resonantly excited into state 2 (e.g. Millholland & Laughlin 2019). However, in this work, we focus on the $|g|/\alpha > (|g|/\alpha)_{\text{crit}} \approx 1$ regime where capture into Cassini state 2 is inevitable.

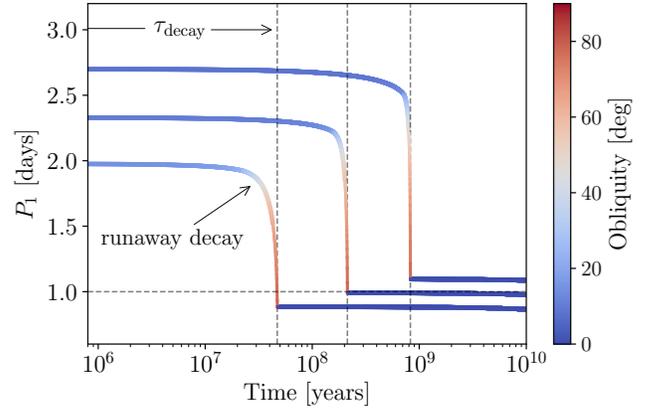


Figure 6. Three example time evolution curves of the innermost planet's orbital period and obliquity. These correspond to three starting grid points in the $M_p - a_{1,i} - P_{j+1}/P_j$ parameter space, so their parameters are arbitrary. From bottom curve to top, the parameters are $M_p = [7.22, 8.78, 10.33] M_\oplus$, $a_1 = [0.026, 0.029, 0.032]$ AU, and $P_{j+1}/P_j = [1.3, 1.364, 1.427]$, with $M_\star = 0.6 M_\odot$ for all three. The vertical dashed lines represent τ_{decay} for each curve, and the horizontal dashed line at $P_1 = 1$ day simply indicates the USP cutoff. The obliquity begins in Cassini state 2 with a low value and increases as a result of the inward migration. The planet then reaches an epoch of rapid, runaway orbital decay. This phase is stalled when the obliquity reaches the tidal breaking limit of Cassini state 2 and damps back down to Cassini state 1. The time, τ_{decay} , to reach the end of the rapid decay depends primarily on the starting semi-major axis, but also on Q , P_{j+1}/P_j , etc.

Given that the $|g|/\alpha = 1$ contour delineates the region of guaranteed participation in Cassini state 2, we can isolate this contour and plot its variation with respect to the third parameter, P_{j+1}/P_j , which was held fixed in Figure 4. The result is shown in Figure 5, where the solid lines indicate the $|g|/\alpha = 1$ contours for a range of P_{j+1}/P_j given by the colorbar. For increasing P_{j+1}/P_j , $|g|$ decreases, so the $|g|/\alpha = 1$ contour moves to larger $a_{1,i}$.

In addition to the $|g|/\alpha \gtrsim 1$ constraint, USP production also requires that $a_{1,i}$ is small enough such that τ_{decay} is sufficiently fast (i.e. $\lesssim 1$ Gyr). To calculate τ_{decay} , we can integrate \dot{a} from equation 11 while asserting that the obliquity ϵ is in a Cassini state solved numerically using equation 1. The obliquity begins in Cassini state 2, $\epsilon = \epsilon_2$. As discussed in Section 2.2, the orbital migration leads ϵ_2 to increase, and the decay rate eventually reaches runaway. Accordingly, τ_{decay} is the time it takes until the tidal breaking of Cassini state 2 (recall Section 2.3). The obliquity subsequently settles into Cassini state 1, $\epsilon = \epsilon_1$, over a short timescale (~ 100 yr, equation 16) that we approximate as instan-

taneous. Finally, in this low obliquity state, the rapid orbital decay stalls.

For each point in the $M_p - a_{1,i} - P_{j+1}/P_j$ grid, we integrate \dot{a} from equation 11 over 10 Gyr and calculate τ_{decay} as just described. Examples for three initial grid points are shown in Figure 6, where we plot the time evolution of P_1 and ϵ . All three examples undergo a period of runaway decay, although they reach different final orbital periods at different τ_{decay} times. For similar initial period ratios, these outcomes depend most strongly on the initial semi-major axes, $a_{1,i}$.

As a result of performing these orbital decay evolutions for all grid points, the dashed lines in Figure 5 indicate the $\tau_{\text{decay}} = 1$ Gyr contours for a range of P_{j+1}/P_j values. For a given contour, the area to the left corresponds to shorter τ_{decay} . Note that, for larger P_{j+1}/P_j at fixed $a_{1,i}$ and M_p , the orbital precession frequency $|g|$ is smaller, such that the initial ϵ_2 is larger and τ_{decay} is smaller. This accounts for the observation that the $\tau_{\text{decay}} = 1$ Gyr contours shift to the right for larger P_{j+1}/P_j . Similarly, comparing the top and bottom panels of Figure 5, we see that all contours are further to the right (larger $a_{1,i}$) for the $M_\star = 1.0 M_\odot$ case compared to the $M_\star = 0.6 M_\odot$ case. This is related to the fact that, with all other parameters held fixed, a larger M_\star yields a smaller $|g|/\alpha$ and τ_{decay} .

Taken together, the regions with $|g|/\alpha > 1$ and $\tau_{\text{decay}} < 1$ Gyr delineate the parts of parameter space (shaded in Figure 5) where the innermost planets are most susceptible to becoming a USP. (We note that these regions have been plotted for the illustrative set of period ratios and thus do not indicate the full parameter space.) It is intriguing to note that there is a larger susceptible parameter space (meaning more frequent USP production) for the case with $M_\star = 0.6 M_\odot$ compared to that with $M_\star = 1.0 M_\odot$. This trend is in the same direction as the observational occurrence rates derived by Sanchis-Ojeda et al. (2014), who found that USPs are more common around smaller mass stars. While this comparison is suggestive, we would also need to know the planet occurrence rate as a function of M_p , a , and M_\star to robustly determine that the theory has made a correct prediction.

3.3.1. Unequal planet masses

In our analysis thus far, we have adopted the simplifying assumption of equal mass planets in a compact, equally-spaced system. This configuration is not always a good approximation, however, and it is useful to consider systems hosting more massive planets on wider exterior orbits. Still adopting a three-planet system, we keep the innermost planet’s mass, M_{p1} , fixed and exam-

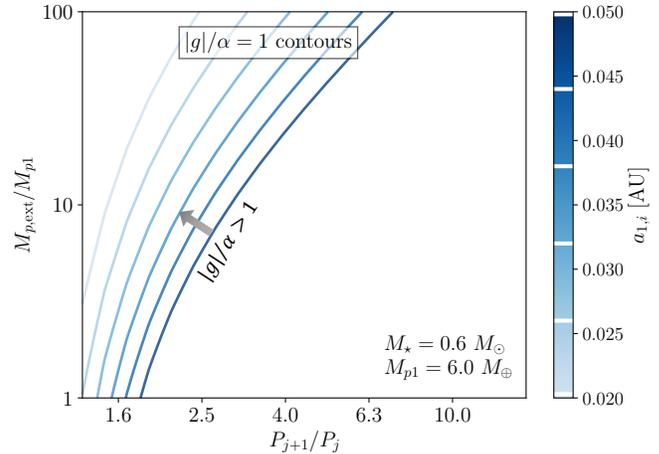


Figure 7. Contours of $|g|/\alpha = 1$ for the innermost planet after relaxing the simplifying assumption of equal mass planets. The contours are plotted as a function of the mass ratio between the outer and inner planets, $M_{p,\text{ext}}/M_{p1}$, and the period ratio, P_{j+1}/P_j . Each curve corresponds to a different value of $a_{1,i}$ (represented by the colorbar) but with a fixed mass for the innermost planet, $M_{p1} = 6 M_\oplus$. For a given contour, the region of $|g|/\alpha > 1$ is towards the upper left. Larger exterior planets at wider separations can have a similar dynamical effect as equal-mass perturbers at close separations, in the sense that they produce similar orbital precession rates, $|g|$.

ine a range of masses and separations for the two exterior planets. We parameterize this using $M_{p,\text{ext}}/M_{p1}$ (where $M_{p,\text{ext}}$ is the mass of each exterior planet) and P_{j+1}/P_j .

Figure 7 shows contours of $|g|/\alpha = 1$ in the $M_{p,\text{ext}}/M_{p1} - P_{j+1}/P_j$ space for $M_{p1} = 6 M_\oplus$ and for different values of $a_{1,i}$. (Note that the $|g|/\alpha$ ratio depends much more strongly on $a_{1,i}$ than M_{p1} , so varying M_{p1} does not change this picture much.) The contours illustrate that more massive exterior planets with wider separations can have the same effect on the orbital precession frequency as smaller and closer perturbers. Even for $M_{p,\text{ext}}/M_{p1} \sim 100$, however, $|g|/\alpha > 1$ requires that $P_{j+1}/P_j < 10$.

3.3.2. Initial obliquity evolution

We have assumed throughout Section 3.3 that the fastest frequency $|g|_{\text{max}}$ is the dominant of the $\{g_i\}$ modes, but we have not yet justified this claim. Here we conduct a numerical study of the innermost planet’s initial obliquity evolution in order to examine which mode is dominant early on and which Cassini state the planet initially settles into. We take the secular orbital solution (e.g. equation 24) to represent the inclination and node evolution and evolve the spin vector using the secular equations of motion (equations 13 and 14). We perform these evolutions for the same $M_p - a_{1,i} - P_{j+1}/P_j$ grid of

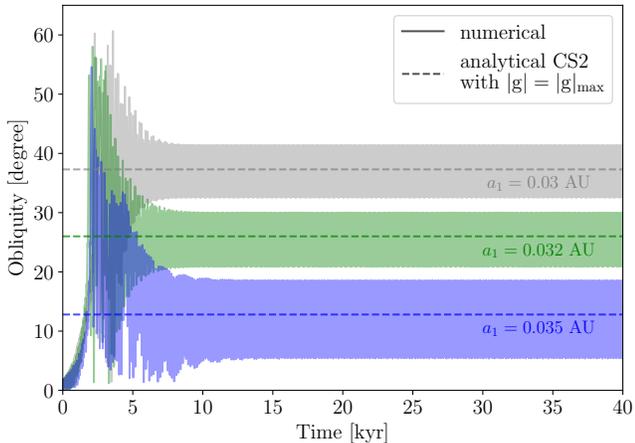


Figure 8. Examples of the initial obliquity evolution showing capture into Cassini state 2. We show three different examples using the same masses, $M_p = 6 M_\oplus$, and period ratios, $P_{j+1}/P_j = 1.4$, but different semi-major axes for the innermost planet: $a_1 = 0.03$ AU (gray), $a_1 = 0.032$ AU (green), and $a_1 = 0.035$ AU (blue). The solid lines result from the numerical evolution of equation 13, and the dashed line represents the analytical Cassini state 2 (CS2) obliquity calculated from equation 1 using the fastest secular eigenfrequency, $|g|_{\max}$, and the corresponding eigenmode amplitude for I . The obliquities start at $\epsilon = 0^\circ$. After a short period of chaotic evolution, they tidally relax into libration about Cassini state 2.

initial conditions presented earlier. We consider a 0° initial planet obliquity and a 0.5 day primordial planetary rotation period. We also assume $Q_1 = 300$.

Figure 8 shows three examples of the innermost planet’s initial spin vector evolution. Here we use $M_p = 6 M_\oplus$ and $P_{j+1}/P_j = 1.4$, but we show the results for different semi-major axes for the innermost planet. In the three examples, all of which have $|g|_{\max}/\alpha > (|g|/\alpha)_{\text{crit}}$, the obliquity starts from 0° , undergoes a transient period of chaotic excitation, and settles into libration around Cassini state 2 with $|g| = |g|_{\max}$ (the fastest secular eigenfrequency).

After performing these integrations for the full $M_p - a_{1,i} - P_{j+1}/P_j$ grid, we find good agreement with the analytic parameter boundaries identified earlier in Section 3.3. That is, whenever $|g|_{\max}/\alpha \gtrsim 1$ (as represented with the solid contours in Figure 5), the obliquity is *always* captured into Cassini state 2. About half the time, the Cassini state 2 is with the fastest frequency ($|g| = |g|_{\max}$), and the other times, it is with the second fastest frequency. Cassini state 2 with the second fastest frequency has a higher obliquity than that with $|g|_{\max}$. Accordingly, even if the spin vector temporarily settles into libration around Cassini state 2 with the second fastest frequency and later breaks out of it, it

may still encounter Cassini state 2 with $|g|_{\max}$ as the obliquity damps back down. Finally, we also find that whenever $|g|_{\max}/\alpha \lesssim 1$, the obliquity is always captured into Cassini state 1 with $|g| = |g|_{\max}$.

The results of these integrations thus confirm that the analytical simplification of using $|g|_{\max}$ as the dominant mode is appropriate. Cassini state 2 with $|g| = |g|_{\max}$ is a frequent occurrence whenever $|g|_{\max}/\alpha > 1$. However, these secular modes may not be readily distinguishable if the system parameters lead to resonance overlap. In this case, the planetary spin-vector would be susceptible to chaotic evolution (see Section 6.1). Further work is therefore required to better understand which initial state is most likely for arbitrary starting parameters.

4. OBSERVED USP PLANETS IN MULTI-TRANSITING SYSTEMS

While our theoretical analysis has shown that obliquity-driven tidal migration can apply to inner members of prototypical *Kepler* multi-planet systems, we can gain further insight by examining observed USP systems in the context of Cassini state theory. We use the sample of USPs in multi-transiting systems from Winn et al. (2018); these systems are depicted in their Figure 6. There are 29 systems in total: 23 from the *Kepler* prime mission, 4 from the *K2* mission, and 2 others.⁷ First we gather the orbital periods, radii, and stellar masses. For *Kepler* systems, we use the parameter tables from Fulton & Petigura (2018) when available. Otherwise, we use the *Kepler* Data Release 25 (Thompson et al. 2018). For *K2* systems, we use the tables from Hardegree-Ullman et al. (2020). Finally, for *K2* systems not in this catalog and for all other systems, we use the NASA Exoplanet Archive (NEA, Akeson et al. 2013).

In addition to periods, radii, and stellar masses, our calculation also requires planetary masses. Some but not all of the planets have mass constraints from radial velocities or transit timing variations. When available, we obtain these from the NEA. Otherwise, we use prediction tools to obtain mass estimates from the planetary radii. The USP masses are well-approximated using the Earth-like composition curve from Zeng et al. (2016). (Recall that we used the same relationship in Section 3.1 to obtain R_{p1} from M_{p1} .) Since the non-USP planets in the systems are not all rocky, we used the *Forecaster* code from Chen & Kipping (2017) to probabilistically estimate planetary masses from radii.

⁷ We note that one system, K2-106, was duplicated in Winn et al. (2018). In addition, we will leave off the 4.25 hr period KOI-1843.03 and WASP-47 e, as these are both outlier cases.

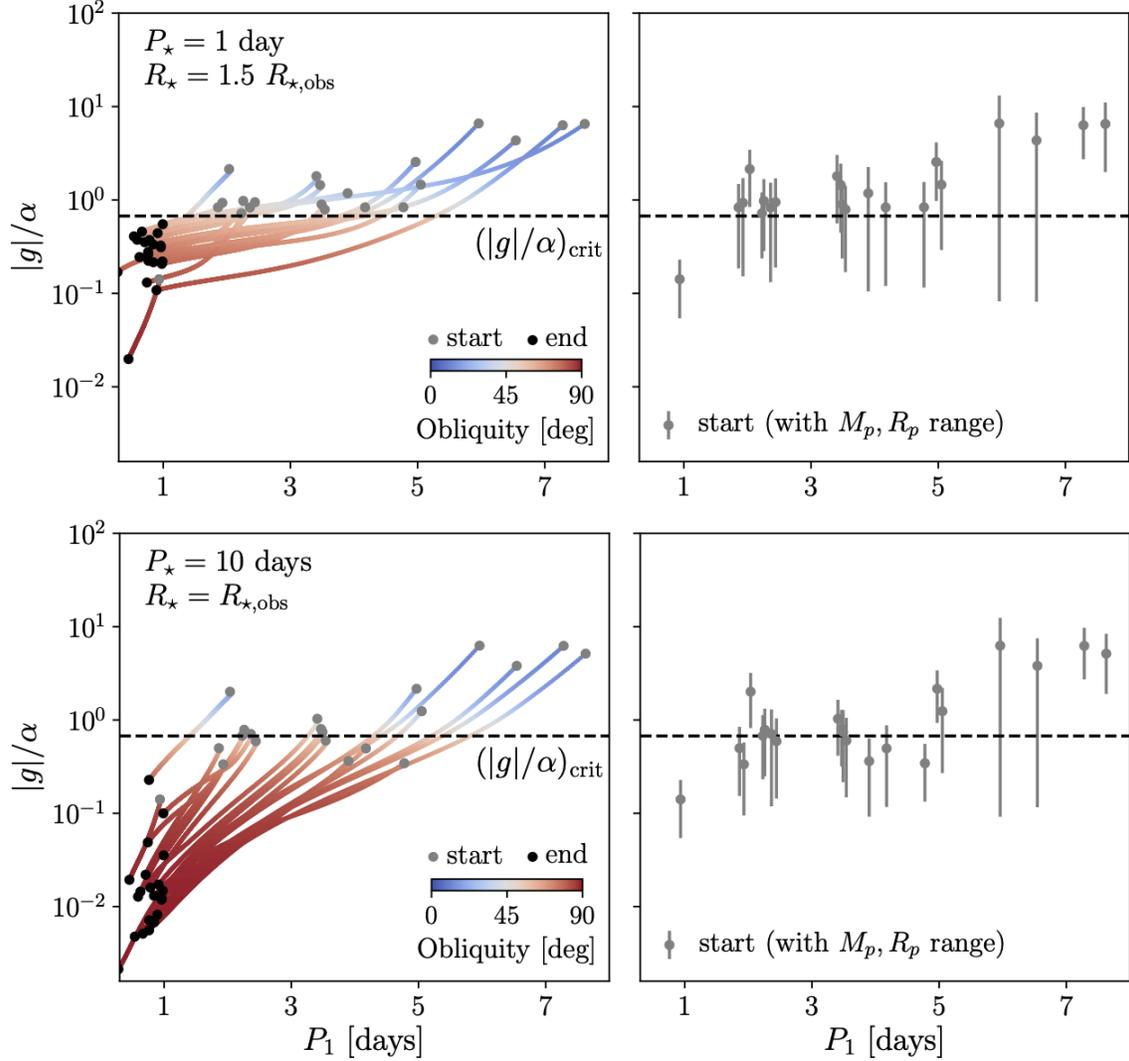


Figure 9. Cassini state theory in the context of the observed USPs in multi-transiting systems. We restrict the depicted sample to systems with $P_2 < 10$ days, leaving out five systems. Each subplot shows $|g|/\alpha$ vs. P_1 , with the top/bottom rows corresponding to stronger/weaker stellar quadrupoles. The left panels show the evolution of $|g|/\alpha$ across the full P_1 range, with the colorbar indicating the Cassini state 2 obliquity. The “start” ($P_{1,\text{start}} = P_2(P_2/P_1)_{\text{min}}^{-1}$) and “end” ($P_{1,\text{end}} = P_{1,\text{obs}}$) points are accentuated with gray and black dots. The right panels show just the the “start” points, where the errorbar represents the range obtained from varying the planetary masses and radii within 1σ of their median estimates. The starting $|g|/\alpha$ values are typically greater than $(|g|/\alpha)_{\text{crit}}$ (indicated by the horizontal dashed lines), while the smaller ending ratios are consistent with high obliquities, indicating that USPs would have already reached tidal breaking.

With all of the system parameters in hand, we can now examine the observed USPs in known multi-transiting systems in the context of our hypothesis. We begin by calculating $|g|/\alpha$ for observed USPs for both their present-day and theorized past orbits, assuming that they started with closer separations to their nearest companion planets. Following the approach in Section 3.2, we obtain the secular eigenfrequencies and take $|g| = |g|_{\text{max}}$. We do this for P_1 in the range $[P_{1,\text{obs}}, P_2(P_2/P_1)_{\text{min}}^{-1}]$, where $P_{1,\text{obs}}$ represents the present-day period of the USP and $(P_2/P_1)_{\text{min}}$ repre-

sents the minimum plausible initial period ratio between the proto-USP and its nearest neighbor. We take this parameter to be $(P_2/P_1)_{\text{min}} = 1.3$. The periods of the companion planets are held fixed at their present-day values. Next, we calculate the USP’s spin-axis precession constant α (equation 2) across the range in P_1 . As before, the α calculation uses $k_2 = 0.4$ and $C = 0.35$ as fiducial values; the result is not strongly sensitive to this choice. Finally, we calculate the ratio $|g|/\alpha$ across the P_1 range and obtain the Cassini state 2 obliquity according to equation 1, assuming $I = 10^\circ$ and $\omega = \omega_{\text{eq}}$.

Figure 9 shows the evolution of $|g|/\alpha$ vs. P_1 , with the obliquity indicated by the colorbar, for the set of observed USPs in multi-transiting systems. Since the stellar $J_{2\star}$ decreases over time and the migration time τ_{decay} is also unknown, we illustrate the evolution using two different cases for the stellar quadrupolar moment. The top row uses values corresponding to early on in the system lifetime ($\lesssim 10$ Myr), when the host star is rapidly rotating and inflated (Batygin & Adams 2013; Bouvier et al. 2014). We take $P_\star = 1$ day and $R_\star = 1.5 R_{\star,\text{obs}}$ to represent fiducial values, where $R_{\star,\text{obs}}$ is the present-day estimate. We note, however, that there is substantial uncertainty in these estimates; these values are simply to aid our order-of-magnitude calculations. In contrast, the bottom row corresponds to later times ($\gtrsim 100 - 500$ Myr), where we use $P_\star = 10$ days and the present-day radius estimate, $R_\star = R_{\star,\text{obs}}$.

Broadly speaking, the results for these observed systems are consistent with our theoretical framework. At early times, the starting $|g|/\alpha$ (when the USP is close to its nearest neighbor) is typically greater than $(|g|/\alpha)_{\text{crit}}$, leading to inevitable capture into Cassini state 2, as described in Section 2. Moreover, at later times, the ending or present-day $|g|/\alpha$ of the observed USPs is in the range such that the planets' rapid, obliquity-driven tidal decay would have already stalled. That is, the present-day values of Cassini state 2 are beyond the tidal breaking limit identified in Section 2.3, indicating that the USPs have already broken out of these states (assuming they were once in them), and the rapid orbital decay has ceased.

It is important to keep in mind that P_\star and R_\star evolve significantly during the first $\sim 10 - 100$ Myr of the star's lifetime (e.g. Bouvier et al. 2014), such that examining $|g|/\alpha$ using fixed values for these quantities is only relevant in providing bounds on the dynamical evolution. For instance, the ending obliquities in the strong quadrupole case are generally smaller than the tidal breaking limit of Cassini state 2. This is consistent with the picture that the USPs reached their final orbits when P_\star and R_\star were evolving sometime after ~ 10 Myr.

5. LIMITING FACTOR: ANGULAR MOMENTUM BUDGET

In the picture proposed thus far, we envision the inner planet to shrink its semi-major axis by a factor of ~ 2 (Figure 6). The obliquity tides driving this orbital decay act by way of energy dissipation within the planet, but without the loss of angular momentum (Fabrycky et al. 2007). For a circular orbit, the angular momentum normal to the plane depends only upon a , whereas secular interactions are unable to alter a . Thus, as the inner planet migrates, angular momentum conservation

requires that the orbits become more aligned.⁸ The end-state of perfect alignment places limits upon the extent of orbital decay.

We recapitulate the arguments discussed in Fabrycky et al. (2007), first considering orbital angular momenta alone and next including stellar spin angular momentum. The total angular momentum J of two planets on circular orbits is given by

$$\begin{aligned} J^2 &= |\mathbf{L}_1 + \mathbf{L}_2|^2 \\ &= L_1^2 + L_2^2 + 2L_1L_2 \cos I_{12}, \end{aligned} \quad (25)$$

where $L_j = M_{pj} \sqrt{GM_\star a_j}$ is the angular momentum normal to the orbital plane of planet j and I_{12} is the mutual inclination between the two planets. Suppose that planet 1 decays from $L_{1,i}$ to $L_{1,f}$, while L_2 remains unchanged. The minimum attainable value of $L_{1,f}$ is found by setting the final mutual inclination to zero while imposing that J^2 is unchanged

$$\frac{(L_{1,f})_{\text{min}}}{L_{1,i}} = \left[1 + \left(\frac{L_2}{L_{1,i}} \right)^2 + 2 \left(\frac{L_2}{L_{1,i}} \right) \cos I_{12} \right]^{\frac{1}{2}} - \frac{L_2}{L_{1,i}}. \quad (26)$$

For illustration, we assume that $L_2 \gg L_1$. In this case, in order for the inner planet to migrate inwards from $a_{1,i}$ to $a_{1,f}$, the mutual inclination of the planets must satisfy $\cos I_{12} \lesssim L_{1,f}/L_{1,i}$. That is, the inner planet can reduce its orbit by a factor of two only if the initial mutual inclination is at least 45° . This is a rather stringent constraint upon the initial mutual inclination. It is a consequence of the fact that the direction of the inner planet's angular momentum vector must change in order to account for its decreasing magnitude. Note that the opposite extreme, when $L_2 \ll L_1$, is even worse, with $a_{1,f}/a_{1,i} \rightarrow 1$, regardless of I_{12} .

Accordingly, in the case of two planets, angular momentum conservation demands large mutual inclinations if a USP is to result. However, the above picture has ignored the substantial angular momentum held within

⁸ Angular momentum is also conserved in the case of a single planet with no additional perturbers by a non-zero initial obliquity. In that case, the planetary spin angular momentum is transferred to the orbital angular momentum as the planetary obliquity decays. Given the smallness of the planetary spin angular momentum relative to the orbit, an isolated planet can only migrate by a small amount from obliquity tides.

the stellar rotation. The stellar spin angular momentum, scaled by that of the inner planet, is given by

$$\frac{I_* M_* R_*^2 \omega_*}{M_{p1} \sqrt{GM_* a_1}} \approx 30 \left(\frac{M_*}{M_\odot} \right)^{\frac{1}{2}} \left(\frac{R_*}{R_\odot} \right)^2 \left(\frac{P_*}{10 \text{ day}} \right)^{-1} \times \left(\frac{a_1}{0.1 \text{ AU}} \right)^{-\frac{1}{2}} \left(\frac{M_{p1}}{5 M_\oplus} \right)^{-1} \gg 1. \quad (27)$$

The star therefore possesses significantly more angular momentum than typical close-in super-Earths. Stellar hosts of USPS spin-down over time, modifying the ratio above by a factor of ~ 2 as the system evolves over 0.1–1 Gyr timescales (Bouvier et al. 2014). Even so, the star remains the dominant angular momentum source.

With the inclusion of the stellar angular momentum, we return to the problem of conserving full-system angular momentum. In this scenario, J comprises three individual angular momenta: L_1 and L_2 as before and the stellar spin angular momentum, L_* . Instead of following all three vectors, we sum the planetary orbital angular momenta into a single vector $\mathbf{L}_p \equiv \mathbf{L}_1 + \mathbf{L}_2$, which is easily generalized to N planets.

Thus, we repeat the calculation above, conserving the angular momentum supplied by L_p and L_* in an analogous manner to L_1 and L_2 . We assume that L_* does not change in the process (again, ignoring stellar spin-down). Conserving angular momentum during realignment yields the following constraint

$$\frac{L_{p,f}}{L_{p,i}} = \left[1 + \left(\frac{L_*}{L_{p,i}} \right)^2 + 2 \left(\frac{L_*}{L_{p,i}} \right) \cos I_{p*} \right]^{\frac{1}{2}} - \frac{L_*}{L_{p,i}}, \quad (28)$$

which is analogous to equation 26, with I_{p*} being the stellar obliquity. Importantly, the ratio $L_{p,f}/L_{p,i}$ no longer depends only upon the inner planet, but upon *all* of the planets. If we take the limit of large stellar angular momentum ($L_* \gg L_p$), we find that the minimum initial stellar obliquity in the two-planet case is given by

$$\cos I_{p*} < \frac{L_{p,f}}{L_{p,i}} = \frac{M_{p1} \sqrt{a_{1,f}} + M_{p2} \sqrt{a_2}}{M_{p1} \sqrt{a_{1,i}} + M_{p2} \sqrt{a_2}}. \quad (29)$$

This is less stringent than the required mutual inclination determined when only considering the planetary angular momenta. The addition of stellar angular momentum thus allows the inner planet to migrate further inwards for the same amount of inclination. However, the important inclination I_{p*} now refers to the stellar obliquity, not to the planet-planet mutual inclination.

We illustrate the critical stellar obliquity in Figure 10. Specifically, we choose three different mass ratios M_{p1}/M_{p2} and plot the initial stellar obliquity required

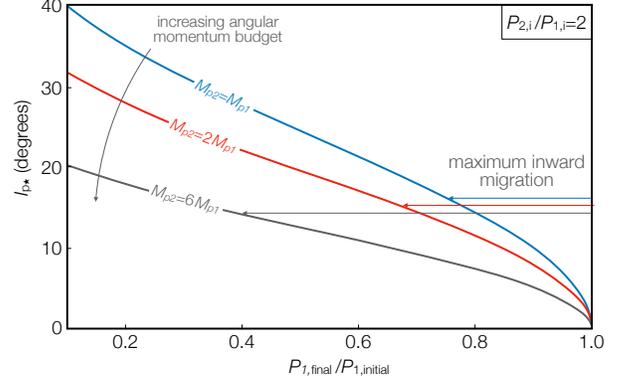


Figure 10. The stellar obliquity in a two-planet system required in order to conserve angular momentum as a function of the maximum inward extent of migration for the USP. Inward migration is indicated by the final period divided by the initial period, and three cases are considered: $M_{p2} = M_{p1}$, $M_{p2} = 2M_{p1}$ and $M_{p2} = 6M_{p1}$. In general, the greater the angular momentum of the outer planet, the smaller the required initial stellar obliquity for significant inward migration.

as a function of the ratio of the final to the initial period of the inner planet, $P_{1,f}/P_{1,i}$. With more massive exterior planets, a smaller inclination is required for a given degree of migration. In particular, if the exterior planet is twice the mass of the USP (red line), then a stellar obliquity of $\sim 20^\circ$ is required to reduce the period by a factor of two. An exterior planet of six times the USP’s mass only requires about 10° . Moreover, if multiple low-mass planets reside exterior to the USP, the inclination requirements are further relaxed. Note also that the two planets may retain misalignments with one another, even once their summed angular momenta align with the star. We return to this point later.

In the discussion of angular momentum, we have ignored the influence of an exterior giant planet (Zhu & Wu 2018; Bryan et al. 2019), which would provide an even greater angular momentum sink than the host star, and substantially relax the inclination constraints. A distant giant would also modulate the eigenfrequencies g to a degree comparable to, or less than, the host star’s quadrupolar potential (Spalding & Millholland 2020). Cumulatively, angular momentum constraints require small, but reasonable stellar obliquities of $\sim 20^\circ$, or less, in order for the inner planet to become a USP.

5.1. Example orbital evolution

To better understand the limitations imposed by angular momentum conservation, it is instructive to examine the inner planet’s inward migration, while adhering to the above framework. Angular momentum is conserved by way of tidal torques upon the planet being

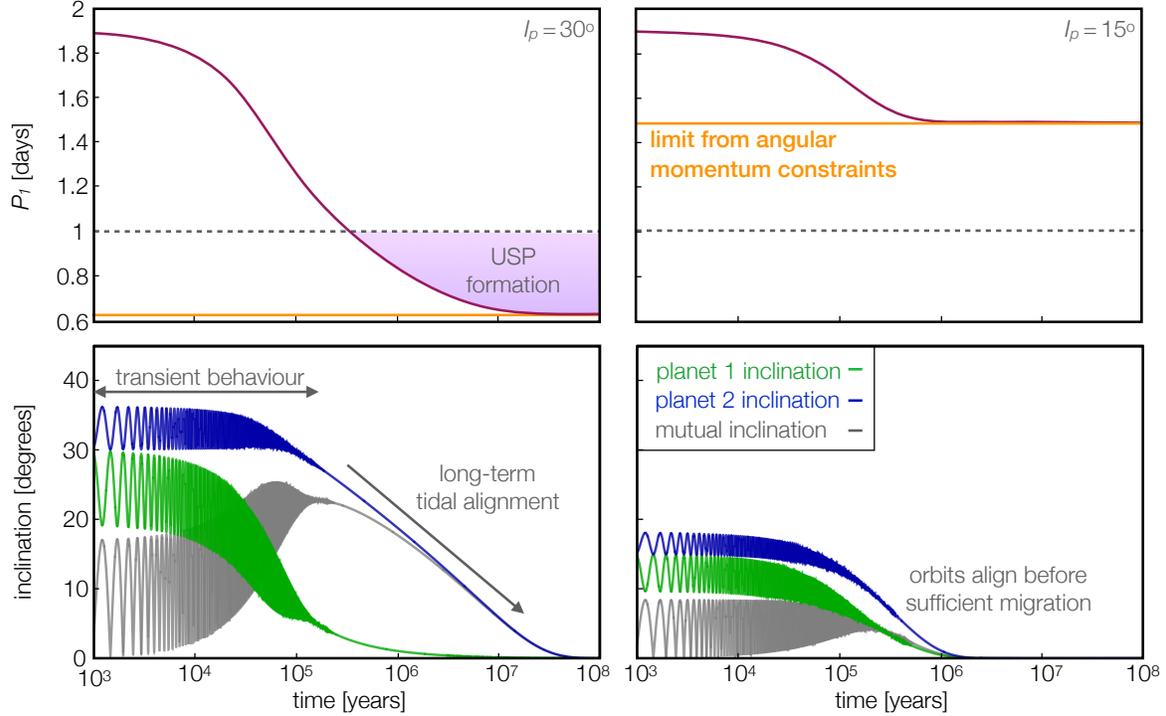


Figure 11. Secular simulations of two-planet systems incorporating angular momentum-conserving tidal evolution. Each planet possesses $M_{p1} = M_{p2} = 5 M_{\oplus}$, and they are initialized with $a_1 = 0.03$ AU and $a_2 = 0.05$ AU. Tides are prescribed via equation A2, such that the semi-major axis and inclination of the inner planet decay while conserving total angular momentum. On the left (right), both planets are initialized with inclinations of 30° (15°). We plot the inner planet’s period in the top panels (magenta line) along with the expected minimum period reachable if all of the angular momentum deficit is exhausted (orange line; equation 28). The lower panels track the inclinations of the outer (blue) and inner (green) planets. Their mutual inclination is given in gray. Only the larger inclination case generates a USP (shaded region in the upper left panel). The inclination evolution begins displaying transient, oscillatory behaviour that is rapidly damped, followed by a longer-timescale decay of the outer planet’s inclination. For the smaller inclinations on the right, the system is tidally aligned before the inner planet migrates enough to be classed as a USP.

transferred to the orbit. In order to account for these torques within a secular model, we present in Appendix A an extension of the secular model in Section 3.2 that incorporates angular momentum conservation into the inner planet’s orbital decay (see also Chyba et al. 1989). This is accomplished by way of a forced decay of the orbital inclination over a timescale τ_I while the semi-major axis decays.

In this section, we solve the inclination and semi-major axis evolution equations A1 & A4 subject to initial conditions A12 and $a_{1,i}$. We choose an inclination-damping timescale τ_I such that the inner planet becomes a USP (i.e. reaches $P_1 \lesssim 1$ day) within ~ 100 Myr. As discussed above, the true time taken to form a USP via obliquity tides can be longer. However, for the purposes of this simulation, the choice of τ_I is arbitrary provided that it exceeds the timescale of the secular oscillations.

As illustrated in Figure 2, the tidal migration rate increases as the semi-major axis decays, leading to a runaway migration. Accordingly, we modulate the timescale of inclination-damping by a factor of

$(a_1/a_{1,i})^5$, prescribing $\tau_I = 0.1$ Myr $(a_1/a_{1,i})^5$. We carry out two secular integrations, each lasting 100 Myr for a star with $M_\star = M_\odot$, $R_\star = R_\odot$, and $J_{2\star} = 10^{-4}$. Each planet is given the same mass of $M_{p1} = M_{p2} = 5 M_{\oplus}$, and they begin at semi-major axes $a_{1,i} = 0.03$ AU and $a_{2,i} = 0.05$ AU. From angular momentum conservation (see equation 29), the minimum required tilt between the orbital and stellar angular momenta is $I_{p\star} \gtrsim 24^\circ$. Therefore, we illustrate the importance of the angular momentum constraint by choosing one case to begin above the critical misalignment, at $I_{p\star} = 30^\circ$, and the second case to possess insufficient inclination, with $I_{p\star} = 15^\circ$. These tilts predict, respectively, innermost achievable periods of $P_{1,f} = 0.63$ days and $P_{1,f} = 1.5$ days.

The results of our secular integrations are displayed in Figure 11. In the top panel, we show the evolution of the inner planet’s orbital period during tidal evolution. The horizontal line indicates the minimum period achievable due to angular momentum constraints (equation 28). The bottom panels track the inner (green) and

outer (blue) planetary orbital inclinations, with their mutual inclinations shown in gray. Left panels correspond to the greater initial stellar obliquity of $I_{p^*} = 30^\circ$ and the right panels show $I_{p^*} = 15^\circ$.

As expected from the discussion above, only when the initial stellar obliquity is sufficiently large is the inner planet able to migrate far enough inwards to become a USP, with $P_1 < 1$ day (left). From the bottom left panel, we see that the evolution is characterized by transient, oscillatory behaviour for $t \lesssim 0.3$ Myr, or a few inclination decay timescales. During this transient period, the system’s evolution is governed by a mix of two eigenmodes. At this stage, the inner planet’s inclination decays faster than the outer planet’s and the mutual planet-planet inclination grows.

Physically, the early growth in mutual inclinations arises from the inner planet becoming more dominated by the stellar quadrupole during its inward migration (Li et al. 2020; Becker et al. 2020). Its orbit reorients to the stellar equator, while the outer planet remains inclined. Thus, if the inner planet becomes a USP at this stage, the two planets will exhibit a large mutual inclination, as observed (Dai et al. 2018). A USP formed in this way is predicted to exhibit a low misalignment with respect to the stellar spin-axis, lower than its exterior companion. We return to this prediction in Section 6.3.

After the initial transient evolution, the system collapses onto a single eigenmode (Zhang et al. 2013; Pu & Lai 2019), as the outer planet’s inclination begins to undergo substantial decay. The inner planet’s period falls well below $P_1 = 1$ day while the mutual inclination between the planets remains high. In this simple example, tidal migration continues until $P_1 = 0.6$ days, aligning the orbits, but as discussed above the planet typically breaks out of the Cassini state before reaching the ultimate tidal end-state (see Figures 3 and 6).

When insufficient orbital inclination exists (right panel of Figure 11), the orbits tidally realign before the inner planet migrates below $P_1 = 1$ day. Once this state is reached, the planetary obliquity falls to zero, and tidal migration stalls. Accordingly, angular momentum places a strong constraint upon USP formation via obliquity tides. However, here we considered constraints due to one exterior planet at 0.05 AU. Angular momentum constraints become significantly less restrictive as the outer planet’s angular momentum increases (Figure 10) or if the number of exterior planets increases. Moreover, if some fraction of the orbital decay occurs through eccentricity tides (Petrovich et al. 2019; Pu & Lai 2019), this will also weaken the constraint, since in that case orbital circularization would contribute to angular momentum conservation.

6. DISCUSSION

In this work, we have studied the production of USP planets via a new theoretical mechanism called *obliquity-driven tidal migration*. We have shown that the mechanism can operate upon the innermost planets of prototypical *Kepler* multi-planet systems, turning them into USPs via runaway orbital decay triggered by a forced Cassini state obliquity. In order to present a coherent picture, however, our analysis utilized simplifying assumptions that should be expanded upon with future study. Our idealized scenario has not tackled spin dynamical chaos and all aspects of the system’s early evolution. We will briefly discuss these areas in Sections 6.1 and 6.2 below. Moreover, dissipation from obliquity tides can occur simultaneously with eccentricity-driven tidal dissipation. While both sources may play an important role in USP production, our study has isolated the effects of obliquity tides. The prospects of comparing these mechanisms may improve with further observations; we offer some predictions in Section 6.3.

6.1. Obliquity chaos

The solution for a multiple-planet system’s inclination/node evolution generally involves a set of frequencies $\{g_i\}$ and amplitudes $\{I_{ji}\}$, such that each planet’s orbital evolution can be approximated by a superposition of these modes. As discussed several times throughout this work, a planet’s Cassini state may be established with any one of these frequency modes, typically that which is closest to the planet’s spin-axis precession constant α . However, the process of identifying the dominant frequency mode is complicated (e.g. Peale 1974), and we have not addressed it in this work.

Moreover, when α is close to several orbital eigenfrequencies, or combinations of these frequencies, obliquity chaos may result from secular spin-orbit resonance overlap (Saillenfest et al. 2019). All of the terrestrial planets in the Solar System have wide ranges of possible spin states in which their obliquities undergo large-amplitude chaotic variations (Laskar & Robutel 1993). Although Mars is the only planet that is currently undergoing strong ($\sim 60^\circ$ amplitude) chaotic variations (Ward 1973; Touma & Wisdom 1993), the obliquities of the other terrestrial planets were likely chaotic in the past as well. The obliquities of Mercury and Venus have been stabilized by tides (e.g. Peale 1974; Correia et al. 2003), whereas Earth’s obliquity would undergo chaotic variations if not for the Moon’s stabilizing influence (Neron de Surgy & Laskar 1997; Li & Batygin 2014).

More work must be done to understand the prevalence of chaos in obliquity dynamics of short-period exoplanets, as well as the stability of Cassini states when mul-

multiple close frequency modes are present. Such dynamics could affect our proposed USP production mechanism. For instance, chaotic dynamics could prematurely knock planets out of their high-obliquity Cassini states before the planets have fully migrated. Chaos is not necessarily destructive for the mechanism though, since high-amplitude obliquity variations – such as those experienced by Mars – would still lead to large-scale, obliquity-driven orbital decay. Future studies of both chaos and tides within short-period planets will help inform these potential scenarios.

6.2. *Early system evolution*

If USP production happens early ($\lesssim 1$ Gyr), as we have postulated, multiple system parameters may be changing simultaneously during the orbital migration process. The resulting evolution is more complex than we have depicted. For instance, the star’s initially rapid rotation starts slowing early on. The large initial $J_{2\star}$ aids the inward migration, since it yields faster g frequencies, such that the orbital decay can go further before Cassini state 2 breaks (Figure 9). In this work we did not parameterize stellar spin down, but instead considered extremes.

In addition, if the planet is born with a primordial H/He envelope, it will undergo early mass loss through thermal mechanisms (e.g. Owen & Wu 2017; Ginzburg et al. 2018). This mass loss would only be a few-% effect in M_{p1} (thus not affecting the g or α frequencies much), but the associated change in R_{p1} could be a factor of two or more. For fixed a_1 , a decrease in R_{p1} would shrink α and the resulting Cassini state 2 obliquity. A shrinking R_{p1} during migration could make the orbital decay go further, since it would delay the transition from Cassini state 2 to state 1. At the same time, however, the mass loss could change Q and k_2 unpredictably, as could the strong interior heating (which might lead to a partially molten planet). These effects would be interesting to expand upon in a future exploration.

6.3. *Observational comparisons & predictions*

Both obliquity tides and eccentricity tides are important components of the overall tidal dissipation rate (e.g. Leconte et al. 2010). There is no reason why they can’t operate simultaneously within the same system or with one dominating over the other in specific systems. However, in terms of distinguishing the obliquity tides mechanism of USP production from the corresponding eccentricity-based mechanisms (e.g. Petrovich et al. 2019; Pu & Lai 2019), we can highlight several observational predictions of our hypothesis.

First, the obliquity tides mechanism predicts that USPs should frequently have planetary companions with

$P < 10$ days, whether or not they are co-transiting. This can be relaxed when the companions are more massive, so the condition is better stated as: if the USPs initially started with typical separations from their nearest neighbors, they should have had $|g|/\alpha \gtrsim 1$. Our theory predicts no clear trends with present-day eccentricities, whereas the eccentricity-based mechanisms may expect remnant eccentricity enhancements for the companion planets to USPs. This would be interesting to check with observational constraints of eccentricities with radial velocities, transit timing variations (e.g. Hadden & Lithwick 2017), or stability analyses (Tamayo et al. 2020).

Whereas our theory does not require large eccentricities, we do require non-zero inclinations. More specifically, in order for the inner planet to migrate inwards while conserving angular momentum, it must transfer some of its angular momentum to other planets or the star. Typically, the star constitutes a sufficiently large sink of angular momentum when its stellar obliquity exceeds $\sim 20^\circ$ in the two-planet case. However, the presence of additional exterior small planets relaxes this constraint, as would the inclusion of a massive distant planet. As the USP migrates inwards, it aligns with the stellar spin-axis, and it does so faster than its exterior planets. Consequently, we suggest that USPs will tend to be misaligned with their exterior planetary companions, but aligned with the stellar spin axis. The former of these features is observed (Dai et al. 2018). The latter could be tested through stellar obliquity measurements, with the larger, misaligned USP companions being more promising observational targets.

An important aspect of our theory is that USP migration is stalled when the planet breaks out of Cassini state 2 at high obliquity. Given that migration happens rapidly relative to the total system lifetime, we predict that the majority of currently-observed USPs are not undergoing significant orbital decay. This is unlike the prediction for a current high planetary obliquity of hot Jupiter WASP-12 b (Millholland & Laughlin 2018), which was hypothesized to perhaps be experiencing ongoing tidal decay from obliquity tides. An additional consequence of tidal breaking is that this mechanism preferentially produces USPs closer to $P \sim 1$ day, as opposed to even shorter periods. Observationally, Sanchis-Ojeda et al. (2014) find that the USP occurrence rate peaks at 1 day and decreases with the orbital period, in agreement with our model.

As a final observational connection, we recall that the obliquity tides framework predicts that USPs should be more common around smaller mass stars (Section 3.3). This is consistent with the empirical trend among USP stellar hosts (Sanchis-Ojeda et al. 2014).

7. CONCLUSION

The ultra-short period planets reside in some of the most extreme environments of any known exoplanets. They are unlikely to have formed in their current orbits, but observations have provided a number of clues as to their true origins. Namely, USPs are often found as the innermost members of otherwise typical short-period, tightly-packed, multiple-planet systems. However, USPs have anomalously large period ratios with respect to their nearest neighbors. Accordingly, a likely scenario is that USPs formed with typical separations at the inner edge of such systems, before becoming separated off and moving inwards. Such a process could happen readily through orbital decay due to star-planet tidal interactions.

In this work, we introduce *obliquity-driven tidal migration* as a robust mechanism for producing this orbital decay. The crucial idea is that, when planetary orbits are mutually-inclined, the equilibrium values of the obliquities are non-zero, often significantly so. The framework of our theory may be summarized as three key steps (Section 2). First, tidal dissipation quickly forces the planetary spin vectors to assume their equilibrium configurations, which are called Cassini states. Specifically, when the planet is locked in Cassini state 2, the obliquity can be significantly enhanced. Second, the ensuing inward tidal migration forces an even larger obliquity, resulting in a runaway orbital decay process. Third and finally, the runaway is halted when the high obliquity state is tidally destabilized, and the obliquity inevitably damps down to a lower state. The orbital migration thus stalls, leaving USPs at their present-day close-in orbits.

We presented a secular analysis of close-in, multi-planet systems and outlined the region of parameter space in which the innermost planet is most susceptible to becoming a USP. The mechanism occurs most readily when the proto-USP’s initial semi-major axis is $a_{1,i} \lesssim 0.04 - 0.05$ AU. We showed that USP production is more efficient around smaller mass stars (Section 3.3), in the same direction as the observational trend for smaller stars to more frequently host USPs. Our primary analysis was focused on multi-planet systems with similar masses, but this mechanism can apply to a range of configurations, particularly systems where the exterior planets are more massive than the proto-USPs. Such systems make the theory somewhat more flexible (Section 3.3.1) and less confined by the restraints of system angular momentum preservation (Section 5).

The observed USPs in multi-transiting systems present consistencies with our theoretical framework (Section 4). By tracking the orbits of these USPs back

to smaller initial separations with their nearest neighbors, we find that many would have been forced to enter Cassini state 2, the high obliquity state that can lead to runaway orbital decay. There are, however, some subtle uncertainties on this conclusion based on the range of timescales for stellar spin-down.

Further observational studies of USP systems can help investigate the efficacy of this mechanism. USPs should be found with close companions with $P \lesssim 10$ days, which would not be expected to exhibit any strong trends with eccentricities. In contrast, we predict that the USP is modestly inclined with its next nearest neighbor, but its orbit should reside closer to the stellar equatorial plane. Moreover, additional theoretical analyses, particularly a better understanding of the prevalence of chaos in the obliquity dynamics of short-period planets, will also help constrain or even falsify our hypothesis.

Broadly speaking, obliquities are fundamental properties of planetary bodies, driving the seasons and the tides alike. After centuries of studying the obliquities of planets and satellites within our Solar system, perhaps the ultra-short period planets are providing a signal to the surprising role of obliquities in sculpting the architectures of exoplanetary systems.

8. ACKNOWLEDGEMENTS

We thank Josh Winn and Cristobal Petrovich for helpful comments on a draft of the manuscript, and Greg Laughlin, Daniel Jontof-Hutter, Fei Dai, and Yubo Su for inspiring questions that improved this work. We also thank the anonymous referee for their careful review. S.M. was supported by NASA through the NASA Hubble Fellowship grant #HST-HF2-51465 awarded by the Space Telescope Science Institute, which is operated by the Association of Universities for Research in Astronomy, Inc., for NASA, under contract NAS5-26555. S.M. was also supported by the NSF Graduate Research Fellowship Program under Grant DGE-1122492. C.S. thanks the 51 Pegasi b Heising-Simons Foundation grant for their generous support. This research has made use of the NASA Exoplanet Archive, which is operated by the California Institute of Technology, under contract with the National Aeronautics and Space Administration under the Exoplanet Exploration Program.

APPENDIX

A. SECULAR MODEL WITH TIDES

In the secular calculations of Sections 3.2 and 3.3, we assumed that a single secular mode g forces a non-zero obliquity in Cassini state 2, driving tidal dissipation. Therein, the forced obliquity depends upon the orbital inclination. However, real planetary systems are permeated with multiple secular modes, $\{g_i\}$, with a corresponding set of amplitudes, $\{I_{ji}\}$. Only one of these modes can force a Cassini state at any given time. However, the angular momentum constraints outlined in Section 5 ensure that the orbital inclinations, together with the mode amplitudes, cannot remain fixed with time (Pu & Lai 2019).

Here, we extend our secular formalism to allow for tidal evolution of the secular modes. Throughout, we assume the small angle regime (Laplace-Lagrange theory, Murray & Dermott 1999) to hold. Under this approximation, the evolution of the complex inclination vector $\xi_j \equiv I_j \exp(i\Omega_j)$ is given by the following ODE (Murray & Dermott 1999; Pu & Lai 2019)

$$\frac{d\xi}{dt} = i\mathbf{M}(t)\xi + i\nu_\star\beta_\star, \quad (\text{A1})$$

where β_\star is the stellar obliquity (tilted along the real axis) and \mathbf{M} is a matrix whose elements are derived below. We will assume that the stellar spin axis is fixed at $\beta_\star = 0$, which is appropriate when $L_\star \gg L_p$.

As a result of obliquity tides, the matrix \mathbf{M} possesses both non-dissipative (real) and dissipative (imaginary) parts. The non-dissipative part is equivalent to matrix \mathbf{B} defined in equations 18, and arises from purely conservative gravitational interactions between the planets and stellar quadrupole.

Obliquity tides act to reduce the inner planet's semi-major axis by way of energy dissipation while angular momentum is conserved. For the present calculation, we do not self-consistently model the evolution of the spin-axis. To do so is complicated by that fact that the equilibrium obliquity of the Cassini state depends upon g , which is itself evolving throughout the migration. Instead, we mathematically enforce angular momentum conservation as a_1 decreases (Chyba et al. 1989). Specifically, the angular momentum in the z -direction of the inner planet is given by $L_{1,z} = M_{p1}\sqrt{GM_\star a_1} \cos I_1$. Tides will cause a_1 to shrink, with the orbit tilting in order to preserve the total angular momentum. By solving $\dot{L}_z = 0$ we find that

$$\frac{\dot{a}_1}{a_1} = 2\dot{I}_1 \tan I_1 \approx 2I_1^2 \left[\frac{\dot{I}_1}{I_1} \right], \quad (\text{A2})$$

where the second equality arises via the small angle approximation.

The relationship above allows either \dot{I} or \dot{a} to be specified in the problem. In contrast, the full problem requires each to be derived separately from the stellar obliquity, which is solved self-consistently (Fabrycky et al. 2007). We specify the inclination evolution to follow

$$\frac{\dot{I}_1}{I_1} = -\frac{1}{\tau_I}, \quad (\text{A3})$$

such that a_1 evolves according to

$$\frac{\dot{a}_1}{a_1} = 2\frac{\xi_1 \xi_1^*}{\tau_I}. \quad (\text{A4})$$

With this specification, the elements of the matrix \mathbf{M} are given by

$$M_{jj} = -\nu_j - \sum_{\substack{k=1 \\ k \neq j}}^N B_{jk} + i\frac{1}{\tau_I}$$

$$M_{jk} = B_{jk}. \quad (\text{A5})$$

The frequencies B_{jk} are the same as those in equation 18, and ν_j is defined as

$$\nu_j \equiv \frac{3}{2} n_j J_{2\star} \left(\frac{R_\star}{a_j} \right)^2. \quad (\text{A6})$$

The above equations constitute simultaneous ODEs for the time evolution of ξ and a_1 and require three initial conditions. As discussed in Section 5, the maximum inward migration is determined by the misalignment between the planetary and stellar angular momenta. In the small angle regime, most of the angular momentum lies along the z -axis, which is given by

$$L_z \equiv L_p \cos I_{p\star} \approx (L_1 \cos I_1 + L_2 \cos I_2). \quad (\text{A7})$$

Using equation 25 and solving for the mutual inclination, we obtain, to lowest order in inclinations,

$$I_{p\star} \approx \frac{L_1 I_1 + L_2 I_2}{L_1 + L_2}, \quad (\text{A8})$$

assuming both orbits have the same Ω initially.

For the sake of simplicity, we assume that initially $I_1 = I_2$. However, the solution may be considered as a sum of two eigenmodes, with frequencies given by

$$2g_\pm = M_{11} + M_{22} \pm \sqrt{4M_{12}M_{21} + (M_{11} - M_{22})^2}. \quad (\text{A9})$$

The above form is cumbersome, but physical insight may be gained by considering the limit where $L_1 \ll L_2$ and $\nu_2 \ll \nu_1$. In this regime, the imaginary part of g_\pm take the approximate forms

$$\lambda_1 \approx \frac{1}{\tau_I} \quad \lambda_2 \approx \frac{1}{\tau_I} \frac{B_{12}^2}{(B_{12} + \nu_1)^2} \frac{L_1}{L_2} \ll \frac{1}{\tau_I}. \quad (\text{A10})$$

Accordingly, the first mode damps much faster than the second (Zhang et al. 2013). Under the same degree of approximation as above, the eigenvectors take the approximate form

$$\mathbf{v}_1 = \begin{pmatrix} -\frac{B_{12} + \nu_1}{B_{21}} \\ 1 \end{pmatrix} \quad \mathbf{v}_2 = \begin{pmatrix} \frac{B_{12}}{B_{12} + \nu_1} \\ 1 \end{pmatrix}. \quad (\text{A11})$$

Suppose that mode 1 damps rapidly, leaving the system dominated by mode 2, i.e., $\xi \approx A \mathbf{v}_2 \exp(ig_2 t)$ such that the amplitude of $I_1 \approx I_2 (B_{12}/B_{12} + \nu_1)$. This state is equivalent to planet 2 dominating the angular momentum budget, with the inner planet lying upon the Laplace Plane between the outer planet's secular potential and the stellar quadrupole (Tremaine et al. 2009).

Given the two-timescale nature of orbital evolution, we begin the system close to eigenstate 2 in order to capture the longer-timescale evolution. Therefore, as initial conditions, we choose

$$\begin{aligned} \xi_{1,i} &= I_{2,i} \left(\frac{B_{12}}{B_{12} + \nu_1} \right) \Big|_0 \\ \xi_{2,i} &= I_{2,i}. \end{aligned} \quad (\text{A12})$$

Of course, the approximations used above to derive the damping rates are not strictly applicable here, but the qualitative conclusion remains unchanged; one mode damps much faster than the other as the inner planet finds a quasi-steady inclination intermediate between that of the outer planet and the stellar spin axis. From there, the system relaxes more slowly to the eventual star-aligned case. In reality, however, the system likely will not reach the well-aligned end-case, as the planetary obliquity breaks out of the Cassini state before this.

REFERENCES

- Akeson, R. L., Chen, X., Ciardi, D., et al. 2013, *PASP*, 125, 989, doi: [10.1086/672273](https://doi.org/10.1086/672273)
- Bailey, N., & Fabrycky, D. 2020, *AJ*, 159, 217, doi: [10.3847/1538-3881/ab83f0](https://doi.org/10.3847/1538-3881/ab83f0)

- Batalha, N. M., Borucki, W. J., Bryson, S. T., et al. 2011, *ApJ*, 729, 27, doi: [10.1088/0004-637X/729/1/27](https://doi.org/10.1088/0004-637X/729/1/27)
- Batygin, K., & Adams, F. C. 2013, *ApJ*, 778, 169, doi: [10.1088/0004-637X/778/2/169](https://doi.org/10.1088/0004-637X/778/2/169)
- Becker, J., Batygin, K., Fabrycky, D. C., et al. 2020, arXiv preprint arXiv:2009.10745
- Bouvier, J., Matt, S. P., Mohanty, S., et al. 2014, in *Protostars and Planets VI*, ed. H. Beuther, R. S. Klessen, C. P. Dullemond, & T. Henning, 433
- Bryan, M. L., Knutson, H. A., Lee, E. J., et al. 2019, *The Astronomical Journal*, 157, 52
- Chen, J., & Kipping, D. 2017, *ApJ*, 834, 17, doi: [10.3847/1538-4357/834/1/17](https://doi.org/10.3847/1538-4357/834/1/17)
- Chyba, C. F., Jankowski, D., & Nicholson, P. 1989, *Astronomy and Astrophysics*, 219, L23
- Colombo, G. 1966, *AJ*, 71, 891, doi: [10.1086/109983](https://doi.org/10.1086/109983)
- Correia, A. C. M. 2015, *A&A*, 582, A69, doi: [10.1051/0004-6361/201525939](https://doi.org/10.1051/0004-6361/201525939)
- Correia, A. C. M., Boué, G., Laskar, J., & Rodríguez, A. 2014, *A&A*, 571, A50, doi: [10.1051/0004-6361/201424211](https://doi.org/10.1051/0004-6361/201424211)
- Correia, A. C. M., Laskar, J., & de Surgy, O. N. 2003, *Icarus*, 163, 1, doi: [10.1016/S0019-1035\(03\)00042-3](https://doi.org/10.1016/S0019-1035(03)00042-3)
- Dai, F., Masuda, K., & Winn, J. N. 2018, *ApJL*, 864, L38, doi: [10.3847/2041-8213/aadd4f](https://doi.org/10.3847/2041-8213/aadd4f)
- Dai, F., Masuda, K., Winn, J. N., & Zeng, L. 2019, *ApJ*, 883, 79, doi: [10.3847/1538-4357/ab3a3b](https://doi.org/10.3847/1538-4357/ab3a3b)
- Darwin, G. H. 1880, *Philosophical Transactions of the Royal Society of London Series I*, 171, 713
- Dawson, R. I., & Fabrycky, D. C. 2010, *ApJ*, 722, 937, doi: [10.1088/0004-637X/722/1/937](https://doi.org/10.1088/0004-637X/722/1/937)
- Efroimsky, M., & Williams, J. G. 2009, *Celestial Mechanics and Dynamical Astronomy*, 104, 257, doi: [10.1007/s10569-009-9204-7](https://doi.org/10.1007/s10569-009-9204-7)
- Eggleton, P. P., Kiseleva, L. G., & Hut, P. 1998, *ApJ*, 499, 853, doi: [10.1086/305670](https://doi.org/10.1086/305670)
- Eggleton, P. P., & Kiseleva-Eggleton, L. 2001, *ApJ*, 562, 1012, doi: [10.1086/323843](https://doi.org/10.1086/323843)
- Fabrycky, D. C., Johnson, E. T., & Goodman, J. 2007, *ApJ*, 665, 754, doi: [10.1086/519075](https://doi.org/10.1086/519075)
- Fabrycky, D. C., Lissauer, J. J., Ragozzine, D., et al. 2014, *ApJ*, 790, 146, doi: [10.1088/0004-637X/790/2/146](https://doi.org/10.1088/0004-637X/790/2/146)
- Ferraz-Mello, S. 2013, *Celestial Mechanics and Dynamical Astronomy*, 116, 109, doi: [10.1007/s10569-013-9482-y](https://doi.org/10.1007/s10569-013-9482-y)
- Fulton, B. J., & Petigura, E. A. 2018, *AJ*, 156, 264, doi: [10.3847/1538-3881/aae828](https://doi.org/10.3847/1538-3881/aae828)
- Fulton, B. J., Petigura, E. A., Howard, A. W., et al. 2017, *AJ*, 154, 109, doi: [10.3847/1538-3881/aa80eb](https://doi.org/10.3847/1538-3881/aa80eb)
- Ginzburg, S., Schlichting, H. E., & Sari, R. 2018, *MNRAS*, 476, 759, doi: [10.1093/mnras/sty290](https://doi.org/10.1093/mnras/sty290)
- Goldreich, P., & Soter, S. 1966, *Icarus*, 5, 375, doi: [10.1016/0019-1035\(66\)90051-0](https://doi.org/10.1016/0019-1035(66)90051-0)
- Hadden, S., & Lithwick, Y. 2017, *AJ*, 154, 5, doi: [10.3847/1538-3881/aa71ef](https://doi.org/10.3847/1538-3881/aa71ef)
- Hamer, J. H., & Schlaufman, K. C. 2020, arXiv e-prints, arXiv:2007.10944. <https://arxiv.org/abs/2007.10944>
- Hamilton, D. P., & Ward, W. R. 2004, *AJ*, 128, 2510, doi: [10.1086/424534](https://doi.org/10.1086/424534)
- Hansen, B. M. S. 2010, *ApJ*, 723, 285, doi: [10.1088/0004-637X/723/1/285](https://doi.org/10.1088/0004-637X/723/1/285)
- Hardegree-Ullman, K. K., Zink, J. K., Christiansen, J. L., et al. 2020, *ApJS*, 247, 28, doi: [10.3847/1538-4365/ab7230](https://doi.org/10.3847/1538-4365/ab7230)
- Hut, P. 1981, *A&A*, 99, 126
- Jackson, B., Jensen, E., Peacock, S., Arras, P., & Penev, K. 2016, *Celestial Mechanics and Dynamical Astronomy*, 126, 227, doi: [10.1007/s10569-016-9704-1](https://doi.org/10.1007/s10569-016-9704-1)
- Jackson, B., Stark, C. C., Adams, E. R., Chambers, J., & Deming, D. 2013, *ApJ*, 779, 165, doi: [10.1088/0004-637X/779/2/165](https://doi.org/10.1088/0004-637X/779/2/165)
- Kellermann, C., Becker, A., & Redmer, R. 2018, *A&A*, 615, A39, doi: [10.1051/0004-6361/201731775](https://doi.org/10.1051/0004-6361/201731775)
- Königl, A., Giacalone, S., & Matsakos, T. 2017, *ApJL*, 846, L13, doi: [10.3847/2041-8213/aa861f](https://doi.org/10.3847/2041-8213/aa861f)
- Kramm, U., Nettelmann, N., Redmer, R., & Stevenson, D. J. 2011, *A&A*, 528, A18, doi: [10.1051/0004-6361/201015803](https://doi.org/10.1051/0004-6361/201015803)
- Lainey, V. 2016, *Celestial Mechanics and Dynamical Astronomy*, 126, 145, doi: [10.1007/s10569-016-9695-y](https://doi.org/10.1007/s10569-016-9695-y)
- Laskar, J., & Robutel, P. 1993, *Nature*, 361, 608, doi: [10.1038/361608a0](https://doi.org/10.1038/361608a0)
- Leconte, J., Chabrier, G., Baraffe, I., & Levrard, B. 2010, *A&A*, 516, A64, doi: [10.1051/0004-6361/201014337](https://doi.org/10.1051/0004-6361/201014337)
- Lee, E. J., & Chiang, E. 2017, *ApJ*, 842, 40, doi: [10.3847/1538-4357/aa6fb3](https://doi.org/10.3847/1538-4357/aa6fb3)
- Léger, A., Rouan, D., Schneider, J., et al. 2009, *A&A*, 506, 287, doi: [10.1051/0004-6361/200911933](https://doi.org/10.1051/0004-6361/200911933)
- Levrard, B., Correia, A. C. M., Chabrier, G., et al. 2007, *A&A*, 462, L5, doi: [10.1051/0004-6361:20066487](https://doi.org/10.1051/0004-6361:20066487)
- Li, G., & Batygin, K. 2014, *ApJ*, 790, 69, doi: [10.1088/0004-637X/790/1/69](https://doi.org/10.1088/0004-637X/790/1/69)
- Li, G., Dai, F., & Becker, J. 2020, *ApJL*, 890, L31, doi: [10.3847/2041-8213/ab72f4](https://doi.org/10.3847/2041-8213/ab72f4)
- Lopez, E. D. 2017, *MNRAS*, 472, 245, doi: [10.1093/mnras/stx1558](https://doi.org/10.1093/mnras/stx1558)
- Lundkvist, M. S., Kjeldsen, H., Albrecht, S., et al. 2016, *Nature Communications*, 7, 11201, doi: [10.1038/ncomms11201](https://doi.org/10.1038/ncomms11201)
- MacDonald, M. G., Ragozzine, D., Fabrycky, D. C., et al. 2016, *AJ*, 152, 105, doi: [10.3847/0004-6256/152/4/105](https://doi.org/10.3847/0004-6256/152/4/105)

- Mignard, F. 1979, *Moon and Planets*, 20, 301, doi: [10.1007/BF00907581](https://doi.org/10.1007/BF00907581)
- Millholland, S. 2019, *ApJ*, 886, 72, doi: [10.3847/1538-4357/ab4c3f](https://doi.org/10.3847/1538-4357/ab4c3f)
- Millholland, S., & Batygin, K. 2019, *ApJ*, 876, 119, doi: [10.3847/1538-4357/ab19be](https://doi.org/10.3847/1538-4357/ab19be)
- Millholland, S., & Laughlin, G. 2018, *ApJL*, 869, L15, doi: [10.3847/2041-8213/aaedb1](https://doi.org/10.3847/2041-8213/aaedb1)
- . 2019, *Nature Astronomy*, 3, 424, doi: [10.1038/s41550-019-0701-7](https://doi.org/10.1038/s41550-019-0701-7)
- Millholland, S., Petigura, E., & Batygin, K. 2020, *ApJ*, 897, 7, doi: [10.3847/1538-4357/ab959c](https://doi.org/10.3847/1538-4357/ab959c)
- Millholland, S., Wang, S., & Laughlin, G. 2017, *ApJL*, 849, L33, doi: [10.3847/2041-8213/aa9714](https://doi.org/10.3847/2041-8213/aa9714)
- Mills, S. M., Howard, A. W., Petigura, E. A., et al. 2019, *AJ*, 157, 198, doi: [10.3847/1538-3881/ab1009](https://doi.org/10.3847/1538-3881/ab1009)
- Morley, C. V., Knutson, H., Line, M., et al. 2017, *AJ*, 153, 86, doi: [10.3847/1538-3881/153/2/86](https://doi.org/10.3847/1538-3881/153/2/86)
- Murray, C. D., & Dermott, S. F. 1999, *Solar system dynamics*
- Neron de Surgy, O., & Laskar, J. 1997, *A&A*, 318, 975
- Owen, J. E., & Lai, D. 2018, *Monthly Notices of the Royal Astronomical Society*, 479, 5012
- Owen, J. E., & Wu, Y. 2017, *ApJ*, 847, 29, doi: [10.3847/1538-4357/aa890a](https://doi.org/10.3847/1538-4357/aa890a)
- Peale, S. J. 1969, *AJ*, 74, 483, doi: [10.1086/110825](https://doi.org/10.1086/110825)
- . 1974, *AJ*, 79, 722, doi: [10.1086/111604](https://doi.org/10.1086/111604)
- Peale, S. J. 2008, in *Astronomical Society of the Pacific Conference Series*, Vol. 398, *Extreme Solar Systems*, ed. D. Fischer, F. A. Rasio, S. E. Thorsett, & A. Wolszczan, 281
- Penev, K., Jackson, B., Spada, F., & Thom, N. 2012, *ApJ*, 751, 96, doi: [10.1088/0004-637X/751/2/96](https://doi.org/10.1088/0004-637X/751/2/96)
- Petigura, E. A., Marcy, G. W., Winn, J. N., et al. 2018, *AJ*, 155, 89, doi: [10.3847/1538-3881/aaa54c](https://doi.org/10.3847/1538-3881/aaa54c)
- Petrovich, C., Deibert, E., & Wu, Y. 2019, *AJ*, 157, 180, doi: [10.3847/1538-3881/ab0e0a](https://doi.org/10.3847/1538-3881/ab0e0a)
- Pu, B., & Lai, D. 2019, *MNRAS*, 488, 3568, doi: [10.1093/mnras/stz1817](https://doi.org/10.1093/mnras/stz1817)
- Puranam, A., & Batygin, K. 2018, *AJ*, 155, 157, doi: [10.3847/1538-3881/aab09f](https://doi.org/10.3847/1538-3881/aab09f)
- Saillenfest, M., Laskar, J., & Boué, G. 2019, *A&A*, 623, A4, doi: [10.1051/0004-6361/201834344](https://doi.org/10.1051/0004-6361/201834344)
- Sanchis-Ojeda, R., Rappaport, S., Winn, J. N., et al. 2014, *ApJ*, 787, 47, doi: [10.1088/0004-637X/787/1/47](https://doi.org/10.1088/0004-637X/787/1/47)
- Schlaufman, K. C., Lin, D. N. C., & Ida, S. 2010, *ApJL*, 724, L53, doi: [10.1088/2041-8205/724/1/L53](https://doi.org/10.1088/2041-8205/724/1/L53)
- Spalding, C., & Batygin, K. 2016, *ApJ*, 830, 5, doi: [10.3847/0004-637X/830/1/5](https://doi.org/10.3847/0004-637X/830/1/5)
- Spalding, C., & Millholland, S. C. 2020, *AJ*, 160, 105, doi: [10.3847/1538-3881/aba629](https://doi.org/10.3847/1538-3881/aba629)
- Steffen, J. H., & Coughlin, J. L. 2016, *Proceedings of the National Academy of Science*, 113, 12023, doi: [10.1073/pnas.1606658113](https://doi.org/10.1073/pnas.1606658113)
- Steffen, J. H., & Farr, W. M. 2013, *ApJL*, 774, L12, doi: [10.1088/2041-8205/774/1/L12](https://doi.org/10.1088/2041-8205/774/1/L12)
- Sterne, T. E. 1939, *MNRAS*, 99, 451, doi: [10.1093/mnras/99.5.451](https://doi.org/10.1093/mnras/99.5.451)
- Su, Y., & Lai, D. 2020, *arXiv e-prints*, arXiv:2004.14380, <https://arxiv.org/abs/2004.14380>
- Tamayo, D., Cranmer, M., Hadden, S., et al. 2020, *arXiv e-prints*, arXiv:2007.06521, <https://arxiv.org/abs/2007.06521>
- Thompson, S. E., Coughlin, J. L., Hoffman, K., et al. 2018, *ApJS*, 235, 38, doi: [10.3847/1538-4365/aab4f9](https://doi.org/10.3847/1538-4365/aab4f9)
- Tittlemore, W. C., & Wisdom, J. 1989, *Icarus*, 78, 63, doi: [10.1016/0019-1035\(89\)90070-5](https://doi.org/10.1016/0019-1035(89)90070-5)
- Touma, J., & Wisdom, J. 1993, *Science*, 259, 1294, doi: [10.1126/science.259.5099.1294](https://doi.org/10.1126/science.259.5099.1294)
- Tremaine, S., Touma, J., & Namouni, F. 2009, *The astronomical journal*, 137, 3706
- Valsecchi, F., Rasio, F. A., & Steffen, J. H. 2014, *ApJL*, 793, L3, doi: [10.1088/2041-8205/793/1/L3](https://doi.org/10.1088/2041-8205/793/1/L3)
- Van Eylen, V., Albrecht, S., Huang, X., et al. 2019, *AJ*, 157, 61, doi: [10.3847/1538-3881/aa22f](https://doi.org/10.3847/1538-3881/aa22f)
- Ward, W. R. 1973, *Science*, 181, 260, doi: [10.1126/science.181.4096.260](https://doi.org/10.1126/science.181.4096.260)
- . 1975, *AJ*, 80, 64, doi: [10.1086/111714](https://doi.org/10.1086/111714)
- Ward, W. R., Colombo, G., & Franklin, F. A. 1976, *Icarus*, 28, 441, doi: [10.1016/0019-1035\(76\)90117-2](https://doi.org/10.1016/0019-1035(76)90117-2)
- Ward, W. R., & Hamilton, D. P. 2004, *AJ*, 128, 2501, doi: [10.1086/424533](https://doi.org/10.1086/424533)
- Weiss, L. M., Marcy, G. W., Petigura, E. A., et al. 2018, *AJ*, 155, 48, doi: [10.3847/1538-3881/aa9ff6](https://doi.org/10.3847/1538-3881/aa9ff6)
- Winn, J. N., & Holman, M. J. 2005, *ApJL*, 628, L159, doi: [10.1086/432834](https://doi.org/10.1086/432834)
- Winn, J. N., Sanchis-Ojeda, R., & Rappaport, S. 2018, *NewAR*, 83, 37, doi: [10.1016/j.newar.2019.03.006](https://doi.org/10.1016/j.newar.2019.03.006)
- Winn, J. N., Sanchis-Ojeda, R., Rogers, L., et al. 2017, *AJ*, 154, 60, doi: [10.3847/1538-3881/aa7b7c](https://doi.org/10.3847/1538-3881/aa7b7c)
- Wisdom, J. 2008, *Icarus*, 193, 637, doi: [10.1016/j.icarus.2007.09.002](https://doi.org/10.1016/j.icarus.2007.09.002)
- Wu, D.-H., Zhang, R. C., Zhou, J.-L., & Steffen, J. H. 2019, *MNRAS*, 484, 1538, doi: [10.1093/mnras/stz054](https://doi.org/10.1093/mnras/stz054)
- Xie, J.-W., Dong, S., Zhu, Z., et al. 2016, *Proceedings of the National Academy of Science*, 113, 11431, doi: [10.1073/pnas.1604692113](https://doi.org/10.1073/pnas.1604692113)
- Zeng, L., Sasselov, D. D., & Jacobsen, S. B. 2016, *ApJ*, 819, 127, doi: [10.3847/0004-637X/819/2/127](https://doi.org/10.3847/0004-637X/819/2/127)

Zhang, K., & Hamilton, D. P. 2008, *Icarus*, 193, 267,
doi: [10.1016/j.icarus.2007.08.024](https://doi.org/10.1016/j.icarus.2007.08.024)

Zhang, K., Hamilton, D. P., & Matsumura, S. 2013, *The
Astrophysical Journal*, 778, 6

Zhu, W., & Wu, Y. 2018, *The Astronomical Journal*, 156,
92