IMPROVING BERT PERFORMANCE FOR ASPECT-BASED SENTIMENT ANALYSIS

Akbar Karimi Leonardo Rossi Andrea Prati

University of Parma Department of Engineering and Architecture Parco Area delle Scienze 181/A, Parma, Italy {akbar.karimi, leonardo.rossi, andrea.prati}@unipr.it

ABSTRACT

Aspect-Based Sentiment Analysis (ABSA) studies the consumer opinion on the market products. It involves examining the type of sentiments as well as sentiment targets expressed in product reviews. Analyzing the language used in a review is a difficult task that requires a deep understanding of the language. In recent years, deep language models, such as BERT [1], have shown great progress in this regard. In this work, we propose two simple modules called Parallel Aggregation and Hierarchical Aggregation to be utilized on top of BERT for two main ABSA tasks namely Aspect Extraction (AE) and Aspect Sentiment Classification (ASC) in order to improve the model's performance. We show that applying the proposed models eliminates the need for further training of the BERT model. The source code is available on the Web for further research and reproduction of the results¹.

Index Terms— Sequence Labeling, Text Classification, Aspect-Based Sentiment Analysis, BERT Fine-tuning

1. INTRODUCTION

In an industry setting, it is extremely important to have a valid conception of how consumers perceive the products. They communicate their perception through their comments on the products, using mostly social networks nowadays. They might have positive opinions which can lead to the success of a business or negative ones possibly leading to its demise. Due to the abundance of these views in many areas, their analysis is a time-consuming and labor-intensive task which is why a variety of machine learning techniques such as Support Vector Machines (SVM) [2, 3], Maximum Entropy [4, 5], Naive Bayes [6, 7], and Decision Trees [8, 9] have been proposed to perform opinion mining.

In recent years, Deep Learning (DL) techniques have been widely utilized due to the increase in computational power and the huge amount of freely available data on the Web. One of the areas on which these techniques have had a great impact is Natural Language Processing (NLP) where modeling (i.e. understanding) the language plays a crucial role. BERT [1] is a state-of-the-art model of this kind which has become widely utilized in many NLP tasks [10, 11] as well as in other fields [12, 13]. It has been trained on a large corpus of Wikipedia documents and books in order to *learn* the language syntax and semantics from the context. The main component of its architecture is called the transformer [14] block consisting of attention heads. These heads have been designed to pay particular attention to parts of the input sentences that correspond to a particular given task [15]. In this work, we utilize BERT for Aspect-Based Sentiment Analysis (ABSA) tasks.

Our main contribution is the proposal of two simple modules that can help improve the performance of the BERT model. In our models we opt for Conditional Random Fields (CRFs) for the sequence labeling task which yield better results. In addition, our experiments show that training BERT for more number of epochs does not cause the model to overfit. However, after a certain number of training epochs, the learning seems to stop.

2. RELATED WORK

Recently, there has a large body of work which utilizes the BERT model for various tasks in NLP in general such as text classification [16], question answering [17], summarization [18] and, in particular, ABSA tasks.

Using Graph Convolutional Networks (GCNs), in [19], the authors take into account sentiment dependencies in a sequence. In other words, they show that when there are multiple aspects in a sequence, the sentiment of one of them can affect that of the other one. Making use of this information can increase the performance of the model. Some studies convert the AE task into a sentence-pair classification task. For instance, authors of [20] construct auxiliary sentences using the aspect terms of a sequence. Then, utilizing both sequences, they fine-tune BERT on this specific task.

Word and sentence level representations of a model can also be enriched using domain-specific data. Authors of [21] show this by post-training the BERT model, which they call BERT-PT, on additional restaurant and laptop data. In our

¹https://github.com/IMPLabUniPr/BERT-for-ABSA

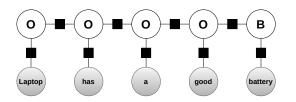


Fig. 1: An example of representing a sentence with its word labels using CRFs.

experiments, we use the embeddings from their work for the initialization of our models.

Due to the particular architecture of the BERT model, extra modules can be attached on top of it. In [22], the authors add different layers such as an RNN and a CRF layer to perform ABSA in an end-to-end fashion. In our work, we use the same layer modules from the BERT architecture and employ the hidden layers for prediction as well.

3. ASPECT-BASED SENTIMENT ANALYSIS TASKS

Two of the main tasks in ABSA are Aspect Extraction (AE) and Aspect Sentiment Classification (ASC). We briefly describe them in this section.

Aspect Extraction. In AE, the goal is to extract a specific aspect of a product toward which some sentiment is expressed in a review. For instance, in the sentence, "*The laptop has a good battery*.", the word *battery* is the aspect which is extracted. This task can be seen as a sequence labeling task, where the words are assigned a label from the set of three letters namely $\{B, I, O\}$. Each word in the sequence can be the beginning word of aspect terms (*B*), among the aspect terms (*I*), or not an aspect term (*O*).

Aspect Sentiment Classification. In ASC, the goal is to extract the sentiment expressed in a review by the consumer. Given a sequence, one of the three classes of *Positive*, *Negative*, and *Neutral* is extracted as the class of that sequence. The representation for this element is embodied in the architecture of the BERT model. For each sequence as input, there are two extra tokens that are used by the BERT model:

$$[CLS], w_1, w_2, ..., w_n, [SEP]$$

The sentiment of a sentence is represented by the [CLS] token representation in the final layer of the architecture. The class probability is, then, computed by the softmax function.

4. PROPOSED MODELS

Deep models can capture deeper knowledge of the language as they grow. As shown in [23], the initial to middle layers of BERT can extract syntactic information, whereas the language semantics are represented in higher layers. Since extracting the sentence sentiment is semantically demanding, we expect to see this in higher layers of the network. This is the intuition behind our models where we exploit the final layers of the BERT model.

The two models that we introduce here are similar in principle, but slightly differ in implementation. Also, for the two tasks, the losses are computed differently. While for the ASC task we utilize cross-entropy loss, for the AE task, we make use of CRFs. The reason for this choice is that the AE task can be treated as sequence labeling. Therefore, taking into account the previous labels in the sequence is of high importance, which is exactly what the CRF layer does.

Conditional random fields. CRFs [24] are a type of graphical models and have been used both in computer vision (e.g. for pixel-level labeling [25]) and in NLP for sequence labeling. Since AE can be considered a sequence labeling task, we opt for using a CRF layer in the last part of our models. The justification for the use of a CRF module for AE is that doing so helps the network to take into account the joint distribution of the labels. This can be significant since the labels of sequence words are dependent on the words that appear before them. For instance, as is seen in Figure 1, the occurrence of the adjective *good* can give the model a clue that the next word is probably not another adjective. The equation with which the joint probability of the labels is computed is as follows:

$$p(\mathbf{y}|\mathbf{x}) = \frac{1}{Z(\mathbf{x})} \prod_{t=1}^{T} exp\left\{\sum_{k=1}^{K} \theta_k f_k(y_t, y_{t-1}, \mathbf{x}_t)\right\}$$
(1)

The relations between sequence words are represented by using feature functions, $\{f_k\}$ in Equation 1. These relations can be strong or weak, or non-existent at all. They are controlled by their weights $\{\theta_k\}$ which are computed during the training phase.

4.1. Parallel aggregation

Authors of [26] showed that the hidden layers of deep models can be exploited more to extract region specific information. Inspired by their work, we propose parallel aggregation called P-SUM using BERT layer modules. Figure 2 shows the details of this model. We exploit the last four layers of the BERT model by adding one more BERT layer and performing prediction using each one of the layers. The reason is that all deeper layers contain most of the related information regarding the task. Therefore, extracting this information from each one of them and combining them can produce richer representations of the semantics.

4.2. Hierarchical aggregation

Our hierarchical aggregation (H-SUM) model is inspired by the use of Feature Pyramid Networks (FPNs) [27]. The goal is to extract more semantics from the hidden layers of the BERT model. The architecture of the H-SUM model can be seen in Figure 3. Here, after applying a BERT layer on each one

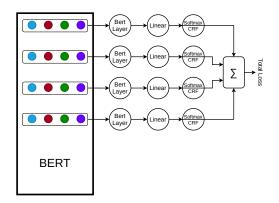


Fig. 2: Parallel aggregation (P-SUM)

	Train		Test		
Dataset	S	А	S	А	
LPT14	3045	2358	800	654	
RST16	2000	1743	676	622	

Table 1: Laptop (LPT14) and restaurant (RST16) datasetsfrom SemEval 2014 and 2016, respectively, for AE. S: Num-ber of sentences; A: Number of aspects.

	Train			Test			
Dataset	Pos	Neg	Neu	Pos	Neg	Neu	
LPT14	987	866	460	341	128	169	
RST14	2164	805	633	728	196	196	

 Table 2: Laptop (LPT14) and restaurant (RST14) datasets

 from SemEval 2014 for ASC. Pos, Neg, Neu: Number of pos

 itive, negative, and neutral sentiments, respectively.

of the hidden layers, they are aggregated with the previous layer. At the same time, similar to the P-SUM, we perform prediction using each output branch after which the losses are also summed.

5. EXPERIMENTS AND RESULTS

In order to carry out our experiments, we use the same codebase as [21]. We ran the experiments on a GPU (GeForce RTX 2070) with 8 GB of memory using batches of 16 for both our models and the BERT-PT model as the baseline. For training, Adam optimizer was used and the learning rate was set to 3e - 5. From the distributed training data, we used 150 examples as the validation. To evaluate the models, the official scripts were used for the AE tasks and the script from the same codebase was used for the ASC task. Results are reported in F1 for AE and in Accuracy and MF1 for ASC.

Datasets. In our experiments, we utilized laptop and

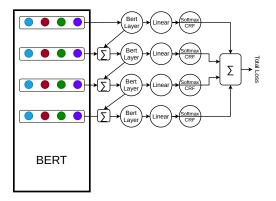


Fig. 3: Hierarchical aggregation (H-SUM)

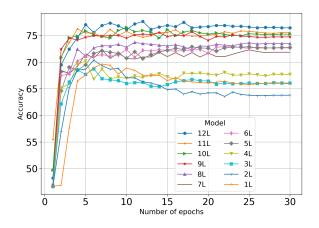


Fig. 4: Performance of BERT layers for ASC on RST14 validation data.

restaurant datasets from SemEval 2014 [28] and 2016 [29]. The collections consist of user reviews which have been annotated manually. The statistics of the datasets can be seen in Tables 1 and 2.

5.1. BERT model analysis

Performance of BERT layers. We carried out experiments to find out how each layer of the BERT model performs. The results are shown in Figure 4. As can be seen, better performance is achieved in the deeper layers. We take the last four layers and attach our modules to them.

Increasing training epochs. More training can lead to a better performance of the network. However, one risks the peril of overfitting especially when the number of training examples are not considered to be large compared to the number of parameters contained in the model. However, in the case of BERT, as was also observed by [22], it seems that with more training the model does not overfit although the number of the training data points is relatively small. The reason behind this could be the fact that we are using an already pretrained model

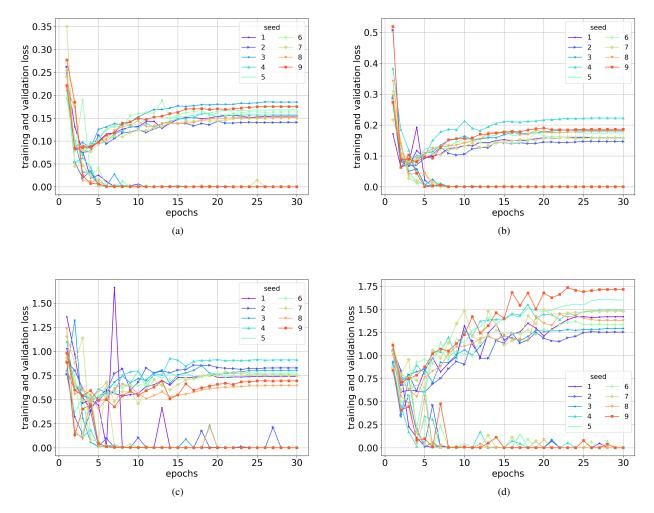


Fig. 5: Training and validation losses of BERT-PT for AE (laptop (a) and restaurant (b)) and ASC (laptop (c) and restaurant (d)). In each figure, the upper lines are validation losses and the bottom lines are training losses, each line corresponding to a seed number.

which has seen an enormous amount of data (Wikipedia and Books Corpus). Therefore, we can expect that by performing more training, the model will still be able to generalize.

The same observation can be made by looking at the validation losses in Figure 5. In case of an overfit, we would expect the losses to go up and the performance to go down. However, we see that with the increase in loss, the performance improves as well (Figure 4). This suggests that with more training, the network weights continue to change, which is between 15 to 20 epochs, after which they remain almost stable indicating that there is no more learning.

5.2. Results

As expected, our experimental results show that with the increase of the training epochs the BERT model also improves. These results can be seen in Table 3. To compare our proposed models with [21], we perform the same model selection for both of them. Unlike [21] and [31] who select their best models based on the lowest validation loss, we choose the models trained with four epochs after observing that accuracy goes up on the validation sets (Figure 4). Therefore, in Table 3, we report the original BERT-PT scores as well as the ones for our model selection. Compared to training BERT-PT with 30 epochs, in all cases except for AE (restaurant), our models produce better results in terms of F1 and Macro-F1. From the table, it can also be seen that the proposed models outperform the newly selected BERT-PT model in both datasets and tasks with improvements in MF1 as high as **+1.78** and **+2** for ASC on latpop and restaurant, respectively.

Table 3: Comparison of results. *BERT-PT** is the original BERT-PT model using our model selection. The boldfaced numbers show the outperforming models using the same settings. The underlined numbers indicate where more training can be better. Each score in the table is the average of 9 runs. Acc: Accuracy, MF1: Macro-F1.

	А	E		A	SC	
	Laptop	Rest16	Lap	otop	Res	st14
Models	F1	F1	Acc	MF1	Acc	MF1
BERT	79.28	74.10	75.29	71.91	81.54	71.94
DE-CNN [30]	81.59	74.37	-	-	-	-
BERT-PT [21]	84.26	77.97	78.07	75.08	84.95	76.96
BAT [31]	85.57	81.50	79.35	76.50	86.03	79.24
BERT-PT (30 epochs)	85.93	82.64	<u>79.48</u>	76.47	86.09	79.06
BERT-PT* (4 epochs)	85.57	81.57	78.21	75.03	85.43	77.68
P-SUM (4 epochs)	85.94	81.99	79.55	76.81	86.30	79.68
H-SUM (4 epochs)	86.09	82.34	79.40	76.52	86.37	79.67

6. CONCLUSION

We proposed two simple modules utilizing the hidden layers of the BERT language model to produce deeper semantic representations of input sequences. The layers are once aggregated in a parallel fashion and once hierarchically. We perform prediction on each one of the selected hidden layers and compute the loss. These losses are then aggregated to produce the final loss of the model. We address aspect extraction using conditional random fields which helps take into account the joint distribution of the sequence labels to achieve more accurate predictions. Our experiments show that the proposed approaches outperform the post-trained vanilla BERT model.

7. REFERENCES

- [1] Jacob Devlin, Ming-Wei Chang, Kenton Lee, and Kristina Toutanova, "Bert: Pre-training of deep bidirectional transformers for language understanding," in *NAACL-HLT (1)*, 2019.
- [2] Corinna Cortes and Vladimir Vapnik, "Support vector machine," *Machine learning*, vol. 20, no. 3, pp. 273– 297, 1995.
- [3] Svetlana Kiritchenko, Xiaodan Zhu, Colin Cherry, and Saif Mohammad, "Nrc-canada-2014: Detecting aspects and sentiment in customer reviews," in *Proceedings of the 8th International Workshop on Semantic Evaluation* (*SemEval 2014*), 2014, pp. 437–442.
- [4] Edwin T Jaynes, "Information theory and statistical mechanics," *Physical review*, vol. 106, no. 4, pp. 620, 1957.
- [5] Kamal Nigam, John Lafferty, and Andrew McCallum, "Using maximum entropy for text classification," in

IJCAI-99 workshop on machine learning for information filtering, 1999, vol. 1, pp. 61–67.

- [6] Richard O Duda, Peter E Hart, et al., Pattern classification and scene analysis, vol. 3, Wiley New York, 1973.
- [7] Pablo Gamallo and Marcos Garcia, "Citius: A naivebayes strategy for sentiment analysis on english tweets," in *Proceedings of the 8th international Workshop on Semantic Evaluation (SemEval 2014)*, 2014, pp. 171–175.
- [8] J. Ross Quinlan, "Induction of decision trees," *Machine learning*, vol. 1, no. 1, pp. 81–106, 1986.
- [9] Shruti Wakade, Chandra Shekar, Kathy J Liszka, and Chien-Chung Chan, "Text mining for sentiment analysis of twitter data," in *Proceedings of the International Conference on Information and Knowledge Engineering* (*IKE*). The Steering Committee of The World Congress in Computer Science, Computer ..., 2012, p. 1.
- [10] Yoav Kantor, Yoav Katz, Leshem Choshen, Edo Cohen-Karlik, Naftali Liberman, Assaf Toledo, Amir Menczel, and Noam Slonim, "Learning to combine grammatical error corrections," in *Proceedings of the Fourteenth Workshop on Innovative Use of NLP for Building Educational Applications*, 2019, pp. 139–148.
- [11] Joe Davison, Joshua Feldman, and Alexander M Rush, "Commonsense knowledge mining from pretrained models," in *Proceedings of the 2019 Conference on Empirical Methods in Natural Language Processing and the 9th International Joint Conference on Natural Language Processing (EMNLP-IJCNLP)*, 2019, pp. 1173– 1178.
- [12] Yifan Peng, Shankai Yan, and Zhiyong Lu, "Transfer learning in biomedical natural language processing:

An evaluation of bert and elmo on ten benchmarking datasets," in *Proceedings of the 18th BioNLP Workshop and Shared Task*, 2019, pp. 58–65.

- [13] Emily Alsentzer, John Murphy, William Boag, Wei-Hung Weng, Di Jindi, Tristan Naumann, and Matthew McDermott, "Publicly available clinical bert embeddings," in *Proceedings of the 2nd Clinical Natural Language Processing Workshop*, 2019, pp. 72–78.
- [14] Ashish Vaswani, Noam Shazeer, Niki Parmar, Jakob Uszkoreit, Llion Jones, Aidan N Gomez, Lukasz Kaiser, and Illia Polosukhin, "Attention is all you need," in Advances in neural information processing systems, 2017, pp. 5998–6008.
- [15] Jesse Vig and Yonatan Belinkov, "Analyzing the structure of attention in a transformer language model," in *Proceedings of the 2019 ACL Workshop BlackboxNLP: Analyzing and Interpreting Neural Networks for NLP*, 2019, pp. 63–76.
- [16] Chi Sun, Xipeng Qiu, Yige Xu, and Xuanjing Huang, "How to fine-tune bert for text classification?," in *China National Conference on Chinese Computational Linguistics*. Springer, 2019, pp. 194–206.
- [17] Wei Yang, Yuqing Xie, Luchen Tan, Kun Xiong, Ming Li, and Jimmy Lin, "Data augmentation for bert finetuning in open-domain question answering," *arXiv preprint arXiv:1904.06652*, 2019.
- [18] Yang Liu, "Fine-tune bert for extractive summarization," *arXiv preprint arXiv:1903.10318*, 2019.
- [19] Pinlong Zhao, Linlin Hou, and Ou Wu, "Modeling sentiment dependencies with graph convolutional networks for aspect-level sentiment classification," *Knowledge-Based Systems*, vol. 193, pp. 105443, 2020.
- [20] Chi Sun, Luyao Huang, and Xipeng Qiu, "Utilizing bert for aspect-based sentiment analysis via constructing auxiliary sentence," in *Proceedings of NAACL-HLT*, 2019, pp. 380–385.
- [21] Hu Xu, Bing Liu, Lei Shu, and S Yu Philip, "Bert posttraining for review reading comprehension and aspectbased sentiment analysis," in *Proceedings of the 2019 Conference of the North American Chapter of the Association for Computational Linguistics: Human Language Technologies, Volume 1 (Long and Short Papers)*, 2019, pp. 2324–2335.
- [22] Xin Li, Lidong Bing, Wenxuan Zhang, and Wai Lam, "Exploiting bert for end-to-end aspect-based sentiment analysis," in *Proceedings of the 5th Workshop on Noisy User-generated Text (W-NUT 2019)*, 2019, pp. 34–41.

- [23] Ganesh Jawahar, Benoît Sagot, and Djamé Seddah, "What does bert learn about the structure of language?," in *Proceedings of the 57th Annual Meeting of the Association for Computational Linguistics*, 2019, pp. 3651– 3657.
- [24] John Lafferty, Andrew McCallum, and Fernando CN Pereira, "Conditional random fields: Probabilistic models for segmenting and labeling sequence data," 2001.
- [25] Shuai Zheng, Sadeep Jayasumana, Bernardino Romera-Paredes, Vibhav Vineet, Zhizhong Su, Dalong Du, Chang Huang, and Philip HS Torr, "Conditional random fields as recurrent neural networks," in *Proceedings of the IEEE international conference on computer vision*, 2015, pp. 1529–1537.
- [26] Leonardo Rossi, Akbar Karimi, and Andrea Prati, "A novel region of interest extraction layer for instance segmentation," arXiv preprint arXiv:2004.13665, 2020.
- [27] Tsung-Yi Lin, Piotr Dollár, Ross Girshick, Kaiming He, Bharath Hariharan, and Serge Belongie, "Feature pyramid networks for object detection," in *Proceedings of the IEEE conference on computer vision and pattern recognition*, 2017, pp. 2117–2125.
- [28] Maria Pontiki, Dimitrios Galanis, John Pavlopoulos, Harris Papageorgiou, Ion Androutsopoulos, and Suresh Manandhar, "Semeval-2014 task 4: Aspect based sentiment analysis," *Proceedings of the 8th international workshop on semantic evaluation (SemEval 2014)*, pp. 27–35, 01 2014.
- [29] Maria Pontiki, Dimitris Galanis, Haris Papageorgiou, Ion Androutsopoulos, Suresh Manandhar, AL-Smadi Mohammad, Mahmoud Al-Ayyoub, Yanyan Zhao, Bing Qin, Orphée De Clercq, et al., "Semeval-2016 task 5: Aspect based sentiment analysis," in *Proceedings of the 10th international workshop on semantic evaluation* (SemEval-2016), 2016, pp. 19–30.
- [30] Hu Xu, Bing Liu, Lei Shu, and S Yu Philip, "Double embeddings and cnn-based sequence labeling for aspect extraction," in *Proceedings of the 56th Annual Meeting* of the Association for Computational Linguistics (Volume 2: Short Papers), 2018, pp. 592–598.
- [31] Akbar Karimi, Leonardo Rossi, Andrea Prati, and Katharina Full, "Adversarial training for aspectbased sentiment analysis with bert," *arXiv preprint arXiv:2001.11316*, 2020.