DEEP ENSEMBLES FOR LOW-DATA TRANSFER LEARNING

Basil Mustafa, Carlos Riquelme, Joan Puigcerver, André Susano Pinto, Daniel Keysers, Neil Houlsby Google Research

ABSTRACT

In the low-data regime, it is difficult to train good supervised models from scratch. Instead practitioners turn to pre-trained models, leveraging transfer learning. Ensembling is an empirically and theoretically appealing way to construct powerful predictive models, but the predominant approach of training multiple deep networks with different random initialisations collides with the need for transfer via pre-trained weights. In this work, we study different ways of creating ensembles from pre-trained models. We show that the nature of pre-training itself is a performant source of diversity, and propose a practical algorithm that efficiently identifies a subset of pre-trained models for any downstream dataset. The approach is simple: Use nearest-neighbour accuracy to rank pre-trained models, fine-tune the best ones with a small hyperparameter sweep, and greedily construct an ensemble to minimise validation cross-entropy. When evaluated together with strong baselines on 19 different downstream tasks (the Visual Task Adaptation Benchmark), this achieves state-of-the-art performance at a much lower inference budget, even when selecting from over 2,000 pre-trained models. We also assess our ensembles on ImageNet variants and show improved robustness to distribution shift.

1 Introduction

There are many ways to construct models with minimal data. It has been shown that fine-tuning pre-trained deep models is a compellingly simple and performant approach (Dhillon et al., 2020; Kolesnikov et al., 2019), and this is the paradigm our work operates in. It is common to use networks pre-trained on ImageNet (Deng et al., 2009), but recent works show considerable improvements by careful, task-specific pre-trained model selection (Ngiam et al., 2018; Puigcerver et al., 2020).

Ensembling multiple models is a powerful idea that often leads to better predictive performance. Its secret relies on combining different predictions. The source of diversity for deep networks has been studied (Fort et al., 2019; Wenzel et al., 2020), though not thoroughly in the low-data regime. Two of the most common approaches involve training independent models from scratch with (a) different random initialisations, (b) different random subsets of the training data. Neither of these are directly applicable downstream with minimal data, as we require a pre-trained initialisation to train competitive models¹, and data scarcity makes further data fragmentation impractical. We study some ways of encouraging model diversity in a supervised transfer-learning setup, but fundamentally argue that the nature of pre-training is itself an easily accessible and valuable form of diversity.

Previous works consider the construction of ensembles from a set of candidate models (Caruana et al., 2004). Services such as Tensorflow Hub (Google, 2018) and PyTorch Hub (FAIR, 2019) contain hundreds of pre-trained models for computer vision; these could all be fine-tuned on a new task to generate candidates. Factoring in the cost of hyperparameter search, this may be prohibitively expensive. We would like to know how suited a pre-trained model is for our given task *before* training it. This need has given rise to cheap proxy metrics which assess this suitability (Puigcerver et al., 2020). We use such metrics - leave-one-out nearest-neighbour (kNN) accuracy, in particular - as a way of selecting a *subset* of pre-trained models, suitable for creating diverse ensembles of task-specific experts. We show that our approach is capable of quickly narrowing large pools (up to

¹For an illustration of the importance of using pre-trained models in the low-data regime see Appendix C.1.

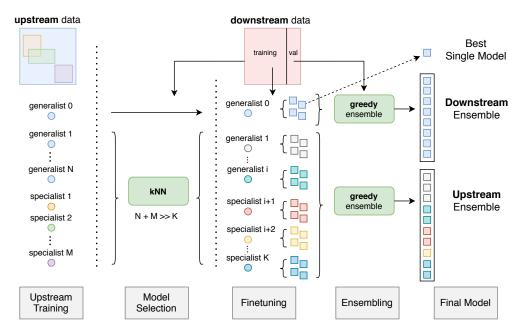


Figure 1: Overview of the different ways of constructing diverse ensembles studied in this work. We propose an algorithm that exploits diversity in a large pool of pre-trained models, by using leave-one-out k-nearest-neighbour (kNN) accuracy to select a subset to form the ensemble.

2,000) of candidate pre-trained models down to manageable (15 models) task-specific sets, yielding a practical algorithm in the common context of the availability of many pre-trained models.

We first experiment with sources of downstream diversity (induced only by hyperparameterisation, augmentation or random data ordering), giving significant performance boosts over single models. Using our algorithm on different pools of candidate pre-trained models, we show that various forms of upstream diversity produce ensembles that are more accurate and robust to domain shift than this. Figure 1 illustrates the different approaches studied in our work. Ultimately, this new form of diversity improves on the Visual Task Adaptation Benchmark (Zhai et al., 2019) SOTA by 1.8%.

The contributions of this paper can be summarized as follows:

- We study ensembling in the context of transfer learning in the low data regime & propose a number of ways to induce advantageous ensemble diversity which best leverage pre-trained models.
- We show that diversity from upstream pre-training achieves better accuracy than that from the downstream fine-tuning stage (+1.2 absolute points on average across the 19 downstream classification VTAB tasks), and that it is more robust to distribution shift (+2.2 absolute average accuracy increase on distribution shifted ImageNet variants).
- We show that they also surpass the accuracy of large SOTA models (76.2% vs. 77.6%) at a much lower inference cost, and achieve equal performance with less than a sixth of the FLOPS.
- We extend the work from Puigcerver et al. (2020) and demonstrate the efficacy of kNN accuracy as a cheap proxy metric for selecting a *subset* of candidate pre-trained models.

2 Creating ensembles from pre-trained models

We first formally introduce the technical problem we address in this paper. Next we discuss baseline approaches which use a single pre-trained model, and then we present our method that exploits using multiple pre-trained models as a source of diversity.

2.1 THE LEARNING SETUP: UPSTREAM, MODEL SELECTION, DOWNSTREAM

Transfer learning studies how models trained in one context boost learning in a different one. The most common approach pre-trains a single model on a large dataset such as ImageNet, to then tune the model weights to a downstream task. Despite algorithmic simplicity, this idea has been very successful. In a downstream low-data scenario, it is more difficult for a one-size-fits-all approach to triumph as specializing the initial representation becomes harder. As in Puigcerver et al. (2020), we explore the scenario where a *range* of pre-trained models is available, and we can look at the target data to make a decision on which models to fine-tune. However, we generalize and improve it by simultaneously selected several models for fine-tuning, since downstream tasks may benefit from combining expert representations aimed at capturing different aspects of the learning task: for instance, on a natural scenery dataset one could merge different models that focus on animals, plants, food, or buildings. Fine-tuning all pre-trained models to pick the best one is a sensible strategy, but rarely feasible. To keep the algorithms practical, we identify two compute budgets that should be controlled for: The *fine-tuning* budget, i.e. the total number of models we can fine-tune on a downstream task; and the *inference* budget, the maximum size of the final model.

2.2 Baselines: Diversity from downstream training

The baselines we propose leverage transfer learning by requiring a pre-trained model - this is crucial, see Appendix C.1. We use a strong *generalist* model (BiT-ResNet 50s from Kolesnikov et al. (2019), trained on all upstream data) and consider three methods to create a model set for ensemble selection.

Random Seeds. Fine-tuning a generalist model multiple times with *fixed* hyperparameters will yield different classifiers, analogous to the DeepEnsembles of Lakshminarayanan et al. (2017). Note, here we can only take advantage of randomised data ordering/augmentation, which Fort et al. (2019) showed, though useful, was not as beneficial as diversity from random initalisation.

HyperEnsembles. Hyperparameter diversity was recently shown to further improve DeepEnsembles (Wenzel et al., 2020). We define a hyperparameter search space, randomly sample as many configurations as we have fine-tuning budget, and fine-tune the generalist on downstream data with each of those configurations. Further details on training are given in Appendix A.2.

AugEnsembles. We generate a set of models by fine-tuning the generalist on each task with randomly sampled *families* of augmentation (but fixed hyperparameters). Details are in Appendix A.3.

2.3 OUR METHOD: DIVERSITY FROM UPSTREAM PRE-TRAINING

Fort et al. (2019) explain the strong performance of classical ensembling approaches – independently training randomly initialised deep networks – by showing that each constituent model explores a different mode in the function space. For transfer learning, Neyshabur et al. (2020) show that with pre-trained weights, fine-tuned models stay in a local 'basin' in the loss landscape. Combining both gives a compelling reasoning for the use of multiple pre-trained networks for transfer with ensembles, as we propose here. Instead of diversity from downstream fine-tuning, we show that in the low data regime, better ensembles can be created using diversity from pre-training.

We consider three sources of upstream diversity. First, we consider generalists that were *pre-trained* with different random seeds on the same architecture and data. Second, we consider *experts*, specialist models which were pre-trained on different subsets of the large upstream dataset. Lastly, we exploit diversity in scale – pre-trained models with architectures of different sizes. Given a pool of candidate models containing such diversity, we propose the following algorithm (Figure 1):

- 1. Pre-trained model selection. Fine-tuning all experts on the new task would be prohibitively expensive. Following Puigcerver et al. (2020), we rank all the models by their kNN leave-one-out accuracy as a proxy for final fine-tuned accuracy, instead keeping the K best models (rather than 1).
- **2. Fine-tuning.** We add a fully connected layer to each model's final representation, and then train the whole model by minimising categorical cross-entropy via SGD. Given a pool of K pre-trained models from stage 1, we tune each with 4 learning rate schedules, yielding a total of L=4K models for the step 3 (Usually K=15 and L=60). See Appendix A.1.1 for more details.

3. Ensemble construction. This is shared among all presented ensembles. We use the greedy algorithm introduced by Caruana et al. (2004). At each step, we greedily pick the next model which minimises cross-entropy on the validation set when it is ensembled with already chosen models.

These steps are independently applied to each task; each step makes use of the downstream dataset, so each dataset gets a tailored set of pre-trained models to create the ensemble pool and therefore very different final ensembles result. We also considered a greedy ensembling algorithm in kNN space which aims to sequentially pick complementary models which will likely ensemble well together (Appendix C.6), but picking top-K was generally better.

2.3.1 COMBINED APPROACHES

The diversity induced by different upstream models and distinct downstream hyperparameters should be complementary. Given a fine-tuning budget of L, we can set the number of pre-trained models K in advance, providing each of them with a random hyperparameter sweep of size L/K. However, for some tasks it may be more beneficial to have fewer different pre-trained models and a wider sweep, or vice versa. We aim to dynamically set this balance per-dataset using a heuristic based on the kNN accuracies; namely, we keep all pre-trained models within some threshold percentage $\tau\%$ of the top kNN accuracy, up to a maximum of K=15. Ideally, this would adaptively discard experts poorly suited to a given task, whose inclusion would likely harm ensemble performance. The saved compute budget is then used to squeeze more performance from available experts by testing more hyperparameters, and hopefully leading to greater useful diversity. We arbitrarily set $\tau=2\%$ for our experiments, but this choice could likely be improved upon. Appendix C.5 shows how the number of models picked varies per task.

2.3.2 Pre-training models

We use BiT ResNets pre-trained on two large upstream datasets with hierarchical label spaces: JFT-300M (Sun et al., 2017) and ImageNet-21k (Deng et al., 2009). We consider two types of pre-trained models. *Generalists* are trained on the entire upstream dataset. In particular, we consider 15 JFT ResNet-50 generalists that were pre-trained with different random initalisations. *Experts* are generated by splitting the hierarchical label spaces into sub-trees and training independent models on the examples in each sub-tree. We pre-train 244 experts from JFT and 50 from ImageNet21k, following the protocol of (Puigcerver et al., 2020) (see Appendix A.1). For low-data downstream tasks, this is by far the most expensive stage of the process. It is however only incurred once, and its cost is amortized as new downstream tasks are served, since any downstream task can reuse them.

3 Ensemble evaluation

Downstream Tasks. We evaluate our models on the Visual Task Adaptation Benchmark (Zhai et al., 2019): 19 diverse downstream classification tasks, split into 'natural', 'specialised' and 'structured' categories. As we are primarily interested in low-data regimes, the tasks only have 1000 training datapoints (i.e., $VTAB_{1K}$) with a number of classes ranging from 2 to 397. We split data into 800 training examples and 200 validation examples. See Appendix B.1 for more information.

Test Performance. For our final competitive models, we first train all the individual models on the 800 training points. Then, we use the 200 validation data points to find the best ensemble (both running the greedy algorithm and choosing the overall ensemble size). For the resultant ensemble, we retrain constituent models on the full 1000 data points, and evaluate it on the test data.

Robustness. We train ExpertEnsembles and HyperEnsembles on ImageNet (Deng et al., 2009). While ImageNet does not match our low-data regime of interest, previous work and additional datasets allow us to conveniently measure robustness and uncertainty metrics. Thus, alongside reporting the accuracy on the official validation split, we assess models on a number of ImageNet-based robustness benchmarks, aiming to quantify calibration and robustness to distribution shift (Djolonga et al., 2020). More details on these variants are available in Appendices B.2 and A.4.

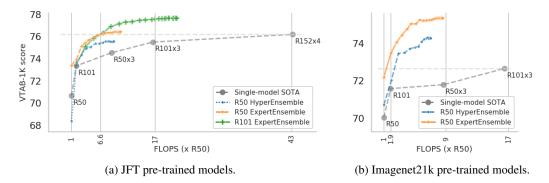


Figure 2: Inference cost vs. VTAB_{1K} performance. State-of-the-art generalist models of different scales are compared against ensembles with varying inference budgets.

4 EXPERIMENTAL RESULTS

Unless otherwise specified, all experiments use a fine-tuning budget and inference budget of 60 and 15 models respectively. This was set arbitrarily; we experiment with both budgets to see the effect.

4.1 THE VALUE OF ENSEMBLES

We first show that ensembles in low-data transfer regimes dramatically beat their single-model counterparts –which are often much larger networks. Figure 2 and Table 1 compare our best ensembles (which all use upstream or combined diversity) on $VTAB_{1K}$ tasks. Our baselines are BiT models from (Kolesnikov et al., 2019), which had until now state-of-the-art performance.

JFT pre-trained models. The most standard approach –fine-tuning a single R50 model trained on all of JFT– leads to an average accuracy of 70.6%. It greatly lags behind compared to the ensemble-based algorithms; in particular, the difference is striking for structured and natural datasets. On average, the ensembles selected between 9 and 10 downstream models –this number greatly varies depending on the task, e.g. 3 were selected for CalTech101 and 14 for Diabetic Retinopathy. Accordingly, capacity-wise, it makes sense to compare the ensembles to larger ResNets. Table 1 shows that the JFT R50 ensembles match or slightly beat the performance of a R152x4. In particular, the ensembles offer a large advantage in settings where tasks diverge from single-object recognition, e.g. in the structured datasets. Even in natural domains, the experts have a better accuracy/FLOP ratio than the R152x4, which has $40 \times$ more parameters than a single R50. Even more significant is the difference in inference time, as ensemble predictions can be easily parallelized.

Table 1: Test accuracy of our best ensembles against reproduced baselines from Kolesnikov et al. (2019) [*]. For each dataset, we take the median of three independent runs. Rows show the average over datasets. Bootstrapped confidence intervals at the 95% level. The source of diversity for ensembles is shown: U = upstream (during pre-training) and C = combined (pre-training and fine-tuning).

Description	Diversity	VTAB _{1K}	Natural	Specialised	Structured
JFT BiT-L R50*	_	70.6 _[70.4 - 71.0]	77.8	83.6	57.9
JFT BiT-L R152x4*		76.2 _[74.5 - 76.7]	86.0	87.0	62.2
JFT R50 Experts + Generalists	U	76.8 _[76.4 - 77.0]	82.6	85.8	67.2
JFT R101 Experts	U	77.6 _[77.4 - 77.8]	83.6	86.4	68.0
INet21k BiT-M R50*	_	70.0 _[69.6 - 70.5]	77.0	84.7	56.6
INet21k BiT-M R101x3*	_	$72.7_{[72.1-73.5]}$	80.3	85.7	59.4
INet21k R50 Experts	U	75.3[74.5 - 75.6]	79.9	85.7	66.1
INet21k R50 HyperExperts	C	75.6 _[74.8 - 75.8]	79.9	85.5	67.0

Table 2: **Upstream diversity gives better ensembles**. Test accuracy of different ensembles. For each dataset, we take the median of three independent runs. Rows show the average over datasets. Bootstrapped confidence intervals at the 95% level. The source of diversity is noted as: D = downstream (during fine-tuning), U = upstream (during pre-training) and C = combined (both).

Description	Diversity	VTAB _{1K}	Natural	Specialised	Structured
JFT R50 Seeds	D	74.9 _[74.5 - 75.1]	78.5	85.9	66.2
JFT R50 Augs	D	$73.7_{[73.4-75.7]}$	80.6	86.8	61.2
JFT R50 Hypers	D	75.6 _[75.2 - 75.7]	80.1	85.6	66.6
JFT R50 Generalists+Experts	U	76.8 _[76.4 - 77.0]	82.6	85.8	67.2
JFT R50 Hyper(Gen. + Experts)	C	77.1[76.9 - 77.4]	82.4	86	68.1
JFT R50 Aug(Gen. + Experts)	С	77.6 [76.8 - 77.9]	82.7	86.4	68.7
INet21k R50 Hypers	D	74.2 _[73.7 - 74.8]	79.6	86.2	63.5
INet21k R50 Experts	U	75.3 _[74.5 - 75.6]	79.9	85.7	66.1
INet21k R50 HyperExperts	C	75.6 _[74.8 - 75.8]	79.9	85.5	67.0

Table 3: **Ablations**. Test accuracy of different ensembles. For each dataset, we take the median of three independent runs. Rows show the average over datasets. Bootstrapped confidence intervals at the 95% level. Pre-training done on JFT, except for "All Experts" that also used ImageNet21k.

	Description	VTAB _{1K}	Natural	Specialised	Structured
Base	R50 Generalists+Experts	76.8 _[76.4 - 77.0]	82.6	85.8	67.2
Specialists vs	R50 Experts	76.4[76.1 - 76.6]	82.2	85.6	66.8
generalists	R50 Generalists	76.5[75.9 - 76.7]	81.3	86.2	67.7
Combine scales	R18/34/50 Experts	76.8[76.4 - 77.2]	82.2	85.5	67.9
Stack with scale	R101 Experts	$77.6_{[77.4-77.8]}$	83.6	86.4	68.0
Massive pool	All Experts (JFT/INet21k)	77.6 _[77.3 - 77.7]	83.6	86.1	68.1

ImageNet21k pre-trained models. The story is fairly similar for the pool of ImageNet21k experts. The ensembles select on average between 7 and 8 models –again, strongly task-dependent. Ensembles' average performance improvement with respect to a single R50 trained on all of ImageNet21k is around 5 absolute points (more than 7%). We also consider a much larger generalist baseline, in this case a R101x3, which has more than $16\times$ as many parameters as a single R50. Still the ensembles far outperform it, especially in structured datasets.

Overall. A more complete story supporting the ensembles' value is depicted in Figure 2. The gray dashed line represents the previous Pareto frontier of $VTAB_{1K}$ average accuracy per FLOP. The ensemble models dominate the state-of-the-art, indicating their efficacy in the low-data regime.

4.2 THE VALUE OF UPSTREAM DIVERSITY

Results in Table 2 suggest that upstream diversity improves downstream diversity. For both JFT and ImageNet21k pre-training, ensembles benefiting from upstream sources of diversity outperform their downstream-based counterparts. Combining both gives a further small boost for expert ensembles.

Ablations on JFT pre-trained models are shown in Table 3; we now discuss the learnings from that.

Experts help when pre-training is relevant: Results on Table 2 used kNN to pick from a pool of 15 generalists and 244 experts. We break these pools down separately. Experts give a significant boost on Natural datasets; the ensembles take advantage of the relevance of experts pre-trained on the predominately 'natural' slices of the upstream data. For datasets without clear experts, there is less benefit to this approach, and the generalists shine.

Performance improvements stack with scale: The strong performance of the R101 Expert Ensemble shows performance gains stack somewhat with scale; it improves on R50 Experts by 1.2% absolute points in accuracy, improving in all categories. We explore this more thoroughly in Appendix C.7.

Combining upstream and downstream diversity helps: As discussed in Section 2.3.1, we combine upstream and downstream diversity. The simple approach of thresholding by kNN accuracy works well for choosing the balance between the two at fixed training budget. For R50s, adding augmentations yields a further 0.8% gain. The number of experts chosen is shown in Appendix C.5.

4.3 THE VALUE OF NEAREST NEIGHBOUR SELECTION

kNN may possibly help: The greedy ensemble algorithm is not perfect, and with such a small validation set it is prone to overfit. When all upstream JFT R50 experts are fine-tuned and passed to the greedy algorithm, test performance drops slightly. We further explore this in Appendices C.4, C.9.

It can compare models of different sizes: Overall, larger models perfom better at transfer (Kolesnikov et al., 2019). Per-dataset, this is not the case; e.g. we found R34 experts were best on structured tasks. One may expect kNN selection or the greedy algorithm to be biased towards selecting larger architectures. The final ensembles instead use a mix of scales. The R18/R34/R50 experts ensemble improves on just R50s by 0.4%, indicating possible benefits; more discussion is in Appendix C.7.

Can filter a very large pool of models: When selecting only 15 pre-trained models from over 2000 candidates (different architecture sizes and upstream datasets), the overall VTAB performance (*All Experts* in Table 3 is similar to only selecting from ResNet-101s. This highlights the remarkable robustness of our model selection. These results are broken down further in Appendix C.8.

Mirroring Puigcerver et al. (2020), we have shown kNN to be a cheap yet successful way of selecting models. It is not perfect - when combining pools, one would hope for at least a 'best of both' performance. kNN selection wasn't needed for generalists (we had 15 pre-trained models), but when combining the generalists and experts in a pool, specialised/structured performance drops slightly.

4.4 Effect of fine-tuning budget

In most experiments, the $k{\rm NN}$ picks K=15 experts. With the default 4 hyperparameters, this is a fine-tuning budget of 60 models. This is the number of models trained for a given task, and the majority of compute expenditure incurred by a practitioner, as the $k{\rm NN}$ selection/ensembling are comparatively cheap. The hyperensemble was run with the same budget. Figure 3 shows how performance drops with reduced fine-tuning budget. Interestingly, the expert ensembles are actually more robust to a reduced budget, retaining higher performance when training fewer models, indicating the $k{\rm NN}$'s usefulness as a pre-selection phase.

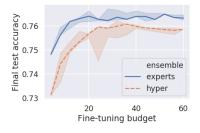


Figure 3: Effect of fine-tuning budget on ensemble VTAB $_{1K}$ performance.

4.5 Robustness to Distribution Shift

Previous work has shown ensembles help with metrics relating to uncertainty and calibration (Lakshminarayanan et al., 2017; Stickland & Murray, 2020). To assess this, we train JFT R50 HyperEnsembles and ExpertEnsembles for ImageNet classification. For the former, we use the BiT generalist; for the latter, we use the 244 experts, applying kNN to 50,000 examples from the training set to select experts. For both we use the validation set for greedy ensembling. Once the ensembles are trained and constructed, we assess them on a suite of datasets aiming to quantify robustness to distribution shift. Each dataset introduces some form of distribution shift (further details in Appendix B.2) - what we assess is the *accuracy* on these datasets. Figure 4 shows them. The expert ensembles offer a slightly better accuracy on the held out data; more importantly, they perform significantly better under distribution shift, improving over the HyperEnsembles by on average 2.2% across datasets.

5 RELATED WORK

We present literature related to the main aspects of this work. As well as previous highlighted novelties, we believe our contribution is distinguished from previous ensembling works by focusing on

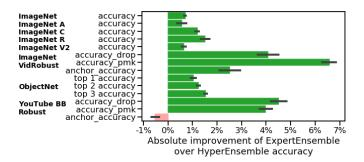


Figure 4: Expert ensembles retain higher accuracy under domain shift. Aside from the first bar, which shows test accuracy, all other bars correspond to some form of induced distribution shift, either artificially or otherwise. In all but one, we get significant boosts in accuracy compared to the HyperEnsembles.

diverse datasets with production-scale deep models (instead of demonstrative smaller architectures and datasets), limiting the training data available, and formally assessing distribution shift.

Transfer Learning. Relating to a long history of research in manifold and representation learning (Tan et al., 2018), the transfer of features learnt by deep neural networks aims to reuse the abstract features learnt on a source (upstream) dataset in order to improve performance or data efficiency on a target (downstream) dataset. Bengio (2011) studied this in the context of unsupervised pre-training, proposing a number of ways to learn and re-use the features. Many works have shown benefits of transfer relating to convergence speed (Raghu et al., 2019), generalisation (Yosinski et al., 2014), accuracy (Zhai et al., 2019) and robustness (Djolonga et al., 2020), with the latter two showing particular benefits in the low-data regime.

Ensemble Learning. Known for improving models, ensembling methods have been studied in depth in and out of deep learning academia (Seni & Elder, 2010). There are few works which study ensembles in the context of transfer learning (Acharya et al., 2012; Sun et al., 2013). Bachman et al. (2014) pre-train entire ensembles on the source data and transfer, instead of transferring individual models. Work in the low-data regime is sparser. Using an ensemble of models from multiple training checkpoints, Laine & Aila (2017) label unlabelled data to then train individual models further, improving data efficiency for CIFAR100/SVHN. For few-shot classification on a new class, Dvornik et al. (2019) construct ensembles of mean-centroid classifiers from pre-trained ResNet18s.

Deep Ensembles. Lakshminarayanan et al. (2017) show that a simple approach of adversarially training multiple randomly initialised models from scratch and ensembling them yielded models with strong predictive uncertainty and calibration. Wenzel et al. (2020) showed that hyperensembles, which vary random initialisations *and* hyperparameters, outperform these deep ensembles.

On Constructing Ensembles. A key part of our algorithm is the use of the kNN to narrow down candidate pre-trained models into a relevant subset. Caruana et al. (2004) was arguably the seminal work studying how to select an optimal ensemble from a set of candidate models. A number of works extend AutoML frameworks (He et al., 2019) to explicitly optimise both the ensembling method and the members to maximise overall performance (Wistuba et al., 2017; Xavier-Júnior et al., 2018).

6 Conclusions

We have studied simple ways of creating performant ensembles with a limited amount of data. Overall, ensembles dramatically outperform their single-model counterparts. We show that diversity from upstream pre-training results in better ensembles than diversity induced downstream, regardless of whether this upstream diversity comes from pre-training multiple generalist models with different initialisations, using different architectures or specialisation via pre-training on different data. We demonstrate the efficacy of the nearest-neighbours classifier as an easily calculated discriminator between different pre-trained models, and even as a way to decide how many models to try on a downstream task, leading to convenient ways to combine both upstream and downstream diversity.

These ensembles achieve SOTA performance on the Visual Task Adaptation Benchmark at a significantly smaller inference cost, while also outperforming ensemble approaches relying on downstream diversity. They also exhibit higher robustness to domain shift as assessed by ImageNet variants.

There are many interesting avenues for future work. All our considered models were pre-trained in a supervised fashion, and this should certainly be extended to include other forms of pre-training. This

approach of combining different pre-trained models is highly complimentary with efforts which train ensembles end-to-end with diversity-encouraging losses, such as those in Lee et al. (2015) and Webb et al. (2019). Lastly, works such as Batch Ensembles (Wen et al., 2020) and Parameter Superposition (Cheung et al., 2019) systematically decompose network parameters to compactly train ensembles. For pre-trained models with the same architecture, weights could be deconstructed to initialise those methods so as to benefit from transfer learning and make them feasible in the low-data regime.

REFERENCES

- Ayan Acharya, Eduardo R. Hruschka, Joydeep Ghosh, and Sreangsu Acharyya. Transfer learning with cluster ensembles. In *ICML Workshop on Unsupervised and Transfer Learning*, 2012.
- Philip Bachman, Ouais Alsharif, and Doina Precup. Learning with pseudo-ensembles. In *Neural Information Processing Systems (NeurIPS)*, 2014.
- Andrei Barbu, David Mayo, Julian Alverio, William Luo, Christopher Wang, Dan Gutfreund, Josh Tenenbaum, and Boris Katz. Objectnet: A large-scale bias-controlled dataset for pushing the limits of object recognition models. In *International Conf. on Machine Learning (ICML)*, 2019.
- Yoshua Bengio. Deep learning of representations for unsupervised and transfer learning. In *ICML Unsupervised and Transfer Learning Workshop*, 2011.
- Rich Caruana, Alexandru Niculescu-Mizil, Geoff Crew, and Alex Ksikes. Ensemble selection from libraries of models. In *International Conference on Machine Learning (ICML)*, 2004.
- Gong Cheng, Junwei Han, and Xiaoqiang Lu. Remote sensing image scene classification: Benchmark and state of the art. *Proceedings of the IEEE*, 105(10):1865–1883, Oct 2017.
- Brian Cheung, Alex Terekhov, Yubei Chen, Pulkit Agrawal, and Bruno Olshausen. Superposition of many models into one. In *Neural Information Processing Systems (NeurIPS)*, 2019.
- Mircea Cimpoi, Subhransu Maji, Iasonas Kokkinos, Sammy Mohamed, and Andrea Vedaldi. Describing textures in the wild. In *Computer Vision and Pattern Recognition (CVPR)*, 2014.
- Jia Deng, Wei Dong, Richard Socher, Li-Jia Li, Kai Li, and Fei-Fei Li. ImageNet: A large-scale hierarchical image database. In *Computer Vision and Pattern Recognition (CVPR)*, 2009.
- Guneet S. Dhillon, Pratik Chaudhari, Avinash Ravichandran, and Stefano Soatto. A baseline for few-shot image classification. In *International Conf. on Learning Representations (ICLR)*, 2020.
- Josip Djolonga, Jessica Yung, Michael Tschannen, Rob Romijnders, Lucas Beyer, Alexander Kolesnikov, Joan Puigcerver, Matthias Minderer, Alexander D'Amour, Dan Moldovan, Sylvain Gelly, Neil Houlsby, Xiaohua Zhai, and Mario Lucic. On robustness and transferability of convolutional neural networks. *arXiv*:2007.08558, 2020.
- Nikita Dvornik, Cordelia Schmid, and Julien Mairal. Diversity with cooperation: Ensemble methods for few-shot classification. In *International Conference on Computer Vision (ICCV)*, 2019.
- FAIR. PyTorch Hub, 2019. URL https://pytorch.org/hub/.
- Stanislav Fort, Huiyi Hu, and Balaji Lakshminarayanan. Deep ensembles: A loss landscape perspective. arXiv:1912.02757, 2019.
- Andreas Geiger, Philip Lenz, and Raquel Urtasun. Are we ready for autonomous driving? the kitti vision benchmark suite. In *Computer Vision and Pattern Recognition (CVPR)*, 2012.
- Google. TensorFlow Hub, 2018. URL https://tfhub.dev/.
- Xin He, Kaiyong Zhao, and Xiaowen Chu. AutoML: A survey of the state-of-the-art. *arXiv:1908.00709*, 2019.
- Patrick Helber, Benjamin Bischke, Andreas Dengel, and Damian Borth. EuroSAT: A novel dataset and deep learning benchmark for land use and land cover classification. *IEEE Journal of Selected Topics in Applied Earth Observations and Remote Sensing*, 12(7):2217–2226, 2019.

- Dan Hendrycks and Thomas Dietterich. Benchmarking neural network robustness to common corruptions and perturbations. In *International Conf. on Learning Representations (ICLR)*, 2019.
- Dan Hendrycks, Kevin Zhao, Steven Basart, Jacob Steinhardt, and Dawn Song. Natural adversarial examples. *arXiv*:1907.07174, 2019.
- Dan Hendrycks, Steven Basart, Norman Mu, Saurav Kadavath, Frank Wang, Evan Dorundo, Rahul Desai, Tyler Zhu, Samyak Parajuli, Mike Guo, Dawn Song, Jacob Steinhardt, and Justin Gilmer. The many faces of robustness: A critical analysis of out-of-distribution generalization. *arXiv:2006.16241*, 2020.
- Justin Johnson, Bharath Hariharan, Laurens van der Maaten, Fei-Fei Li, C Lawrence Zitnick, and Ross Girshick. CLEVR: A diagnostic dataset for compositional language and elementary visual reasoning. In *Computer Vision and Pattern Recognition (CVPR)*, 2017.
- Kaggle and EyePacs. Kaggle diabetic retinopathy detection, 2015. URL https://www.kaggle.com/c/diabetic-retinopathy-detection/data.
- Alexander Kolesnikov, Lucas Beyer, Xiaohua Zhai, Joan Puigcerver, Jessica Yung, Sylvain Gelly, and Neil Houlsby. Big transfer (BiT): General visual representation learning. *arXiv:1912.11370*, 2019.
- Alex Krizhevsky. Learning multiple layers of features from tiny images. Technical report, University of Toronto, 2009.
- Samuli Laine and Timo Aila. Temporal ensembling for semi-supervised learning. In *International Conference on Learning Representations (ICLR)*, 2017.
- Balaji Lakshminarayanan, Alexander Pritzel, and Charles Blundell. Simple and scalable predictive uncertainty estimation using deep ensembles. In *Neural Information Processing Systems* (*NeurIPS*), 2017.
- Yann LeCun, Fu Jie Huang, and Léon Bottou. Learning methods for generic object recognition with invariance to pose and lighting. In *Computer Vision and Pattern Recognition (CVPR)*, 2004.
- Stefan Lee, Senthil Purushwalkam, M. Cogswell, David J. Crandall, and Dhruv Batra. Why M heads are better than one: Training a diverse ensemble of deep networks. *arXiv:1511.06314*, 2015.
- Fei-Fei Li, Rob Fergus, and Pietro Perona. Learning generative visual models from few training examples: An incremental Bayesian approach tested on 101 object categories. *Computer Vision and Pattern Recognition Workshop*, 2004.
- Loic Matthey, Irina Higgins, Demis Hassabis, and Alexander Lerchner. dSprites: Disentanglement testing sprites dataset, 2017. URL https://github.com/deepmind/dsprites-dataset/.
- Yuval Netzer, Tao Wang, Adam Coates, Alessandro Bissacco, and Andrew Y. Ng. Reading digits in natural images with unsupervised feature learning. In NIPS Workshop on Deep Learning and Unsupervised Feature Learning 2011, 2011.
- Behnam Neyshabur, Hanie Sedghi, and Chiyuan Zhang. What is being transferred in transfer learning? *arXiv*:2008.11687, 2020.
- Jiquan Ngiam, Daiyi Peng, Vijay Vasudevan, Simon Kornblith, Quoc V. Le, and Ruoming Pang. Domain adaptive transfer learning with specialist models. *arXiv:1811.07056*, 2018.
- Maria-Elena Nilsback and Andrew Zisserman. A visual vocabulary for flower classification. In *Computer Vision and Pattern Recognition (CVPR)*, 2006.
- Omkar M. Parkhi, Andrea Vedaldi, Andrew Zisserman, and C. V. Jawahar. Cats and dogs. In *Computer Vision and Pattern Recognition (CVPR)*, 2012.
- Joan Puigcerver, Carlos Riquelme, Basil Mustafa, Cedric Renggli, André Susano Pinto, Sylvain Gelly, Daniel Keysers, and Neil Houlsby. Scalable transfer learning with expert models. *arXiv:2009.13239*, 2020.

- Maithra Raghu, Chiyuan Zhang, Jon Kleinberg, and Samy Bengio. Transfusion: Understanding transfer learning for medical imaging. In *Neural Information Processing Systems (NeurIPS)*, 2019.
- Esteban Real, Jonathon Shlens, Stefano Mazzocchi, Xin Pan, and Vincent Vanhoucke. YouTube-BoundingBoxes: A large high-precision human-annotated data set for object detection in video. In *Computer Vision and Pattern Recognition (CVPR)*, 2017.
- Benjamin Recht, Rebecca Roelofs, Ludwig Schmidt, and Vaishaal Shankar. Do ImageNet classifiers generalize to ImageNet? In *International Conference on Machine Learning (ICML)*, 2019.
- Giovanni Seni and John F Elder. *Ensemble methods in data mining: improving accuracy through combining predictions*. Morgan & Claypool Publishers, 2010.
- Vaishaal Shankar, Achal Dave, Rebecca Roelofs, Deva Ramanan, Benjamin Recht, and Ludwig Schmidt. Do image classifiers generalize across time? In ICML Workshop on Deep Phenomena, 2019.
- As a Cooper Stickland and Iain Murray. Diverse ensembles improve calibration. *arXiv:2007.04206*, 2020.
- Chen Sun, Abhinav Shrivastava, Saurabh Singh, and Abhinav Gupta. Revisiting unreasonable effectiveness of data in deep learning era. In *International Conf. on Computer Vision (ICCV)*, 2017.
- Shiliang Sun, Zhijie Xu, and Mo Yang. Transfer learning with part-based ensembles. In *Multiple Classifier Systems*, 2013.
- Chuanqi Tan, Fuchun Sun, Tao Kong, Wenchang Zhang, Chao Yang, and Chunfang Liu. A survey on deep transfer learning. In *International Conf. on Artificial Neural Networks (ICANN)*, 2018.
- Bastiaan S. Veeling, Jasper Linmans, Jim Winkens, Taco Cohen, and Max Welling. Rotation equivariant CNNs for digital pathology. In *Medical Image Computing and Computer Assisted Intervention (MICCAI)*, 2018.
- Andrew M. Webb, Charles Reynolds, Wenlin Chen, Henry Reeve, Dan-Andrei Iliescu, Mikel Lujan, and Gavin Brown. To ensemble or not ensemble: When does end-to-end training fail? In *Computer Vision and Pattern Recognition (CVPR)*, 2019.
- Yeming Wen, Dustin Tran, and Jimmy Ba. Batchensemble: An alternative approach to efficient ensemble and lifelong learning. In *International Conf. on Learning Representations (ICLR)*, 2020.
- Florian Wenzel, Jasper Snoek, Dustin Tran, and Rodolphe Jenatton. Hyperparameter ensembles for robustness and uncertainty quantification. *arXiv:2006.13570*, 2020.
- Martin Wistuba, Nicolas Schilling, and Lars Schmidt-Thieme. Automatic Frankensteining: Creating complex ensembles autonomously. In *International Conference on Data Mining*, 2017.
- João C. Xavier-Júnior, Alex A. Freitas, Antonio Feitosa-Neto, and Teresa B. Ludermir. A novel evolutionary algorithm for automated machine learning focusing on classifier ensembles. In *Brazilian Conference on Intelligent Systems (BRACIS)*, 2018.
- Jason Yosinski, Jeff Clune, Yoshua Bengio, and Hod Lipson. How transferable are features in deep neural networks? In *Neural information processing systems (NeurIPS)*, 2014.
- Xiaohua Zhai, Joan Puigcerver, Alexander Kolesnikov, Pierre Ruyssen, Carlos Riquelme, Mario Lucic, Josip Djolonga, Andre Susano Pinto, Maxim Neumann, Alexey Dosovitskiy, Lucas Beyer, Olivier Bachem, Michael Tschannen, Marcin Michalski, Olivier Bousquet, Sylvain Gelly, and Neil Houlsby. A large-scale study of representation learning with the visual task adaptation benchmark. *arXiv*:1910.04867, 2019.

A TRAINING DETAILS

A.1 Pretraining pre-trained models

Architectures: The ResNet architectures used is *ResNetV2*, with batch norm replaced by group norm and weight standardisation used in the convolutions, as in Kolesnikov et al. (2019). We consider 18, 34, 50 and 101 layer models.

Datasets: As mentioned, we use JFT-300M and ImageNet21k as our pretraining datasets. We split these datasets into subsets following the protocol set in Puigcerver et al. (2020), where a generalist model is finetuned for 2 epochs on each subset of the pretraining dataset. We repeat this for 18, 34 and 101 layer ResNets on JFT.

Training: For the vast majority of pre-trained models in this work, models were pre-trained by taking a generalist model and fine-tuning it for 2 epochs on a subset of the pretraining data. We also consider training architectures from scratch on subsets of the pre-training data; these generally performed slightly worse, but are included in the 'All Experts' pool. We pre-train models with the same settings described in Puigcerver et al. (2020).

A.1.1 VTAB: FINETUNING PRE-TRAINED MODELS

For both generalist and expert models, pre-trained models are trained on a target dataset by adding a new dense layer at the head, with units equal to the number of classes of the output space. All models were trained using SGD with momentum, with the momentum parameter set to 0.99. They were trained on Google Cloud TPUv3s with batch size 512.

Preprocessing

We use the task-specific preprocessing suggested by BiT-HyperRule (Kolesnikov et al., 2019); this dictates resolutions (pre and post crop) and whether to flip left/right. Except for AugEnsembles, we do not use MixUp as they do. For all methods, we train 3 models on each task in order to give rough confidence intervals. As we explore training large numbers of models, it was not computationally feasible to train more.

Default Hyperparameter Sweep

Unless hyperparameters are sampled as in Appendix A.2, models undergo a default sweep of parameters on the target dataset. For ExpertEnsembles, this means each feature extractor was fine-tuned 4 times on the downstream dataset. For AugEnsembles, it means for a given randomly sampled augmentation setting, the generalist model was fine-tuned 4 times on the downstream dataset. This default sweep is the product of two learning rates (0.1 and 0.01) and two schedule lengths (2500 and 10000 steps). For the schedule, we use an exponential step decay schedule; it warms-up linearly for 20% of the schedule, then decays by a factor of 0.1 at each subsequent 20% interval.

A.2 TRAINING HYPERENSEMBLES

As discussed, our hyper ensembles start with a single pre-trained generalist model - in this case, either a BiT-L or BiT-M ResNet-50x1, which were pretrained on JFT and ImageNet21k respectively. We use the random hyperparameter search space defined in Kolesnikov et al. (2019), which we recount here for convenience:

- Weight decay to init $\sim \text{LogUniform}(1 \times 10^{-6}, 1 \times 10^{-1})$
- Dropout rate $\sim \text{Uniform}(0.0, 0.5)$
- Learning rate $\sim \text{LogUniform}(1 \times 10^{-4}, 1 \times 10^{-1})$
- Schedule length \sim Choice(500, 1k, 2k, 5k, 8k, 16k)

A.3 TRAINING AUGENSEMBLES

Similar to the hyper-ensembles, the AugEnsembles start with a single pre-trained generalist model. For all augmentations, the final resolution for each dataset is that defined by the BiT-HyperRule in (Kolesnikov et al., 2019), and we rescale intensities to have a range of -1.0 to 1.0. Note that augmentations themselves are random from image to image, e.g. the color distortion augmentations

will apply different magnitudes of distortions (hence why for a fixed augmentation setting, there is still benefit to diversity). We sample whether or not to include these distortions and the parameters of these distortions themselves (e.g. distortion level). We randomly sample augmentations as so:

- Choose between inception crop and random crop
 - If random crop: Sample initial resolution \sim Uniform(1.05, 1.30) \times the final resolution
- If flipping left-right is mandated in the BiT-HyperRule, choose to flip with probability 50%.
- (For non artificial datasets), apply each of the following color distortions with probability 50%:
 - Random additive brightness modulation. Adds to all channels some $\delta \sim \text{Uniform}(-\delta_{\text{max}}, -\delta_{\text{max}})$. We sampled $\delta_{\text{max}} \sim \text{Uniform}(0.01, 0.2)$
 - Random additive hue modulation. Adds to the Hue value in HSV space some value $\delta \sim \text{Uniform}(-\delta_{\text{max}}, -\delta_{\text{max}})$. We sampled $\delta_{\text{max}} \sim \text{Uniform}(0.01, 0.2)$
 - Random multiplicative saturation modulation.

 Multiplies Saturation channel in HSV by a factor $s \sim \text{Uniform}(s_{\min}, s_{\max})$.

 We sampled $s_{\min} \sim \text{Uniform}(0.25, 0.75)$, $s_{\max} \sim \text{Uniform}(2 \times s_{\min}, 4 \times s_{\min})$
 - Random multiplicative contrast modulation.

 Multiplies per-channel standard deviation by a factor $s \sim \text{Uniform}(s_{\min}, s_{\max})$.

 We sampled $s_{\min} \sim \text{Uniform}(0.25, 0.75), s_{\max} \sim \text{Uniform}(2 \times s_{\min}, 4 \times s_{\min})$
- Apply mixup with probability 50%
 - If mixup is applied, sample α parameter \sim Uniform(0.01, 0.2)

Note that we did not apply color distortion to datasets which were artificially generated, e.g. dSprites, as that results in significantly worse performance. That being said, it is not clear what augmentations to use for such datasets. We found the greatest gains from this method to be on specialised datasets. We suspect this is because the default augmentations specified by the BiT HyperRule are not well suited for such datasets; in particular, we found PatchCamelyon benefited the most from different augmentations.

For both augmentation ensembles and hyper ensembles, we checked that the models finetuned on each dataset had a roughly similar distribution of validation accuracies as expert models in order to ascertain these were fair ways of generating models.

A.4 IMAGENET: TRAINING MODELS

Data: We use 96% of the train data for training individual models and the remaining 4% for constructing ensembles. We report numbers on the official validation split.

Preprocessing: During training we resize to 512×512 pixel images, then randomly crop to 480×480 , and also randomly flip images horizontally. At evaluation time we simply resize images to 480×480 pixel. We train five random trials of each approach.

Training: We train on Cloud TPUv3s with a batch size of 512, using SGD with Momentum as for VTAB models, with momentum parameter set to 0.99. For the ExpertEnsembles, we use the two learning rates from the default hyperparameter sweep above (0.1 and 0.01), but now use two longer schedules (10k and 20k steps). For the HyperEnsembles, we use the same hyperparameter search space defined in Appendix A.2, but we explore longer schedules of length 10k, 15k, 20k, 25k and 30k steps.

B EVALUATION DETAILS

B.1 THE VISUAL TASK ADAPTATION BENCHMARK (VTAB)

The Visual Task Adaptation Benchmark consists of 19 tasks. They are split into three categories:

- Natural tasks CalTech101 (Li et al., 2004) · CIFAR100 (Krizhevsky, 2009) · Street View House Numbers (SVHN Netzer et al. (2011)) · Describable Textures (DTD Cimpoi et al. (2014)) · Oxford Flowers (Nilsback & Zisserman, 2006) · Oxford Pets (Parkhi et al., 2012) These tasks contain 'classical' natural real-world images obtained with a camera.
- Specialised tasks EuroSAT (Helber et al., 2019) · Diabetic Retinopothy (Kaggle & EyePacs, 2015) PatchCamelyon (Veeling et al., 2018) · Remote Sensing Image Scene Classification (RESISC Cheng et al. (2017)) These are datasets of arguably 'natural' images which were captured with specialised photographic equipment.
- Structured datasets DeepMind Lab (Object distance prediction Zhai et al. (2019)) · SmallNOrb (Azimuth & Elevation prediction LeCun et al. (2004) CLEVR (Counting & Distance prediction Johnson et al. (2017) · Kitti (Vehicle distance prediction Geiger et al. (2012)) · dSprites (pixel location & orientation prediction Matthey et al. (2017)) These assess understanding of scene structure in some way, predominately from synthetic environments. Example tasks include 3D depth estimation and counting.

Validation Performance.

In order to facilitate in-depth study without over-evaluation on the test data, for some plots in the appendix we explore ensemble behaviour on validation data. In this context, given candidate models which have been finetuned on the 800 datapoints, we require data to a) make ensembling decisions (e.g. for the greedy algorithm) and b) evaluate ensemble performance. We partition the 200 validation points into an 80/20 split, using 160 points to make ensembling decisions and 40 for evaluation. We use k-fold cross validation with k=15, comparing final mean accuracy across iterations and datasets. We generally found that this was representative; i.e. ranking of models according to this setup was the same as for evaluation on the test set.

B.2 IMAGENET ROBUSTNESS VARIANTS

Given ensembles trained on ImageNet, we assess models using the suite of ImageNet variants collected in Djolonga et al. (2020). Chiefly speaking, these variants induce some kind of distribution shift on the input images while still retaining the same label space.

- **ImageNet Corrupted** (*ImageNet-C* (Hendrycks & Dietterich, 2019)) The original ImageNet images, with artificial corruptions such as blur and snow applied.
- Re-collected data These datasets consist of data that was re-collected and labelled with ImageNet labels. ImageNet trained classifiers usually experience an accuracy decrease on these datasets.
 - ImageNet Adversarial (*ImageNet-A* (Hendrycks et al., 2019)) Collection of new data which ResNet-50 models failed to classify.
 - ImageNet-R (Hendrycks et al., 2020) Collection of cartoons/art/tatoos/toys etc with original ImageNet labels, which ResNet-50 models failed to classify.
 - ImageNet-v2 (Recht et al., 2019) Data recollected in a method that closely mimics the original protocol as best as possible.
 - ObjectNet (Barbu et al., 2019) Collection of data with controls for backgrounds, rotation and imaging viewpoint.
- Video datasets These datasets consist of videos where the frames are labelled with ImageNet classes. In these dataset, as well as the accuracy of the frames, the pm-k metric is introduced, whereby given an anchor frame, a classifier is only considered correct if it classifies the surrounding 2k+1 frames correctly.
 - YouTube Bounding Boxes (YTBB (Real et al., 2017; Shankar et al., 2019)
 - ImageNet Vidrobust (Deng et al., 2009; Shankar et al., 2019)

C ABLATIONS AND EXPERIMENTAL ANALYSIS

C.1 From-scratch approaches are not competitive in the low-data regime

All across the transfer-learning literature there is clear evidence that as the number of available samples for training decreases, the less competitive approaches based on training from scratch become. To demonstrate that also happens when using ensembles we constructed HyperEnsembles starting from a random-initialization and from generalist pre-trained model and evaluate them in VTAK-1K. Figure 5 shows the result - training from scratch is hopeless. Even while ensembling many models, it can't compete with a single fine-tuned strong generalist.

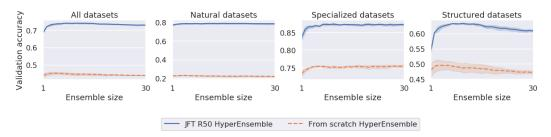


Figure 5: VTAB_{1K} validation accuracy of *HyperEnsembles* trained from scratch and *HyperEnsembles* trained from a generalist pre-trained model (JFT-R50).

C.2 Number of models being picked

Due to the greedy algorithm, different numbers of models are chosen for different datasets. We show in Table 4 the number of experts chosen for each; in particular we note that on structured datasets, where there are less relevant models from pre-training, it tends to use a large number of models. We note also that typically there is no significant difference in the number of models being picked by different methods.

C.3 RANDOM VS FILTERING PRE-TRAINED MODELS

It is possible that the use of experts, or generalists, is simply the transfer learning equivalent of random initialisation - i.e. that diversity in initialisation for the sake of diversity in initialisation is

Table 4: Median number of experts chosen by each method for each dataset. All are pre-trained on JFT, and all are based on ResNet-50 architectures unless otherwise specified

	mean	caltech101 cifar100 dtd dtd language language sun397 svhn	camelyon eurosat resisc45	clever.count clever.closest dmlab dsprites.xpos kitti smallnorb.azmth smallnorb.elev
D SeedEnsemble	9.4	5 11 15 2 3 4 10	10 8 13 15	4 15 15 3 15 10 11 15
D AugEnsemble	8.2	3 7 13 2 8 4 7	8 5 6 10	3 7 15 10 11 8 15 14
D HyperEnsemble	9.1	10 13 12 2 8 10 10	13 8 8 8	8 11 10 4 7 6 14 12
U Experts	9.6	4 10 14 1 9 3 11	8 11 12 14	4 14 14 3 13 14 14 14
U Generalists	10.9	5 12 15 1 13 14 13	13 9 7 15	5 12 15 3 14 11 15 15
U Gen+Experts	9.3	5 8 14 1 6 4 13	8 8 11 14	4 14 14 3 9 14 14 14
U R18/34/50 Exp.	9.1	3 10 14 1 6 3 11	8 7 11 14	4 11 14 2 13 14 14 14
U R101 Experts	9.7	6 9 14 1 10 5 10	8 8 11 14	6 13 14 2 11 13 14 13
C HyperExperts	9.9	5 13 15 1 4 7 13	12 9 12 15	2 14 15 2 8 11 15 15
C AugExperts	10.3	4 8 15 1 9 7 15	9 9 8 15	5 15 15 4 11 15 15 15

enough to yield performant models. Figure 6 shows this is not the case. All categories perform worse, though it is particularly notable in Natural datasets where the ensembles lose the edge of relevant pre-training.

Following from the results of Puigcerver et al. (2020), it is clear that the choice of expert is important in the low-data regime. The final results are much more significantly influenced by the initalisation, and transfer from pre-training, than when more data is available. Less suited pre-trained models will lead to lower accuracy and ultimately drag down the predictive power of the entire ensemble, hence why when suitability of pre-trained models varies significantly, the kNN becomes much more valuable.

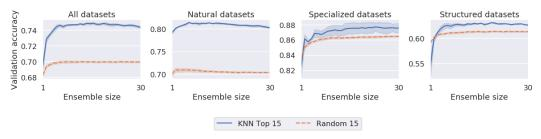


Figure 6: Comparison of ensembles created from diversity generated via a random selection of pre-trained models vs using kNN to filter pre-trained models. Diverse initialisations alone are not enough; we require individually competitive models.

C.4 EVALUATING FILTERING WITH kNN

To evaluate the performance of using kNN as a strategy to narrow down a set of pre-trained models, we computed the ensemble test performance on VTAB_{1K} using the 244 JFT R50 pre-trained experts with the following strategies:

Brute + Greedy Ensemble: finetune each of the 244 available pre-trained models using the default sweep (4 hyper-parameters). The 976 obtained models are then used to build an ensemble of 15 models using the greedy algorithm.

k**NN top 15 + Greedy Ensemble**: use k**NN** to select 15 out of the 244 available pre-trained models. The 15 models are finetuned 4 times obtaining 60 models that are then used to build an ensemble of 15 models using the greedy algorithm.

kNN + Threshold Ensemble: use kNN to select a number (≤ 15) of pre-trained models per task using the threshold approach described in Section 2.3.1. Each selected models is finetuned 4 times with the default sweep and the one with the best validation accuracy is used in the final ensemble.

The results in Table 5 show that $k{\rm NN}$ filtering was effective at reducing the number of models without drop in VTAB_{1K} accuracy. Note also that $k{\rm NN}$ based approaches were able to reduce the noise from the 244 models so that the final ensemble (computed over the validation score) obtained better test accuracy for the natural datasets where we expect to exist clear experts among the models. This conclusion is made stronger by the fact that the $k{\rm NN}$ + Threshold Ensemble was also able to beat the brute approach.

Table 5: VTAB_{1K} test accuracy of different selection and ensemble strategies. Note that *Brute* + *Greedy Ensemble* requires finetuning 976 models per task whether the others require 60 or less.

	VTAB _{1K}	Natural	Specialised	Structured
Brute + Greedy Ensemble	76.20	81.17	85.46	67.22
kNN top 15 + Greedy Ensemble	76.41	82.20	85.55	66.79
kNN + Threshold Ensemble	76.45	82.00	85.90	66.87

C.5 FILTERING UPSTREAM DIVERSITY

We presented the use of a simple heuristic to decide how many pre-trained models we should finetune on a given task. The remaining fine-tuning budget can then be used for a hyperparameter sweep or varying augmentations; we showed that there were significant gains to be had from doing this. Figure 7 shows the number of experts kept for each dataset using a threshold of $\tau = 98\%$.

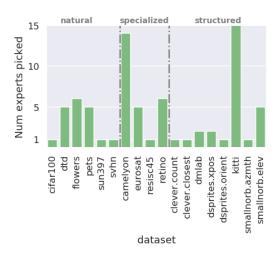


Figure 7: Number of pre-trained models picked by thresholding JFT R50 experts with $\tau = 98\%$

C.6 GREEDY PRE-TRAINED MODEL SELECTION

We experimented with a variant of the $k{\rm NN}$ selection which aimed to pick pre-trained models that would ensemble well together (Greedy), as opposed to picking pre-trained models which are independently accurate (top-K). The effect of this for JFT and ImageNet21k ResNet-50 experts is shown in Figure 8. The greedy approach does not give any clear benefits, and we found at test time it resulted in a small drop in performance. We suspect this is due to the small amount of data the $k{\rm NN}$ is making decisions based off.

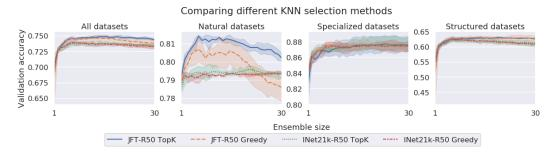


Figure 8: Comparison of greedy kNN and top-K kNN selection.

C.7 SELECTING FROM MULTIPLE SCALES OF PRE-TRAINED MODELS

Figure 9 shows validation accuracy performance of ensembles of different architecture sizes. Firstly, we note again that to some extent, performance gains stack with architecture size. Secondly we note that the larger architectures are not always better; for instance, the ResNet-34s perform significantly better than others on structured datasets. Lastly, when considering the 'All' line — where the kNN selected from experts pretrained at all four architecture scales – we would hope it performs as well as the best alternative line. To some extent it does, but it does not always get it right.

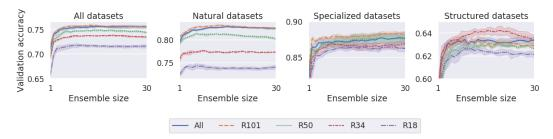


Figure 9: Expert ensembles created from pretraining on JFT subsets at architecture scales. 'All' indicates an ExpertEnsemble where the kNN selected from all architecture sizes.

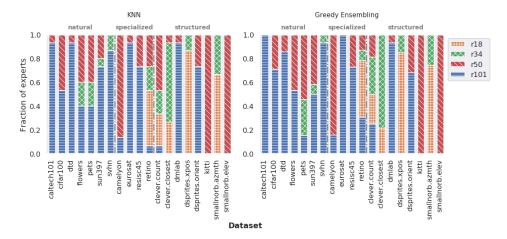


Figure 10: Experts selected when picking from JFT ResNet experts with 18, 34, 50 and 101 layers

One may expect that the typically higher performing ResNet-101s (Kolesnikov et al., 2019) would be heavily favoured by the kNN algorithm; or failing that, after finetuning on the dataset, would be more performant on the validation set and therefore favoured by the greedy algorithm. Interestingly - on both fronts - this is not the case. The approach is often creating ensembles of diverse architectures scales. We discuss further in Appendix C.8, but it is not clear there is always a clear gain from such diversity. In fact, we see here the kNN is not picking as many R34 experts as it should be, despite their clear superiority after fine-tuning; this may be due to comparing features with different dimensions (ResNet-18s and 34s produce 512 dimension features, whereas ResNet-50 and 101 produce 2048 dimensional features), and we suspect using a different distance metric (e.g. cosine distance instead of Euclidean) may have alleviated this.

C.8 Subset selection from a very large pool

For the majority of our experiments, the $k{\rm NN}$ picked K=15 feature extractors from a pool of 244 (for JFT experts) or 50 (for ImageNet21k experts). Intuitively, the larger the pool of candidate feature extractors is, the harder the job for the $k{\rm NN}$; and it is clear from the marginal drop in performance when combining the two pools of feature extractors that the task of subset selection will become harder as more candidates are added.

We consider what happens in the extreme limit - as discussed in Appendix A.1, as well as the 50 ImageNet21k experts, we trained 4 different architectures of ResNet on 244 different slices of JFT with 2 different pretraining methods (fine-tuning from a generalist and training from scratch). This gives us a total of 2002 experts in our pool. Figure 11 shows the experts picked from this pool. Notably, once again, both the kNN and the greedy algorithm pick a diverse selection of models. There are some peculiarities; e.g. for some datasets, ImageNet21k-trained experts perform better as a kNN classifier, whereas the JFT experts are better after finetuning, raising issues when using the former as a proxy for the latter.

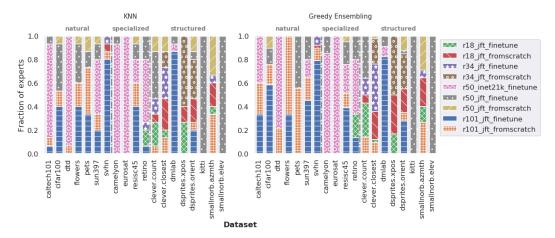


Figure 11: Experts selected when picking from all available feature extractors.

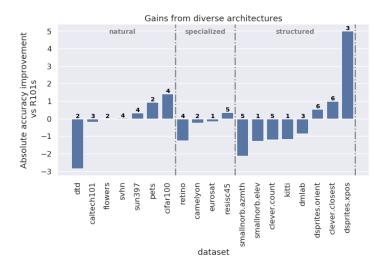


Figure 12: Test performance of experts selected from all feature extractors vs. those only selected from R101s. Numbers show the number of unique 'types' of experts picked; e.g. for dtd, the final ensemble contains ResNet-50s trained on ImageNet21k and ResNet-101s trained on JFT. There is no clear correlation between the number of unique expert types (a form of diversity) and the accuracy.

The interesting question is: are we benefiting from diverse architectures? We suspect a-priori that the best-performing models will be the R101 experts trained on JFT. We therefore compare the performance of the diverse expert ensembles with the R101 ones - this is shown in Figure 12. It is not immediately clear the existence of any correlation between the diversity of ensembles – in terms of architecture etc. – with the final test performance. That is not to say there is no theoretical benefit to that at all; this is obfuscated by the extra kNN stage, which means there are almost certainly more optimal combinations of different architectures/pretraining styles.

C.9 AVOIDING OVERFITTING

All ensembling approaches attempted in this paper experienced higher drops in performance from validation to the test set. It has been previously noted that, especially with small validation datasets, the ensembling process itself can overfit to the validation data (Caruana et al., 2004). We attempted a few methods to alleviate this:

Bootstrapping data: At each iteration of the greedy algorithm, we randomly bootstrap the 200 validation data points, with some proportion M (such that 200M samples are used to make ensembling decisions). This should ensure the ensembling process is not overfitting to individual data points too much, a phenomenon we observed when constructing greedy ensembles based on accuracy. This helped marginally when selecting ensembles for maximum accuracy, but we did not see any improvement when using this to select ensembles for maximum cross-entropy.

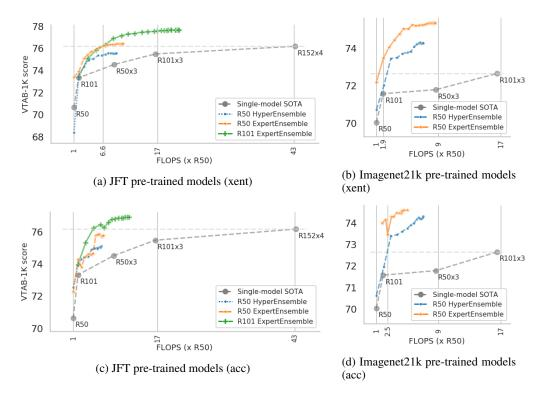


Figure 13: Effect of different greedy ensembling selection strategies. We vary the inference budget to generate ensemble curves. Note that when selecting based on accuracy, the ensembles perform better with smaller ensembles, but that performance doesn't monotonically increase with increasing budget, and overall performance is worse.

Greedy selection with replacement: Caruana et al. (2004) reported that allowing the algorithm to re-select models it had already selected reduced overfitting. The extra benefit (in our view, which is not discussed in that work) is that by weighting ensembles according to the number of times they were picked, we can use a weighted average, downweighting less performant models and potentially improving performance. In our set up unfortunately, neither of these held; it did not reduce overfitting, and weighting did not improve performance.

Ensembling to maximise cross-entropy: We initially constructed ensembles in order to maximise accuracy on the validation set. This resulted in multiple problems; with so few data points, ensembles were making decisions based on single data points (fighting for 0.5% improvement in accuracies on the 200 data point validation set). Furthermore, multiple ensembles generated by the greedy process would give the exact same validation accuracy, resulting in the need for an arbitrary tiebreaker. For all model sets, with upstream or downstream diversity, maximising cross entropy generalised better and avoided the latter problem, and was the most successful approach to avoiding over-fitting. As well as overall improving performance, we found it more reliable - when making ensembling decisions based on cross-entropy, final test performance monotonically increased with the inference budget (ensemble size). It is worth noting however that decisions made based on cross-entropy are worse for single models or smaller ensembles. With a small inference budget, we suggest optimising for accuracy. These phenomena are evident in Figure 13.

Note that Caruana et al. (2004) suggest bagging of *ensembles* - i.e. selecting multiple ensembles using different splits of the data, then combining them in one pool. We did not opt for this, as we wanted to have a fixed downstream inference budget, and it is non-trivial to ensure that when combining multiple ensembles of variable size.