Sentence Constituent-Aware Aspect-Category Sentiment Analysis with Graph Attention Networks

Yuncong $\operatorname{Li}^{1(\star)}$, Cunxiang $\operatorname{Yin}^{1(\star)}$, and Sheng-hua $\operatorname{Zhong}^{2(\dagger)}$

 ¹ Baidu Inc., Beijing, China {liyuncong,yincunxiang}@baidu.com
 ² College of Computer Science and Software Engineering, Shenzhen University, Shenzhen, China csshzhong@szu.edu.cn

Abstract. Aspect category sentiment analysis (ACSA) aims to predict the sentiment polarities of the aspect categories discussed in sentences. Since a sentence usually discusses one or more aspect categories and expresses different sentiments toward them, various attention-based methods have been developed to allocate the appropriate sentiment words for the given aspect category and obtain promising results. However, most of these methods directly use the given aspect category to find the aspect category-related sentiment words, which may cause mismatching between the sentiment words and the aspect categories when an unrelated sentiment word is semantically meaningful for the given aspect category. To mitigate this problem, we propose a Sentence Constituent-Aware Network (SCAN) for aspect-category sentiment analysis. SCAN contains two graph attention modules and an interactive loss function. The graph attention modules generate representations of the nodes in sentence constituency parse trees for the aspect category detection (ACD) task and the ACSA task, respectively. ACD aims to detect aspect categories discussed in sentences and is a auxiliary task. For a given aspect category, the interactive loss function helps the ACD task to find the nodes which can predict the aspect category but can't predict other aspect categories. The sentiment words in the nodes then are used to predict the sentiment polarity of the aspect category by the ACSA task. The experimental results on five public datasets demonstrate the effectiveness of SCAN.³

Keywords: Aspect Category Sentiment Analysis \cdot Aspect Based Sentiment Analysis \cdot Graph Attention Network.

1 Introduction

Aspect based sentiment analysis (ABSA) [13,14,15] is a fine-grained sentiment analysis task. ABSA contains several subtasks, four of which are aspect category

^{*} Equal contribution.

[†] Corresponding author.

³ Data and code can be found at https://github.com/l294265421/SCAN

detection (ACD) detecting aspect categories mentioned in sentences, aspect category sentiment analysis (ACSA) predicting the sentiments of the detected aspect categories, aspect term extraction (ATE) identifying aspect terms presenting in sentences and aspect term sentiment analysis (ATSA) classifying the sentiments toward the identified aspect terms. While aspect categories mentioned in a sentence are from a few predefined categories and may not occur in the sentence, aspect terms explicitly appear in sentences. Fig. 1 (a) shows an example. ACD detects the two aspect categories food and service and ACSA predicts the positive and negative sentiments toward them. ATE identifies the two aspect terms "taste" and "service" and ATSA classifies the positive and negative sentiments toward them. In this paper, we concentrate on the ACSA task. The ACD task as a auxiliary is used to find aspect category-related nodes from sentence constituency parse trees for the ACSA task.

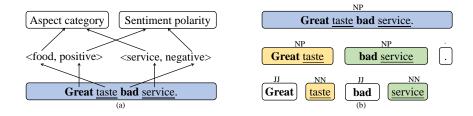


Fig. 1. (a) An example of aspect-category sentiment analysis. (b) The constituency parse tree of the sentence in (a) generated by the Berkeley Neural Parser [9]. The underlined words are aspect terms and the bold words are sentiment words.

Since a sentence usually discusses one or more aspect categories and expresses different sentiments toward them, various attention-based methods have been developed to allocate appropriate sentiment words for given aspect categories. Wang et al. [21] were the first to explore attention mechanism on the ACSA task and proposed an attention based LSTM (AT-LSTM). For a given sentence and an aspect category mentioned in the sentence, AT-LSTM first models the sentence via a LSTM model, then combines the hidden states from the LSTM with the representation of the aspect category to generate aspect category-specific word representations, finally applies an attention mechanism over the word representations to find the aspect category-related sentiment words, that are used to predict the sentiment of the aspect category. The constrained attention networks (CAN) [5] handles multiple aspect categories of a sentence simultaneously and introduces orthogonal and sparse regularizations to constrain the attention weight allocation. The aspect-level sentiment capsules model(AS-Capsules) [22] performs ACD and ACSA simultaneously, which also uses an attention mechanism to find aspect category related sentiment words and achieves state-of-theart performances on the ACSA task.

However, these models directly use the given aspect category to find the aspect category-related sentiment words, which may cause mismatching between the sentiment words and the aspect categories when an unrelated sentiment word is semantically meaningful for the given aspect category. For the example in Fig. 1, "Great" and "bad" can be used interchangeably. It is hard for attention-based methods to distinguish which word is associated with aspect category *food* or *service* among "good" and "bad". To solve the problem, The HiErarchical ATtention(HEAT) network [1] first finds the aspect terms indicating the given aspect cagegory, then finds the aspect category-related sentiment words depending on the position information and semantics of the aspect terms. Although HEAT obtains good results, to train HEAT, we additionally need to annotate the aspect terms indicating the given aspect category, which can be time-consuming and expensive.

To mitigate the mismatch problem, we propose a Sentence Constituent-Aware Network (SCAN) for aspect-category sentiment analysis which does not require any additional annotation. SCAN contains two graph attention networks (i.e. GAT for ACD and GAT for ACSA) [20] and an interactive loss function. Given a sentence, we first use the Berkeley Neural Parser [9] to generate the constituency parse tree. The two GATs generate representations of the nodes in the sentence constituency parse tree for the ACD task and the ACSA task, respectively. The GAT for ACD mainly attends to the words indicating aspect categories, while the GAT for ACSA mainly attends to sentiment words. For a given aspect category, the interactive loss function helps the ACD task to find the nodes that can predict the aspect category but can't predict other aspect categories. The sentiment words in the nodes then are used to predict the sentiment polarity of the aspect category by the ACSA task. Fig. 1 (b) shows the constituency parse tree of the sentence "Greate taste bad service.". For the aspect category *food*, SCAN first finds the yellow nodes "Greate taste" and "taste". then predict the sentiment of *food* based on the sentiment word "Great" in the node "Great taste". SCAN excludes the blue node "Great taste bad service." for food, because it can predict not only food but also service.

The main contributions of our work can be summarized as follows:

- We propose a Sentence Constituent-Aware Network (SCAN) for aspectcategory sentiment analysis, which generates representations of the nodes in constituency parse trees with graph attention networks.
- We introduce an interactive loss function, helping SCAN to exclude the nodes in constituency parse trees that can also predict other aspect categories for the given aspect category.
- The experimental results on five public datasets demonstrate the effectiveness of SCAN.

2 Related Work

2.1 Aspect-Category Sentiment Analysis

Aspect-category sentiment analysis (ACSA) aims to predict the sentiments of a sentence toward the given aspect categories. We summarize previous approaches

4 Y. Li et al.

for this task into two classes: non-attention based models and attention-based models. Given a sentence and an aspect category mentioned in the sentence, non-attention based models [17,23] directly generate the aspect category-specific sentence representation, then predict the sentiment of the aspect category based on the representation. Although some non-attention based models (e.g. BERT-pair-QA-B [17]) achieve state-of-the-art results, they don't provide reasons why they make a prediction, so, they lack interpretability.

Compared with non-attention based models, attention based models [5,7,18,21,22,26] are more interpretable. They first find aspect category-related sentiment words, then generate aspect category-specific representations based on the sentiment words. Attention mechanism was first used by Wang et al. [21] to find aspect category-related sentiment words. Jiang et al. [7] proposed new capsule networks (CapsNet and CapsNet-BERT) to model the complicated relationship between aspect categories and context, where the normalization weights and routing weights can be viewed as attention weights. CAN [5] and AS-Capsules [22] perform the ACD task and the ACSA task jointly and achieves state-of-the-art performances. However, these attention based models directly use the given aspect category to find the aspect category-related sentiment words, which may cause the mismatch problem mentioned above.

2.2 Syntax-aware Aspect-Term Sentiment Analysis

Since SCAN is, to the best of our knowledge, the first syntax-aware model for ACSA, we review some syntax-aware methods for the Aspect-Term Sentiment Analysis (ATSA) task. ATSA predicts the sentiments of the given aspect terms that occur in a sentence. Early methods for ATSC try to incorporate syntax knowledge using recursive neural networks. Dong et al. [3] first converted the dependency tree of a sentence to a binary tree. They proposed an Adaptive Recursive Neural Network (AdaRNN) that is applied on the binary tree to propagate the sentiments of words to the target node. The representation of the target node is used to predict the sentiment label of the target. Similar to aspect term. the target is a sequence of words that occur in the sentence. Phrase Recursive Neural Network (PhraseRNN) [10] makes the representation of the aspect term richer by using syntactic information from both the dependency and constituent trees of sentences. These methods that have to convert the original dependency tree into a binary tree may move modifying sentiment words farther away from the aspect term. Recently, A few researches use graph neural network [16] to incorporate syntax knowledge and achieve the state-of-the-art performance. Huang et al. [6] applied graph attention network (GAT) [20] over the dependency tree of a sentence and the representations of the nodes corresponding to aspect terms is used to predict the sentiment of the aspect terms. Zhang et al. [25] applied graph convolutional network (GCN) over the dependency tree of a sentence, then the representation of the node corresponding to the given aspect term is used to retrive aspect-related sentiment words that are used to predict the sentiment of the aspect term. Since aspect categories may not occur in sentences, these methods can't be used for the ACSA task directly.

3 Model

We first formulate the problem. There are N predefined aspect categories, $A = \{A_1, A_2, ..., A_N\}$, and M sentiment labels, $P = \{P_1, P_2, ..., P_M\}$. Given a sentence, $S = \{w_1, w_2, ..., w_n\}$, SCAN identifies the K aspect categories mentioned in the sentence, $A^S = \{A_1^S, A_2^S, ..., A_K^S\}$, $A^S \subset A$, and predicts the sentiments toward them, $P^S = \{P_1^S, P_2^S, ..., P_K^S\}$. The overall architecture of SCAN is shown in Fig. 2 (a). The modules of SCAN will be introduced in the rest of this section.

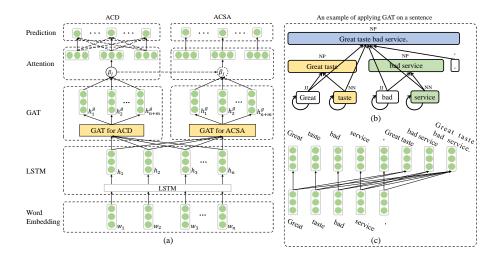


Fig. 2. (a) The overall architecture of SCAN. (b) An example of generating the graph of a constituency parse tree. (c) An example of applying GAT on the graph.

3.1 Embedding Layer

In the embedding layer, we convert the sentence S into word embeddings $E = \{e_1, e_2, ..., e_n\}$, where $e_i \in \mathbb{R}^d$ and d is the embedding dimension.

3.2 LSTM Layer

The word embeddings of the sentence are then fed into a LSTM network [4], which outputs hidden states $H = \{h_1, h_2, ..., h_n\}$. The size of the hidden state is also set to be d.

3.3 Graph Attention over Sentence Constituency Parse Trees

A graph attention network (GAT) [20] is a variant of graph neural network [16]. We apply GAT over the constituency parse trees of sentences. For the given

6 Y. Li et al.

sentence, we use the Berkeley Neural Parser [9] to generate the constituency parse tree, then construct a directed graph based on the tree. The graph contains n+mnodes, where n nodes are from the leaf nodes and m nodes from the internal nodes. In the graph, there are edges between the leaf nodes and themselves as well as their ancestor nodes. The leaves are source nodes. For the graph, where each leaf node is associated with corresponding hidden state from the LSTM layer, one GAT layer updates node representations by aggregating neighbourhood's hidden states. Fig. 2 (b) and (c) show an example of applying GAT on a sentence.

Specifically, given a node i with a hidden state h_i and its neighbours n[i] as well as their hidden states, a GAT layer updates the node's hidden state using multi-head attentions [19]. The new hidden representation h_i^g of the node i is computed by:

$$h_i^g = \prod_{l=1}^L \sigma(\sum_{j \in n[i]} \alpha_l^{ij} W_l h_j) \tag{1}$$

$$\alpha_l^{ij} = \frac{exp(f(a_l^T[W_lh_i || W_lh_j]))}{\sum_{u \in n[i]} exp(f(a_l^T[W_lh_i || W_lh_u]))}$$
(2)

where \parallel represents vector concatenation, α_l^{ij} is the attention coefficient of node i to its neighbour j in attention head l. $W_l \in R^{\frac{d}{L} \times d}$ is a linear transformation matrix for input states. σ denotes a sigmoid function. f(.) is a LeakyReLU non-linear function. $a_l \in R^{\frac{2d}{L}}$ is an attention context vector learned during training. When node i is a internal node, its hidden state h_i is a zero vector.

For simplicity, we can write such feature propagation process as

$$H^g = GAT(H, A; \Theta^g) \tag{3}$$

where $H^g \in R^{(n+m) \times d}$ is the stacked states for all nodes, $A \in R^{(n+m) \times (n+m)}$ is the graph adjacent matrix. Θ^g is the parameter set of the GAT.

We apply two different GATs on the graph for ACD and ACSA, respectively:

$$H_{ACD}^g = GAT_{ACD}(H, A; \Theta_{ACD}^g) \tag{4}$$

$$H^g_{ACSA} = GAT_{ACSA}(H, A; \Theta^g_{ACSA}) \tag{5}$$

3.4 Attention Layer

This layer takes H_{ACD}^g as input, and produces attention [24] weight vectors for all predefined aspect categories. Formally, for the *j*-th aspect category:

$$M_j = tanh(W_j H^g_{ACD} + b_j) \tag{6}$$

$$\beta_j = softmax(u_j^T M_j) \tag{7}$$

where $W_j \in \mathbb{R}^{d \times d}$, $b_j \in \mathbb{R}^d$, $u_j \in \mathbb{R}^d$ are learnable parameters, and β_j is the attention weight vector.

3.5 Prediction Layer

The attention weights are applied on H^g_{ACD} to generate aspect category-specific sentence representations for the ACD task. For the *j*-th aspect category:

$$\hat{r}_j^{ACD} = H_{ACD}^g \beta_j^T \tag{8}$$

The representation of the j-th aspect category then is used to predict all predifined aspect categories:

$$\hat{y}_{j_i}^{ACD} = sigmoid(W_i \hat{r}_j^{ACD} + b_i), i = 1, 2, .., N$$
(9)

where $W_i \in \mathbb{R}^{d \times 1}$ and $b_i \in \mathbb{R}$.

The attention weights are applied on H^g_{ACSA} to generate aspect categoryspecific sentence representations for the ACSA task. For the *j*-th aspect category:

$$\hat{y}_j^{ACSA} = softmax(W^2 ReLU(W^1(H^g_{ACSA}\beta^T_j) + b^1_j) + b^2_j)$$
(10)

where $W^1 \in \mathbb{R}^{d \times d}$, $W^2 \in \mathbb{R}^{d \times M}$, $b^1 \in \mathbb{R}^d$ and $b^2 \in \mathbb{R}^M$.

3.6 Loss

For the ACD task, the main loss function is defined by:

$$L_{ACD} = -\sum_{j=1}^{N} y_{j_j}^{ACD} log \hat{y}_{j_j}^{ACD} + (1 - y_{j_j}^{ACD}) log (1 - \hat{y}_{j_j}^{ACD})$$
(11)

The interactive loss (iLoss) we propose for the ACD task is defined by:

$$L_{iLoss} = -\frac{1}{N-1} \sum_{j=1}^{N} \sum_{i=1, i \neq j}^{N} \log(1 - \hat{y}_{j_i}^{ACD})$$
(12)

where $log(1-\hat{y}_{j_i}^{ACD})$ is a special case of $y_{j_i}^{ACD} log\hat{y}_{j_i}^{ACD} + (1-y_{j_i}^{ACD}) log(1-\hat{y}_{j_i}^{ACD})$ where $y_{j_i}^{ACD} = 0$. The iLoss punishes the SCAN when the representation of a particular aspect category can predict other aspect categories.

For the ACSA task, the loss function is defined by:

$$L_{ACSA} = -\sum_{j=1}^{K} \sum_{c \in P} y_{j_c}^{ACSA} log \hat{y}_{j_c}^{ACSA}$$
(13)

The parameters are trained by minimizing the combined loss function:

$$L(\theta) = \epsilon L_{ACD} + \eta L_{iLoss} + \mu L_{ACSA} + \lambda \left\|\theta\right\|_{2}^{2}$$
(14)

where ϵ , η and μ is the weights of the three losses, respectively. λ is the L2 regularization factor and θ contains all parameters of SCAN.

4 Experiments

4.1 Datasets

We conduct experiments on five datasets. **Rest14** is the restaurant review dataset of SemEval 2014 Task 4 [15]. Following [23], RestLarge is obtained by merging the restaurant review datasets of SemEval 2014 Task 4, SemEval-2015 Task 12 [14], and SemEval-2016 Task 5 [13]. Incompatibilities of data are fixed during merging. After aspect categories are merged, if an aspect category has both positive and negative polarities, it is assigned conflict polarity. we remove samples with conflict polarities from Rest14 and RestLarge. Since most sentences in Rest14 and RestLarge contain only one aspect category or multiple aspect categories with the same sentiment polarity, we construct Rest14-hard and **RestLarge-hard** to measure the ability of models detecting multiple different sentiment polarities of one sentence toward different aspect categories. The training set and development set of Rest14-hard (RestLarge-hard) are the same as Rest14's (RestLarge's), and the test set of Rest14-hard (RestLarge-hard) only includes the sentences in Rest14's (RestLarge's) test set containing at least two aspect categories with different sentiment polarities. MAMS-ACSA is released by Jiang et al. [7], all sentences in which contain multiple aspect categories with different sentiment polarities. Statistics of these datasets are given in Table 1.

Table 1. Statistics of the datasets.

Polarity	Rest14			Rest14-hard	RestLarge			RestLarge-hard	MAMS-ACSA		
	Train	Dev	Test	Test	Train	Dev	Test	Test	Train	Dev	Test
Pos.	855		657	21	2550	646	1553	90	1929	241	245
Neg.	733	106	222	20	928	242	710	87	2084	259	263
Neu.	430	70	94	12	438	110	172	45	3077	388	393

4.2 Implementation Details

We implement all models in Pytorch [11]. We use 300-dimentional word vectors pre-trained by GloVe [12] to initialize the word embedding vectors. The batch sizes are set to 32 for non-BERT models and 16 for BERT-based models, respectively. All models are optimized by the Adam optimizer [8]. The learning rates are set to 0.001 and 0.00002 for non-BERT models and BERT-based models, respectively. We set L = 4, $\epsilon = 1$, $\eta = 1$, $\mu = 1$, and $\lambda = 0.00001$. For SCAN-BERT, we first train SCAN to obtain the nodes weights β_j for each aspect category, SCAN-BERT then uses these weights to find aspect category-related nodes and set $\epsilon = 0$ as well as $\eta = 0$. That is, SCAN-BERT only improves the ability of SCAN that predicts the sentiments based on aspect category-specific representations. We apply early stopping in training and the patience is 10. We run all models for 5 times and report the average results on the test datasets.

4.3 Compared Methods

We compare SCAN with various baselines. (1) sentence-level sentiment analysis models: LSTM [7], TextCNN [7], BilstmAttn [7] and BERT-single [2];(2) non-BERT ACSA models: AT-LSTM [21], ATAE-LSTM [21], GCAE [23] and CapsNet [7]; (3) non-BERT joint models that perform the ACD task and the ACSA task simutaniously: As-capsule [22] and M-AT-LSTM [5]; (4) BERT based models: BERT-pair [2], BERT-pair-QA-B [17] and CapsNet-BERT [7]. We also provide the comparisons of several variants of SCAN:

SCAN -w/o iLoss removes the iLoss of SCAN.

SCAN -w/o tree removes the GAT layer of SCAN.

SCAN-BERT replaces the embedding layer and the LSTM layer in SCAN with the uncased basic pre-trained BERT.

SCAN-BERT-AVE replaces the GAT for ACSA with an average GAT in SCAN-BERT. The average GAT updates a node's hidden state with the average of the hidden states of its neighbors.

Table 2. Results of the ACSA task in terms of accuracy (%). † refers to citing from CapsNet [7]. Best scores are marked in bold.

Method	Rest14	Rest14-hard	RestLarge	RestLarge-hard	MAMS-ACSA
LSTM	80.905	47.924	78.483	45.373	46.614
TextCNN	83.556	51.698	78.235	46.790	49.056
BilstmAttn	82.158	50.189	77.994	46.119	48.568
AT-LSTM	82.672	54.717	77.609	50.298	66.436^{+}
ATAE-LSTM	82.138	56.604	78.363	52.686	70.634^{\dagger}
GCAE	81.336	54.717	77.841	51.343	72.098^{\dagger}
CapsNet	81.172	53.962	79.859	56.577	73.986^{+}
M-AT-LSTM	81.275	60.755	80.240	56.967	74.650
As-capsule	82.179	60.755	80.678	63.688	75.116
SCAN	80.699	68.302	80.315	67.541	75.405
SCAN -w/o iLoss	80.370	65.660	80.960	65.410	74.828
SCAN -w/o tree	80.123	62.264	80.182	63.197	76.582
BERT-single	87.112	49.434	82.430	46.940	47.635
BERT-pair	87.482	67.547	84.059	60.149	78.292^{+}
BERT-pair-QA-B	87.523	69.433	86.686	70.862	79.134
CapsNet-BERT	86.557	51.321	86.040	55.766	79.461^{+}
SCAN-BERT	88.942	70.189	86.595	69.672	79.883
SCAN-BERT-AVE	88.613	70.943	87.009	71.967	80.444

4.4 Results

Table 2 shows our experimental results on the five datasets. From Table 2 we draw the following conclusions. First, SCAN outperforms all non-bert baselines on the Rest14-hard dataset, the RestLarge-hard dataset and the MAMS-ACSA

10 Y. Li et al.

dataset, which shows that SCAN can better recognize the different sentiment polarities of sentences toward different aspect categories. Second, SCAN outperforms SCAN -w/o iLoss in 4 of 5 results and also outperforms SCAN -w/o tree in 4 of 5 results, which indicates that both the proposed interactive loss and applying graph attention over sentence constituency parse trees can improve the performance of the ACSA task. Third, SCAN-BERT-AVE surpasses all other baselines on all five datasets, indicating that the aspect category-related nodes in sentence constituency parse trees found by SCAN can be used to effectively predict the sentiment polarities of aspect categories. Fourth, SCAN-BERT obtains worse results than SCAN-BERT-AVE, the possible reason is that the GAT for ACSA is not fully trained during fine-tuning BERT. In addition, TextCNN surpasses all non-BERT ACSA models on the Rest14 dataset, which indicates that Rest14 is not effective enough to be used to evaluate the ability of models to address the specific challenge of ACSA: detect multiple different sentiment polarities of one sentence toward different aspect categories.




Fig. 3. Visualization of attention weights.

4.5 Attention Visualizations

To show that our models can alleviate the mismatch problem, Fig. 3 visualizes the attention weight β_j in Equation 7 and α_l^{ij} in Equation 2 of our models. We also visualize the sentiment attention weights of As-capsule for comparison. Fig. 3 (a) shows that SCAN accurately finds the nodes "food" and "Great food" for the aspect category food, and finds the nodes "service", "dreadfull", "the service was dreadful", "the service" and "was dreadful" for service. Fig. 3 (h) shows that, for the node "Great food", the GAT for ACD mainly attends to "food" indicating food and the GAT for ACSA mainly attends to the sentiment word "Great". Fig. 3 (b) and (c) show that both SCAN -w/o iLoss and SCAN -w/o tree wrongly find the node "dreadful" for food and Fig. 3 (d) shows that Ascapsule also wrongly finds the word "dreadful" for food, which indicate that the interactive loss and applying graph attention over sentence constituency parse trees form a complete solution to alleviate the mismatch problem, as any one of them alone does not address the issue. We also observe that, in Fig. 3 (a) and (c), the attention weights of the aspect categories mentioned in the sentence is nearly orthogonal and the attention of the aspect categories that don't be mentioned in the sentence mainly attend to the meaningless stop words. It indicates that our proposed interactive loss has similar effect to the orthogonal regularization proposed by [5]. However, to use the orthogonal regularization, sentences must have extra annotation information that whether texts describing different aspect categories overlap. Fig. 3 (e) shows that As-capsule wrongly predict the sentiment polarity of *ambience* in the sentence "Tiny restaurant with very fast service." because of the mismatch problem while Fig. 3 (f) shows that SCAN correctly finds the related nodes and predicts the sentiment polarity of *ambience*.

5 Conclusion

In this paper, We propose a Sentence Constituent-Aware Network (SCAN) for aspect-category sentiment analysis. The two graph attention modules and the interactive loss function in SCAN form a complete solution to alleviate the mismatch problem. The experimental results on five public datasets demonstrate the effectiveness of SCAN. Future work could consider making the representations of the leaf nodes richer by using syntactic information from the dependency tree of the sentence and modelling the inter-aspect category dependencies.

References

- Cheng, J., Zhao, S., Zhang, J., King, I., Zhang, X., Wang, H.: Aspect-level sentiment classification with heat (hierarchical attention) network. In: CIKM. pp. 97–106 (2017)
- Devlin, J., Chang, M.W., Lee, K., Toutanova, K.: Bert: Pre-training of deep bidirectional transformers for language understanding. In: NAACL, Volume 1 (Long and Short Papers). pp. 4171–4186 (2019)
- Dong, L., Wei, F., Tan, C., Tang, D., Zhou, M., Xu, K.: Adaptive recursive neural network for target-dependent twitter sentiment classification. In: ACL (Volume 2: Short Papers). pp. 49–54 (2014)
- Hochreiter, S., Schmidhuber, J.: Long short-term memory. Neural computation 9(8), 1735–1780 (1997)
- Hu, M., Zhao, S., Zhang, L., Cai, K., Su, Z., Cheng, R., Shen, X.: Can: Constrained attention networks for multi-aspect sentiment analysis. In: EMNLP-IJCNLP. pp. 4593–4602 (2019)

- 12 Y. Li et al.
- Huang, B., Carley, K.: Syntax-aware aspect level sentiment classification with graph attention networks. In: EMNLP-IJCNLP. pp. 5469–5477 (2019)
- Jiang, Q., Chen, L., Xu, R., Ao, X., Yang, M.: A challenge dataset and effective models for aspect-based sentiment analysis. In: EMNLP-IJCNLP. pp. 6281–6286 (2019)
- 8. Kingma, D.P., Ba, J.: Adam: A method for stochastic optimization. arXiv preprint arXiv:1412.6980 (2014)
- 9. Kitaev, N., Klein, D.: Constituency parsing with a self-attentive encoder. In: ACL (Volume 1: Long Papers) (2018)
- Nguyen, T.H., Shirai, K.: PhraseRNN: Phrase recursive neural network for aspectbased sentiment analysis. In: EMNLP. pp. 2509–2514 (2015)
- Paszke, A., Gross, S., Chintala, S., Chanan, G., Yang, E., DeVito, Z., Lin, Z., Desmaison, A., Antiga, L., Lerer, A.: Automatic differentiation in pytorch (2017)
- Pennington, J., Socher, R., Manning, C.D.: Glove: Global vectors for word representation. In: EMNLP. pp. 1532–1543 (2014)
- Pontiki, M., Galanis, D., Papageorgiou, H., Androutsopoulos, I., Manandhar, S., Mohammad, A.S., Al-Ayyoub, M., Zhao, Y., Qin, B., De Clercq, O., et al.: Semeval-2016 task 5: Aspect based sentiment analysis. In: Proceedings of the 10th International Workshop on Semantic Evaluation (SemEval-2016). pp. 19–30 (2016)
- Pontiki, M., Galanis, D., Papageorgiou, H., Manandhar, S., Androutsopoulos, I.: Semeval-2015 task 12: Aspect based sentiment analysis. In: Proceedings of the 9th international workshop on semantic evaluation (SemEval 2015). pp. 486–495 (2015)
- Pontiki, M., Galanis, D., Pavlopoulos, J., Papageorgiou, H., Androutsopoulos, I., Manandhar, S.: SemEval-2014 task 4: Aspect based sentiment analysis. In: Proceedings of the 8th International Workshop on Semantic Evaluation (SemEval 2014). pp. 27–35 (2014)
- Scarselli, F., Gori, M., Tsoi, A.C., Hagenbuchner, M., Monfardini, G.: The graph neural network model. IEEE Transactions on Neural Networks 20(1), 61–80 (2009)
- Sun, C., Huang, L., Qiu, X.: Utilizing bert for aspect-based sentiment analysis via constructing auxiliary sentence. In: NAACL, Volume 1. pp. 380–385 (2019)
- Tay, Y., Tuan, L.A., Hui, S.C.: Learning to attend via word-aspect associative fusion for aspect-based sentiment analysis. In: AAAI (2018)
- Vaswani, A., Shazeer, N., Parmar, N., Uszkoreit, J., Jones, L., Gomez, A.N., Kaiser, L., Polosukhin, I.: Attention is all you need. In: Advances in neural information processing systems. pp. 5998–6008 (2017)
- Veličković, P., Cucurull, G., Casanova, A., Romero, A., Lio, P., Bengio, Y.: Graph attention networks. arXiv preprint arXiv:1710.10903 (2017)
- Wang, Y., Huang, M., Zhu, X., Zhao, L.: Attention-based lstm for aspect-level sentiment classification. In: EMNLP. pp. 606–615 (2016)
- Wang, Y., Sun, A., Huang, M., Zhu, X.: Aspect-level sentiment analysis using as-capsules. In: The World Wide Web Conference. pp. 2033–2044 (2019)
- Xue, W., Li, T.: Aspect based sentiment analysis with gated convolutional networks. In: ACL (Volume 1: Long Papers). pp. 2514–2523 (2018)
- Yang, Z., Yang, D., Dyer, C., He, X., Smola, A., Hovy, E.: Hierarchical attention networks for document classification. In: NAACL. pp. 1480–1489 (2016)
- Zhang, C., Li, Q., Song, D.: Aspect-based sentiment classification with aspectspecific graph convolutional networks. In: EMNLP-IJCNLP. pp. 4568–4578 (2019)
- Zhu, P., Chen, Z., Zheng, H., Qian, T.: Aspect aware learning for aspect category sentiment analysis. ACM Trans. Knowl. Discov. Data 13(6) (2019)