Understanding tables with intermediate pre-training

Julian Martin Eisenschlos, Syrine Krichene, Thomas Müller

Google Research, Zürich

{eisenjulian, syrinekrichene, thomasmueller}@google.com

Abstract

Table entailment, the binary classification task of finding if a sentence is supported or refuted by the content of a table, requires parsing language and table structure as well as numerical and discrete reasoning. While there is extensive work on textual entailment, table entailment is less well studied. We adapt TAPAS (Herzig et al., 2020), a table-based BERT model, to recognize entailment. Motivated by the benefits of data augmentation, we create a balanced dataset of millions of automatically created training examples which are learned in an intermediate step prior to finetuning. This new data is not only useful for table entailment, but also for SQA (Iyyer et al., 2017), a sequential table QA task. To be able to use long examples as input of BERT models, we evaluate table pruning techniques as a pre-processing step to drastically improve the training and prediction efficiency at a moderate drop in accuracy. The different methods set the new state-of-the-art on the TAB-FACT (Chen et al., 2020) and SQA datasets.

1 Introduction

Textual entailment (Dagan et al., 2005), also known as natural language inference (Bowman et al., 2015), is a core natural language processing (NLP) task. It can predict effectiveness of reading comprehension (Dagan et al., 2010), which argues that it can form the foundation of many other NLP tasks, and is a useful neural pre-training task (Subramanian et al., 2018; Conneau et al., 2017).

Textual entailment is well studied, but many relevant data sources are structured or semi-structured: health data both worldwide and personal, fitness trackers, stock markets, and sport statistics. While some information needs can be anticipated by hand-crafted templates, user queries are often surprising, and having models that can reason and parse that structure can have a great impact in real world applications (Khashabi et al., 2016; Clark, 2019).

A recent example is TABFACT (Chen et al., 2020), a dataset of statements that are either entailed or refuted by tables from Wikipedia (Figure 1). Because solving these entailment problems requires sophisticated reasoning and higher-order operations like arg max, averaging, or comparing, human accuracy remains substantially (18 points) ahead of the best models (Zhong et al., 2020).

The current models are dominated by semantic parsing approaches that attempt to create logical forms from weak supervision. We, on the other hand, follow Herzig et al. (2020) and Chen et al. (2020) and encode the tables with BERT-based models to directly predict the entailment decision. But while BERT models for text have been scrutinized and optimized for how to best pre-train and represent *textual* data, the same attention has not been applied to tabular data, limiting the effectiveness in this setting. This paper addresses these shortcomings using *intermediate task* pre-training (Pruksachatkun et al., 2020), creating efficient data representations, and applying these improvements to the tabular entailment task.

Our methods are tested on the English language, mainly due to the availability of the end task resources. However, we believe that the proposed solutions could be applied in other languages where a pre-training corpus of text and tables is available, such as the Wikipedia datasets.

Our main contributions are the following:

i) We introduce two *intermediate* pre-training tasks, which are learned from a trained MASK-LM model, one based on synthetic and the other from counterfactual statements. The first one generates a sentence by sampling from a set of logical expressions that filter, combine and compare the information on the table, which is required in table entailment (e.g., knowing that Gerald Ford is taller than the average president requires summing all presidents and dividing by the number of presidents). The second one corrupts sentences about

Rank	Player	Country	Earnings	Events	Wins
1	Greg Norman	Australia	1,654,959	16	3
2	Billy Mayfair	United States	1,543,192	28	2
3	Lee Janzen	United States	1,378,966	28	3
4	Corey Pavin	United States	1,340,079	22	2
5	Steve Elkington	Australia	1,254,352	21	2
	•				

Entailed: Greg Norman and Steve Elkington are from the same country.

Greg Norman and Lee Janzen both have 3 wins.

Refuted: Greg Norman is from the US and Steve Elkington is from Australia.

Greg Norman and Billy Mayfair tie in rank.

Counterfactual: Greg Norman has the highest earnings.

Steve Elkington has the highest earnings.

Synthetic: 2 is less than wins when Player is Lee Janzen.

The sum of Earnings when Country is Australia is 2, 909, 311.

Figure 1: A TABFACT table with real statements¹ and counterfactual and synthetic examples.

tables appearing on Wikipedia by swapping entities for plausible alternatives. Examples of the two tasks can be seen in Figure 1. The procedure is described in detail in section 3.

- ii) We demonstrate column pruning to be an effective means of lowering computational cost at minor drops in accuracy, doubling the inference speed at the cost of less than one accuracy point.
- iii) Using the pre-training tasks, we set the new state-of-the-art on TABFACT out-performing previous models by 6 points when using a BERT-base model and 9 points for a BERT-large model. The procedure is data efficient and can get comparable accuracies to previous approaches when using only 10% of the data. We perform a detailed analysis of the improvements in Section 6. Finally, we show that our method improves the state-of-the-art on a question answering task (SQA) by 4 points.

We release the pre-training checkpoints, data generation and training code at github.com/google-research/tapas.

2 Model

We use a model architecture derived from BERT and add additional embeddings to encode the table structure, following the approach of Herzig et al. (2020) to encode the input.

The statement and table in a pair are tokenized into word pieces and concatenated using the standard [CLS] and [SEP] tokens in between. The table is flattened row by row and no additional separator is added between the cells or rows.

Six types of learnable input embeddings are added together as shown in Appendix B. Token embeddings, position embeddings and segment embeddings are analogous to the ones used in standard BERT. Additionally we follow Herzig et al. (2020) and use column and row embeddings which encode the two dimensional position of the cell that the token corresponds to and rank embeddings for numeric columns that encode the numeric rank of the cell with respect to the column, and provide a simple way for the model to know how a row is ranked according to a specific column.

Recall that the bi-directional self-attention mechanism in transformers is unaware of order, which motivates the usage of positional and segment embeddings for text in BERT, and generalizes naturally to column and row embeddings when processing tables, in the 2-dimensional case.

Let s and T represent the sentence and table respectively and E_s and E_T be their corresponding input embeddings. The sequence $E = [E_{\texttt{[CLS]}}; E_s; E_{\texttt{[SEP]}}; E_T]$ is passed through a transformer (Vaswani et al., 2017) denoted f and a contextual representation is obtained for every token. We model the probability of entailment P(s|T) with a single hidden layer neural network computed from the output of the [CLS] token:

$$P(s|T) = \text{MLP}(f_{\text{[CLS]}}(E))$$

where the middle layer has the same size as the hidden dimension and uses a tanh activation and the final layer uses a sigmoid activation.

¹Based on table 2-14611590-3.html with light edits.

3 Methods

The use of challenging pre-training tasks has been successful in improving downstream accuracy (Clark et al., 2020). One clear caveat of the method adopted in Herzig et al. (2020) which attempts to fill in the blanks of sentences and cells in the table is that not much understanding of the table in relation with the sentence is needed.

With that in mind, we propose two tasks that require sentence-table reasoning and feature complex operations performed on the table and entities grounded in sentences in non-trivial forms.

We discuss two methods to create pre-training data that lead to stronger table entailment models. Both methods create statements for existing Wikipedia tables². We extract all tables that have at least two columns, a header row and two data rows. We recursively split tables row-wise into the upper and lower half until they have at most 50 cells. This way we obtain 3.7 million tables.

3.1 Counterfactual Statements

Motivated by work on counterfactually-augmented data (Kaushik et al., 2020; Gardner et al., 2020), we propose an automated and scalable method to get table entailments from Wikipedia and, for each such positive examples, create a minimally differing refuted example. For this pair to be useful we want that their truth value can be predicted from the associated table but not without it.

The tables and sentences are extracted from Wikipedia as follows: We use the page title, description, section title, text and caption. We also use all sentences on Wikipedia that link to the table's page and mentions at least one page (entity) that is also mentioned in the table. Then these snippets are split into sentences using the NLTK (Loper and Bird, 2002) implementation of Punkt (Kiss and Strunk, 2006). For each relevant sentence we create one positive and one negative statement.

Consider the table in Figure 1 and the sentence '[Greg Norman] is [Australian].' (Square brackets indicate mention boundaries.). A mention³ is a potential **focus mention** if the same entity or value is also mentioned in the table. In our example, Greg Norman and Australian are potential focus mentions. Given a focus mention (Greg Norman)

we define all the mentions that occur in the same column (but do not refer to the same entity) as the **replacement mentions** (e.g., *Billy Mayfair*, *Lee Janzen*, ...). We expect to create a false statement if we replace the focus mention with a replacement mention (e.g., 'Billy Mayfair is Australian.'), but there is no guarantee it will be actually false.

We call a mention of an entity that occurs in the same row as the focus entity a **supporting mention**, because it increases the chance that we falsify the statement by replacing the focus entity. In our example, *Australian* would be a supporting mention for *Greg Norman* (and vice versa). If we find a supporting mention we restrict the replacement candidates to the ones that have a different value. In the example, we would not use *Steve Elkington* since his row also refers to Australia.

Some replacements can lead to ungrammatical statements that a model could use to identify the negative statements, so we found it is useful to also replace the entity in the original positive sentence from Wikipedia with the mention from the table.⁴ We also introduce a simple type system for entities (named entity, date, cardinal number and ordinal number) and only replace entities of the same type. Short sentences having less than 4 tokens not counting the mention, are filtered out.

Using this approach we extract 4.1 million counterfactual pairs of which 546 thousand do have a supporting mention and the remaining do not.

We evaluated 100 random examples manually and found that the percentage of negative statements that are false and can be refuted by the table is 82% when they have a supporting mention and 22% otherwise. Despite this low value we still found the examples without supporting mention to improve accuracy on the end tasks (Appendix F).

3.2 Synthetic Statements

Motivated by previous work (Geva et al., 2020), we propose a synthetic data generation method to improve the handling of numerical operations and comparisons. We build a table-dependent *statement* that compares two simplified SQL-like expressions. We define the (probabilistic) *context-free grammar* shown in Figure 2. Synthetic statements are sampled from the CFG. We constrain the \(\select \) values of the left and right expression to be either both *the count* or to have the same value for \(\scline{column} \).

²Extracted from a Wikipedia dump from 12-2019.

³We annotate numbers and dates in the table and sentence with a simple parser and rely on the Wikipedia mention annotations (anchors) for identifying entities.

⁴Consider that if *Australian* is our focus and we replace it with *United States* we get '*Greg Norman is United States*.'.

```
\langle \exp r \rangle \langle \exp r \rangle \langle \exp r \rangle
(statement)
      ⟨expr⟩
                         (select) when (where) I
                         ⟨select⟩
     ⟨select⟩
                         ⟨column⟩ |
                         the \langle aggr \rangle of \langle column \rangle |
                         the count
                         ⟨column⟩⟨compare⟩⟨value⟩ |
    (where)
                         (where) and (where)
      ⟨aggr⟩
                        first | last |
                        lowest | greatest |
                        sum | average | range
 \langle compare \rangle \rightarrow
                        is greater than I
                        is less than
     ⟨value⟩
                         ⟨string⟩ | ⟨number⟩
```

Figure 2: Grammar of synthetic phrases. $\langle \text{column} \rangle$ is the set of column names in the table. We also generate constant expressions by replacing expressions with their values. Aggregations are defined in Table 1.

Name	Result
first	the value in C with the lowest row index.
last	the value in C with the highest row index.
greatest	the value in C with the highest numeric value.
lowest	the value in C with the lowest numeric value.
sum	The sum of all the numeric values.
average	The average of all the numeric values.
range	The difference between greatest and lowest.

Table 1: Aggregations used in synthetic statements, where C are the column values. When C is empty or a singleton, it results in an error. Numeric functions also fail if any of their values is non-numeric.

This guarantees that the domains of both expressions are comparable. $\langle \text{value} \rangle$ is chosen as at random from the respective column. A statement is redrawn if it yields an error (see Table 1).

With probability 0.5 we replace one of both expressions by the values it evaluates to. In the example given in figure 1, "[The [sum] of [Earnings]] when [[Country] [is] [Australia]]" is an $\langle \exp r \rangle$ that can be replaced by the constant value 2, 909, 311.

We set $P(\langle \text{select} \rangle \rightarrow \text{the count})$ to 0.2 in all our experiments. Everything else is sampled uniformly. For each Wikipedia table we generate a positive and a negative statement which yields 3.7M pairs.

3.3 Table pruning

Some input examples from TABFACT can be too long for BERT-based models. We evaluate table pruning techniques as a pre-processing step to select relevant columns that respect the input example

length limits. As described in section 2, an example is built by concatenating the statement with the flattened table. For large tables the example length can exceed the capacity limit of the transformer.

The TAPAS model handles this by shrinking the text in cells. A token selection algorithm loops over the cells. For each cell it starts by selecting the first token, then the second and so on until the maximal length is reached. Unless stated otherwise we use the same approach. Crucially, selecting only relevant columns would allow longer examples to fit without discarding potentially relevant tokens.

Heuristic entity linking (HEL) is used as a baseline. It is the table pruning used in TABLE-BERT (Chen et al., 2020). The algorithm aligns spans in statement to the columns by extracting the longest character n-gram that matches a cell. The span matches represent linked entities. Each entity in the statement can be linked to only one column. We use the provided entity linking statements data⁵. We run the TAPAS algorithm on top of the input data to limit the input size.

We propose a different method that tries to retain as many columns as possible. In our method, the columns are ranked by a relevance score and added in order of decreasing relevance. Columns that exceed the maximum input length are skipped. The algorithm is detailed in Appendix F. **Heuristic exact match (HEM)** computes the Jaccard coefficient between the statement and each column. Let T_S be the set of tokens in the statement S and T_C the tokens in column C, with $C \in \mathbb{C}$ the set of columns. Then the score between the statement and column is given by $\frac{|T_S \cap T_C|}{|T_S \cup T_C|}$.

We also experimented with approaches based on word2vec (Mikolov et al., 2013), character overlap and TF-IDF. Generally, they produced worse results than HEM. Details are shown in Appendix F.

4 Experimental Setup

In all experiments, we start with the public TAPAS checkpoint,⁶ train an entailment model on the data from Section 3 and then fine-tune on the end task (TABFACT or SQA). We report the median accuracy values over 3 pre-training and 3 fine-tuning runs (9 runs in total). We estimate the error margin as half the *interquartile range*, that is half the difference between the 25th and 75th percentiles. The

⁵github.com/wenhuchen/Table-Fact-Checking/blob/master/tokenized_data

⁶github.com/google-research/tapas

hyper-parameters, how we chose them, hardware and other information to reproduce our experiments are explained in detail in Appendix A.

The training time depends on the sequence length used. For a BERT-Base model it takes around 78 minutes using 128 tokens and it scales almost linearly up to 512. For our pre-training tasks, we explore multiple lengths and how they trade-off speed for downstream results.

4.1 Datasets

We evaluate our model on the recently released TABFACT dataset (Chen et al., 2020). The tables are extracted from Wikipedia and the sentences written by crowd workers in two batches. The first batch consisted of **simple** sentences, that instructed the writers to refer to a single row in the table. The second one, created **complex** sentences by asking writers to use information from multiple rows.

In both cases, crowd workers initially created only positive (entailed) pairs, and in a subsequent annotation job, the sentences were copied and edited into negative ones, with instructions of avoiding simple negations. Finally, there was a third verification step to filter out bad rewrites. The final count is 118,000. The split sizes are given in Appendix C. An example of a table and the sentences is shown in Figure 1. We use the standard TABFACT split and the official accuracy metric.

We also use the SQA (Iyyer et al., 2017) dataset for pre-training (following Herzig et al. (2020)) and for testing if our pre-training is useful for related tasks. SQA is a question answering dataset that was created by asking crowd workers to split a compositional subset of WikiTableQuestions (Pasupat and Liang, 2015) into multiple referential questions. The dataset consists of 6,066 sequences (2.9 question per sequence on average). We use the standard split and official evaluation script.

4.2 Baselines

Chen et al. (2020) present two models, TABLE-BERT and the Latent Program Algorithm (LPA), that yield similar accuracy on the TABFACT data.

LPA tries to predict a latent program that is then executed to verify if the statement is correct or false. The search over programs is restricted using lexical heuristics. Each program and sentence is encoded with an independent transformer model and then a linear layer gives a relevance score to the pair. The model is trained with weak supervision where

programs that give the correct binary answer are considered positive and the rest negative.

TABLE-BERT is a BERT-base model that similar to our approach directly predicts the truth value of the statement. However, the model does not use special embeddings to encode the table structure but relies on a template approach to format the table as natural language. The table is mapped into a single sequence of the form: "Row 1 Rank is 1; the Player is Greg Norman; Row 2 ...". The model is also not pre-trained on table data.

LOGICALFACTCHECKER (Zhong et al., 2020) is another transformer-based model that given a candidate logical expression, combines contextual embeddings of program, sentence and table, with a tree-RNN (Socher et al., 2013) to encode the parse tree of the expression. The programs are obtained through either LPA or an LSTM generator (Seq2Action).

5 Results

TABFACT In Table 2 we find that our approach outperforms the previous state-of-the-art on TABFACT by more than 6 points (Base) or more than 9 points (Large). A model initialized only with the public TAPAS MASK-LM checkpoint is behind state-of-the-art by 2 points (71.7% vs 69.9%). If we train on the counterfactual data, it out-performs LOGICALFACTCHECKER and reaches 75.2% test accuracy (+5.3), slightly above using SQA. Only using the synthetic data is better (77.9%), and when using both datasets it achieves 78.5%. Switching from BERT-Base to Large improves the accuracy by another 2.5 points. The improvements are consistent across all test sets.

Zero-Shot Accuracy and low resource regimes

The pre-trained models are in principle already complete table entailment predictors. Therefore it is interesting to look at their accuracy on the TABFACT evaluation set before fine-tuning them. We find that the best model trained on all the pre-training data is only two points behind the fully trained TABLE-BERT (63.8% vs 66.1%). This relatively good accuracy mostly stems from the counterfactual data.

When looking at **low data regimes** in Figure 3 we find that pre-training on SQA or our artificial data consistently leads to better results than just training with the MASK-LM objective. The models with synthetic pre-training data start outperforming TABLE-BERT when using 5% of the

Model		Val	Test	Test _{simple}	Test _{complex}	Test _{small}
BERT classifie	50.9	50.5	51.0	50.1	50.4	
TABLE-BERT- LPA-Ranking v LOGICALFACT LOGICALFACT	66.1 65.1 71.7 71.8	65.1 65.3 71.6 71.7	79.1 78.7 85.5 85.4	58.2 58.5 64.8 65.1	68.1 68.9 74.2 74.3	
OURS Base OURS Base OURS Base OURS Base OURS Base	SQA Counterfactual Synthetic	$69.6_{\pm 4.4}$ $74.9_{\pm 0.2}$ $75.5_{\pm 0.5}$ $77.6_{\pm 0.2}$ $78.6_{\pm 0.3}$	$69.9_{\pm 3.8}$ $74.6_{\pm 0.2}$ $75.2_{\pm 0.4}$ $77.9_{\pm 0.3}$ $78.5_{\pm 0.3}$	$82.0_{\pm 5.9}\\ 87.2_{\pm 0.2}\\ 87.8_{\pm 0.4}\\ 89.7_{\pm 0.4}\\ \textbf{90.5}_{\pm 0.4}$	$63.9 {}_{\pm 2.8} \\ 68.4 {}_{\pm 0.4} \\ 68.9 {}_{\pm 0.5} \\ 72.0 {}_{\pm 0.2} \\ \textbf{72.5} {}_{\pm 0.3}$	$72.2 \pm 4.7 \\ 77.3 \pm 0.3 \\ 77.4 \pm 0.3 \\ 80.4 \pm 0.2 \\ \textbf{81.0} \pm 0.3$
OURS Larg	e Counterfactual + Synthetic	81.0 ±0.1	81.0 ±0.1	92.3 ±0.3	75.6 ±0.1	83.9 ±0.3
Human Perforn	nance	-	-	-	-	92.1

Table 2: The TABFACT results. Baseline and human results are taken from Chen et al. (2020) and Zhong et al. (2020). The best BERT-base model while comparable in parameters out-performs TABLE-BERT by more than 12 points. Pre-training with counterfactual and synthetic data gives an accuracy 8 points higher than only using MASK-LM and more than 3 points higher than using SQA. Both counterfactual and synthetic data out-perform pre-training with a MASK-LM objective and SQA. Joining the two datasets gives an additional improvement. Error margins are estimated as half the interquartile range.

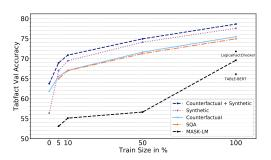


Figure 3: Results for training on a subset of the data. Counterfactual + Synthetic (C+S) consistently out-performs only Counterfactual (C) or Synthetic (S), which in turn out-perform pre-training on SQA. C+S and S surpass TABLE-BERT at 5% (around 4,500) of examples, C and SQA at 10%. C+S is comparable with LOGICALFACTCHECKER when using 10% of the data.

training set. The setup with all the data is consistently better than the others and synthetic and counterfactual are both better than SQA.

SQA Our pre-training data also improves the accuracy on a QA task. On SQA (Iyyer et al., 2017) a model pre-trained on the synthetic entailment data outperforms one pre-trained on the MASK-LM task alone (Table 3). Our best BERT Base model outpeforms the BERT-Large model of Herzig et al. (2020) and a BERT-Large model trained on our data improves the previous state-of-the-art by 4 points on average question and sequence accuracy. See dev results and error bars in Appendix E.

Data	Size	ALL	SEQ
Iyyer et al. (2017)		44.7	12.8
Mueller et al. (2019)		55.1	28.1
Herzig et al. (2020)	Large	67.2	40.4
MASK-LM	Base	$64.0_{\pm0.2}$	$34.6_{\ \pm0.0}$
Counterfactual	Base	$65.0_{\pm0.5}$	$36.5_{\ \pm0.6}$
Synthetic	Base	$67.4_{\ \pm0.2}$	$39.8_{\ \pm 0.4}$
Counterf. + Synthetic	Base	67.9 ± 0.3	40.5 ± 0.7
Counterf. + Synthetic	Large	71.0 ± 0.4	44.8 ± 0.8

Table 3: SQA test results. ALL is the average question accuracy and SEQ the sequence accuracy. Both counterfactual and synthetic data out-perform the MASK-LM objective. Our *Large* model outperforms the MASK-LM model by almost 4 points on both metrics. Our best *Base* model is comparable to the previous state-of-the-art. Error margins are estimated as half the interquartile range.

Efficiency As discussed in Section 3.3 and Appendix A.4, we can increase the model efficiency by reducing the input length. By pruning the input of the TABFACT data we can improve training as well as inference time. We compare pruning with the heuristic entity linking (HEL) (Chen et al., 2020) and heuristic exact match (HEM) to different target lengths. We also studied other pruning methods, the results are reported in Appendix F. In Table 4 we find that HEM consistently outperforms HEL. The best model at length 256, while twice as fast to train (and apply), is only 0.8 points behind the best full length model. Even the model

Method	PT Size	FT Size	Val
TABLE-BERT		512 ⁷	66.1
OURS	512	512	$78.3_{\ \pm 0.2}$
	256	512	$78.6_{\pm0.3}$
	128	512	77.5 ± 0.3
OURS - HEL	128	512	$76.7_{\ \pm0.4}$
	128	256	$76.3_{\ \pm 0.1}$
	128	128	$71.0_{\pm0.3}$
OURS - HEM	256	512	78.8 ± 0.3
	256	256	78.1 ± 0.1
	128	512	$78.2_{\ \pm 0.4}$
	128	256	$77.0_{\ \pm 0.2}$
	128	128	$72.7_{\ \pm0.2}$

Table 4: Accuracy of column pruning methods, that reduce input length for faster training and prediction: The heuristic entity linking (HEL) (Chen et al., 2020) and Heuristic exact match (HEM) at various pre-training (PT) and fine-tuning (FT) sizes. HEM out-performs HEL on all input sizes, and in the faster case (128) outperforms TABLE-BERT by 6.6 points. Accuracy with size 256 is 0.7 points behind the full input size. Error margins are estimated as half the interquartile range.

		C+S			MASK-LM	
	Size	Acc	ER	Acc	$\Delta_{ m Acc}$	Δ_{ER}
Validation	100.0	78.6	21.4	69.6	9.0	9.0
Superlatives Aggregations Comparatives	13.4 11.6 10.4	79.6 71.1 72.3	2.7 3.4 2.9	66.9 62.3 62.6	12.6 8.9 9.7	1.7 1.0 1.0
Negations	3.3	72.6	0.9	60.5	12.1	0.4
Multiple of the above Other	9.2 51.9	72.0 82.6	2.6 9.1	63.9 75.2	8.2 7.4	0.8 3.8

Table 5: Comparing accuracy and total error rate (ER) for counterfactual and synthetic (C+S) and MASK-LM. Groups are derived from word heuristics. The error rate in each group is taken with respect to the full set. Negations and superlatives show the highest relative gains.

with length 128, while using a much shorter length, out-performs TABLE-BERT by more than 7 points.

Given a pre-trained MASK-LM model our training consists of training on the artificial pre-training data and then fine-tuning on TABFACT. We can therefore improve the training time by pre-training with shorter input sizes. Table 4 shows that 512 and 256 give similar accuracy while the results for 128 are about 1 point lower.

6 Analysis

Salient Groups To obtain detailed information of the improvements of our approach, we manually annotated 200 random examples with the complex operations needed to answer them. We found 4 salient groups: **Aggregations**, **superlatives**, **com-**

paratives and negations, and sort pairs into these groups via keywords in the text. To make the groups exclusive, we add a fifth case when more than one operation is needed. The accuracy of the heuristics was validated through further manual inspection of 50 samples per group. The trigger words of each group are described in Appendix G.

For each group within the validation set, we look at the difference in accuracy between different models. We also look at how the total error rate is divided among the groups as a way to guide the focus on pre-training tasks and modeling. The error rate defined in this way measures potential accuracy gains if all the errors in a group S were fixed: $ER(S) = \frac{|\{ \text{Errors in } S \}|}{|\{ \text{Validation examples} \}|}.$ Among the groups, the intermediate task data

Among the groups, the intermediate task data improve **superlatives** (39% error reduction) and **negations** (31%) most (Table 5). For example, we see that the accuracy is higher for **superlatives** than the for the overall validation set.

In Figure 4 we show examples in every group where our model is correct on the majority of the cases (across 9 trials), and the MASK-LM baseline is not. We also show examples that continue to produce errors after our pre-training. Many examples in this last group require multi-hop reasoning or complex numerical operations.

Model Agreement Similar to other complex binary classification datasets such as BOOLQ (Clark et al., 2019), for TABFACT one may question whether models are guessing the right answer. To detect the magnitude of this issue we look at 9 independent runs of each variant and analyze how many of them agree on the correct answer. Figure 5 shows that while for MASK-LM only for 24.2% of the examples all models agree on the right answer, it goes up to 55.5% when using using the counterfactual and synthetic pre-training. This suggests that the amount of guessing decreases substantially.

7 Related Work

Logic-free Semantic Parsing Recently, methods that skip creating logical forms and generate answers directly have been used successfully for semantic parsing (Mueller et al., 2019). In this group, TAPAS (Herzig et al., 2020) uses special learned embeddings to encode row/column index and numerical order and pretrains a MASK-LM model on a large corpus of text and tables co-occurring on Wikipedia articles. Importantly, *next sentence prediction* from Devlin et al. (2019), which in this

⁷Not explicitly mentioned in the paper but implied by the batch size given (6) and the defaults in the code.

Group	Consistently Better	Persisting Errors
Aggregations	Choi Moon - Sik played in Seoul three times in	The total number of bronze medals were half of
	total.	the total number of medals.
Superlatives	Mapiu school has the highest roll in the state	Carlos Moya won the most tournaments with
	authority.	two wins.
Comparatives	Bernard Holsey has 3 more yards than Angel	In 1982, the Kansas City Chiefs played more
	Rubio.	away games than home games.
Negations	The Warriors were not the home team at the	Dean Semmens is not one of the four players
	game on 11-24-2006.	born after 1981.

Figure 4: On the left column we show examples that our model gets correct for most runs and that MASK-LM gets wrong for most runs. The right column shows examples that the model continues to make mistakes on. Many of those include deeper chains of reasoning or more complex numeric operations.

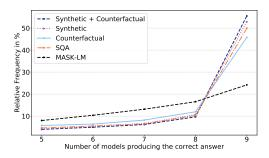


Figure 5: Frequency of the number of models that give the correct answer, out of 9 runs. Better pre-training leads to more consistency across models. The ratio of samples answered correctly by all models is 24.2% for MASK-LM but 55.5% for Synthetic + Counterfactual.

context amounts to detecting whether the table and the sentence appear in the same article, was not found to be effective. Our hypothesis is that the task was not hard enough to provide a training signal. We build on top of the TAPAS model and propose harder and more effective pre-training tasks to achieve strong performance on the TAB-FACT dataset.

Entailment tasks Recognizing entailment has a long history in NLP (Dagan et al., 2010). Recently, the text to text framework has been expanded to incorporate structured data, like knowledge graphs (Vlachos and Riedel, 2015), tables (Jo et al., 2019; Gupta et al., 2020) or images (Suhr et al., 2017, 2019). The large-scale TABFACT dataset (Chen et al., 2020) is one such example. Among the top performing models in the task is a BERT based model, acting on a flattened versioned of the table using textual templates to make the tables resemble natural text. Our approach has two key improvements: the usage of special embeddings, as introduced in Herzig et al. (2020), and our novel *counterfactual and synthetic pre-training* (Section 3).

Pre-training objectives *Next Sentence Prediction* (NSP) was introduced in Devlin et al. (2019), but follow-up work such as Liu et al. (2019) identified that it did not contribute to model performance in some tasks. Other studies have found that application specific self-supervised pre-training objectives can improve performance of MASK-LM models. One examples of such an objective is the *Inverse Cloze Task* (ICT) (Lee et al., 2019), that uses in-batch negatives and a two-tower dot-product similarity metric. Chang et al. (2020) further expands on this idea and uses hyperlinks in Wikipedia as a weak label for topic overlap.

Intermediate Pre-training Language model fine-tuning (Howard and Ruder, 2018) also know as domain adaptive pre-training (Gururangan et al., 2020) has been studied as a way to handle covariate shift. Our work is closer to intermediate task fine-tuning (Pruksachatkun et al., 2020) where one tries to teach the model *higher-level abilities*. Similarly we try to improve the discrete and numeric reasoning capabilities of the model.

Counterfactual data generation The most similar approach to ours appears in Xiong et al. (2020), replacing entities in Wikipedia by others with the same type for a MASK-LM model objective. We, on the one hand, take advantage of other rows in the table to produce plausible negatives, and also replace dates and numbers. Recently, Kaushik et al. (2020); Gardner et al. (2020) have shown that exposing models to pairs of examples which are similar but have different labels can help to improve generalization, in some sense our *Counterfactual* task is a heuristic version of this, that does not rely on manual annotation. Sellam et al. (2020) use perturbations of Wikipedia sentences for intermediate pre-training of a learned metric for text generation.

Numeric reasoning Numeric reasoning in Natural Language processing has been recognized as an important part in entailment models (Sammons et al., 2010) and reading comprehension (Ran et al., 2019). Wallace et al. (2019) studied the capacity of different models on understanding numerical operations and show that BERT-based model still have headroom. This motivates the use of the synthetic generation approach to improve numerical reasoning in our model.

Synthetic data generation Synthetic data has been used to improve learning in NLP tasks (Alberti et al., 2019; Lewis et al., 2019; Wu et al., 2016; Leonandya et al., 2019). In semantic parsing for example (Wang et al., 2015; Iyer et al., 2017; Weir et al., 2020), templates are used to bootstrap models that map text to logical forms or SQL. Salvatore et al. (2019) use synthetic data generated from logical forms to evaluate the performance of textual entailment models (e.g., BERT). Geiger et al. (2019) use synthetic data to create fair evaluation sets for natural language inference. Geva et al. (2020) show the importance of injecting numerical reasoning via generated data into the model to solve reading comprehension tasks. They propose different templates for generating synthetic numerical examples. In our work we use a method that is better suited for tables and to the entailment task, and is arguably simpler.

8 Conclusion

We introduced two pre-training tasks, counterfactual and synthetic, to obtain state-of-the-art results on the TABFACT (Chen et al., 2020) entailment task on tabular data. We adapted the BERT-based architecture of TAPAS (Herzig et al., 2020) to binary classification and showed that pre-training on both tasks yields substantial improvements on TABFACT but also on a QA dataset, SQA (Iyyer et al., 2017), even with only a subset of the training data.

We ran a study on column selection methods to speed-up training and inference. We found that we can speed up the model by a factor of 2 at a moderate drop in accuracy (≈ 1 point) and by a factor of 4 at a larger drop but still with higher accuracy than previous approaches.

We characterized the complex operations required for table entailment to guide future research in this topic. Our code and models will be open-sourced.

Acknowledgments

We would like to thank Jordan Boyd-Graber, Yasemin Altun, Emily Pitler, Benjamin Boerschinger, William Cohen, Jonathan Herzig, Slav Petrov, and the anonymous reviewers for their time, constructive feedback, useful comments and suggestions about this work.

References

Chris Alberti, Daniel Andor, Emily Pitler, Jacob Devlin, and Michael Collins. 2019. Synthetic QA corpora generation with roundtrip consistency. In *Proceedings of the Association for Computational Linguistics*, pages 6168–6173, Florence, Italy. Association for Computational Linguistics.

Samuel R. Bowman, Gabor Angeli, Christopher Potts, and Christopher D. Manning. 2015. A large annotated corpus for learning natural language inference. In *Proceedings of Empirical Methods in Natural Language Processing*, pages 632–642, Lisbon, Portugal. Association for Computational Linguistics.

Wei-Cheng Chang, Felix X. Yu, Yin-Wen Chang, Yiming Yang, and Sanjiv Kumar. 2020. Pre-training tasks for embedding-based large-scale retrieval. In *Proceedings of the International Conference on Learning Representations*, Addis Ababa, Ethiopia.

Wenhu Chen, Hongmin Wang, Jianshu Chen, Yunkai Zhang, Hong Wang, Shiyang Li, Xiyou Zhou, and William Yang Wang. 2020. Tabfact: A large-scale dataset for table-based fact verification. In *Proceedings of the International Conference on Learning Representations*, Addis Ababa, Ethiopia.

Christopher Clark, Kenton Lee, Ming-Wei Chang, Tom Kwiatkowski, Michael Collins, and Kristina Toutanova. 2019. BoolQ: Exploring the surprising difficulty of natural yes/no questions. In Conference of the North American Chapter of the Association for Computational Linguistics, pages 2924–2936, Minneapolis, Minnesota. Association for Computational Linguistics.

Kevin Clark, Minh-Thang Luong, Quoc V. Le, and Christopher D. Manning. 2020. Electra: Pretraining text encoders as discriminators rather than generators. In *Proceedings of the International Conference on Learning Representations*, Addis Ababa, Ethiopia.

Peter Clark. 2019. Project aristo: Towards machines that capture and reason with science knowledge. In *Proceedings of the 10th International Conference on Knowledge Capture*, K-CAP '19, page 1–2, New York, NY, USA. Association for Computing Machinery.

Alexis Conneau, Douwe Kiela, Holger Schwenk, Loïc Barrault, and Antoine Bordes. 2017. Supervised

- learning of universal sentence representations from natural language inference data. In *Proceedings of Empirical Methods in Natural Language Processing*, pages 670–680, Copenhagen, Denmark. Association for Computational Linguistics.
- Ido Dagan, Bill Dolan, Bernardo Magnini, and Dan Roth. 2010. Recognizing textual entailment: Rationale, evaluation and approaches. *Journal of Natural Language Engineering*, 4.
- Ido Dagan, Oren Glickman, and Bernardo Magnini. 2005. The pascal recognising textual entailment challenge. In *Machine Learning Challenges Workshop*, pages 177–190. Springer.
- Jacob Devlin, Ming-Wei Chang, Kenton Lee, and Kristina Toutanova. 2019. BERT: Pre-training of deep bidirectional transformers for language understanding. In Conference of the North American Chapter of the Association for Computational Linguistics, pages 4171–4186, Minneapolis, Minnesota. Association for Computational Linguistics.
- Jesse Dodge, Suchin Gururangan, Dallas Card, Roy Schwartz, and Noah A. Smith. 2019. Show your work: Improved reporting of experimental results. In *Proceedings of Empirical Methods in Natu*ral Language Processing, pages 2185–2194, Hong Kong, China. Association for Computational Linguistics.
- Matt Gardner, Yoav Artzi, Victoria Basmova, Jonathan Berant, Ben Bogin, Sihao Chen, Pradeep Dasigi, Dheeru Dua, Yanai Elazar, Ananth Gottumukkala, Nitish Gupta, Hanna Hajishirzi, Gabriel Ilharco, Daniel Khashabi, Kevin Lin, Jiangming Liu, Nelson F. Liu, Phoebe Mulcaire, Qiang Ning, Sameer Singh, Noah A. Smith, Sanjay Subramanian, Reut Tsarfaty, Eric Wallace, Ally Zhang, and Ben Zhou. 2020. Evaluating NLP models via contrast sets. *CoRR*, abs/2004.02709.
- Atticus Geiger, Ignacio Cases, Lauri Karttunen, and Christopher Potts. 2019. Posing fair generalization tasks for natural language inference. In *Proceedings of Empirical Methods in Natural Language Processing*, pages 4485–4495, Hong Kong, China. Association for Computational Linguistics.
- Mor Geva, Ankit Gupta, and Jonathan Berant. 2020. Injecting numerical reasoning skills into language models. In *acl*, pages 946–958, Online. Association for Computational Linguistics.
- Daniel Golovin, Benjamin Solnik, Subhodeep Moitra, Greg Kochanski, John Elliot Karro, and D. Sculley, editors. 2017. *Google Vizier: A Service for Black-Box Optimization*.
- Vivek Gupta, Maitrey Mehta, Pegah Nokhiz, and Vivek Srikumar. 2020. Infotabs: Inference on tables as semi-structured data. In *Proceedings of the Association for Computational Linguistics*, Seattle, Washington. Association for Computational Linguistics.

- Suchin Gururangan, Ana Marasović, Swabha Swayamdipta, Kyle Lo, Iz Beltagy, Doug Downey, and Noah A. Smith. 2020. Don't stop pretraining: Adapt language models to domains and tasks. In *Proceedings of the Association for Computational Linguistics*, Seattle, Washington. Association for Computational Linguistics.
- Peter Henderson, Riashat Islam, Philip Bachman, Joelle Pineau, Doina Precup, and David Meger. 2018. Deep reinforcement learning that matters. In Association for the Advancement of Artificial Intelligence.
- Jonathan Herzig, Pawel Krzysztof Nowak, Thomas Müller, Francesco Piccinno, and Julian Eisenschlos. 2020. TaPas: Weakly supervised table parsing via pre-training. In *Proceedings of the Association for Computational Linguistics*, pages 4320–4333, Online. Association for Computational Linguistics.
- Jeremy Howard and Sebastian Ruder. 2018. Universal language model fine-tuning for text classification. In *Proceedings of the Association for Computational Linguistics*, pages 328–339, Melbourne, Australia. Association for Computational Linguistics.
- Shankar Iyer, Nikhil Dandekar, , and Kornél Csernai. 2017. Quora question pairs.
- Mohit Iyyer, Wen-tau Yih, and Ming-Wei Chang. 2017. Search-based neural structured learning for sequential question answering. In *Proceedings of the Association for Computational Linguistics*, pages 1821–1831, Vancouver, Canada. Association for Computational Linguistics.
- Saehan Jo, Immanuel Trummer, Weicheng Yu, Xuezhi Wang, Cong Yu, Daniel Liu, and Niyati Mehta. 2019. Aggchecker: A fact-checking system for text summaries of relational data sets. *International Conference on Very Large Databases*, 12(12):1938–1941.
- Divyansh Kaushik, Eduard H. Hovy, and Zachary Chase Lipton. 2020. Learning the difference that makes A difference with counterfactually-augmented data. In *Proceedings of the International Conference on Learning Representations*, Addis Ababa, Ethiopia.
- Daniel Khashabi, Tushar Khot, Ashish Sabharwal, Peter Clark, Oren Etzioni, and Dan Roth. 2016. Question answering via integer programming over semistructured knowledge. In *International Joint Conference on Artificial Intelligence*, IJCAI'16, page 1145–1152. AAAI Press.
- Tibor Kiss and Jan Strunk. 2006. Unsupervised multilingual sentence boundary detection. *Computational Linguistics*, 32(4):485–525.
- Kenton Lee, Ming-Wei Chang, and Kristina Toutanova. 2019. Latent retrieval for weakly supervised open domain question answering. In *Proceedings of the Association for Computational Linguistics*, pages 6086–6096, Florence, Italy. Association for Computational Linguistics.

- Rezka Leonandya, Dieuwke Hupkes, Elia Bruni, and Germán Kruszewski. 2019. The fast and the flexible: Training neural networks to learn to follow instructions from small data. In *Proceedings of the International Conference on Computational Semantics*, pages 223–234, Gothenburg, Sweden. Association for Computational Linguistics.
- Patrick Lewis, Ludovic Denoyer, and Sebastian Riedel. 2019. Unsupervised question answering by cloze translation. In *Proceedings of the Association for Computational Linguistics*, pages 4896–4910, Florence, Italy. Association for Computational Linguistics
- Yinhan Liu, Myle Ott, Naman Goyal, Jingfei Du, Mandar Joshi, Danqi Chen, Omer Levy, Mike Lewis, Luke Zettlemoyer, and Veselin Stoyanov. 2019. Roberta: A robustly optimized BERT pretraining approach. *CoRR*, abs/1907.11692.
- Edward Loper and Steven Bird. 2002. NLTK: the natural language toolkit. In *Tools and methodologies for teaching*.
- Tomas Mikolov, Ilya Sutskever, Kai Chen, Greg Corrado, and Jeffrey Dean. 2013. Distributed representations of words and phrases and their compositionality. In *Proceedings of Advances in Neural Information Processing Systems*, NIPS'13, page 3111–3119, Lake Tahoe, Nevada. Curran Associates Inc.
- Thomas Mueller, Francesco Piccinno, Peter Shaw, Massimo Nicosia, and Yasemin Altun. 2019. Answering conversational questions on structured data without logical forms. In *Proceedings of Empirical Methods in Natural Language Processing*, pages 5902–5910, Hong Kong, China. Association for Computational Linguistics.
- Panupong Pasupat and Percy Liang. 2015. Compositional semantic parsing on semi-structured tables. In *Proceedings of the Association for Computational Linguistics*, pages 1470–1480, Beijing, China. Association for Computational Linguistics.
- Yada Pruksachatkun, Jason Phang, Haokun Liu, Phu Mon Htut, Xiaoyi Zhang, Richard Yuanzhe Pang, Clara Vania, Katharina Kann, and Samuel R. Bowman. 2020. Intermediate-task transfer learning with pretrained models for natural language understanding: When and why does it work? In *Proceedings of the Association for Computational Linguistics*, Seattle, Washington. Association for Computational Linguistics.
- Qiu Ran, Yankai Lin, Peng Li, Jie Zhou, and Zhiyuan Liu. 2019. NumNet: Machine reading comprehension with numerical reasoning. In *Proceedings of Empirical Methods in Natural Language Processing*, pages 2474–2484, Hong Kong, China. Association for Computational Linguistics.

- Felipe Salvatore, Marcelo Finger, and Roberto Hirata Jr. 2019. A logical-based corpus for cross-lingual evaluation. In *Proceedings of the 2nd Workshop on Deep Learning Approaches for Low-Resource NLP (DeepLo 2019)*, pages 22–30, Hong Kong, China. Association for Computational Linguistics.
- Mark Sammons, V.G.Vinod Vydiswaran, and Dan Roth. 2010. "ask not what textual entailment can do for you...". In *Proceedings of the Association for Computational Linguistics*, pages 1199–1208, Uppsala, Sweden. Association for Computational Linguistics.
- Thibault Sellam, Dipanjan Das, and Ankur P. Parikh. 2020. Bleurt: Learning robust metrics for text generation. In *Proceedings of the Association for Computational Linguistics*, Seattle, Washington. Association for Computational Linguistics.
- Richard Socher, John Bauer, Christopher D. Manning, and Andrew Y. Ng. 2013. Parsing with compositional vector grammars. In *Proceedings of the Association for Computational Linguistics*, pages 455–465, Sofia, Bulgaria. Association for Computational Linguistics.
- Sandeep Subramanian, Adam Trischler, Yoshua Bengio, and Christopher J Pal. 2018. Learning general purpose distributed sentence representations via large scale multi-task learning. In *Proceedings of the International Conference on Learning Representations*.
- Alane Suhr, Mike Lewis, James Yeh, and Yoav Artzi. 2017. A corpus of natural language for visual reasoning. In *Proceedings of the Association for Computational Linguistics*, pages 217–223, Vancouver, Canada. Association for Computational Linguistics.
- Alane Suhr, Stephanie Zhou, Ally Zhang, Iris Zhang, Huajun Bai, and Yoav Artzi. 2019. A corpus for reasoning about natural language grounded in photographs. In *Proceedings of the Association for Computational Linguistics*, pages 6418–6428, Florence, Italy. Association for Computational Linguistics.
- Ashish Vaswani, Noam Shazeer, Niki Parmar, Jakob Uszkoreit, Llion Jones, Aidan N Gomez, Łukasz Kaiser, and Illia Polosukhin. 2017. Attention is all you need. In I. Guyon, U. V. Luxburg, S. Bengio, H. Wallach, R. Fergus, S. Vishwanathan, and R. Garnett, editors, *Proceedings of Advances in Neural Information Processing Systems*, pages 5998–6008. Curran Associates, Inc.
- Andreas Vlachos and Sebastian Riedel. 2015. Identification and verification of simple claims about statistical properties. In *Proceedings of Empirical Methods in Natural Language Processing*, pages 2596–2601, Lisbon, Portugal. Association for Computational Linguistics.

- Eric Wallace, Yizhong Wang, Sujian Li, Sameer Singh, and Matt Gardner. 2019. Do NLP models know numbers? probing numeracy in embeddings. In *Proceedings of Empirical Methods in Natural Language Processing*, pages 5307–5315, Hong Kong, China. Association for Computational Linguistics.
- Yushi Wang, Jonathan Berant, and Percy Liang. 2015. Building a semantic parser overnight. In *Proceedings of the Association for Computational Linguistics*, pages 1332–1342, Beijing, China. Association for Computational Linguistics.
- Nathaniel Weir, Prasetya Utama, Alex Galakatos, Andrew Crotty, Amir Ilkhechi, Shekar Ramaswamy, Rohin Bhushan, Nadja Geisler, Benjamin Hättasch, Steffen Eger, Ugur Cetintemel, and Carsten Binnig. 2020. Dbpal: A fully pluggable nl2sql training pipeline. In *Proceedings of the ACM SIGMOD International Conference on Management of Data*, SIGMOD '20, page 2347–2361, New York, NY, USA. Association for Computing Machinery.
- Changxing Wu, Xiaodong Shi, Yidong Chen, Yanzhou Huang, and Jinsong Su. 2016. Bilingually-constrained synthetic data for implicit discourse relation recognition. In *Proceedings of Empirical Methods in Natural Language Processing*, pages 2306–2312, Austin, Texas. Association for Computational Linguistics.
- Wenhan Xiong, Jingfei Du, William Yang Wang, and Veselin Stoyanov. 2020. Pretrained encyclopedia: Weakly supervised knowledge-pretrained language model. In *Proceedings of the International Conference on Learning Representations*, Addis Ababa, Ethiopia.
- Wanjun Zhong, Duyu Tang, Zhangyin Feng, Nan Duan, Ming Zhou, Ming Gong, Linjun Shou, Daxin Jiang, Jiahai Wang, and Jian Yin. 2020. Logical-FactChecker: Leveraging logical operations for fact checking with graph module network. In *Proceedings of the Association for Computational Linguistics*, Seattle, Washington. Association for Computational Linguistics.

Appendix

We provide details on our experimental setup and hyper-parameter tuning in Section A. Section B and C give additional information on model and the TABFACT dataset. We give details and results regarding our column pruning approach in Section D. Full results for SQA are displayed in Section E. Section F shows the accuracy on the pre-training tasks held-out sets. Section G contains the trigger words used for identifying the salient groups in the analysis section.

A Reproducibility

A.1 Hyper-Parameter Search

The hyper-parameters are optimized using a black box Bayesian optimizer similar to Google Vizier (Golovin et al., 2017) which looked at validation accuracy after 8,000 steps only, in order to prevent over-fitting and use resources effectively. The ranges used were a learning rate from 10^{-6} to 3×10^{-4} , dropout probabilities from 0 to 0.2 and warm-up ratio from 0 to 0.05. We used 200 runs and kept the median values for the top 20 trials.

In order to show the impact of the number of trials in the expected validation results, we follow Henderson et al. (2018) and Dodge et al. (2019). Given that we used Bayesian optimization instead of random search, we applied the *bootstrap* method to estimate mean and variance of the max validation accuracy at 8,000 steps for different number of trials. From trial 10 to 200 we noted an increase of 0.4% in accuracy and a standard deviation that decreases from 2% to 1.3%.

A.2 Hyper-Parameters

We use the same hyper-parameters for pre-training and fine-tuning. For pre-training, the input length is 256 and 512 for fine-tuning if not stated otherwise. We use 80,000 training steps, a **learning rate of 2e^{-5}** and a **warm-up ratio of 0.05**. We disable the attention dropout in BERT but use a **hidden dropout probability of 0.07**. Finally, we use an Adam optimizer with weight decay with the same configuration as BERT.

For SQA we do not use any search algorithm and use the same model and the same hyper-parameters as the ones used in Herzig et al. (2020). The only difference is that we start the fine-tuning from a checkpoint trained on our intermediate pre-training entailment task.



Figure 6: Input representation for model.

A.3 Number of Parameters

The number of parameters is the same as for BERT: 110M for base models and 340M for Large models.

A.4 Training Time

We train all our models on Cloud TPUs V3. The input length has a big impact on the processing speed of the batches and thus on the overall training time and training cost. For a BERT-Base model during training, we can process approximately 8700 examples per second at input length 128, 5100 at input length 256 and 2600 at input length 512. This corresponds to training times of approx. 78 minutes, 133 minutes and 262 minutes, respectively.

A BERT-Large model processes approximately 800 examples per second at length 512 and takes **14 hours** to train.

B Model

For illustrative purposes, we include the input representation using the 6 types of embeddings, as depicted by Herzig et al. (2020).

C Dataset

Statistics of the TABFACT dataset can be found in table 6.

	Statements	Tables
Train	92,283	13,182
Val	12,792	1,696
Test	12,779	1,695
Total	118,275	16,573
Simple	50,244	9,189
Complex	68,031	7,392

Table 6: TABFACT dataset statistics.

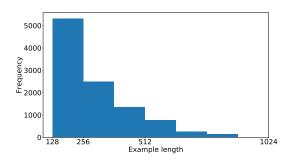


Figure 7: Input length histogram for TABFACT validation dataset when tokenized with BERT tokenizer.

D Columns selection algorithm

Let $cost(.) \in \mathbb{N}$ be the function that computes the number of tokens given a text using the BERT tokenizer, t_s the tokenized statement text, t_{c_i} the text of the column i. We denote the columns as $(c_1, ..., c_n)$ ordered by their scores

$$\forall i \in [1, ..n - 1] f(c_i) > f(c_{i+1})$$

where n is the number of columns. Let m be the maximum number of tokens. Then the cost of the column must verify the following condition.

$$\forall i \in [1..n], c_i \in C_{+i} \text{if}$$

$$2 + cost(t_s) + \sum_{t_{c_j} \in C_{+i-1}} cost(t_{c_j}) + cost(t_{c_i}) \le m$$

where C_{+i} is the set of retained columns at the iteration i. 2 is added to the condition as two special tokens are added to the input: $[CLS], t_s, [SEP], tc_1, ..., tc_n$. If a current column c_i doesn't respect the condition then the column is not selected. Whether or not the column is retained, the algorithm continues and verifies if the next column can fit. It follows C_{+n} contains the maximum number of columns that can fit under m by respecting the columns scoring order.

There is a number of heuristic pruning approaches we have experimented with. Results are given in 7.

Word2Vec (**W2V**) uses a publicly available word2vec (Mikolov et al., 2013) model⁸ to extract one embedding for each token. Let T_S be the set of tokens in the statement and T_C the set of tokens in a column. The cosine similarity for each pair is given by $\forall (s,c) \in T_S \times T_C$

$$f(s,c) = \begin{cases} 1 & \text{if s = c} \\ 0 & \text{if s or c are unknown} \\ \cos(v_s, v_c) & \text{else} \end{cases}$$

where v_i represents the embedding of the token i. For a given column token c we define the relevance with respect to the statement as the average similarity to every token:

$$f(S,c) = \arg_{s \in T_S: f(s,c) > \tau} f(s,c)$$

Where τ is a threshold that helps to remove noise from unrelated word embeddings. We set τ to 0.89. We experimented with max and sum as other aggregation function but found the average to perform best. The final score between the statement S and the column C is given by

$$f(S,C) = \max_{c \in T_C} f(S,c)$$

Term frequency-inverse document frequency (**IWF**) Scores the columns' tokens proportional to the word frequency in the statement and offset by the word frequency computed over all the tables and statements from the training set.

$$f(t_s, c) = \frac{TF(t_s, c)}{\log(WF(c) + 1)}$$

Where $TF(t_s, c)$ is how often the token c occurs in the statement t_s , and WF(c) is the frequency of c in a word count list. The final score of a column C is given by

$$f(t_s, C) = \max_{c \in T_C} \left(\frac{TF(t_s, c)}{\log(WF(c) + 1)} \right)$$

Character N-gram (CHAR) Scores columns by character overlap with the statement. This method looks for sub-list of word's characters in the statement. The length of the characters' list has a minimum and maximum length allowed. In the experiments we use 5 and 20 as minimum and maximum length. Let $\mathbb{L}_{s,c}$ be the set of all the overlapping characters' lengths. The scoring for each column is given by

$$f(t_s, t_c) = \frac{min(max(\mathbb{L}_{s,c}, 5)), 20)}{cost(t_c)}$$

 $^{^{8}}$ https://tfhub.dev/google/tf2-preview/gnews-swivel-20dim/1

Method	PT Size	FT Size	Val
TABLE-BERT		512	66.1
OURS	512	512	$78.3_{\pm0.2}$
	256	512	78.6 ± 0.3
	128	512	77.5 ± 0.3
OURS - HEL	128	512	$76.7_{\ \pm 0.4}$
	128	256	$76.3_{\ \pm 0.1}$
	128	128	71.0 ± 0.3
OURS - HEM	256	512	78.8 ± 0.3
	256	256	$78.1_{\pm0.1}$
	128	512	$78.2_{\pm0.4}$
	128	256	$77.0_{\pm0.2}$
	128	128	72.7 ± 0.2
OURS- W2V	128	512	77.7 $_{\pm 0.3}$
	128	256	$76.0_{\pm0.2}$
	128	128	$70.6_{\pm0.3}$
OURS- IWF	128	512	77.9 $_{\pm 0.2}$
	128	256	$77.2_{\pm0.1}$
	128	128	72.7 ± 0.3
OURS- CHAR	128	512	77.5 ± 0.2
	128	256	74.8 ± 0.1
	128	128	68.7 ± 0.0

Table 7: Accuracy of different pruning methods: The heuristic entity linking (HEL) (Chen et al., 2020), Heuristic exact match (HEM), word-to-vec (W2V), inverse word frequency (IWF), character ngram (CHAR) at different pre-training (PT) and fine-tuning (FT) sizes. Error margins are estimated as half the interquartile range.

E SQA

Table 8 shows the accuracy on the first development fold and the test set. As for the main results, the error margins displayed are half the interquartile range over 9 runs, which is half the difference between the first and third quartile. This range contains half of the runs and provides a measure of robustness.

F Pre-Training Data

When training on the pre-training data we hold out approximately 1% of the data for testing how well the model is solving the pre-training task. In Table 9, we compare the test pre-training accuracy on synthetic and counterfactual data to models that are only trained on the statements to understand whether there is considerable bias in the data. Both datasets have some bias (i.e. the accuracy without table is higher than 50%.). Still there is a sufficient enough gap between training with and without tables so that the data is still useful.

The synthetic data can be solved almost perfectly whereas for the counterfactual data we only reach an accuracy of 84.3%. This is expected as there is no guarantee that the model has enough information to decide whether a statement is true or false for the counterfactual examples.

Data	Model	PT Size	\mathbf{Val}_S	\mathbf{Val}_C
Counterfactual	base	128		82.0
Counterfactual w/o table	base	128		76.0
Synthetic	base	128	94.3	
Synthetic w/o table	base	128	77.8	
Synthetic + Counterfactual	base	128	93.7	79.3
	base	256	98.0	83.9
	base	512	98.4	84.3
Synthetic + Counterfactual	large	128	94.3	81.0
	large	256	98.5	86.8
	large	512	98.9	87.3

Table 9: Accuracy on synthetic (Val_S) and counterfactual held-out sets (Val_C) of the pre-training data.

In table 10 we show the ablation results when removing the counterfactual statements that lack a supporting entity, that is a second entity that appears in both the table and sentence. This increases the probability that our generated negative pairs are incorrect, but it also discards 7 out of 8 examples, which ends up hurting the results.

Data Synthetic	Val 77.6
Counterfactual Counterfactual + Synthetic	75.5 78.6
Counterfactual (only supported) Counterfactual (only supported) + Synthetic	73.6 77.1

Table 10: Comparisons of training on counterfactual data with and without statements that don't have support mentions.

G Salient Groups Definition

In table 11 we show the words that are used as markers to define each of the groups. We first identified manually the operations that were most often needed to solve the task and found relevant words linked with each group. The heuristic was validated by manually inspecting 50 samples from each group and observing higher than 90% accuracy.

		ALL		SEQ		Q1		Q2		Q3	
Data	Size	Dev	Test	Dev	Test	Dev	Test	Dev	Test	Dev	Test
MASK-LM	Base	$60.0_{\pm0.3}$	64.0 ±0.2	35.3 ±0.7	34.6 ±0.0	$72.4_{\ \pm0.4}$	$79.2_{\pm0.6}$	59.7 ±0.4	61.2 ±0.4	50.5 ±1.1	55.6 ±0.7
Counterfactual	Base	$63.2_{\ \pm 0.7}$	$65.0_{\pm0.5}$	$39.3_{\ \pm 0.6}$	$36.5_{\ \pm0.6}$	$74.7_{\ \pm 0.3}$	$78.4_{\ \pm 0.4}$	$63.8_{\pm1.2}$	$63.7_{\ \pm0.3}$	$52.4_{\pm0.7}$	$57.5_{\pm0.7}$
Synthetic	Base	$64.1_{\ \pm0.4}$	$67.4_{\pm0.2}$	41.6 ± 0.8	39.8 ± 0.4	75.3 ± 0.7	79.3 ± 0.1	64.4 ± 0.6	66.2 ± 0.2	55.8 ± 0.7	60.2 ± 0.6
Counterfactual + Synthetic	Base	$64.5 \; \scriptstyle{\pm 0.2}$	$67.9 \; \scriptstyle{\pm 0.3}$	$40.2 \; {\scriptstyle \pm 0.4}$	$40.5 \; {\scriptstyle \pm 0.7}$	75.6 ± 0.3	79.3 ± 0.3	$65.3 \; \scriptstyle{\pm 0.6}$	$67.0_{\ \pm 0.3}$	$55.4_{\pm0.5}$	$61.1_{\pm0.9}$
Counterfactual + Synthetic	Large	$68.0_{\ \pm0.2}$	$71.0_{\ \pm0.4}$	45.8 ± 0.3	44.8 ± 0.8	77.7 $_{\pm 0.6}$	$80.9_{\ \pm 0.5}$	68.8 ± 0.4	$70.6_{\pm0.3}$	$59.6_{\pm0.5}$	$64.0_{\pm0.3}$

Table 8: SQA dev (first fold) and test results. ALL is the average question accuracy, SEQ the sequence accuracy, and QX, the accuracy of the X'th question in a sequence. We show the median over 9 trials, and errors are estimated with half the interquartile range .

Slice	Words
Aggregations	total, count, average, sum,
	amount, there, only
Superlatives	first, highest, best,
	newest, most, greatest, latest,
	biggest and their opposites
Comparatives	than, less, more, better,
-	worse, higher, lower, shorter, same
Negations	not, any, none, no, never

Table 11: Trigger words for different groups.