A Survey and Taxonomy of Distributed Data Mining Research Studies: A Systematic Literature Review

Fauzi Adi Rafrastara, Graduate Student Member, IEEE, Qi Deyu

Abstract- Context: Data Mining (DM) method has been evolving year by year and as of today there is also the enhancement of DM technique that can be run several times faster than the traditional one, called Distributed Data Mining (DDM). It is not a new field in data processing actually, but in the recent years many researchers have been paying more attention on this area. Problems: The number of publication regarding DDM in high reputation journals and conferences has increased significantly. It makes difficult for researchers to gain a comprehensive view of DDM that require further research. Solution: We conducted a systematic literature review to map the previous research in DDM field. Our objective is to provide the motivation for new research by identifying the gap in DDM field as well as the hot area itself. Result: Our analysis came up with some conclusions by answering 7 research questions proposed in this literature review. In addition, the taxonomy of DDM research area is presented in this paper. Finally, this systematic literature review provides the statistic of development of DDM since 2000 to 2015, in which this will help the future researchers to have a comprehensive overview of current situation of DDM.

Index Terms— association rules, classification, clustering, data mining, distributed data mining, parallel data mining.

I. INTRODUCTION

Recently the centralized data mining techniques are commonly used to analyze the large either corporate or scientific data which stored in database [1]. The main challenge in data mining is to find the relationship among data quickly and correctly [2]. The emerging of large and big data yields the heavy process of the single computer to complete the calculation task. However such significant growth of the data volume day by day forces the researchers to provide more advanced method or strategy to solve this problem.

Over the last few years, parallel and distributed computing became more famous mainly on data processing and information extraction. The birth of distributed computing over several years ago could deal with this current problem in which the mined data currently is not only in range of

Qi Deyu is a Professor in School of Computer Science and Engineering, South China University of Technology, Guangzhou, China, 510006. E-mail: qideyu@scut.edu.cn. Megabytes to Gigabytes, but even more than Terabytes and Petabytes. Social media and web service produce a fantastic amount of data which touching the scale of Petabytes daily. The existence of large dataset and the needs to process that information quickly makes the use of distributed or parallel computing is really important today [3].

The commodity hardware currently can be connected to the clusters easily for running the complex task in distributed environment. The combination of data mining and distributed computing can improve the mining performance of data mining algorithm especially in large and distributed dataset. Recently the emerging of DDM becomes extremely important. It focuses on the data analysis in distributed environment while paying attention on several issues related to the computation problem, storage, data communication and human-computer interaction as well [4].

This paper will discuss the current research of distributed data mining (DDM). We downloaded and reviewed 486 high quality research studies to provide the statistics, mind map, and taxonomy regarding the situation of DDM research nowadays. This paper consists of 4 chapters. First chapter is introduction. The second chapter discusses the methodology that we used. The statistical result will be shown and explained in chapter 3. Last chapter will provide the conclusion of this research.

II. RESEARCH METHOD

For reviewing the literature on the DDM field, a systematic methodology was applied in this work. Systematic Literature Review (SLR) initially was a well-known systematic review approach in software engineering area [5][6][7][8][9] and currently becoming more popular in other computer science fields as well, such as cloud computing [10], distributed computing [11], and internet technology [12].

The main objective of SLR is to present the correct assessment, identification and interpretation of all available research evidence regarding the research topic being studied, using the reliable, rigorous and auditable methodology. Finally, SLR can answer the specific research questions based on the collected data after completing the review process [5][11][9].

The review method which applied in this work was following the guidelines proposed by Kitchenham and Charters [11], and also inspired by some other researchers

Fauzi Adi Rafrastara is with the School of Computer Science and Engineering, South China University of Technology, Guangzhou, China, 510006, on leave from Dian Nuswantoro University, Semarang, Indonesia. E-mail: fauzi_adi@yahoo.co.id.

S

[9][5][8][12][10].

A. Review Method

In this work, SLR is divided into 3 stages, namely: planning, conducting and reporting the literature review. On the first stage, there are 3 steps involved. Firstly we identify the requirements for a systematic review. Step 2 is performed to develop the review protocol which is used as a foundation to obtain the sharp result and to reduce the possibility of researcher bias. In this step, research questions are constructed along with defining the search strategy, inclusion and exclusion criteria, quality assessment, and finally data extraction and synthesis process. Those all parts of review protocol are discussed in Section 2.1, 2.2, 2.3, 2.4, 2.5, 2.6. In step 3, we evaluate the developed review protocol. This evaluation is done in planning stage and improved iteratively during the conducting and reporting stage.

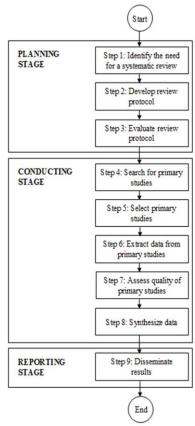


Fig. 1. The steps of SLR Process.

B. Research Question

Research Question (RQ) is formulated mainly to make the review stay focused. According to the PICOC criteria introduced by Kitchenham and Charters [11], we present the summary of Population, Intervention, Comparison, Outcomes, and Context of our research in Table 1.

Based on the PICOC table in Table 1, we develop the research questions and motivation in this literature review as shown in Table 2.

RQ1 to RQ3 are constructed to help researchers to evaluate the context of the primary studies. They provide the summary and synopsis of some particular publications, authors and research areas in DDM field. On the other hand, RQ4 to RQ7 are the main research questions on this literature review. They talk about the datasets, popular methods and new proposed methods in this field.

TABLE 1
UMMARY OF PICOC

	SUMMARTOFTICOC
Population	Distributed system, parallel system
Intervention	Data mining, methods, algorithms, techniques,
Comparison	datasets
Comparison	-
Outcomes	Successful DDM methods
Context	Studies in industry and academia

	TABLE	2									
RESE	RESEARCH QUESTIONS AND MOTIVATIONS OF LITERATURE REVIEW										
ID	Research Question	Motivation									
RQ1	Which journal is the most significant in DDM journal?	Identifying the most significant journal in DDM									
RQ2	Who are the most active and influential researchers in the DDM field?	Identifying the most active and influential researchers who contributed so much in DDM field									
RQ3	What kind of research topics are selected by researchers in the DDM field?	Identifying the research topics and trends in DDM									
RQ4	What kinds of datasets that commonly used for DDM?	Identifying the datasets that commonly used in DDM									
RQ5	What kinds of methods are used for DDM?	Identifying opportunities and trends for DDM's method									
RQ6	What kinds of methods are the most used for DDM?	Identifying the most used methods in DDM									
RQ7	What kinds of method improvements are proposed for DDM?	Identifying the proposed method improvements for DDM									

To give the simpler illustration regarding our research questions, the basic mind map of this systematic literature review is provided as shown in Figure 2.

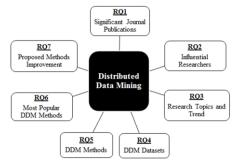


Fig. 2. Mind Map of Research Questions.

C. Search Process

On the conducting stage, the step is started with searching for primary studies. It consists of several activities, such as selecting digital libraries, defining the search string and retrieving the high quality papers that related to the research topic which being discussed. To find the high quality papers, some digital libraries must be specified first. Three well known literature databases in the field of computer science are selected and listed as follows:

1) ACM Digital Library (dl.acm.org)

- 2) *IEEE eXplore (ieeeexplore.ieee.org)*
- 3) ScienceDirect (sciencedirect.com)

Specific search string is used to collect the articles from those three digital libraries. The search string is developed based on the following steps:

1) Defining the search term based on PICOC criteria, especially from Population and Intervention.

Defining the search term from research questions.

3) Defining the search term in relevant titles, abstracts and keywords.

4) Defining the synonyms, antonyms and alternative spellings of search terms.

5) Implementing the advanced search string using identified search terms, Boolean AND and OR.

The resulted search string is as follows:

(Distributed OR parallel) AND (("data mining") AND (method* OR algorithm OR datasets))

The search string is adjusted depend on the specific requirements of each digital library. However, the original search will be kept to avoid the significant increment of irrelevant studies. During the search process, search string is implemented based on the title, abstract and keyword of the documents. The studies selected in this literature review are the high reputation journals that obtained from 3 popular online digital libraries: ScienceDirect, IEEExplore, and ACM. The search process is conducted in the end of Mei 2015, covering the papers published since January 2000 to Mei 2015

	INCLUSION AND EXCLUSION CRITERIA
	Studies that discussing data mining technique in
	distributed environment.
	Studies that discussing the improvement or
	implementation of DDM and conducting the experiment
Inclusion	using at least 1 DDM algorithm.
Criteria	Studies published in journal, transaction or high quality
	conference.
	For the same studies that have duplicate publication,
	only the most complete and newest one will be included.
	Studies published within January 2000 to Mei 2015.
	Studies that discussing Data Mining but not using
	Distributed/Parallel System.
	Studies that discussing Distributed/Parallel System but
	not using Data Mining techniques.
Exclusion	Studies without experimental process and result using at
Criteria	least 1 DDM Algorithm. Demonstration product or
Cinena	software will not be considered as an experimental
	process.
	The data is not a text or number. Graph and Image will
	be excluded.
	Studies that not written in English

TABLE 3

TABLE 4 STUDIES SELECTION

No.	Publisher	Stages												
140.	rublisher	1	2	3	4	5								
1.	SD	336	328	82	68	68								
2.	ACM	35	20	9	6	6								
3.	IEEE	EE 97 33 14		11	11									
Total		468	381	105	85	85								

D. Paper Selection

Primary study selections are conducted by using the inclusion and exclusion criteria of the searched articles. Table 3 is showing the accepted and unaccepted criteria of the documents being reviewed.

The search result is stored and managed using a software package, called Mendeley (<u>http://mendeley.com</u>). There are 5 stages in paper selection which described as follows:

1) Applying the search query to all digital libraries.

2) *Excluding the invalid and duplicate documents.*

3) Applying inclusion and exclusion criteria to the papers title, abstract and keywords.

4) Applying inclusion and exclusion criteria to the introduction and conclusion part of the papers.

5) Reviewing the selected documents and applying the inclusion and exclusion criteria to the text or content.

Table 4 is showing the stages along with digital libraries and numbers of study that has been identified. All of the involved studies are listed in Table A-4 in Appendix.

III. RESEARCH RESULT

A. Significant Journal Publications

Among 85 final studies which downloaded from 3 digital libraries, there are 34 journal names and 4 publishers that successfully identified. According to the Scimago Journal Ranking (SJR) (<u>http://scimagojr.com</u>) those papers vary in SJR's indicator and quartile category. 2 journals published more than 10 articles discussing about DDM, such as: Future Generation Computer Systems and Journal of Parallel and Distributed Computing, in which both are published by Elsevier. 17 Journals only published each 1 paper related to this topic. The detail SJR statistic of selected studies is shown in Appendix, Table A-5.

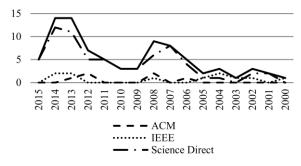


Fig. 3. The growth of studies about DDM year by year

B. Most Active and Influential Researchers

According to the data successfully collected, 251 researchers are involved in publishing 85 high quality papers regarding DDM. However, there are only 17 researchers which published 2 or more papers in ACM, IEEE or ScienceDirect. Fig. 4 shows the name of the researchers who published more than 1 paper in DDM area. Unfortunately, only 4 researchers which put their name as a first author and only one of them that constantly published up to 3 papers. Jaideep Vaidya and Domenico Talia can be noted that they are

the most active researchers in this area with 3 publications, and surprisingly Jaideep Vaidya has successfully published his 3 papers as a first author.

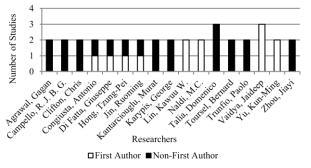


Fig. 4. Most active and influential researchers in DDM field.

C. Research Topics in DDM

In this section, we categorize the paper contents into 3 categories, those are: Improvement, Implementation and Parallelism. Improvement means the researchers proposed the novelty or improvement in DDM area. Mostly it relates to the improvement of the existing algorithm and improvement in data security.

Implementation means the researchers attempted to apply or implement the current DDM technology to satisfy their needs. It can be the implementation of existing DDM algorithm to different area, such as computer science, medical, or even transportation.

Whereas parallelism is an effort of the researchers to convert the conventional data mining into distributed one. They modified and improved the DM algorithm to be DDM algorithm, and then compared each other to show and prove that DDM algorithm is better than conventional one.

Regarding the improvement part, we conclude that there are three areas targeted by the researchers, called: efficiency, effectiveness and security. Most of researchers are focusing on improvement of efficiency in DDM, followed by improvement on security and effectiveness.

Talking about improvement of efficiency, it contains speedup, resource & cost, and scalability. Speedup focuses on the improvement of the speed during processing data and collecting result. Resource & cost means invention of reducing the involved resource during the data processing as well as minimizing the cost for the project. Improvement of scalability is more about ideas to create a technology that can be scaled up easily according to the needs of fast data processing with much bigger data later on. As a result, 25 papers are discussing the improvement in efficiency, and 17 of them are focusing on speedup enhancement. Statistic of papers distribution regarding improvement of efficiency is illustrated in Fig. 6 and Fig. 7.

On the other hand, improvement of effectiveness in DDM research field mainly focuses on the level of accuracy during the mining process and result gathering. Information produced by DDM technology should be much better in term of accuracy, day by day, so that it can help to make a better

decision as well. Not many researchers pay more attention on this field. It was only 4 studies that proposing the enhancement in term of accuracy.

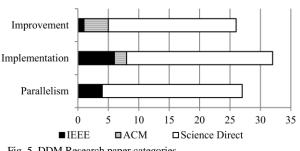
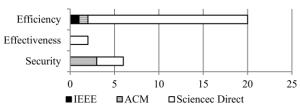
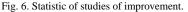


Fig. 5. DDM Research paper categories





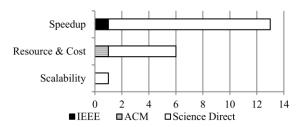


Fig. 7. Statistic of studies of improvement in efficiency.

Regarding the enhancement of security part in DDM, 9 studies are identified proposing the new level of security. All of them are discussing about privacy preserving.

In 2015, Loh & Yu [13] introduced CudaSCAN, the improvement of performance of DBSCAN algorithm by adding the power of GPU accelerator. They were not only simply adding GPU technology inside, but they enhanced the use of GPU so that it could perform better in term of efficiency (speed up) compared to CUDA-DClast, the existing GPU-based DBSCAN [14]. Cuzzocrea et al. also discussed the hottest topic here (speedup), by proposing the so called Tree-based Distributed Uncertain Frequent Itemset Mining [15]. This algorithm mainly is used to mine the constrained frequent itemsets from distributed uncertain data.

Enhancement in accuracy has been done by Di Fatta et. al. [16] in which they improved the k-means algorithm to be the so called Epidemic K-Means algorithm. It is a fully distributed K-Means method that does not require global communication and it is intrinsically fault tolerant. The authors of [17] also proposed a novel idea in security area, by using harmony search and pruning ensemble for malware detection. According to their experiment, this algorithm outperforms the existing ensemble algorithm in term of detection accuracy.

In the security field, the algorithm improvement has been done by adding the privacy preserving feature into several DDM algorithms, such as Naive Bayes [18], ID3 [19], Random Forest [20], Apriori [21], Back Propagation [22], etc.

Since the term of data mining was firstly introduced in the computer science field in 1989 [23], so it can be normal if DDM is much more famous in computer science rather than other fields of science. From the Fig. 8, we can see that the difference between numbers of studies discussing DDM in Computer Science (CS) and other disciplines is too wide. There are 82 studies discussed purely about CS and only 2 studies about collaboration between CS and medical. There is only 1 paper involving transportation field that has been recorded in this survey.

Zheng & Wang in 2014 attempted to parallelize the Pruning Eclat Algorithm by using MapReduce to study the method of road transport management information [23]. By the parallelism, this algorithm achieved a better performance by reducing a time waste more than 40% compared to the conventional one. Parallel implementation is also used beyond the computer science field, such as Medical, wherein Genetic Algorithm was parallelized to analyze the large datasets as published by Rausch et al. in 2008. They proposed such technique to discover patterns in genetic markers that indicate the tendency to multifactorial disease [24]. Olejnik et al. also discussed the cross-field research when they implemented the parallel algorithm in medical science field. The paper involved Clustering Distributed Progressive algorithm using DiabCare Medical Database [25].

Especially in computer science area, since the number of identified studies is too big, then we break it down into 8 categories, those are: Network & Internet, Software Engineering, Security & Privacy, Hardware Acceleration, Bioinformatics, E-Government, and General Data Mining Area. Topic distribution of the DDM studies can be seen in Figure 9. Network & Internet, Security & Privacy, and Hardware Acceleration can be considered as hot topic beside General DDM field. 35 studies have been identified that their focuses are on the general DDM area. This topic covers the discussion about DDM method improvement, implementation, or parallelism without concerning to any other computer science fields.

D. Datasets Used in DDM

This section will discuss deeper about datasets used by researchers in DDM. According to the access of the dataset, we classify them into two categories, namely: public and private dataset. Those classifications are derived from the dataset used and mentioned by the researchers in their studies. 42% of researchers use private databases, whereas 38% use the public one. Surprisingly, 16% of studies involve both public and private datasets. The rest 4% are considered using unknown dataset, since they did not mention what dataset that they use. The detail statistic regarding dataset and research paper can be seen in Fig. 10 (*Left*).

Most of the public dataset recorded in this survey are derived from UCI machine learning (<u>http://archive.ics.uci.edu/</u><u>ml/datasets.html</u>).

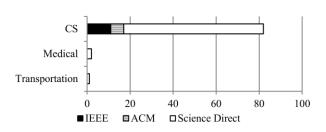


Fig. 8. Statistic of DDM studies in CS and non CS.

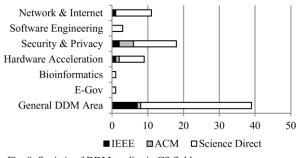


Fig. 9. Statistic of DDM studies in CS field.

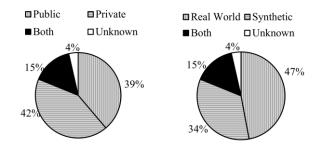


Fig. 10. Statistic dataset based on access (Left) and origin (Right)

Regarding the origin of dataset, we divide them into two groups, called: real world and synthetic dataset. Real world dataset means the researcher captured the real data directly from the nature, whereas synthetic dataset means data is obtained from the simulation or created by themself. 47% of studies use the real world datasets, whereas 34% of them use the synthetic one. What interesting is 16% of studies use both real world and synthetic data for their experiment.

Most of the public dataset that used by DDM researchers collected from the UCI Machine Learning Repository. There are 37 studies using this repository and 120 different UCI datasets have been downloaded for their experiments. Iris and Mushroom become the most popular UCI dataset since they are used in 9 different DDM papers. In addition, 9 papers with private dataset collected the data by utilizing IBM Generator Tool.

E. Method Used in DDM

According to Luo et al., algorithm library layer of data mining is composed by three main components, such as: association, classification, and clustering [1]. This paper is following their idea and breaking down the DDM algorithm into the same 3 main problems.

Based on this review, 85 DDM studies come up with 192 numbers of algorithms in total, in which some of them use the same popular algorithm, such as apriori, k-means, knn, and decision tree. Surprisingly, we have found 137 different kinds of methods that used in DDM research, including association, classification and clustering algorithm.

Detail statistic of methods involved is listed in Table A-2 (Appendix). The Fig. 12 illustrates the distribution of methods according to data mining categories.

We have found the fact that there are 53 different clustering algorithms, 42 classification algorithms and 42 association algorithms have been discussed in 85 reviewed research papers. It means that there are some studies involving more than one DDM problems in a single research paper. In 2013, Villar et al. did an experiment by involving genetic algorithm (classification) and hill climbing algorithm (clustering) to get the optimal internal configuration of all the switches in the network of large supercomputers that running parallel applications [26]. In another research article, Ericson and Pallickara studied 4 clustering algorithms and 2 classification algorithms by doing the benchmark test using Mahout backend code [27].

As mentioned in the beginning of this section, 192 numbers of algorithms are involved in our 85 main research papers. Most of them are clustering algorithms, with 74 algorithms, followed by classification and association with 63 and 55 algorithms respectively. The detail statistic regarding DDM methods reviewed in this paper is listed in Appendix, Table A-2.

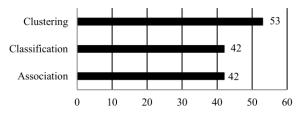


Fig. 11. Statistic of methods involved

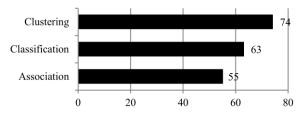


Fig. 12. Statistic of frequent methods used

F. Most Used Method in DDM

By using the statistic from the previous section, now we can come up with the statistic of the most used method in DDM research (*see Table 4*). In Association category, 5 algorithms are used more than once. The most popular one is Apriori algorithm with 9 papers involved.

TABLE 4											
MOST USED DDM METHODS											
Category		Algo Name	Studies	Totals							
	1.	Apriori	[14][15][29][30][31] [32][33][20][34]	9							
Association	2.	Eclat	[28][35]	2							
Association	3.	FP-Tree	[36][37]	2							
	4.	TPFP	[36][38]	2							
	5.	BTPFP	[36][38]	2							
	1.	ID3	[18][39][40][41]	4							
	2.	C4.5	[33][41][42][43][44]	9							
			[45][46][47][48]								
Classification	3.	Neural Network	[49][50][51]	3							
	4.	Naive Bayes	[17][26][52]	3							
	5.	K-Nearest	[37][53][54]	3							
		Neighbor									
	1.	K-Means	[37][42][26][53][54]	12							
			[55][56][57][58][15]								
			[59][60]								
	2.	P2P K-Means	[56][61][15]	3							
	3.	Expectation	[34][53][62][63][64]	5							
Clustering		Maximization									
		(EM)									
	4.	DBSCAN	[33] [65]	2							
	5.	SOM	[66][67]	2							
	6.	AutoClass	[42][68]	2							
	7.	DPC	[55][24]	2							

On the other hand, Classification category has 42 different algorithms whereby 5 of them can be regarded as the most popular one since their algorithms are involved in more than 2 research studies, i.e. ID3, C4.5, Neural Network, Naive Bayes, and K-Nearest Neighbor.

Finally in clustering area, 7 out of 53 algorithms can be noted as the most popular one. K-Means algorithm is leading conveniently with 12 studies involved, whereas Expectation Maximization (EM) and P2P K-Means has only 5 and 3 research papers respectively.

G. Proposed Method Improvement for DDM

Around 30% of the studies that have been reviewed are talking about DDM improvement. Most of the improvement parts are done in Association area with 15 papers involved. The distribution of improvement papers either in classification and clustering are the same, both of them have 8 studies only.

The list of new algorithms can be seen in Table A-3 (Appendix). In Association category, 14 algorithms belong to Frequent Pattern Mining, whereas Sequence Pattern Mining only has 1 proposed algorithm, called Prioritized Sensitive Patterns with Dynamic Blocking [28]. In 2010, Yu & Zhou [29] attempted to improve the capability of Parallel FP-Tree, by proposing a novel approach called Tidset-based Parallel FP-Tree (TPFP) and Balanced Tidset-based Parallel FP-Tree (BTPFP). In 2013, their proposed algorithm both are implemented on the research of Lin & Lo to construct 4 novel algorithms, they are: Equal Working Set (EWS), Request on Demand (ROD), Small Size Working Set (SSWS), and Progressive Size Working Set (PSWS) algorithm. Their improvement can provide a fast and scalable mining service

for frequent pattern mining in many-task computing environment.

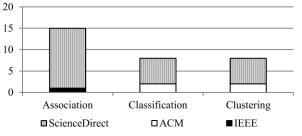


Fig. 13. Numbers of paper discussing improvement of DDM algorithm

In Classification field, there is an interesting fact that 5 out of 8 proposed methods are focused on security part. The goal of such methods is to avoid disclosing data beyond its source. The researchers proposed the hybridization of algorithm by combining the DDM classification method with privacy preserving technique. Vaidya et. al. improved the security level of ID3 Decision Tree and Naive Bayes by adding the capability of privacy preserving to those both algorithms [19][18]. In [18] they proposed that secure classification algorithms for vertically and horizontally partitioned data, whereas in [19] only for vertically partitioned data. In 2013, Sheen et al. [17] proposed a music inspired algorithm, called Harmony Search Ensemble (HS_ENSEM). This method is utilized for malware detection. An Ensemble is constructed by using multiple heterogeneous classifiers in parallel fashion. To get the pruned set, the harmony search is utilized to choose the best set of classifiers which obtained from the ensemble.

By the 8 novel clustering algorithms, K-Means becomes popular algorithm to improve as well as Expectation Maximization (EM). The original K-Means was improved twice to be Sequential Sampling Spectral K-Means [30] and Epidemic K-Means [16]. In 2012 Di Fatta et al [16] proposed the fully distributed K-Means Algorithm (Epidemic K-Means) wherein they claimed that global communication is not required anymore by using this method and it is intrinsically fault tolerant. As mentioned above, EM also becomes famous algorithm here as it is used and improved twice by the different researchers [31][32]. In 2005 the basic EM was combined with Privacy Preserving (PP) technique by Merugu and Ghosh [31] to enhance the security level of EM method. At the end, the researchers claimed that based on their experiment, PPEM can achieve the high quality global cluster with little loss of privacy. This technique actually is based on building probabilistic models of the data at each local site, in which the parameters are transmitted to a central location afterwards. Another story happened in 2015 where Loh & Yu [13] proposed an improvement in clustering algorithm. They successfully improved the efficiency of DBSCAN algorithm, by proposing a novel technique called CudaSCAN. The researchers explained that there are three phases in CudaSCAN: (1) Partitioning the entire dataset; (2) local clustering within sub-regions in parallel; (3) merging the local clustering results. By their experiments, they claimed that CudaSCAN outperformed CUDA-DClust (a previous DBSCAN extention), by up to 163.6 times.

H. DDM Taxonomy

By considering the review outcome from 86 high reputation studies, DDM taxonomy is proposed to map the current situation of DDM research. This taxonomy is aimed to help the future researcher to get the simple way to understand the general DDM area, including the hot area inside and the gap between topics under DDM field. This taxonomy is developed from the data collected during the review process. The references supporting this taxonomy are provided in Table A-4 (Appendix).

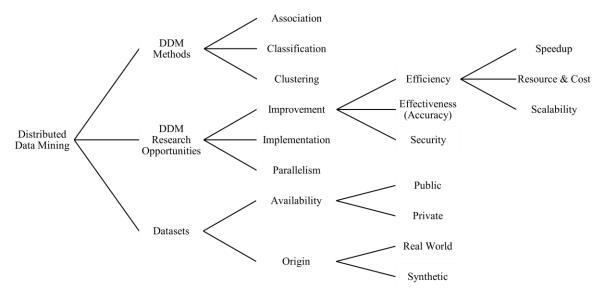


Fig 14. DDM Taxonomy

Firstly DDM is divided into three categories, those are: DDM Problem, DDM Research, and Dataset. In DDM Problem, we classify the reviewed papers into 3 sub categories, namely: Association, Classification, and Clustering. The DDM research study can be one of those items or combination of several categories that mentioned above.

DDM Research has also 3 sub categories, called: Improvement, Implementation, and Parallelism. Only Improvement that has sub categories, those are: Efficiency, Effectiveness (accuracy), and Security. Efficiency itself can be explored deeper by classifying it into 3 groups: Speed up, Resource & Cost, and Scalability. Effectiveness is emphasizing on the accuracy of the algorithm, whereas in the security part, the previous researchers just focused on the implementation or improvement of the privacy preserving in DDM field.

The Dataset can be assessed from their availability and their origin. Availability means weather the dataset is publicly available or not. Origin means weather the researcher captures the dataset from the real data or generates it synthetically. The complete DDM Taxonomy is illustrated in Fig. 14.

IV. CONCLUSION

This survey is conducted using systematic literature review methodology. The aim of SLR is to find the answers of some specific research questions by analyzing, assessing, identifying and interpreting all available research evidences related to the research topic being studied, using the reliable, rigorous and auditable methodology [5][9][11].

The contribution of SLR in this study is mainly to identify and analyze the trends, datasets and methods used in DDM research between 2000 and 2015. By following the SLR methodology, we collected more than 400 high quality journal articles from three major digital libraries (such as: IEEE, ScienceDirect, and ACM), and finally 85 papers that have direct discussion about DDM were selected. Seven research questions has been constructed, explored, and answered in this study as well.

Based on the analysis of the selected studies, those papers can be categorized into 3 major focuses: DDM Research Opportunities, DDM Datasets, and DDM Methods. Regarding DDM Research Opportunities, actually DDM area is still widely opened for all researchers around the world, since the research improvement that has been done is not so high, it is only 26 out of 85 DDM journal papers, or about 30.6 % from the total selected studies. In addition, the gap between improvement in efficiency and effectiveness is quite big. There are 20 papers proposing a new method for efficiency, but only 2 papers emphasizing on the enhancement of effectiveness. By this fact, the effectiveness of DDM technique, especially about level of accuracy, can be an interesting topic for the next DDM research, so that the quality improvement of a new method is not merely about speed or efficiency, but the accuracy as well. The improvement of security is also cannot be underestimated since the privacy preserving issue will always be the hot issue to be discussed and improved.

The majority implementations of DDM are in computer science field. It is noted that there are only 2 papers discussing DDM in the area beyond computer science according this survey, those are 2 papers in Medical field and 1 paper in Transportation field. It means that the area of DDM research actually is wide and open. A lot of research field that have not been influenced by DDM technology yet. Or if there are some other fields that already used DDM technology, but their research and innovation have not been published yet. It can be a good opportunity for the researcher to do such kind of research and publish it.

On the other hand, we have found a fact that majority papers in DDM field are using the private dataset. Actually the proportion of private and public dataset according to our survey is almost the same. However the numbers of private dataset that have been used by DDM researchers is slightly higher than the public one. There are 42% of DDM papers are using the private dataset and 39% of them are using the public data. And surprisingly there are 15% of the studies that use both private and public dataset. However, the fact about the dominance of the use of the private dataset is very lamentable. It can be a critical problem for the continuity of DDM research later on, since a proposed method cannot be compared with the existing method if the dataset is private. It is impossible to make sure whether the result of the proposed method is surely better than the existing one or not.

Regarding the method used in DDM field, this paper categorized it into 2 topic areas, which are: the methods mostly used in DDM research and the new methods proposed by DDM researchers. DDM method basically is coming from the Data Mining paradigm. There are three major groups on DDM method, called: Association, Classification, and Clustering. In Association area, Apriori algorithm is the most used method with 9 papers involved. C4.5 Decision Tree becomes the most famous method in Classification area with 9 papers. Whereas for the clustering algorithm, K-Means takes the place with 12 studies that conducting experiment with this algorithm.

Finally, the improvement of algorithm in DDM field since January 2000 to Mei 2015 have discussed in 26 studies (downloaded from ACM, IEEE, and ScienceDirect). Association algorithm becomes the top choice to improve in which 15 studies are discussing about improvement in Association Rule Mining. 8 improvements are happened in classification algorithm wherein security is very dominant here. 5 out of 8 studies addressed the security problem in classification algorithm. 8 novel approaches are also proposed in clustering algorithm. In this area, the enhancement of kmeans and EM looks like the favorite of the researchers.

The last but not least, DDM taxonomy has been proposed with the aim to help the future researcher to have simpler and better understanding regarding DDM field. The taxonomy illustrates the map inside the DDM area so that the researcher can easily find the specific area that want to be focused to.

References

- J. Luo, M. Wang, J. Hu, and Z. Shi, "Distributed data mining on Agent Grid: Issues, platform and development toolkit," Futur. Gener. Comput. Syst., vol. 23, no. 1, pp. 61–68, 2007.
- [2] F. Min, H. He, Y. Qian, and W. Zhu, "Test-cost-sensitive attribute reduction," Inf. Sci. (Ny)., vol. 181, no. 22, pp. 4928–4942, 2011.
- [3] R. Jin and G. Agrawal, "A methodology for detailed performance modeling of reduction computations on SMP machines," Perform. Eval., vol. 60, no. 1–4, pp. 73–105, 2005.
- [4] S. Mukherjee and H. Kargupta, "Distributed probabilistic inferencing in sensor networks using variational approximation," J. Parallel Distrib. Comput., vol. 68, no. 1, pp. 78–92, 2008.
- [5] P. Brereton, B. a. Kitchenham, D. Budgen, M. Turner, and M. Khalil, "Lessons from applying the systematic literature review process within the software engineering domain," J. Syst. Softw., vol. 80, no. 4, pp. 571–583, 2007.
- [6] S. Beecham, N. Baddoo, T. Hall, H. Robinson, and H. Sharp, "Motivation in Software Engineering: A systematic literature review," Inf. Softw. Technol., vol. 50, no. 9–10, pp. 860–878, 2008.
- [7] B. Kitchenham, O. Pearl Brereton, D. Budgen, M. Turner, J. Bailey, and S. Linkman, "Systematic literature reviews in software engineering - A systematic literature review," Inf. Softw. Technol., vol. 51, no. 1, pp. 7– 15, 2009.
- [8] R. S. Wahono, "A Systematic Literature Review of Software Defect Prediction : Research Trends , Datasets , Methods and Frameworks," J. Softw. Eng., vol. 1, no. 1, pp. 1–16, 2015.
- [9] R. Latif, H. Abbas, S. Assar, and Q. Ali, "Cloud Computing Risk Assessment: A Systematic Literature Review," in Future Information Technology, 2013, pp. 285–295.
- [10] I. Polato, R. Ré, A. Goldman, and F. Kon, "A comprehensive view of Hadoop research—A systematic literature review," J. Netw. Comput. Appl., vol. 46, pp. 1–25, 2014.
- [11] B. Kitchenham and S. Charters, "Guidelines for performing Systematic Literature Reviews in Software Engineering," Engineering, vol. 2, p. 1051, 2007.
- [12] I. Hydara, A. B. Sultan, H. Zulzalil, and N. Admodisastro, "Current state of research on cross-site scripting (XSS) – A systematic literature review," Inf. Softw. Technol., vol. 58, pp. 170–186, 2015.
- [13] W.-K. Loh and H. Yu, "Fast density-based clustering through dataset partition using graphics processing units," Inf. Sci. (Ny)., vol. 308, no. 2010, pp. 94–112, 2015.
- [14] C. Bohm, R. Noll, C. Plant, and B. Wackersreuther, "Density-based Clustering using Graphics Processors," in Proceeding of the 18th ACM conference on Information and knowledge management - CIKM '09, 2009, pp. 661–670.
- [15] A. Cuzzocrea, C. K. S. Leung, and R. K. Mackinnon, "Mining constrained frequent itemsets from distributed uncertain data," Futur. Gener. Comput. Syst., vol. 37, pp. 117–126, 2014.
- [16] G. Di Fatta, F. Blasa, S. Cafiero, and G. Fortino, "Fault tolerant decentralised K-Means clustering for asynchronous large-scale networks," J. Parallel Distrib. Comput., vol. 73, no. 3, pp. 317–329, 2013.
- [17] S. Sheen, R. Anitha, and P. Sirisha, "Malware detection by pruning of parallel ensembles using harmony search," Pattern Recognit. Lett., vol. 34, no. 14, pp. 1679–1686, 2013.
- [18] J. Vaidya, M. Kantarcioglu, and C. Clifton, "Privacy-preserving Naïve Bayes classification," VLDB J., vol. 17, no. 4, pp. 879–898, 2008.
- [19] J. Vaidya, C. Clifton, M. Kantarcioglu, and A. S. Patterson, "Privacypreserving decision trees over vertically partitioned data," ACM Trans. Knowl. Discov. Data, vol. 2, no. 3, pp. 1–27, 2008.
- [20] E. Magkos, M. Maragoudakis, V. Chrissikopoulos, and S. Gritzalis, "Accurate and large-scale privacy-preserving data mining using the election paradigm," Data Knowl. Eng., vol. 68, no. 11, pp. 1224–1236, 2009.
- [21] X. Yi and Y. Zhang, "Privacy-preserving distributed association rule mining via semi-trusted mixer," Data Knowl. Eng., vol. 63, no. 2, pp. 550–567, 2007.
- [22] S. Samet and A. Miri, "Privacy-preserving back-propagation and extreme learning machine algorithms," Data Knowl. Eng., vol. 79–80, pp. 40–61, 2012.
- [23] X. Zheng and S. Wang, "Study on the Method of Road Transport Management Information Data Mining based on Pruning Eclat Algorithm and MapReduce," Procedia - Soc. Behav. Sci., vol. 138, pp. 757–766, 2014.

- [24] T. Rausch, A. Thomas, N. J. Camp, L. a. Cannon-Albright, and J. C. Facelli, "A parallel genetic algorithm to discover patterns in genetic markers that indicate predisposition to multifactorial disease," Comput. Biol. Med., vol. 38, no. 7, pp. 826–836, 2008.
- [25] R. Olejnik, T. F. Fortis, and B. Toursel, "Webservices oriented data mining in knowledge architecture," Futur. Gener. Comput. Syst., vol. 25, no. 4, pp. 436–443, 2009.
- [26] J. a. Villar, F. J. Andújar, J. L. Sánchez, F. J. Alfaro, J. a. Gámez, and J. Duato, "Obtaining the optimal configuration of high-radix Combined switches," J. Parallel Distrib. Comput., vol. 73, no. 9, pp. 1239–1250, 2013.
- [27] K. Ericson and S. Pallickara, "On the performance of high dimensional data clustering and classification algorithms," Futur. Gener. Comput. Syst., vol. 29, no. 4, pp. 1024–1034, 2013.
- [28] B. N. Keshavamurthy, D. Toshniwal, and B. K. Eshwar, "Hiding cooccurring prioritized sensitive patterns over distributed progressive sequential data streams," J. Netw. Comput. Appl., vol. 35, no. 3, pp. 1116–1129, 2012.
- [29] K.-M. Yu and J. Zhou, "Parallel TID-based frequent pattern mining algorithm on a PC Cluster and grid computing system," Expert Syst. Appl., vol. 37, no. 3, pp. 2486–2494, 2010.
- [30] D. Mavroeidis and P. Magdalinos, "A Sequential Sampling Framework for Spectral k-Means Based on Efficient Bootstrap Accuracy Estimations: Application to Distributed Clustering," ACM Trans. Knowl. Discov. Data, vol. 6, no. 2, pp. 1–37, 2012.
- [31] S. Merugu and J. Ghosh, "A privacy-sensitive approach to distributed clustering," Pattern Recognit. Lett., vol. 26, no. 4, pp. 399–410, 2005.
- [32] X. Zhang, W. K. Cheung, and C. H. Li, "Learning latent variable models from distributed and abstracted data," Inf. Sci. (Ny)., vol. 181, no. 14, pp. 2964–2988, 2011.
- [33] E.-H. (Sam) Han, G. Karypis, and V. Kumar, "Scalable parallel data mining for association rules," IEEE Trans. Knowl. Data Eng., vol. 12, no. 3, pp. 337–352, 2000.
- [34] V. Fiolet and B. Toursel, "A clustering method to distribute a database on a grid," Futur. Gener. Comput. Syst., vol. 23, no. 8, pp. 997–1002, 2007.
- [35] K. W. Lin and S. Chung, "A fast and resource efficient mining algorithm for discovering frequent patterns in distributed computing environments," Futur. Gener. Comput. Syst., vol. 52, pp. 49–58, 2015.
- [36] K. W. Lin and Y. C. Luo, "Efficient Algorithms for Frequent Pattern Mining in Many-Taks Computing Environments," Knowledge-Based Syst., vol. 49, pp. 620–623, 2013.
- [37] D. Nguyen, B. Vo, and B. Le, "Efficient strategies for parallel mining class association rules," Expert Syst. Appl., vol. 41, no. 10, pp. 4716– 4729, 2014.
- [38] M. Rodríguez, D. M. Escalante, and A. Peregrín, "Efficient Distributed Genetic Algorithm for Rule extraction," Appl. Soft Comput., vol. 11, no. 1, pp. 733–743, 2011.
- [39] L. Vu and G. Alaghband, "Novel parallel method for association rule mining on multi-core shared memory systems," Parallel Comput., vol. 40, no. 10, pp. 768–785, 2014.
- [40] Z. Farzanyar, M. Kangavari, and N. Cercone, "P2P-FISM: Mining (recently) frequent item sets from distributed data streams over P2P network," Inf. Process. Lett., vol. 113, no. 19–21, pp. 793–798, 2013.
- [41] M. M. Rashid, I. Gondal, and J. Kamruzzaman, "A Technique for Parallel Share-frequent Sensor Pattern Mining from Wireless Sensor Networks," Procedia Comput. Sci., vol. 29, pp. 124–133, 2014.
- [42] A. Faro, D. Giordano, and F. Maiorana, "Mining massive datasets by an unsupervised parallel clustering on a GRID: Novel algorithms and case study," Futur. Gener. Comput. Syst., vol. 27, no. 6, pp. 711–724, 2011.
- [43] T. Tassa and E. Gudes, "Secure distributed computation of anonymized views of shared databases," ACM Trans. Database Syst., vol. 37, no. 2, pp. 1–43, 2012.
- [44] J. C. da Silva and M. Klusch, "Inference in distributed data clustering," Eng. Appl. Artif. Intell., vol. 19, no. 4, pp. 363–369, 2006.
- [45] Y. Zhang, F. Zhang, Z. Jin, and J. D. Bakos, "An FPGA-Based Accelerator for Frequent Itemset Mining," ACM Trans. Reconfigurable Technol. Syst., vol. 6, no. 1, pp. 1–17, 2013.
- [46] M. Coppola and M. Vanneschi, "High-performance data mining with skeleton-based structured parallel programming," Parallel Comput., vol. 28, no. 5, pp. 793–813, 2002.
- [47] M. S. Pérez, A. Sánchez, V. Robles, P. Herrero, and J. M. Peña, "Design and implementation of a data mining grid-aware architecture," Futur. Gener. Comput. Syst., vol. 23, no. 1, pp. 42–47, 2007.

- [48] K.-M. Yu, J. Zhou, T. P. Hong, and J. L. Zhou, "A load-balanced distributed parallel mining algorithm," Expert Syst. Appl., vol. 37, no. 3, pp. 2459–2464, 2010.
- [49] C. Ghedini Ralha and C. V. Sarmento Silva, "A multi-agent data mining system for cartel detection in Brazilian government procurement," Expert Syst. Appl., vol. 39, no. 14, pp. 11642–11656, 2012.
- [50] G. Wu, H. Zhang, M. Qiu, Z. Ming, J. Li, and X. Qin, "A decentralized approach for mining event correlations in distributed system monitoring," J. Parallel Distrib. Comput., vol. 73, no. 3, pp. 330–340, 2013.
- [51] D. Jin and S. G. Ziavras, "A super-programming approach for mining association rules in parallel on PC clusters," IEEE Trans. Parallel Distrib. Syst., vol. 15, no. 9, pp. 783–794, 2004.
- [52] G. A. Ruoming Jin, Ge Yang, "Shared Memory Parallelization of Data Mining Algorithms," IEEE Trans. Knowl. Data Eng., vol. 17, no. 1, pp. 71–89, 2005.
- [53] G. Lee, W. Yang, and J. M. Lee, "A parallel algorithm for mining multiple partial periodic patterns," Inf. Sci. (Ny)., vol. 176, no. 24, pp. 3591–3609, 2006.
- [54] D. Souliou, A. Pagourtzis, N. Drosinos, and P. Tsanakas, "Computing frequent itemsets in parallel using partial support trees," J. Syst. Softw., vol. 79, no. 12, pp. 1735–1743, 2006.
- [55] M. K. Sohrabi and A. A. Barforoush, "Parallel frequent itemset mining using systolic arrays," Knowledge-Based Syst., vol. 37, pp. 462–471, 2013.
- [56] T. P. Hong, Y. C. Lee, and M. T. Wu, "An effective parallel approach for genetic-fuzzy data mining," Expert Syst. Appl., vol. 41, no. 2, pp. 655–662, 2014.
- [57] M. Zaki, "Parallel Sequence Mining on Shared-Memory Machines," J. Parallel Distrib. Comput., vol. 61, no. 3, pp. 401–426, 2001.
- [58] V. Guralnik and G. Karypis, "Parallel tree-projection-based sequence mining algorithms," Parallel Comput., vol. 30, no. 4, pp. 443–472, 2004.
- [59] C.-H. Wu, C.-C. Lai, and Y.-C. Lo, "An empirical study on mining sequential patterns in a grid computing environment," Expert Syst. Appl., vol. 39, no. 5, pp. 5748–5757, 2012.
- [60] J. Secretan, M. Georgiopoulos, A. Koufakou, and K. Cardona, "APHID: An architecture for private, high-performance integrated data mining," Futur. Gener. Comput. Syst., vol. 26, no. 7, pp. 891–904, 2010.
- [61] F. Emekci, O. D. Sahin, D. Agrawal, and a. El Abbadi, "Privacy preserving decision tree learning over multiple parties," Data Knowl. Eng., vol. 63, no. 2, pp. 348–361, 2007.
- [62] F. Saqib, A. Dutta, J. Plusquellic, P. Ortiz, and M. S. Pattichis, "Pipelined Decision Tree Classification Accelerator Implementation in FPGA (DT-CAIF)," IEEE Trans. Comput., vol. 64, no. 1, pp. 1–1, 2013.
- [63] J. Vaidya, B. Shafiq, W. Fan, D. Mehmood, and D. Lorenzi, "A Random Decision Tree Framework for Privacy-Preserving Data Mining," IEEE Trans. Dependable Secur. Comput., vol. 11, no. 5, pp. 399–411, 2014.
- [64] J. P. Bradford and J. a. B. Fortes, "Characterization and Parallelization of Decision-Tree Induction," J. Parallel Distrib. Comput., vol. 61, no. 3, pp. 322–349, 2001.
- [65] V. Furtado, F. Flavio de Souza, and W. Cirne, "Promoting performance and separation of concerns for data mining applications on the grid," Futur. Gener. Comput. Syst., vol. 23, no. 1, pp. 100–106, 2007.
- [66] O. T. Yildiz and O. Dikmen, "Parallel univariate decision trees," Pattern Recognit. Lett., vol. 28, no. 7, pp. 825–832, 2007.
- [67] I. Czarnowski and P. Jdrzejowicz, "An agent-based framework for distributed learning," Eng. Appl. Artif. Intell., vol. 24, no. 1, pp. 93–102, 2011.
- [68] M. Cannataro, A. Congiusta, A. Pugliese, D. Talia, and P. Trunfio, "Distributed data mining on grids: Services, tools, and applications," IEEE Trans. Syst. Man, Cybern. Part B Cybern., vol. 34, no. 6, pp. 2451–2465, 2004.
- [69] N. Garcia-Pedrajas, J. Perez-Rodriguez, and A. de Haro-Garcia, "OligoIS: Scalable instance selection for class-imbalanced data sets," IEEE Trans. Cybern., vol. 43, no. 1, pp. 332–346, 2013.
- [70] N. Mohammed, D. Alhadidi, B. C. M. Fung, and M. Debbabi, "Secure two-party differentially private data release for vertically partitioned data," IEEE Trans. Dependable Secur. Comput., vol. 11, no. 1, pp. 59– 71, 2014.
- [71] H. Senger, E. R. Hruschka, F. a B. Silva, L. M. Sato, C. P. Bianchini, and B. F. Jerosch, "Exploiting idle cycles to execute data mining applications on clusters of PCs," J. Syst. Softw., vol. 80, no. 5, pp. 778– 790, 2007.

- [72] D. B. Skillicorn and S. M. McConnell, "Distributed prediction from vertically partitioned data," J. Parallel Distrib. Comput., vol. 68, no. 1, pp. 16–36, 2008.
- [73] J. Ouyang, N. Patel, and I. Sethi, "Induction of multiclass multifeature split decision trees from distributed data," Pattern Recognit., vol. 42, no. 9, pp. 1786–1794, 2009.
- [74] I. Triguero, D. Peralta, J. Bacardit, S. Garcia, and F. Herrera, "MRPR : A MapReduce solution for prototype reduction in big data classi fication," Neurocomputing, vol. 150, pp. 331–345, 2014.
- [75] Y. Kokkinos and K. G. Margaritis, "Confidence ratio affinity propagation in ensemble selection of neural network classifiers for distributed privacy-preserving data mining," Neurocomputing, vol. 150, pp. 513–528, 2015.
- [76] L. Glimcher, R. Jin, and G. Agrawal, "Middleware for data mining applications on clusters and grids," J. Parallel Distrib. Comput., vol. 68, no. 1, pp. 37–53, 2008.
- [77] S. Mukherjee, Z. Chen, and A. Gangopadhyay, "A privacy-preserving technique for Euclidean distance-based mining algorithms using Fourierrelated transforms," VLDB J., vol. 15, no. 4, pp. 293–315, 2006.
- [78] V. Stankovski, M. Swain, V. Kravtsov, T. Niessen, D. Wegener, J. Kindermann, and W. Dubitzky, "Grid-enabling data mining applications with DataMiningGrid: An architectural perspective," Futur. Gener. Comput. Syst., vol. 24, no. 4, pp. 259–279, 2008.
- [79] Y. Lu, V. Roychowdhury, and L. Vandenberghe, "Distributed Parallel Support Vector Machines in Strongly Connected Networks," IEEE Trans. Neural Networks, vol. 19, no. 7, pp. 1–12, 2008.
- [80] C. Anglano and M. Botta, "NOW G-net: Learning classification programs on networks of workstations," IEEE Trans. Evol. Comput., vol. 6, no. 5, pp. 463–480, 2002.
- [81] F. Stahl and M. Bramer, "Computationally efficient induction of classification rules with the PMCRI and J-PMCRI frameworks," Knowledge-Based Syst., vol. 35, pp. 49–63, 2012.
- [82] A. Cano, J. L. Olmo, and S. Ventura, "Parallel multi-objective Ant Programming for classification using GPUs," J. Parallel Distrib. Comput., vol. 73, no. 6, pp. 713–728, 2013.
- [83] S. M. Dima, C. Panagiotou, D. Tsitsipis, C. Antonopoulos, J. Gialelis, and S. Koubias, "Performance evaluation of a WSN system for distributed event detection using fuzzy logic," Ad Hoc Networks, vol. 23, pp. 87–108, 2014.
- [84] T. A. Engel, A. S. Charao, M. Kirsch-Pinheiro, and L.-A. Steffenel, "Performance improvement of data mining in weka through GPU acceleration," Procedia Comput. Sci., vol. 32, pp. 93–100, 2014.
- [85] Z. Qi, V. Alexandrov, Y. Shi, and Y. Tian, "Parallel regularized multiple-criteria linear programming," Procedia Comput. Sci., vol. 31, no. 0, pp. 58–65, 2014.
- [86] C. L. Huang and J. F. Dun, "A distributed PSO-SVM hybrid system with feature selection and parameter optimization," Appl. Soft Comput., vol. 8, no. 4, pp. 1381–1391, 2008.
- [87] Y. Zhang, F. Mueller, X. Cui, and T. Potok, "Data-intensive document clustering on graphics processing unit (GPU) clusters," J. Parallel Distrib. Comput., vol. 71, no. 2, pp. 211–224, 2011.
- [88] T. Goodall, D. Pettinger, and G. Di Fatta, "Non-uniform data distribution for communication-efficient parallel clustering," J. Comput. Sci., vol. 4, no. 6, pp. 489–495, 2013.
- [89] T. Gunarathne, B. Zhang, T. L. Wu, and J. Qiu, "Scalable parallel computing on clouds using Twister4Azure iterative MapReduce," Futur. Gener. Comput. Syst., vol. 29, no. 4, pp. 1035–1048, 2013.
- [90] W. Cerroni, G. Moro, R. Pasolini, and M. Ramilli, "Decentralized detection of network attacks through P2P data clustering of SNMP data," Comput. Secur., vol. 52, pp. 1–16, 2015.
- [91] S. Bandyopadhyay, C. Giannella, U. Maulik, H. Kargupta, K. Liu, and S. Datta, "Clustering distributed data streams in peer-to-peer environments," Inf. Sci. (Ny)., vol. 176, no. 14, pp. 1952–1985, 2006.
- [92] C. Pizzuti and D. Talia, "P-AutoClass: Scalable parallel clustering for mining large data sets," IEEE Trans. Knowl. Data Eng., vol. 15, no. 3, pp. 629–641, 2003.
- [93] Y. Kim, K. Shim, M.-S. Kim, and J. Sup Lee, "DBCURE-MR: An efficient density-based clustering algorithm for large data using MapReduce," Inf. Syst., vol. 42, pp. 15–35, 2014.
- [94] S. T. Li, "A web-aware interoperable data mining system," Expert Syst. Appl., vol. 22, no. 2, pp. 135–146, 2002.
- [95] A. Congiusta, D. Talia, and P. Trunfio, "Service-oriented middleware for distributed data mining on the grid," J. Parallel Distrib. Comput., vol. 68, no. 1, pp. 3–15, 2008.

- [96] Z. Feng, B. Zhou, and J. Shen, "A parallel hierarchical clustering algorithm for PCs cluster system," Neurocomputing, vol. 70, no. 4–6, pp. 809–818, 2007.
- [97] M. C. Naldi and R. J. G. B. Campello, "Evolutionary k-means for distributed data sets," Neurocomputing, vol. 127, pp. 30–42.



Fauzi Adi Rafrastara received Bachelor and Master degree in Computer Science from Dian Nuswantoro University (2009) and Technical University of Malaysia Malacca (2011), respectively. He is currently pursuing the Ph.D degree at the School of Computer Science and Engineering of South China University of Technology. He published 8 books in Indonesia and Malaysia, and several papers in

International Conferences and Journals. His research interest includes data processing, multimedia, and information security. He is a member of TheIRED, the IEEE and the IEEE Computer Society.



Qi Deyu was born in Helin county of Inner Mongolia in October, 1959. He has got bachelor degree of science, master degree of engineering, and doctor degree of engineering. Now he serves in South China University of Technology (SCUT) as the professor, tutor, leader of the academic team "advanced computing architecture" of the Xinghua engineering project, and director of the Computer Systems Research Institute of SCUT. His

research area includes the computer architecture, distributed systems, computer security, etc.

1

APPENDIX

TABLE A-1 STATISTIC OF PAPERS WITH RESEARCH IMPROVEMENT

Improvement	Focus	I DE DE	ACM	SD
	Speedup	[33]		[15][34][35][36][13][20][37][38][39][29][32]
Efficiency	Resource & Cost		[30]	[31][40][35][41][39]
	Scalability			[40]
Effectiveness	Accuracy			[16][42][17][32]
Security	Privacy Preserving		[43][19][18]	[44][28][20][31][22][21]

TABLE A-2 THE LIST OF METHODS USED IN DDM

Category	Methods	Studies	Methods	Studies
	Eclat	[39] [45]	Ye & Chiang Algo	[48]
	Apriori	[46][47][21][48][49][50][39][33][51]	EDMA	[48]
	Apriori + PP	[21]	P2P FISM	[40]
	Apriori with IDD + HD	[33]	Majority Rule	[40]
	U-Apriori	[15]	EWS	[36]
	UF-Growth	[15]	ROD	[36]
	FP-Growth	[39]	SSWS	[36]
	FP-Tree	[29] [52]	PSWS	[36][35]
	TPFP	[29][36]	SABMA	[55]
	BTPFP	[29][36]	PP-Tree	[55]
Association	TDM	[53]	LFP-Tree	[55]
	DPM	[53]	DFP	[55]
	Count Distribution	[54]	Genetic-Fuzzy	[56]
	PPS	[54]	PMCAR	[37]
	Parallel SPADE	[57]	PShrFSP-Tree	[41]
	PISA	[28]	ShrIO-Tree	[41]
	TTPC	[28]	ShaFEM	[39]
	STPF	[58]	FP-Array	[39]
	DTPF	[58]	Parallel NEclat	[23]
	CAR-Miner	[37]	FLR-Mining	[35]
	GSP	[59]	DAN-Mining	[35]

TABLE A-2 (CONTINUED) THE LIST OF METHODS USED IN DDM

Catagour	Mathada			Ctradies
Category	Methods	Studies	Methods Reals Promogetion	Studies
	Naive Bayes	[60][27] [18]	Back Propagation PPBP	[22]
	Naive Bayes + PP	[18]		[22]
	Complementary Bayes		ELM	[22]
	ID3	[61] [19] [62][63]	PPELM	[22]
	ID3 + PP		PRISM	[81]
	C4.5 Decision Tree	[64][46][65][66][67] [68][69][70][62]	MOGBAP	[82]
	C4.5 with Heuristic	[65]	Bagging	[17]
	C5.0 Decision Tree	[68]	Adaboost	[17]
	J4.8 Decision Tree	[71][72]	Random Subspace	[17]
Classifica-	Decision Tree Construction	[52]	Stacking	[17]
	Random Decision Tree	[63]	Hill Climbing	[26]
tion	DMDT	[73]	Fuzzy Inference Sys-	[83]
			tem	
	Neural Network	[72][74][75]	M5P	[84]
	k-nearest neighbor	[76][77][52]	PRMCLP	[85]
	SVM	[78][79]	LVQ3	[74]
	NOW G-Net	[80]	FCNN	[74]
	PART	[71]	DROP3	[74]
	LDT	[66]	RSP3	[74]
	Genetic Algorithm	[24][26]	PSO + SVM	[86]
	Random Forest (RF)	[20] [17]	EDGAR	[38]
	PPRF (Random Forest)	[20]	REGAL	[38]
	k-means	[34][76][87][16][27][88][89][90][30]	Sequential Samping	[30]
		[77][68][52]	Spectral k-means	
	Sequential Algorithm	[43]	CDC -sl	[97]
	Seq. Algorithm+PP	[43]	CDC -sl (U)	[97]
	Mondrian	[43]	CDC -sl SS	[98]
	Hilbert-curve	[43]	CDC -sl VRC	[98]
	НСА	[26]	CDC -al	[97]
	P2P k-means	[91][16] [30]	CDC -al (U)	[97]
	Spectral k-means	[30]	CDC -al SS	[98]
	DBCURE-MR	[93]	CDC -al VRC	[98]
	Epidemic k-means	[16]	CDC -FEAC	[97]
	Random P2P k-means	[16]	CDC -FEAC (U)	[97]
	Fuzzy k-means	[27]	CDC -FEAC SS	[98]
	SSDSC	[30]	CDC -FEAC VRC	[98]
Clustering	Spectral Clustering	[30]	CDC -FEAC (10g)	[97]
Clustering	Intelligent Miner	[68]	CDC -FEAC (10g) (U)	[97]
	AutoClass	[68][92]	CDC -FEAC (10g) SS	[98]
	DBSCAN	[46] [93]	CDC -FEAC (10g)	[98]
			VRC	
	SOM	[94][42]	DF -EAC	[97]
	WR PSOM	[42]	DF -EAC SS	[98]
	EM	[31][95][76][32][49]	DF -EAC VRC	[98]
	KDEC-S	[44]	DF -EAC (P) SS	[98]
	PARC	[96]	DF -EAC VRC (P)	[98]
	Agglomerative Methods	[34]	DBSCAN+CudaSCAN	[13]
	DPC	[34][25]	DBSCAN+Cuda_DClu	[13]
			st	
	GMM	[32]	DBSCAN-GRID-MR	[93]
	Dirichlet	[27]	DBCURE-GRID-MR	[93]
	LDA	[27]		

3

TABLE A-3
THE NEW OR IMPROVED ALGORITHM PROPOSED IN DDM STUDIES

Categories	New Methods	Papers		Pa- pers
	Apriori with IDD+HD	[27]	Privacy Preserving Distributed Association Rule Mining	[20]
	Equal Working Set (EWS)	[38]	ShaFEM	[28]
	Request On Demand (ROD)	[38]	Tidset-based Parallel FP-Tree (TPFP)	[36]
A	Small Size Working Set (SSWS)	[38]	Balanced Tidset-based Parallel FP-Tree (BTPFP)	[36]
Association	Progressive Size Working Set (PSWS)	[38]	Tree-based DUFIM	[14]
	PMCAR	[71]	PShrFSP	[74]
	P2P-FISM	[73]	FLR-Mining	[70]
	Prioritized Sensitive Patterns with Dynamic Blocking	[69]		
	PPID3	[18]	PPELM	[21]
Classifica-	PPNB	[17]	PPRF	[19]
tion	EDGAR	[72]	WR PSOM	[67]
	PPBP	[21]	Harmony Search Ensemble (HS_ENSEM)	[16]
	Sequential sampling spectral k-means	[56]	Advanced EM	[64]
	PPSA	[75]	Epidemic K-Means	[15]
Clustering	KSEC-S (Security)	[76]	Distributed Progressive Clustering	[55]
	Advanced EM with Privacy Perserving	[62]	CudaSCAN	[13]

TABLE A-4

THE LIST OF PRIMARY STUDIES IN THE FIELD OF DDM

		I	Publicatio	ns		Datasets Categories						Research Area							Algo						
Years	Studies															Com	puter S	cienc	e						
		I I EI EI E	ACM	SD	Pb1	Prv	N/a	Real	Synt	N/a	Ipv	Ipl	Prl	NI	SE	SP	HA	BI	EG	GA	MD	TP	Asc	Clf	Clt
2000	[33]	√				✓			✓		 ✓ 									✓			✓		
2001	[64]			✓	✓			✓					✓				✓							✓	
2001	[57]			✓		✓			 ✓ 				 ✓ 				✓						√		
	[80]	✓			 ✓ 			✓					 ✓ 							✓				 ✓ 	
2002	[46]			✓		✓			 ✓ 			 ✓ 			 ✓ 								✓	 ✓ 	 ✓
	[94]			✓	 ✓ 			✓					✓	✓											 ✓
2003	[92]	 ✓ 				 ✓ 			 ✓ 				✓							✓					 ✓
	[68]	 ✓ 				✓		✓				 ✓ 								✓				 ✓ 	 ✓
2004	[58]			✓		 ✓ 			✓				 ✓ 							 ✓ 			✓		
	[51]	 ✓ 				 ✓ 			✓			 ✓ 								✓			√		
2005	[31]			✓	✓	 ✓ 		✓	 ✓ 		✓					✓									 ✓ ✓
	[52]	✓				 ✓ 			 ✓ 				 ✓ 							 ✓ 			✓	 ✓ 	 ✓ ✓
	[91]			✓		 ✓ 			 ✓ 		,		 ✓ 	 ✓ 											 ✓ ✓
	[44]			 ✓ 		 ✓ 			 ✓ 		✓					✓									✓
2006	[53]			✓		 ✓ 			 ✓ 				 ✓ 							✓			✓		
	[77]		✓		\checkmark	 ✓ ✓ 		✓ ✓	✓ ✓			 ✓ 				✓								 ✓ 	 ✓
	[54]			✓ ✓	\checkmark	 ✓ 		✓ ✓	✓			✓	 ✓ 			✓				 ✓ 			✓	✓	$\left \right $
	[61]			✓ ✓	\checkmark			✓ ✓				✓	✓			▼				✓				▼	\checkmark
	[96]			✓ ✓	l ·	✓		•	✓		√		•							▼ ✓					
	[34] [65]			✓ ✓					▼ ✓		► V		 ✓ 							▼ ✓				✓	
2007	[65]			✓ ✓		•		✓	•				•							▼ ✓			 ✓ 	•	$\left \right $
	[47]			✓ ✓				• ✓				▼ ✓			✓					V			v	✓	$\left \right $
	[71]			✓ ✓	⊢ ́	<u> </u>	✓	•		✓	✓	, ·			•	✓							 ✓ 	· ·	$\left \right $
	[21]			✓ ✓		<u> </u>	•	√		•	⊢ ́		✓			•				✓			•	✓	+
				`	L '			,					_ ,											_ *	

Abbros: Pbl=Public, Pro=Private; N/a=Not Available; Real=Real World; Synt=Synthetic; Ipv=Improvement; Ipl=Implementation; Prl=Parallelism; NI=Network & Internet; SE=Software Engineering; SP=Security & Privacy; HA=Hardware Acceleration; BI=Bio Informatics; EG=E-Government; GA=General Area of DDM; MD=Medical; TP=Transportation; Asc=Association; Clf=Classification; Clt=Clustering.

TABLE A-4 (CONTINUED)

THE LIST OF PRIMARY STUDIES IN THE FIELD OF DDM

Years	Studies	Publications Datasets							Câ	itegori	es	Research Area										Algo			
		TEFE			D1 1	n	N T/	D 1	0.1	N 7/	Ţ	. .	D 1			Com	puter S	cienc	e			TD		010	Clt
		IBEE	ACM	SD	Pb1	Prv	N/a	Real	Synt	N/a	Ipv	Ipl	Prl	NI	SE	SP	HA	BI	EG	GA	MD	TP	Asc	Clf	Clt
	[95]			✓	✓			✓				✓		 ✓ 											✓
	[76]			✓		✓			 ✓ 				✓	✓											✓
	[86]			✓		✓			 ✓ 				 ✓ 							 ✓ 				 ✓ 	
	[79]	~			✓			✓					✓	✓										✓	
2008	[24]			 ✓ 		✓		✓	✓				✓								✓			✓	
	[72]			 ✓ 	✓	✓		✓				✓		 ✓ 										✓	
	[78]			 ✓ 		✓		✓				✓			✓									 ✓ 	
	[19]		✓		✓			✓			✓					 ✓ 								✓	
	[18]		 ✓ 			✓			 ✓ 		 ✓ 					 ✓ 								 ✓ 	<u> </u>
2009	[20]			✓		✓			✓		 ✓ 					 ✓ 								 ✓ 	<u> </u>
	[25]			✓		✓		✓				✓									✓		✓		✓
	[73]			 ✓ 	✓			✓				✓								 ✓ 				 ✓ 	<u> </u>
	[60]			 ✓ 			✓			✓		✓				 ✓ 								 ✓ 	<u> </u>
2010	[29]			 ✓ 		✓			✓		 ✓ 									 ✓ 			✓		<u> </u>
	[48]			✓		✓			 ✓ 				 ✓ 							 ✓ 			✓	-	<u> </u>
	[67]			 ✓ 	✓			 ✓ 				✓								 ✓ 				✓	<u> </u>
	[42]			 ✓ 	✓			 ✓ 			✓							 ✓ 							✓
2011	[38]			 ✓ 	✓			✓			 ✓ 			<u> </u>						 ✓ 				√	<u> </u>
	[32]			✓		 ✓ 			 ✓ 		 ✓ 									 ✓ 					✓
	[87]			✓		 ✓ 		 ✓ 					 ✓ 				 ✓ 								✓
	[49]			✓	✓			✓				 ✓ 							 ✓ 				 ✓ 		✓
	[28]			 ✓ 	√				 ✓ 		√					 ✓ 							 ✓ 		<u> </u>
	[30]	 	 ✓ 		✓			✓ ✓			 ✓ 									 ✓ 					✓
2012	[22]			 ✓ 	✓	 ✓ 		✓ ✓			 ✓ 			<u> </u>		 ✓ 								 ✓ ✓ 	—
	[81]			 ✓ 	✓			✓ ✓				 ✓ 		<u> </u>						 ✓ 				 ✓ 	+
	[43] [59]		 ✓ 	└	✓	↓		✓	↓		✓		↓			 ✓ 				↓			\vdash		 ✓

TABLE A-4 (CONTINUED)

THE LIST OF PRIMARY STUDIES IN THE FIELD OF DDM

		Publications						tasets	Categories Research Area									Algo Asc Clf ✓ ✓ ✓ <tr td=""> <</tr>							
Years	Studies										_					Com	puter S	cienc	e					014	
		I DI DI DI DI	ACM	SD	Pbl	Prv	N/a	Real	Synt	N/a	Ipv	Ipl	Prl	NI	SE		HA			GA	MD	TP	Asc	Clf	Clt
	[82]			✓	✓			~					✓				✓							✓	
	[16]			✓		✓			✓		\checkmark			✓											✓
	[27]			✓	✓			✓				✓								✓				✓	✓
	[40]			✓		✓			 ✓ 		✓			✓									✓		
	[69]	✓			✓			✓				✓								✓				✓	
	[88]			✓		✓			 ✓ 			✓								✓					✓
2013	[89]			✓		✓		✓				✓								✓					✓
2015	[36]			✓		✓			 ✓ 		✓									✓			✓		
	[62]	✓			✓	✓		✓	✓			✓					✓							✓	
	[17]			✓		✓		✓			✓					✓								✓	
	[55]			✓	✓			✓				✓								✓			✓		
	[26]			✓		✓			✓			✓		✓										✓	✓
	[50]			✓		✓			 ✓ 				✓							✓			✓		
	[45]		✓			✓			 ✓ 			✓					✓						✓		
	[15]			✓	✓	✓		✓	 ✓ 		✓									✓			✓		
	[83]			✓			✓			✓		✓		✓										✓	
	[84]			✓	✓			✓				✓					✓							✓	
	[56]			✓		✓			 ✓ 				✓							✓			✓		
	[93]			✓		✓		✓	 ✓ 				✓							✓					✓
	[70]	✓			✓			✓				✓				✓								✓	
2014	[97]			✓	✓	✓		✓	 ✓ 				✓							✓					✓
2014	[37]			✓	✓	✓		✓	 ✓ 		✓									✓			✓	✓	
	[85]			✓	✓	✓		✓	 ✓ 				✓							✓				✓	
	[41]			✓	✓	✓		✓	 ✓ 		✓			✓									✓		
	[74]			✓	✓			✓				✓								✓				✓	
	[63]	✓			✓			✓				✓				✓								✓	
	[39]			✓	✓			✓			✓						✓						✓		
	[23]			✓		✓		✓					✓									✓	✓		
	[90]			~	✓			✓				✓				 ✓ 									✓
	[75]			✓	✓			✓				✓				✓								✓	
2015	[35]			~	✓			~			✓									✓			✓		
	[13]			~	✓	✓		✓	✓		✓						✓								✓
	[98]			\checkmark	✓	✓			 ✓ 			✓				✓									✓

6

7

TABLE A-5 SCIMAGO JOURNAL RANK OF SELECTED STUDIES

No.	Journal's Name	Studies	SJR (2014)	Q Category
1.	ACM Transactions on Database Systems	1	1,729	Q1 (Information Systems)
2.	ACM Transactions on Knowledge Discovery from Data	2	2,112	Q1 (Computer Science (Miscellaneous))
3.	ACM Transactions on Reconfigurable Technology and Systems		0,401	Q2 (Computer Science (Miscellaneous))
4.	IEEE Transactions on Computers	1	1,293	Q1 (Hardware and Architecture; Software; Theoretical Computer Science) Q2 (Computational Theory and Mathematics)
5.	IEEE Transactions on Cybernetics	1	1,560	Q1 (Software; Computer Science Applications; Human- Computer Interaction; Information Systems; Control and Systems Engineering; Electrical and Electronic Engineer- ing)
6.	IEEE Transactions on Dependable and Secure Compu- ting	2	1,874	Q1 (Electrical and Electronic Engineering)
7.	IEEE Transactions on Evolutionary Computation	1	4,407	Q1 (Computational Theory and Mathematics; Software) Q1 (Theoretical Computer Science)
8.	IEEE Transactions on Knowledge and Data Engineer- ing	3	3,023	Q1 (Computational Theory and Mathematics; Computer Science Applications; Information Systems)
9.	IEEE Transactions on Neural Networks	1		
10	IEEE Transactions on Parallel and Distributed Systems	1	2,017	Q1 (Computational Theory and Mathematics; Hardware and Architecture; Signal Processing)
11.	IEEE Transactions on Systems, Man, and Cybernetics, Part B: Cybernetics	1	3,280	Q1 (Human-Computer Interaction; Information Systems; Software; Computer Science Applications; Electrical and Electronic Engineering; Medicine (Miscellaneous); Control and Systems Engineering)
12.	Ad Hoc Networks	1	1,197	Q1 (Computer Networks and Communication; Hardware and Architecture) Q2 (Software)
13.	Applied Soft Computing	2	2,220	Q1 (Software)
14.	Computers and Security	1	1,051	Q1 (Computer Science (Miscellaneous); Law)
15.	Computers in Biology and Medicine	1	0,474	Q2 (Computer Science Applications; Health Informatics)
16.	Data and Knowledge Engineering	4	1,181	Q1 (Information Systems and Management)
17.	Engineering Applications of Artificial Intelligence	2	1,525	Q1 (Artificial Intelligence; Control and Systems Engineer- ing; Electrical and Electronic Engineering)
18.	Expert Systems with Applications	7	1,996	Q1 (Artificial Intelligence; Computer Science Applications; Engineering (Miscellaneous))
19.	Future Generation Computer Systems	11	2,164	Q1 (Computer Networks and Communications; Hardware and Architecture; Software)
20.	Information Processing Letters	1	0,904	Q2 (Computer Science Applications; Information Systems; Signal Processing; Theoretical Computer Science)
21.	Information Sciences	4	3,286	Q1 (Theoretical Computer Science; Computer Science Applications; Artificial Intelligence; Software; Information Systems and Management; Control and Systems Engineering
22.	Information Systems	1	1,867	Q1 (Hardware and Architecture; Information Systems; Software)
23.	Journal of Computational Science	1	0,848	Q1 (Computer Science (Miscellaneous); Modeling and Simulation; Theoretical Computer Science)
24.	Journal of Network and Computer Applications	1	1,537	Q1 (Computer Networks and Communications; Computer Science Applications; Hardware and Architecture)
25.	Journal of Parallel and Distributed Computing	10	1,093	Q1 (Hardware and Architecture; Computer Networks and Communications) Q2 (Software; Artificial Intelligence; Theoretical Computer Science)
		29	I	https://sites.google.com/site/ijcsis/

TABLE A-5 (CONTINUED) SCIMAGO JOURNAL RANK OF SELECTED STUDIES

No.	Journal's Name	Studies	SJR (2014)	Q Category
26.	Journal of Systems and Software	2	1,381	Q1 (Hardware and Architecture; Information Systems;
				Software)
27.	Knowledge-Based Systems	3	2,190	Q1 (Artificial Intelligence; Information Systems and Man-
				agement; Management Information Systems; Software)
28.	Neurocomputing	5	1,211	Q1 (Computer Science Applications)
				Q2 (Artificial Intelligence; Cognitive Neuroscience)
29.	Parallel Computing	3	1,232	Q1 (Software; Theoretical Computer Science; Computer
				Networks and Communications; Hardware and Architec-
				tures; Computer Graphic and Computer-Aided Design)
				Q2 (Artificial Intelligence)
30.	Pattern Recognition	1	2,477	Q1 (Artificial Intelligence; Computer Vision and Pattern
				Recognition; Signal Processing; Software)
31.	Pattern Recognition Letters	3	1,294	Q1 (Computer Vision and Pattern Recognition; Signal Pro-
				cessing; Software)
				Q2 (Artificial Intelligence)
32.	Procedia - Social and Behavioral Sciences	1	0,156	-
33.	Procedia Computer Science	3	-	-
34.	VLDB Journal	2	2,558	Q1 (Hardware and Architecture; Information Systems)
	Total	85		