# A DEEP NEURAL NETWORK TOOL FOR AUTOMATIC SEGMENTATION OF HUMAN BODY PARTS IN NATURAL SCENES

Patrick McClure<sup>1\*</sup>, Gabrielle Reimann<sup>2</sup>, Michal Ramot<sup>2</sup>, and Francisco Pereira<sup>1</sup>

<sup>1</sup>Machine Learning Team, National Institute of Mental Health <sup>2</sup>Section on Cognitive Neuropsychology, National Institute of Mental Health

#### ABSTRACT

This short article describes a deep neural network trained to perform automatic segmentation of human body parts in natural scenes. More specifically, we trained a Bayesian SegNet with concrete dropout on the Pascal-Parts dataset to predict whether each pixel in a given frame was part of a person's hair, head, ear, eyebrows, legs, arms, mouth, neck, nose, or torso.

## 1 Overview

Our deep neural network (DNN) tool was built to segment human body parts (the hair, the head, the left and right arms, the left and right eyes, the left and right eyebrows, the left and right legs, the left and right arms, the mouth, the neck, and the torso) from images of natural scenes. The goal in building this tool was to enable fast, automatic segmentation of human body parts from video frames, for enabling the analysis of human eye tracking data while watching those videos. The code is available at https://github.com/nih-fmrif/MLT\_Body\_Part\_Segmentation.

## 2 Data

We trained and tested the DNN using the training and test sets from the Pascal-Parts [1, 2], respectively. Only the images containing the "person" object were used, and the part labels were remapped so combine left and right labels for the same body part (see Table 1). During training, the dataset was augmented by random horizontal flipping, contrast, saturation, brightness, and hue of training sets images, as implemented in the torchvision transforms package <sup>1</sup>.

#### **3** Deep Neural Network

We used PyTorch [3] and the Pascal-Parts training dataset to train a Bayesian SegNet [4], with concrete dropout [5] at the center and output layers, to perform automatic segmentation of human body parts from natural scenes. The detailed DNN architecture is shown in Table 2.

<sup>\*</sup>Corresponding author's e-mail address: patrick.mcclure@nih.gov

<sup>&</sup>lt;sup>1</sup>https://pytorch.org/docs/stable/torchvision/transforms.html

Pascal Part Name	New Part Name	New Part Label	
Hair	Hair	1	
Head	Head	2	
Left Ear	Ear	3	
Left Eye	Eye	4	
Left Eyebrow	Eyebrow	5	
Left Foot	Leg	6	
Left Hand	Arm	7	
Left Lower Arm	Arm	7	
Left Lower Leg	Leg	6	
Left Upper Arm	Arm	7	
Left Upper Leg	Leg	6	
Right Ear	Ear	3	
Right Eye	Eye	4	
Right Eyebrow	Eyebrow	5	
Right Foot	Foot	6	
Right Hand	Arm	7	
Right Lower Arm	Arm	7	
Right Lower Leg	Leg	6	
Right Upper Arm	Arm	7	
Right Upper Leg	Leg	6	
Mouth	Mouth	8	
Neck	Neck	9	
Nose	Nose	10	
Torso	Torso	11	
Non-person objects	Background	0	
Background	Background	0	


Table 1: Segmented parts names and labels


Table 2: Bayesian SegNet Architecture

Layer	Kernel Size	#Features	Activation Function	Normalization/Dropout
Convolution 1	3x3	64	ReLU	Batch Normalization
Convolution 2	3x3	64	ReLU	Batch Normalization
Pool 1	2x2	-	Max	-
Convolution 3	3x3	128	ReLU	Batch Normalization
Convolution 4	3x3	128	ReLU	Batch Normalization
Pool 2	2x2	-	Max	-
Convolution 5	3x3	256	ReLU	Batch Normalization
Convolution 6	3x3	256	ReLU	Batch Normalization
Convolution 7	3x3	256	ReLU	Batch Normalization
Pool 3	2x2	-	Max	-
Convolution 8	3x3	512	ReLU	Batch Normalization
Convolution 9	3x3	512	ReLU	Batch Normalization
Convolution 10	3x3	512	ReLU	Batch Normalization
Pool 4	2x2	-	Max	-
Convolution 11	3x3	512	ReLU	Batch Normalization
Convolution 12	3x3	512	ReLU	Batch Normalization
Convolution 13	3x3	512	ReLU	Batch Normalization, Concrete Dropout
Pool 5	2x2	-	Max	-
Unpool 1	2x2	-	Max	-
Convolution 14	3x3	512	ReLU	Batch Normalization
Convolution 15	3x3	512	ReLU	Batch Normalization
Convolution 16	3x3	512	ReLU	Batch Normalization
Unpool 2	2x2	-	Max	-
Convolution 17	3x3	512	ReLU	Batch Normalization
Convolution 18	3x3	512	ReLU	Batch Normalization
Convolution 19	3x3	512	ReLU	Batch Normalization
Unpool 3	2x2	-	Max	-
Convolution 20	3x3	256	ReLU	Batch Normalization
Convolution 21	3x3	256	ReLU	Batch Normalization
Convolution 22	3x3	256	ReLU	Batch Normalization
Unpool 4	2x2	-	Max	-
Convolution 23	3x3	128	ReLU	Batch Normalization
Convolution 24	3x3	128	ReLU	Batch Normalization
Unpool 5	2x2	-	Max	-
Convolution 25	3x3	64	ReLU	Batch Normalization, Concrete Dropout
Convolution 26	3x3	64	Linear	-

# 4 Results

Example segmentation results for movie frames, not from the Pascal-Parts dataset are shown in Figure 1. We tested the trained model on the subset of the Pascal-Parts test set containing "person" objects, and evaluated the results using the Dice score  $\frac{2TP}{2TP+FP+FN}$  for each class. In this measure, a true positive (TP) is a correctly labelled pixel of that class, a true negative is (TN) is a correctly labelled pixel not belonging to that class, and false positive (FP) and false negative (FN) are the two possible mislabellings. The Dice scores for each segmentation class are shown in Table 3.









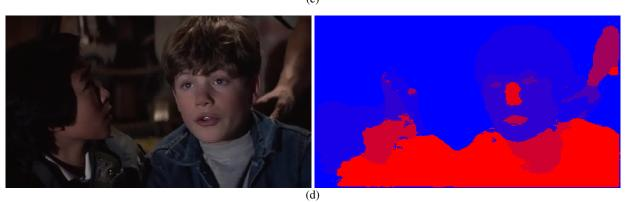


Figure 1: Example visualizations of human body part segmentations for movie frames.

Part Name	Dice
Hair	0.58
Head	0.60
Ear	0.54
Eye	0.62
Eyebrow	0.60
Leg	0.38
Arm	0.50
Mouth	0.62
Neck	0.52
Nose	0.57
Torso	0.54
Background	0.95

Table 3: Pascal-Parts Test Set Performance

#### **5** Discussion

The overall performance of the segmentation network is adequate for our purposes, given the sheer number of video frames in a typical movie. Over many frames, the average number fixations to each body part should be a robust estimate. Segmentation quality can be reduced in the presence of occlusion (see Figure 1c) and when faces are presented in a frontal view (see Figure 1d). We make this tool available in the hope that it will be helpful to other researchers, and without explicit performance guarantees in any setting.

#### References

- [1] Mark Everingham, Luc Van Gool, Christopher KI Williams, John Winn, and Andrew Zisserman. The pascal visual object classes (voc) challenge. *International journal of computer vision*, 88(2):303–338, 2010.
- [2] Xianjie Chen, Roozbeh Mottaghi, Xiaobai Liu, Sanja Fidler, Raquel Urtasun, and Alan Yuille. Detect what you can: Detecting and representing objects using holistic models and body parts. In *Proceedings of the IEEE Conference* on Computer Vision and Pattern Recognition, pages 1971–1978, 2014.
- [3] Adam Paszke, Sam Gross, Francisco Massa, Adam Lerer, James Bradbury, Gregory Chanan, Trevor Killeen, Zeming Lin, Natalia Gimelshein, Luca Antiga, et al. Pytorch: An imperative style, high-performance deep learning library. In Advances in Neural Information Processing Systems, pages 8024–8035, 2019.
- [4] Alex Kendall, Vijay Badrinarayanan, and Roberto Cipolla. Bayesian segnet: Model uncertainty in deep convolutional encoder-decoder architectures for scene understanding. *arXiv preprint arXiv:1511.02680*, 2015.
- [5] Yarin Gal, Jiri Hron, and Alex Kendall. Concrete dropout. In Advances in Neural Information Processing Systems, pages 3581–3590, 2017.