Machine Guides, Human Supervises: Interactive Learning with Global Explanations

Teodora Popordanoska¹, Mohit Kumar,¹ Stefano Teso²

¹ KU Leuven

² University of Trento {teodora.popordanoska, mohit.kumar}@kuleuven.be, stefano.teso@unitn.it

Abstract

We introduce explanatory guided learning (XGL), a novel interactive learning strategy in which a machine guides a human supervisor toward selecting informative examples for a classifier. The guidance is provided by means of global explanations, which summarize the classifier's behavior on different regions of the instance space and expose its flaws. Compared to other explanatory interactive learning strategies, which are machine-initiated and rely on local explanations, XGL is designed to be robust against cases in which the explanations supplied by the machine oversell the classifier's quality. Moreover, XGL leverages global explanations to open up the black-box of human-initiated interaction, enabling supervisors to select informative examples that challenge the learned model. By drawing a link to interactive machine teaching, we show theoretically that global explanations are a viable approach for guiding supervisors. Our simulations show that explanatory guided learning avoids overselling the model's quality and performs comparably or better than machine- and human-initiated interactive learning strategies in terms of model quality.

Introduction

The increasing ubiquity and sophistication of machine learning calls for strategies to understand and control predictors learned from data. Recent work has shown the promise of combining *local explanations* with *interactive learning* (Teso and Kersting 2019; Schramowski et al. 2020). Existing implementations of this idea extend active learning by enabling the machine to not only choose its queries, but also present predictions for the queries and explanations for those predictions to the user. The explanations continuously illustrate the classifier's beliefs relative to the queries. In addition, the user supplies feedback on both predictions and explanations, driving the model away from bad hypotheses.

This works very well in some scenarios (Schramowski et al. 2020), but it becomes problematic when the model is affected by unknown unknowns, that is, (regions of) high-confidence mistakes (Dietterich 2017). In this case the machine tends to only query about those mistakes that it is aware of (Attenberg and Provost 2010). Since the local explanations focus on the queries, the "narrative" output by the machine mostly ignores the unknown unknowns and can

thus inadvertently over-sell the performance of the classifier. We call this phenomenon *narrative bias* (NB).

As a remedy, we introduce *explanatory guided learning* (XGL), an interactive learning protocol in which the supervisor is responsible for choosing the examples and the machine guides the supervisor using *global explanations* that summarize the whole decision surface of the predictor. XGL brings two key benefits. First, since global explanations do not focus on individual queries, they are not affected by NB; this helps users to build less biased expectations of the classifiers' behavior even in the presence of unknown unknowns. Second, XGL extends human-initiated interactive learning with explanations, thus helping supervisors to identify mistakes made by the model. A theoretical analysis based on a link to interactive machine learning validates the usefulness of global explanations for designing high-quality training sets and highlights a natural trade-off between complexity of the explanations and quality of the supervision. Our experiments on synthetic and real-world data show that XGL helps (even noisy) simulated users to select informative examples even in the presence of unknown unknowns.

Summarizing, we: 1) Identify the issue of narrative bias; 2) Introduce explanatory guided learning, which combines human-initiated interactive learning with machine guidance in the form of global explanations; 3) Provide a theoretical analysis that highlights the viability of global explanations for designing high-quality training sets; 4) Compare HIN-TER, a rule-based implementation of XGL, against humanand machine-initiated interactive learners on a synthetic and several real-world data sets.

Interaction, Explanations, and the Unknown

Let \mathcal{H} be a class of black-box classifiers $h : \mathbb{R}^d \to \{0, 1\}$, e.g., neural nets or kernel machines. Our goal is to learn a classifier $h \in \mathcal{H}$ from data. Initially only a small training set $S_0 = \{(\mathbf{x}_i, y_i)\}_{i=1}^{n_0}$ is available, but more examples can be requested from a supervisor. In order to facilitate understanding and control, the machine is additionally required to explain its own beliefs in a way that is understandable to an expert supervisor and useful for identifying mistakes in the logic of the predictor.

These requirements immediately rule out strategies like active learning (AL) (Settles 2012; Hanneke et al. 2014) and guided learning (GL) (Attenberg and Provost 2010), in

Pre-print submitted to AAAI'2021.

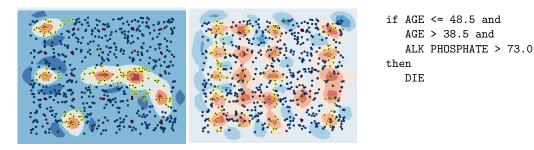


Figure 1: Left: uncertainty-based AL queries points (circled in yellow) around known red clusters and ignores the unknown ones, even after 140 iterations. Middle: XGL discovers most red clusters. Right: example rule extracted by HINTER from the hepatitis data set (classes are LIVE, DIE): it takes little effort for a medical doctor to understand and (in)validate such a rule.

which the model is treated as a black-box. A better fit is explanatory active learning (XAL) (Teso and Kersting 2019; Schramowski et al. 2020). As in AL, in XAL the machine iteratively selects queries **x** from a pool of unlabeled instances and asks the supervisor to label them, but in addition it also supplies *predictions* for the queries and *local explanations* (Guidotti et al. 2018) for the predictions. The explanations expose the reasons behind individual predictions in terms of interpretable factors, like feature relevance (Ribeiro, Singh, and Guestrin 2016), and together with the predictions establish a *narrative* that enables the supervisor to build expectations about the classifier. Moreover, the supervisor can control the predictor by providing feedback on the explanations, for instance by indicating what features the predictor is wrongly relying on (confounders).

Narrative Bias: AL struggles in the presence of unknown unknowns (UUs), that is, regions in which the classifier makes high-confidence mistakes (Dietterich 2017). These are common in the presence of class skew (Attenberg and Provost 2010) and concept drift (Gama et al. 2014; Boult et al. 2019) and are especially challenging when associated with a high mislabeling cost. The reason is that classifiers affected by UUs are fundamentally unaware of their own faults, and therefore cannot intentionally select queries that expose these mistakes (Attenberg and Provost 2010; Attenberg, Ipeirotis, and Provost 2015).

A so-far unexplored consequence of this phenomenon is that, since the local explanations focus on the queries, the "narrative" output by XAL ignores the UUs, where by definition the machine performs poorly. Hence, UUs may induce the machine to unwillingly oversell its own performance to the user, especially if they are associated with a high cost. This leads to narrative bias (NB). Intuitively, NB measures the difference between the performance conveyed by the queries $\mathbf{x}_1, \ldots, \mathbf{x}_T$ to the user and the true risk $R_T = \mathbb{E}_{\mathbf{x} \sim P}[L_T(\mathbf{x})]$, where P is the ground-truth distribution and $L_t(\cdot)$ is the loss incurred by the classifier learned at iteration $t = 1, \ldots, T$. Arguably, the performance perceived by the user is a function of the losses $\{L_t(\mathbf{x}_t)\}_{t=1}^T$ exposed by the narrative of XAL over time.¹ Despite some degree of subjectivity, it is reasonable to define NB as $\frac{1}{T} \sum_{t=1}^{T} L_t(\mathbf{x}_t) - R_T$, although alternatives can be conceived.

Figure 1 (left) illustrates this issue on synthetic data designed to induce unknown unknowns. The red examples are grouped in evenly spaced clusters while the blue examples are distributed uniformly everywhere else. The queries chosen by an active RBF SVM after 140 iterations of uncertainty sampling are circled in yellow and the decision surface is shown in the background. The queries clearly concentrate around the known red clusters, where the classifier already performs well in terms of both predictions and explanations (e.g., feature relevance or gradient information). The bad performance of the model on the unknown red clusters is completely ignored by the queries and hence by the narrative output by XAL. Notice that the core issue is not uncertainty sampling itself: indeed, representative sampling strategies like density-weighted AL (Fu, Zhu, and Li 2013) also struggle with UUs (Attenberg and Provost 2010) and can therefore be affected by narrative bias.

Explanatory Guided Learning

We propose to use *human-initiated* interactive learning as an antidote to narrative bias. The intuition is straightforward: if a motivated and knowledgeable supervisor could see and understand the decision surface of h, she could recognize both known and unknown mistakes – and hence determine whether the predictor misbehaves – and intelligently select examples that correct them. Of course, since the decision surface of h can be very complex, this strategy is purely ideal. The challenge is then how to make it practical.

Global Explanations: We propose to solve this issue by summarizing *h* in a compact and interpretable manner using *global explanations* (Andrews, Diederich, and Tickle 1995; Guidotti et al. 2018). A global explanation is an interpretable surrogate $g \in \mathcal{G}$ of *h*, usually a shallow decision tree (Craven and Shavlik 1996; Krishnan, Sivakumar, and Bhattacharya 1999; Boz 2002; Tan, Hooker, and Wells 2016; Bastani, Kim, and Bastani 2017; Yang, Rangarajan, and Ranka 2018) or a rule set (Núñez, Angulo, and Català 2002; Johansson, Niklasson, and König 2004; Barakat and Bradley 2010;

¹While we will focus on labels-induced NB, for simplicity, our arguments apply to NB induced by local explanations, which can

be defined analogously. This is however harder to assess empirically since most datasets do not include ground-truth explanations.

Augasta and Kathirvalavakumar 2012).² What makes these models attractive is that they decompose into simple atomic elements, like short decision paths or simple rules, that can be described and visualized independently and associated to individual instances. Figure 1 (right) illustrates an example rule. Usually g is obtained via model distillation (Bucilu, Caruana, and Niculescu-Mizil 2006), that is, by projecting h onto \mathcal{G} using a global explainer $\pi : \mathcal{H} \to \mathcal{G}$, defined as:

$$\pi(h) := \operatorname{argmin}_{g' \in \mathcal{G}} M(h, g') + \lambda \Omega(g'), \quad (1)$$

$$M(h,g) := \mathbb{E}_{\mathbf{x} \sim P}[M(h(\mathbf{x}),g(\mathbf{x}))].$$
⁽²⁾

Here P is the ground-truth distribution, M is an appropriate loss function, $\Omega(\cdot)$ measures the complexity of the explanation, and $\lambda > 0$ controls the trade-off between faithfulness to h and simplicity. The expectation is typically replaced by an empirical Monte Carlo estimate using fresh i.i.d. samples from P or using any available unlabeled instances.

The Algorithm: The pseudo-code of XGL is listed in Algorithm 1. In each iteration, a classifier h is fit on the current training set S and summarized using a global explanation $g = \pi(h)$. Then, g is presented to the supervisor. Each rule is translated to a visual artifact or to a textual description and shown together with the instances it covers. The instances are labeled in accordance to the *rule*. The supervisor is then asked for one or more examples on which the explanation is mistaken, which are added to the training set S. The loop repeats until h is good enough or the query budget is exhausted.

Algorithm 1 Explanatory guided learning. S_0 is the initial training set and π is a global explainer.

1: $S \leftarrow S_0$ 2: **repeat** 3: fit h on S 4: compute $g = \pi(h)$ > Eq. (2) 5: present g to the supervisor 6: receive (possibly high-confidence) mistakes S' 7: $S \leftarrow S \cup S'$

8: **until** query budget exhausted or h good enough

In practice, the supervisor can search for mistakes by:

- *scanning through the instances*, each shown together with a prediction and a rule, and pointing out one or more mistakes, or
- *searching for a wrong rule* and then supplying a counterexample for it.

The first strategy mimics guided learning (GL) (Attenberg and Provost 2010): in GL, given a textual description of some target concept and a list of instances obtained using a search engine, the user has to recognize instances of that concept in the list. The difference is that in XGL the instances are presented together with a corresponding prediction and explanation, which makes it possible for the user to identify actual mistakes – which in GL is not possible – and to gain insight into the model. In this sense, XGL is to GL what XAL is to AL: an approach for making the interaction less opaque. Instances can be grouped by rule to facilitate scanning through them. Given that GL was successfully deployed in industrial applications (Attenberg and Provost 2010), arguably XGL also can be.

The second strategy is geared toward experts capable of recognizing bad rules and identifying or synthesizing counter-examples. Since there usually are far fewer rules than instances (in our experiments, usually 5-30 rules versus hundreds or thousands of instances), this can be more efficient, at least as long as interpreting individual rules is not too taxing. Interpretability can be facilitated by regularizing the rules appropriately.

Advantages and Limitations: XGL is designed to be robust against narrative bias while enabling expert supervisors to identify mistakes. We stress that simply combining global explanations with machine-initiated interactive learning would *not* achieve the same effect, as the choice of queries would still be affected by UUs. Another benefit of XGL is that it natively supports selecting *batches* of instances in each iteration, thus amortizing the cost of queries. Indeed, this is the most natural usage of XGL. Nevertheless, we restrict our discussion and experiments to the oneexample-per-query case to simplify the comparison with the competitors.

Shifting the responsibility of choosing the examples to a human supervisor is not devoid of risks. A global explanation might be too rough a summary or it may be misunderstood by the supervisor. These issues, however, affect AL and XAL too: the annotator's performance can be poor even in black-box interaction (Zeni et al. 2019) and local explanations can be unfaithful (Teso 2019; Dombrowski et al. 2019). As with all approaches, XGL should be applied in settings where these issues are unlikely or their effects are tolerable.

The main downside of XGL is undoubtedly the cognitive and computational cost of global explanations. The computational cost can be reduced by updating g incrementally as h is updated. The cognitive cost can be improved in several ways. For instance, the global explanations can be restricted to those regions of the instance space that contain, e.g., high cost instances. A more flexible alternative is to adapt the resolution of the global explanations on demand: one could supply coarse rules g to the supervisor, and then allow him or her to refine g and "zoom into" those regions or subspaces that appear suspicious, as has been proposed in the context of local (Lee, Sood, and Craven 2019; Hase et al. 2019) and global explanations (Lakkaraju et al. 2017).

Regardless, global explanations are necessarily more demanding than local explanations or no explanations. Like other interaction protocols (Lage et al. 2018), XGL involves an "effortful" human-in-the-loop step in which the supervisor must invest time and attention. Our argument is that this extra effort is justified in applications in which the cost of overestimating a misbehaving model is large.

Ultimately, given their complementary qualities (lower vs

²Global explanations based on feature dependencies or shape constraints (Henelius et al. 2014; Tan et al. 2018) will not be considered.

higher cognitive overhead, lower vs higher robustness to narrative bias), XGL should not be viewed as an alternative to AL or XAL, but rather as a *supplement* to them. One option is to interleave XAL and XGL in a mixed-initiative fashion: the interaction would normally be machine-initiated and switch to XGL either periodically, when the user requests a global explanation, or when the machine realizes that machine-selected supervision has little effect and hence that human-selected examples are required. This would substantially decrease the cognitive cost of XGL while retaining most of its benefits. Here, however, we focus on XGL and leave a study of mixed-initiative strategies to future research.

Theoretical Analysis

Are global explanations useful for identifying good examples? To answer this question, we draw a connection between XGL and interactive machine teaching. Machine teaching is the problem of designing an optimal training set (aka *teaching set*) $S(h^*)$ for teaching a target hypothesis $h^* \in \mathcal{H}$ to a (consistent) learner (Zhu 2015). If the learner is black box, then passive teachers oblivious to the machine's beliefs cannot perform better than random sampling. On the other hand, interactive teachers that have access to the decision surface of the black-box perform almost optimally (Melo, Guerra, and Lopes 2018; Chen et al. 2018; Dasgupta et al. 2019). Since global explanations approximate this decision surface, we expect them to offer similar benefits.

Let \mathcal{X} be the set of possible instances and $S(h^*) \subseteq \mathcal{X}$ be a teaching set for $h^* \in \mathcal{H}$.³ We make use of the following key result by (Dasgupta et al. 2019):

Theorem 1. Let $h^* \in \mathcal{H}$ be the ground-truth classifier and $\delta \in (0, 1)$. There exists a teaching oracle that with probability at least $1 - \delta$ halts after at most $|S(h^*)| \lg 2|\mathcal{X}|$ iterations and outputs a training set S of expected size at most $(1 + |S(h^*)| \lg 2|\mathcal{X}|)(\ln |\mathcal{H}| + \ln \frac{1}{\delta})$ that teaches any consistent learner to perfectly recover h^* .

Hence, with high probability the size of S is at worst a $\ln |\mathcal{X}| \ln |\mathcal{H}|$ factor off from that of the teaching set $S(h^*)$. The teaching oracle mentioned in the theorem builds S by iteratively comparing the decision surface of the current classifier h to that of h^* and then adding any misclassified points to the training set with a carefully designed probability. The black-box h is then updated using the new training set. The loop repeats until there are no misclassified points. See the Supplementary Material for a detailed description.

The case of an interactive teacher with access to global explanations can be reduced to the above by: i) computing a global explanation for the target concept $g^* = \pi(h^*)$, ii) running the teaching oracle mentioned in the theorem to produce an almost-optimal training set for g^* , and iii) finding an $h \in \mathcal{H}$ such that $g = \pi(h)$. (This becomes trivial if $\mathcal{G} \subseteq \mathcal{H}$.) There is one complication: now the teaching oracle can only observe and provide feedback relative to the difference between g and g^* . This introduces

two irreducible approximations, one between g and h and the other between g^* and h^* . For standard losses (like the 0-1 loss) the triangle inequality implies $L(h, h^*) \leq$ $L(h,g) + L(g,g^*) + L(g^*,h^*) \leq L(g,g^*) + 2\rho$, where $\rho := \max_{h \in \mathcal{H}} L(h, \pi(h))$. Therefore, our reduction guarantees a 2ρ -approximation teaching oracle. More formally:

Proposition 1. Let $h^* \in \mathcal{H}$ be the ground-truth classifier, $\pi : \mathcal{H} \to \mathcal{G}$ a global explainer, and $\delta \in (0, 1)$. There exists a teaching oracle that with probability at least $1-\delta$ halts after at most $|S(g^*)| \lg 2|\mathcal{X}|$ iterations and outputs a training set S of expected size at most $(1 + |S(g^*)| \lg 2|\mathcal{X}|)(\ln |\mathcal{G}| + \ln \frac{1}{\delta})$ that teaches any consistent learner a hypothesis h that satisfies $L(h, h^*) \leq 2\rho$.

Since the global explanations act as summaries, $|\mathcal{G}|$ is presumably smaller than $|\mathcal{H}|$ (or more generally the Vapnik-Chervonenkis dimension of \mathcal{G} is smaller than that of \mathcal{H}), which also implies $|S(g^*)| \leq |S(h^*)|$. The proposition validates the use of global explanations for interactive learning: compared to Theorem 1, learning with global explanations requires *fewer* iterations and examples, at the cost introducing an approximation factor, as expected. At the same time, ρ depends on how good of a summary \mathcal{G} can be compared to \mathcal{H} . Interestingly, ρ could be reduced by dynamically adapting the resolution of global explanations, as hinted to in the previous Section.

Experiments

We answer empirically the following research questions: **Q1**: Is XGL robust against narrative bias? **Q2**: Is XGL competitive with AL and GL in terms of sample complexity and model quality? **Q3**: How does the supervisor's performance affect the effectiveness of XGL?

Our rule-based implementation of XGL, named HINTER (Human-INiTiated Explanatory leaRning), was compared against several human- and machine-initiated alternatives on several UCI data sets using standard binary classifiers (SVMs and gradient boosting trees). All results are 5-fold cross-validated using stratification. For each fold, the training set initially includes five examples, at least two per class. More training examples were acquired by querying a simulated supervisor, as typically done in interactive learning, one query per iteration for 100 iterations. The simulator returned labels or instances from the unlabelled set according to the chosen interaction protocol, see below. More details about HINTER, competitors and data sets are left to the Supplementary Material. The code and experiments can be found at: GITHUB REPO.

Data sets: The synthetic data set, illustrated in Figure 1, consists of an unbalanced collection of 941 blue and 100 red bi-dimensional points, with a class ratio of about 10 : 1. The red points were sampled at random from 25 Gaussian clusters aligned on a five by five grid. The blue points were sampled uniformly from outside the red clusters. We also consider several classification data sets from the UCI repository (Dua and Graff 2017) with in-between 150 and 48842 examples and 4 and 30 features. To keep the run-time manageable, a couple of data sets were sub-sampled to 10% of their original size using stratification. We are interested in

³The sets \mathcal{X} , \mathcal{H} and \mathcal{G} are assumed to be finite. The infinite case can be recovered using standard arguments from statistical learning theory, see (Dasgupta et al. 2019).

measuring the effect of UUs, but not all data sets induce high-cost UUs in our classifiers. Hence, we injected in each data set "disjoint clusters" – like in our synthetic data set – by flipping the label of 10 random clusters out of 100 clusters obtained with k-means. The weight of the flipped examples was increased to 25 to simulate high-cost UUs. Results for both the original and modified data sets are reported.

Implementation: HINTER constructs global explanations by extracting rules from a decision tree classifier.⁴ The number of rules depends on the specific data set, but it usually ranges between 5 and 30. The accuracy of the tree w.r.t. the underlying classifier is high initially and drops slightly as the complexity increases, but usually remains above 80% F_1 . The simulator prioritizes mistakes occurring in the support of rules with the lowest F_1 score w.r.t. the ground-truth. A random mistake satisfying the chosen rule is returned for labelling. Naturally, human annotators can be imprecise when identifying rules with high loss. To account for this, the simulator picks a rule with probability $P(\text{rule } i) = \exp(\theta m_i) / \sum_j \exp(\theta m_j)$ where m_i is one minus the F_1 score of the *i*th rule and $\theta > 0$ models the supervisor's attention: the larger θ , the more likely a low- F_1 rule is chosen. In most experiments we fix $\theta = 100$, which simulates an attentive and helpful annotator; the effect of less attentive users with $\theta \in \{1, 10\}$ is studied in the final experiment. If the chosen rule covers no mistake the process repeats, and if no rule makes any mistakes a random example is returned.

Competitors: HINTER was compared against: 1) GL: guided learning, a human-initiated learning strategy in which the query instances are chosen randomly by balancing between the positive and negative classes, as per (Attenberg and Provost 2010); 2) AL unc: uncertainty-based active learning, which picks an instance with the least difference between the probability of the two classes; 3) AL repr: active learning that favors instances that are both uncertain *and* representative of the rest of the data; the unlabelled instance with the lowest combination of uncertainty and average similarity to the other instances is chosen, see Eq. 13 in (Fu, Zhu, and Li 2013); changing the trade-off parameter β had little effect, so it was fixed to 1; 3) Random sampling, a simple baseline that is hard to beat in practice; 4) Passive learning, i.e., training on the whole training set.

Experimental setup: Performance is computed on the test set using macro-averaged F_1 to give equal importance to each class. The NB of the competitors was measured by taking the difference between the F_1 on the queries and the test set at the same iteration. For random sampling, AL, XAL, and GL, a large NB value indicates that the queries overestimate the model's performance, while a negative value indicates under-estimate. Notice however that NB focuses on individual instances, whereas XGL presents the user a complete global explanation. Hence for XGL a low value of NB simply means that the global explanation is useful for identifying bad mistakes and therefore to not mis-represent the quality of the learned model.

Narrative Bias: Table 1 reports the results for all methods and data sets. The results show that HINTER attains consistently lower NB than the competitors. This is particularly clear in the synthetic data set and for the "+uu" data set variants in which we injected high-cost disjoint clusters. In these cases, all methods except ours over-estimate the performance of the classifier while XGL has negative NB (until the classifier approaches zero loss). This means that the rule sets extracted by HINTER are consistently effective in identifying regions of low performance. The F_1 and NB curves for three representative datasets are reported in Figure 2. The query F_1 was slightly smoothed for readability. In synthetic, all methods suffer from NB at all iterations except for XGL and GL for a few iterations. The competitors underperform because: i) AL focuses on the known mistakes while ignoring the UUs, as illustrated in Figure 1, ii) GL attempts to acquire a balanced data set and over-samples the minority class, as illustrated in the Supplementary Material. The random baseline behaves similarly. The competitors however perform well on the other data sets, because the groundtruth does not include disjunctive concepts, as shown by banknote in the Figure. The situation changes substantially for the "+uu" data sets in which we injected high-cost disjoint clusters. In this challenging case, all approaches except HINTER have NB $\gg 0$. This shows that, so long as the classifier suffers from UUs, XGL shields it from narrative bias, and allows us to answer Q1 in the affirmative.

Predictive Performance: HINTER produces predictions on par or better than those of the competitors in most datasets. On synthetic, which is particularly hard, the performance difference is quite marked, with XGL outperforming the competitors by almost $20\% F_1$. This is again due to UUs: AL and random sampling only rarely query instances from the red class, which is the reason for their slow progress shown in Figure 2 (left), while GL over-samples the minority class. XGL performs similarly or outperforms all competitors in all original datasets and in all "+uu" variants. The most problematic case is german, where XGL tends to perform poorly in terms of F1 regardless of choice of base classifier (SVM, gradient boosting; results not shown), however still performs best in terms of narrative bias. Summarizing, the results show that in the presence of UUs XGL tends to learn better classifiers compared to the alternatives, while if UUs are less of an issue, XGL performs reasonably anyway.

Answering Q3: The results obtained by varying the attention parameter θ are presented in Figure 3 (right). For $\theta = 100$, as used in the previous experiments, the simulator selects a rule with minimal F_1 out of the ones in the global explanation about 90% of the time. Reducing θ introduces more randomness in the choice: for $\theta = 10$ the simulator chooses the worst rule only 50-80% of the time. Hence, the provided examples are not as effective in correcting the classifier's mistakes. Even with this less attentive user, however, XGL manages to achieve predictive performance close to that of the most attentive user ($\theta = 100$). Lowering θ by one order of magnitude, which corresponds to selecting a nonpessimal rule more than 50% of the time, the performance of XGL does not decrease substantially in synthetic and banknote, while for german performance does increase. This is

⁴This simple approach outperformed more advanced ensemblebased rule learning algorithms in our experiments.

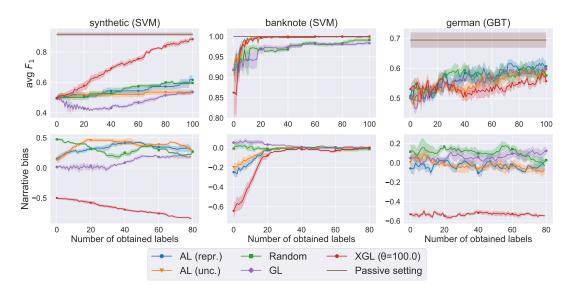


Figure 2: F_1 score (top) and narrative bias (bottom, the lower the better) of all competitors for increasing number of queries on three representative data sets: the synthetic task (left), banknote (middle), and german (right).

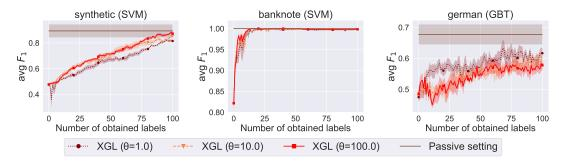


Figure 3: Left: Predictive performance of XGL with varying θ .

consistent with the fact that random sampling does perform better than HINTER in these two data sets (see the Supplementary Material.) These results show that XGL works even for inattentive, sub-optimal supervisors, as long as they manage to select informative mistakes often enough.

Related Work

Our work is motivated by explanatory interactive learning (Teso and Kersting 2019; Schramowski et al. 2020), of which both explanatory guided learning and explanatory active learning are instances.

Human-initiated interaction has been proposed as a strategy for handling unknown unknowns (Bansal et al. 2019; Vandenhof and Law 2019; Attenberg, Ipeirotis, and Provost 2015). XGL takes inspiration from guided learning (GL) (Attenberg and Provost 2010; Simard et al. 2014; Beygelzimer et al. 2016). In GL, the human supervisor is asked to supply examples of the minority class, but the protocol is black-box: no guidance (besides a textual description of the class) is given, hence the user has no clue of what the predictor believes and may have trouble providing non-redundant examples. Our experiments support this ob-

servation. Still, GL proved useful in combating label skew in real-world classification tasks in industrial deployments. Given how close the XGL and GL interaction protocols are, this arguably shows that XGL can also be implemented at industrial scale. Other human-initiated approaches also rely on opaque interaction (Attenberg, Ipeirotis, and Provost 2015; Vandenhof and Law 2019). Our insight that human-initiated interaction has to and should be combined with global explanations to combat narrative bias is novel.

XGL complements recent work in interactive machine learning showing that only interactive teachers can successfully teach to black-box classifiers (Melo, Guerra, and Lopes 2018; Chen et al. 2018; Dasgupta et al. 2019). These results require the teacher to have access to the whole decision surface of the learner, which human supervisors cannot do. Our work identifies global explanations as a suitable solution.

Most closely related to our work, Lakkaraju et al. combine multi-armed bandits (MABs) and user interaction to identify interpretable clusters with high UU content (Lakkaraju et al. 2017). While their combination of interaction and interpretable clusters offers support for XGL, the two have different goals: XGL aims to learn from UUs and other ex-

	AL (repr.)		AL (unc.)		GL		XGL	
Dataset	F_1	NB	F_1	NB	$\overline{F_1}$	NB	$\overline{F_1}$	NB
synthetic	0.55 ± 0.03	0.30	0.52 ± 0.01	0.34	0.47 ± 0.04	0.06	$0.70\pm0.12\bullet$	-0.69 •
adult	0.66 ± 0.04	-0.17	$0.67\pm0.02\bullet$	-0.15	0.66 ± 0.05	0.08	0.64 ± 0.06	-0.64 •
australian	0.80 ± 0.06	-0.28	0.81 ± 0.06	-0.31	0.79 ± 0.06	0.01	$0.83\pm0.07\bullet$	-0.83 •
banknote	$0.99\pm0.04ullet$	-0.07	0.99 ± 0.04 \bullet	-0.08	0.97 ± 0.04	0.00	0.99 ± 0.04 \bullet	-0.19•
cancer	0.95 ± 0.03	-0.19	$0.96\pm0.03ullet$	-0.18	0.93 ± 0.03	0.01	0.95 ± 0.02	-0.46 •
credit	0.61 ± 0.02	-0.08	0.61 ± 0.02	-0.10	0.58 ± 0.02	0.06	0.64 ± 0.01 $ullet$	-0.64 •
german	$0.59\pm0.03ullet$	-0.07	0.55 ± 0.03	-0.04	$0.59\pm0.02ullet$	0.02	0.53 ± 0.02	-0.53 •
glass	0.77 ± 0.03	-0.11	$0.79\pm0.03ullet$	-0.06	0.77 ± 0.03	0.02	0.77 ± 0.03	-0.47 •
heart	0.69 ± 0.08	-0.23	0.70 ± 0.06	-0.18	0.69 ± 0.06	0.01	0.71 ± 0.07 $ullet$	-0.71 •
hepatitis	0.64 ± 0.05	0.09	0.66 ± 0.07	0.08	0.67 ± 0.06	0.05	$0.68\pm0.05ullet$	-0.22 •
iris	0.94 ± 0.02	-0.03	$0.95\pm0.01\bullet$	-0.01	0.94 ± 0.01	-0.00	0.94 ± 0.02	-0.08 •
magic	$0.66\pm0.05ullet$	-0.15	0.65 ± 0.06	-0.17	$0.66\pm0.03ullet$	0.04	0.64 ± 0.04	-0.64 •
phoneme	0.69 ± 0.07	-0.16	$0.71\pm0.04ullet$	-0.17	0.68 ± 0.05	0.03	0.63 ± 0.04	-0.63 •
plate-faults	0.65 ± 0.06	-0.07	0.62 ± 0.08	0.01	$0.66\pm0.08ullet$	0.09	$0.66\pm0.07ullet$	-0.65 •
risk	0.90 ± 0.05	0.08	0.95 ± 0.08	-0.20	$0.96\pm0.07ullet$	-0.00	$0.96\pm0.07ullet$	-0.37 •
wine	0.89 ± 0.02	0.03	0.90 ± 0.02	0.02	0.91 ± 0.03	0.03	$0.95\pm0.02\bullet$	-0.17 •
adult+uu	0.59 ± 0.05	1.92	$0.60\pm0.04ullet$	9.92	0.61 ± 0.03	4.04	0.58 ± 0.03	-0.58 •
australian+uu	0.61 ± 0.05	3.11	0.68 ± 0.03	0.32	0.69 ± 0.03	1.44	$0.72\pm0.08ullet$	-0.72 •
banknote+uu	$0.85\pm0.04ullet$	3.07	0.83 ± 0.03	2.05	0.63 ± 0.09	1.66	0.77 ± 0.03	-0.77 •
cancer+uu	$0.87\pm0.04\bullet$	0.32	0.86 ± 0.04	0.59	0.77 ± 0.02	17.89	0.86 ± 0.04	-0.86 •
credit+uu	0.55 ± 0.02	3.90	0.58 ± 0.04	4.27	0.53 ± 0.04	13.09	0.61 ± 0.05 \bullet	-0.61 •
german+uu	0.50 ± 0.02	1.36	$0.52\pm0.02ullet$	5.32	0.52 ± 0.01 $ullet$	4.57	0.51 ± 0.02	-0.51 •
glass+uu	$0.73\pm0.06ullet$	3.53	0.72 ± 0.04	6.04	0.68 ± 0.04	3.65	0.72 ± 0.03	-0.62 •
heart+uu	$0.67\pm0.04ullet$	0.46	0.66 ± 0.04	2.01	0.61 ± 0.03	3.23	0.66 ± 0.04	-0.66 •
hepatitis+uu	0.61 ± 0.07	3.46	0.62 ± 0.05	0.63	0.60 ± 0.04	1.12	0.65 ± 0.03 $ullet$	-0.41 •
iris+uu	0.75 ± 0.02	6.20	0.73 ± 0.02	4.82	0.75 ± 0.02	4.45	$0.76\pm0.03\bullet$	4.04 •
magic+uu	$0.59\pm0.03\bullet$	3.85	$0.59\pm0.04\bullet$	3.27	$0.59\pm0.03\bullet$	2.35	0.58 ± 0.02	-0.58 •
phoneme+uu	0.61 ± 0.06	5.94	0.63 ± 0.05	4.70	$0.65\pm0.04\bullet$	11.88	$0.65\pm0.03\bullet$	-0.65 •
plate-faults+uu	0.60 ± 0.04	2.94	0.58 ± 0.07	5.64	$0.61\pm0.03\bullet$	3.41	$0.61\pm0.04\bullet$	-0.61 •
risk+uu	0.87 ± 0.05	5.68	$0.92\pm0.05\bullet$	8.80	0.91 ± 0.03	11.48	0.88 ± 0.06	-0.88 •
wine+uu	0.80 ± 0.04	10.26	0.80 ± 0.03	9.60	0.74 ± 0.05	9.67	$0.81\pm0.04\bullet$	2.15 •

Table 1: Results for all methods on the original and UU-augmented data sets. The F_1 and NB are averaged across all iterations and folds. The best average values for each data set are indicated by a bullet.

amples while their approach focuses on identifying the UUs (only) of a given classifier without any learning. One idea is to wrap this approach into XGL so to aid the supervisor in the search for UUs. However in XGL the model changes at all iterations, rendering MABs unsuitable. While the idea of aiding the user in this sense is sensible (as discussed above), extending MABs to our drifting case, although possible (Liu et al. 2020), is non-trivial and left to future work.

The concept of guidance has been used in the literature to mean different things. In XGL, the machine guides the user with global explanations. This is related to teaching guidance (Cakmak and Thomaz 2014) in which the machine educates the supervisor by providing instructions as to how to select informative examples in non-technical terms. For instance, the machine could guide the user in choosing instances close to the decision boundary. This kind of guidance could be fruitfully combined with XGL to identify more informative mistakes within individual rules. This non-trivial extension is left to future work.

Conclusion

This work identifies the issue of narrative bias in current explanatory interactive learning and addresses it by combining machine guidance, in the form of global explanations, and human-initiated interactive learning. Global explanations were validated theoretically by leveraging a novel link to interactive machine teaching. Our empirical analysis has showcased the advantages of our approach over alternative machine- and human-initiated interactive learning strategies.

We view XGL as a stepping stone for further research. In particular, XGL can and should be improved by: i) integrating search support technology to assist users in exploring the global explanation, ii) intelligently combining machineand human-initiated interaction to lower the cognitive cost of global explanations, and iii) introducing adaptive multiresolution explanations so to enable the user to "zoom in" ambiguous regions and provide better supervision, Many other improvements are possible. These developments are left to future work.

References

Andrews, R.; Diederich, J.; and Tickle, A. B. 1995. Survey and critique of techniques for extracting rules from trained artificial neural networks. *Knowledge-based systems* 8(6): 373–389.

Attenberg, J.; Ipeirotis, P.; and Provost, F. 2015. Beat the machine: Challenging humans to find a predictive model's unknown unknowns. *Journal of Data and Information Quality* (*JDIQ*) 6(1): 1–17.

Attenberg, J.; and Provost, F. 2010. Why label when you can search?: alternatives to active learning for applying human resources to build classification models under extreme class imbalance. In *Proceedings of the 16th ACM SIGKDD international conference on Knowledge discovery and data mining*, 423–432. ACM.

Augasta, M. G.; and Kathirvalavakumar, T. 2012. Reverse engineering the neural networks for rule extraction in classification problems. *Neural processing letters* 35(2): 131–150.

Bansal, G.; Nushi, B.; Kamar, E.; Lasecki, W. S.; Weld, D. S.; and Horvitz, E. 2019. Beyond Accuracy: The Role of Mental Models in Human-AI Team Performance. In *Proceedings of the AAAI Conference on Human Computation and Crowdsourcing*, volume 7, 2–11.

Barakat, N.; and Bradley, A. P. 2010. Rule extraction from support vector machines: a review. *Neurocomputing* 74(1-3): 178–190.

Bastani, O.; Kim, C.; and Bastani, H. 2017. Interpreting blackbox models via model extraction. *arXiv preprint arXiv:1705.08504*.

Beygelzimer, A.; Hsu, D. J.; Langford, J.; and Zhang, C. 2016. Search improves label for active learning. In *Advances in Neural Information Processing Systems*, 3342–3350.

Boult, T.; Cruz, S.; Dhamija, A.; Gunther, M.; Henrydoss, J.; and Scheirer, W. 2019. Learning and the unknown: Surveying steps toward open world recognition. In *Proceedings of the AAAI Conference on Artificial Intelligence*, volume 33, 9801–9807.

Boz, O. 2002. Extracting decision trees from trained neural networks. In *Proceedings of the eighth ACM SIGKDD international conference on Knowledge discovery and data mining*, 456–461.

Bucilu, C.; Caruana, R.; and Niculescu-Mizil, A. 2006. Model compression. In *Proceedings of the 12th ACM SIGKDD international conference on Knowledge discovery and data mining*, 535–541.

Cakmak, M.; and Thomaz, A. L. 2014. Eliciting good teaching from humans for machine learners. *Artificial Intelligence* 217: 198–215.

Chen, Y.; Mac Aodha, O.; Su, S.; Perona, P.; and Yue, Y. 2018. Near-optimal machine teaching via explanatory teaching sets. In *International Conference on Artificial Intelligence and Statistics*, 1970–1978.

Craven, M.; and Shavlik, J. W. 1996. Extracting treestructured representations of trained networks. In *Advances in neural information processing systems*, 24–30. Dasgupta, S.; Hsu, D.; Poulis, S.; and Zhu, X. 2019. Teaching a black-box learner. In *International Conference on Machine Learning*, 1547–1555.

Dietterich, T. G. 2017. Steps toward robust artificial intelligence. *AI Magazine* 38(3): 3–24.

Dombrowski, A.-K.; Alber, M.; Anders, C.; Ackermann, M.; Müller, K.-R.; and Kessel, P. 2019. Explanations can be manipulated and geometry is to blame. In *Advances in Neural Information Processing Systems*, 13567–13578.

Dua, D.; and Graff, C. 2017. UCI Machine Learning Repository. URL http://archive.ics.uci.edu/ml.

Fu, Y.; Zhu, X.; and Li, B. 2013. A survey on instance selection for active learning. *Knowledge and information systems* 35(2): 249–283.

Gama, J.; Žliobaitė, I.; Bifet, A.; Pechenizkiy, M.; and Bouchachia, A. 2014. A survey on concept drift adaptation. *ACM computing surveys (CSUR)* 46(4): 1–37.

Guidotti, R.; Monreale, A.; Ruggieri, S.; Turini, F.; Giannotti, F.; and Pedreschi, D. 2018. A survey of methods for explaining black box models. *ACM computing surveys* (*CSUR*) 51(5): 1–42.

Hanneke, S.; et al. 2014. Theory of disagreement-based active learning. *Foundations and Trends* (R) *in Machine Learning* 7(2-3): 131–309.

Hase, P.; Chen, C.; Li, O.; and Rudin, C. 2019. Interpretable Image Recognition with Hierarchical Prototypes. In *Proceedings of the AAAI Conference on Human Computation and Crowdsourcing*, volume 7, 32–40.

Henelius, A.; Puolamäki, K.; Boström, H.; Asker, L.; and Papapetrou, P. 2014. A peek into the black box: exploring classifiers by randomization. *Data mining and knowledge discovery* 28(5-6): 1503–1529.

Johansson, U.; Niklasson, L.; and König, R. 2004. Accuracy vs. comprehensibility in data mining models. In *Proceedings of the seventh international conference on information fusion*, volume 1, 295–300.

Krishnan, R.; Sivakumar, G.; and Bhattacharya, P. 1999. Extracting decision trees from trained neural networks. *Pattern recognition* 32(12).

Lage, I.; Ross, A.; Gershman, S. J.; Kim, B.; and Doshi-Velez, F. 2018. Human-in-the-loop interpretability prior. In *Advances in Neural Information Processing Systems*, 10159–10168.

Lakkaraju, H.; Kamar, E.; Caruana, R.; and Horvitz, E. 2017. Identifying unknown unknowns in the open world: representations and policies for guided exploration. In *Proceedings of the Thirty-First AAAI Conference on Artificial Intelligence*, 2124–2132.

Lee, K.; Sood, A.; and Craven, M. 2019. Understanding Learned Models by Identifying Important Features at the Right Resolution. In *Proceedings of the AAAI Conference on Artificial Intelligence*, volume 33, 4155–4163. Liu, Z.; Wang, H.; Shen, F.; Liu, K.; and Chen, L. 2020. Incentivized Exploration for Multi-Armed Bandits under Reward Drift. In *AAAI*, 4981–4988.

Melo, F. S.; Guerra, C.; and Lopes, M. 2018. Interactive Optimal Teaching with Unknown Learners. In *IJCAI*, 2567–2573.

Núñez, H.; Angulo, C.; and Català, A. 2002. Rule extraction from support vector machines. In *ESANN*, 107–112.

Ribeiro, M. T.; Singh, S.; and Guestrin, C. 2016. "Why should I trust you?" Explaining the predictions of any classifier. In *Proceedings of the 22nd ACM SIGKDD international conference on knowledge discovery and data mining*, 1135–1144.

Schramowski, P.; Stammer, W.; Teso, S.; Brugger, A.; Luigs, H.-G.; Mahlein, A.-K.; and Kersting, K. 2020. Right for the Wrong Scientific Reasons: Revising Deep Networks by Interacting with their Explanations. *arXiv preprint arXiv:2001.05371*.

Settles, B. 2012. Active learning. *Synthesis Lectures on Artificial Intelligence and Machine Learning* 6(1): 1–114.

Simard, P.; Chickering, D.; Lakshmiratan, A.; Charles, D.; Bottou, L.; Suarez, C. G. J.; Grangier, D.; Amershi, S.; Verwey, J.; and Suh, J. 2014. Ice: enabling non-experts to build models interactively for large-scale lopsided problems. *arXiv preprint arXiv:1409.4814*.

Tan, H. F.; Hooker, G.; and Wells, M. T. 2016. Tree space prototypes: Another look at making tree ensembles interpretable. *arXiv preprint arXiv:1611.07115*.

Tan, S.; Caruana, R.; Hooker, G.; Koch, P.; and Gordo, A. 2018. Learning global additive explanations for neural nets using model distillation. *arXiv preprint arXiv:1801.08640*.

Teso, S. 2019. Toward Faithful Explanatory Active Learning with Self-explainable Neural Nets. In *3rd International Tu-torial and Workshop on Interactive and Adaptive Learning*.

Teso, S.; and Kersting, K. 2019. Explanatory Interactive Machine Learning. In AAAI/ACM Conference on Artificial Intelligence, Ethics, and Society. AAAI.

Vandenhof, C.; and Law, E. 2019. Contradict the Machine: A Hybrid Approach to Identifying Unknown Unknowns. In *Proceedings of the 18th International Conference on Autonomous Agents and MultiAgent Systems*, 2238–2240. International Foundation for Autonomous Agents and Multiagent Systems.

Yang, C.; Rangarajan, A.; and Ranka, S. 2018. Global model interpretation via recursive partitioning. In 2018 IEEE 20th International Conference on High Performance Computing and Communications; IEEE 16th International Conference on Smart City; IEEE 4th International Conference on Data Science and Systems (HPCC/SmartCity/DSS), 1563–1570. IEEE.

Zeni, M.; Zhang, W.; Bignotti, E.; Passerini, A.; and Giunchiglia, F. 2019. Fixing mislabeling by human annotators leveraging conflict resolution and prior knowledge. *Proceedings of the ACM on Interactive, Mobile, Wearable and Ubiquitous Technologies* 3(1): 1–23.

Zhu, X. 2015. Machine teaching: An inverse problem to machine learning and an approach toward optimal education. In *Twenty-Ninth AAAI Conference on Artificial Intelligence*. Algorithm 2 Teaching oracle: $g^* \in \mathcal{G}$ is the ground-truth, $g \in \mathcal{G}$ is a candidate global explanation, S is the training set, η is the target tolerance.

1: $S \leftarrow \emptyset$, $w(\mathbf{x}) \leftarrow |\mathcal{X}|^{-1}$, $\tau(\mathbf{x}) \sim \exp(\lambda_{\mathcal{G}})$ 2: for $t = 1, 2, \dots$ do 3: machine supplies g learned on S4: determine $\Delta(g) := \{ \mathbf{x} \in \mathcal{X} : g(\mathbf{x}) \neq g^*(\mathbf{x}) \}$ 5: if $|\Delta(g)| \leq \eta$ then break 6: 7: while $\sum_{\mathbf{x}\in\Delta(g)} w(\mathbf{x}) < 1$ do for $\mathbf{x} \in \Delta(g)$ do 8: 9: $w(\mathbf{x}) \leftarrow 2 \cdot w(\mathbf{x})$ 10: if $w(\mathbf{x}) > \tau(\mathbf{x}) \land \not \supseteq y \,.\, (\mathbf{x}, y) \in S$ then $S \leftarrow S \cup \{(\mathbf{x}, g^*(\mathbf{x}))\}$ 11: present S to the machine 12:

Appendix A: Proof of Proposition 1

The proof is split into Lemmas 1 to 4, which are lifted directly from (Dasgupta et al. 2019) and reported here for completeness. The proofs have been rephrased for readability and to and very slightly modified to work on the space of global explanations (\mathcal{G}) instead of hypothesis space (\mathcal{H}). See Algorithm 2 for the pseudo-code of the teaching oracle.

Lemma 1. The weight of any $\mathbf{x} \in \mathcal{X}$ doubles at most $\lg 2|\mathcal{X}|$ times.

Proof. The weight $w(\mathbf{x})$ starts at $\frac{1}{|\mathcal{X}|}$. Since it only increases (doubles) when \mathbf{x} belongs to $\Delta(g)$, which is a subset of \mathcal{X} with total weight at most 1, it grows at most to 2. Hence, $\frac{1}{|\mathcal{X}|} \cdot 2^s < 2$, where s is the number of steps.

Lemma 2 (Number of doublings). The total number of doublings performed by the oracle in Algorithm 2 is at most $|S(g^*)| \lg 2|\mathcal{X}|$. Moreover, it always holds that $\sum_{\mathbf{x} \in \mathcal{X}} w(\mathbf{x}) \leq 1 + |S(g^*)| \lg 2|\mathcal{X}|$.

Proof. A doubling only occurs if $g \neq g^*$. In this case, $\Delta(g)$ must intersect $S(g^*)$, otherwise $S(g^*)$ would not disambiguate g from g^* . Therefore, doubling $\Delta(g)$ doubles at least one element of $S(g^*)$. But by Lemma 1 the elements of $S(g^*)$ cannot be doubled more than $|S(g^*)| \lg 2|\mathcal{X}|$ times overall.

Since the summation $\sum_{\mathbf{x}\in\mathcal{X}} w(\mathbf{x})$ starts at a value less than 1, each doubling step increases it by at most 1. The lemma follows by noting that initially the sum satisfies $\sum_{\mathbf{x}\in\Delta(g)} w(\mathbf{x}) < 1$ and there are at most $|S(g^*)| \lg 2|\mathcal{X}|$ doubling steps.

Lemma 3 (Expected number of examples). In expectation over the choice of τ , once the algorithm terminates, the number of examples in S is at most $(1 + |S(g^*)| \lg 2|\mathcal{X}|) \ln(|\mathcal{G}|/\delta)$.

Proof. Let $w(\mathbf{x})$ be the weight at termination. The probability that a given \mathbf{x} has been added to S is:

$$\Pr(w(\mathbf{x}) > \tau(\mathbf{x})) = 1 - \Pr(\tau(\mathbf{x}) > w(\mathbf{x}))$$
$$= 1 - \exp(-\lambda w(\mathbf{x}))$$
$$\leq \lambda w(\mathbf{x})$$

where $\lambda = \ln(|\mathcal{G}|/\delta)$. Therefore,

$$\mathbb{E}_{\tau}[|S|] = \sum_{\mathbf{x} \in \mathcal{X}} \Pr(w(\mathbf{x}) > \tau(\mathbf{x}))$$

$$\leq \sum_{\mathbf{x} \in \mathcal{X}} \lambda w(\mathbf{x})$$

$$\leq \lambda (1 + |S(g^*)| \lg 2|\mathcal{X}|)$$

The first step holds because τ is sampled i.i.d. for each x and the last one because of Lemma 2.

Lemma 4. At the end of each iteration, all hypotheses $g' \in \mathcal{G}$ with $g' \neq g^*$ and total weight $\sum_{\mathbf{x} \in \Delta(g')} w(\mathbf{x}) \geq 1$ are invalidated by S (i.e., S contains an instance \mathbf{x} in which $g'(\mathbf{x}) \neq g^*(\mathbf{x})$) with probability at least $1 - \delta$.

Proof. Fix $g' \neq g^*$ and consider the first point in time at which $\sum_{\mathbf{x} \in \Delta(g')} w(\mathbf{x}) \ge 1$. Then:

$$\begin{aligned} \Pr(g' \text{ is not invalidated by } S) \\ &= \Pr(\text{no point in } \Delta(g') \text{ is added to } S) \\ &= \prod_{\mathbf{x} \in \Delta(g')} \Pr(w(\mathbf{x}) \leq \tau(\mathbf{x})) \\ &= \prod_{\mathbf{x} \in \Delta(g')} \exp(-\lambda w(\mathbf{x})) \\ &= \exp(-\lambda \sum_{\mathbf{x} \in \Delta(g')} w(\mathbf{x})) \\ &\leq \exp(-\lambda) = \frac{\delta}{|\mathcal{G}|} \end{aligned}$$

Hence, the probability that some hypothesis $g \neq g^*$ is *not* invalidated by S is at most:

$$\begin{aligned} &\Pr(\exists g \in \mathcal{G} \, . \, g \neq g^* \land h \text{ is not invalidated by } S) \\ &\leq \sum_{g \in \mathcal{G} : g \neq g^*} \Pr(g \text{ is not invalidated by } S) \\ &\leq \sum_{g \in \mathcal{G} : g \neq g^*} \frac{\delta}{|\mathcal{G}|} \\ &- \delta \end{aligned}$$

The first inequality follows from the union bound and the lemma follows by taking the complement. \Box

Combining Lemmas 2, 3, and 4 and using the inequality $L(h, h^*) \leq L(g, g^*) + 2\rho$ gives us Proposition 1.

Appendix B: Additional Implementation Details

Data

A summary of the data sets is given in Table 2. In australian, credit, risk and hepatitis the categorical features are represented with numerical labels, while in adult, german and heart we encode them as one-hot vectors. The numerical features for all data sets are normalized either by standardization to zero mean and unit variance or by scaling between zero and one (in synthetic and hepatitis). The missing values are imputed using mode (adult) or median (hepatitis). The number of features for the credit data set are reduced to three using recursive feature elimination.

Dataset	Examples	#Pos	#Neg	#Cat	#Num
synthetic	1041	100	941	0	2
adult	48842	11687	37155	8	6
australian	690	383	307	8	6
banknote	1372	610	762	0	4
cancer	569	212	357	0	30
credit	30000	6636	23364	10	13
german	1000	300	700	13	7
glass	214	146	68	0	9
heart	303	139	164	7	7
hepatitis	155	32	123	13	6
iris	150	50	100	0	4
magic	19020	6688	12332	0	10
phoneme	5404	1586	3818	0	5
risk	2912	1673	1239	2	34
plate-faults	1941	285	1656	0	27
wine	178	48	130	0	13

Table 2: Data set summary: number of examples (positive and negative) and attributes (categorical and numerical).

Models

For every data set, we compare several learning algorithms implemented in the scikit-learn library and choose the one that has the best passive performance. To capture the complexity of the synthetic data set we use an SVM with RBF kernel and parameters $\gamma = 100$ and C = 100. The predictor in banknote and breast cancer experiments is RBF SVM with $\gamma = 0.01$ and C = 100. For the remaining experiments, gradient boosting trees with default parameters are used.

Competitors

The uncertainty-based AL strategy follows the least-certain strategy discussed in (Settles 2012). The density-weighted AL strategy is implemented using Eq. 13 in (Fu, Zhu, and Li 2013), which consists of two terms. The first term computes the informativeness of x according to a variant of the uncertainty sampling framework that queries the example for which the learner has the least confidence in the most likely prediction (Settles 2012). The second term is implemented using cosine similarity.

Appendix C: Additional Results

Selected Queries

The queries selected by XGL and by all competitors competitors on the synthetic data set are illustrated in Figure 4.

The exploitative nature of uncertainty sampling leads uncertainty-based AL to select instances around known red clusters, thus wasting querying budget on largely redundant instances, and ignoring the unknown red clusters (second row). Combining uncertainty and representativeness does not improve the situation (third row), as density is not highly indicative of unknown red clusters. This means that the explanatory narrative output by XAL using these two query selection strategies is not representative of the generalization ability of the predictor as it ignores the unknown unknowns. In stark contrast, XGL enables a knowledgeable and helpful simulator to identify many of the unknown red clusters very quickly. Indeed, XGL discovers most of the clusters in 140 iterations, while AL is stuck to just a few.

As for GL, recall that no explanations are shown to the supervisor. It is evident that an uninformed supervisor is not unlikely to present the learner instances from regions where it is already performing well: red points are selected from already found red clusters. In XGL, the chosen instances are balanced between refining the decision boundary and exploring new red clusters. This emphasizes the importance of global explanations from a sampling complexity perspective and validates XGL as an explainable generalization of GL.

Narrative Bias

Figures 5 and 6 report the narrative bias of XGL and all competitors on the original and "+uu" data sets, respectively. It can be clearly observed that XGL is less affected than all competitors.

A couple of remarks are in order. The first one is that AL and GL are black-box, and therefore narrative bias would only affect variants which present the user with the prediction associated to the query instances. The second one is that in XGL the explanation is not query specific, hence the fact that global explanations capture low-performance regions (like unknown unknowns) is reflected in the low NB values shown by the plots for XGL. Notice that introducing costly UUs (in the "+uu" data sets) dramatically increases the narrative bias of all methods except XGL. The couple of cases in which NB of XGL goes above 0 are iris and wine, and the condition is only temporary.

Predictive performance

The predictive performance of HINTER compared to the competitors is shown in Figures 7 and 8 for the original and "+uu" data sets, respectively. HINTER typically performs comparably or better than the competitors in most data sets, with the notable exception of adult and magic (and the original phoneme data set).

Helpful vs Less Helpful Supervisors

Figure 9 reports the behavior of XGL on the original data sets by varying the values of $\theta = 1, 10, 100$, for simulated users. Higher the value of theta, more expert is the user.

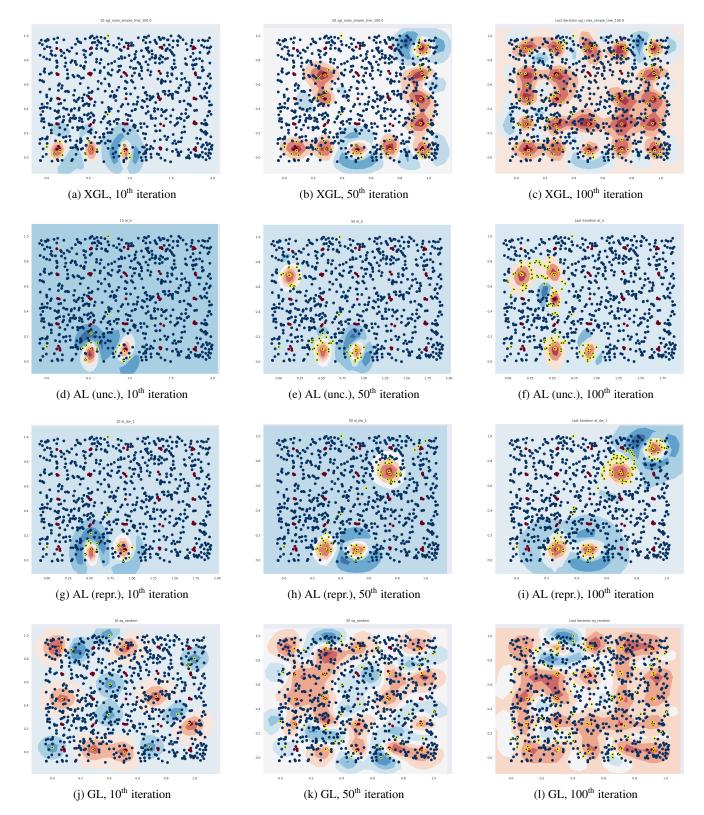


Figure 4: Queries selected by XGL and AL on the synthetic task. From top to bottom: XGL, uncertainty-based AL and density-weighted AL.

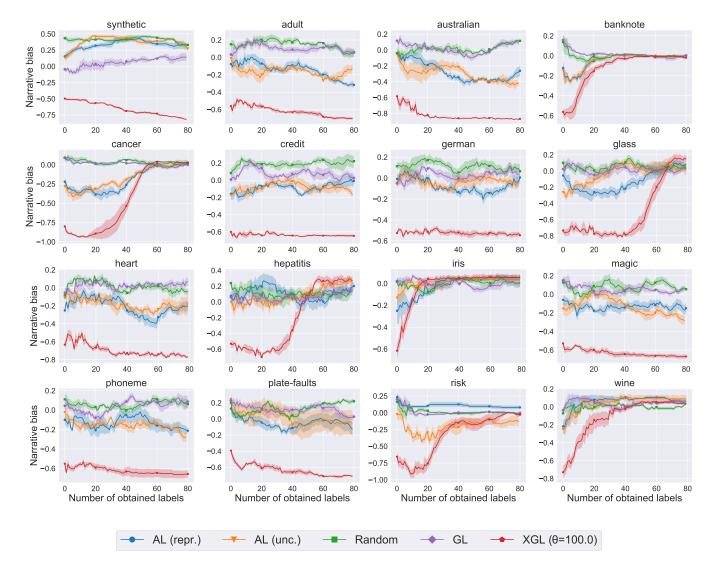


Figure 5: Narrative bias for all methods on the original data sets.

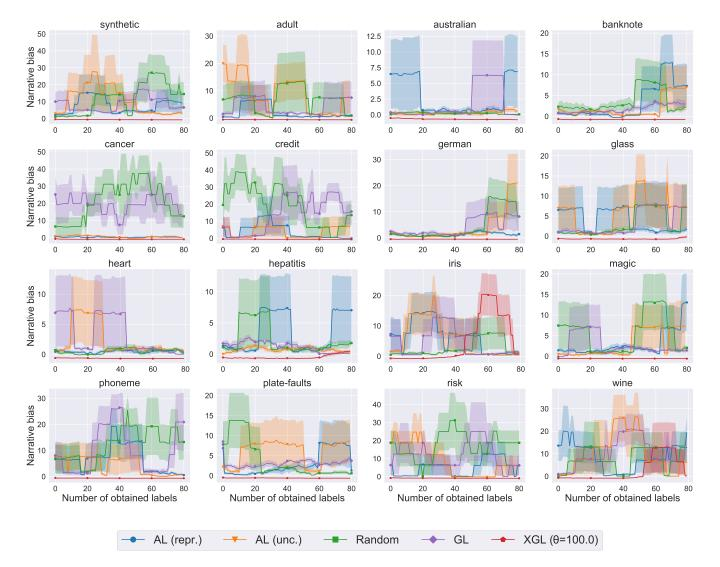


Figure 6: Narrative bias for all methods on the UU-augmented data sets.

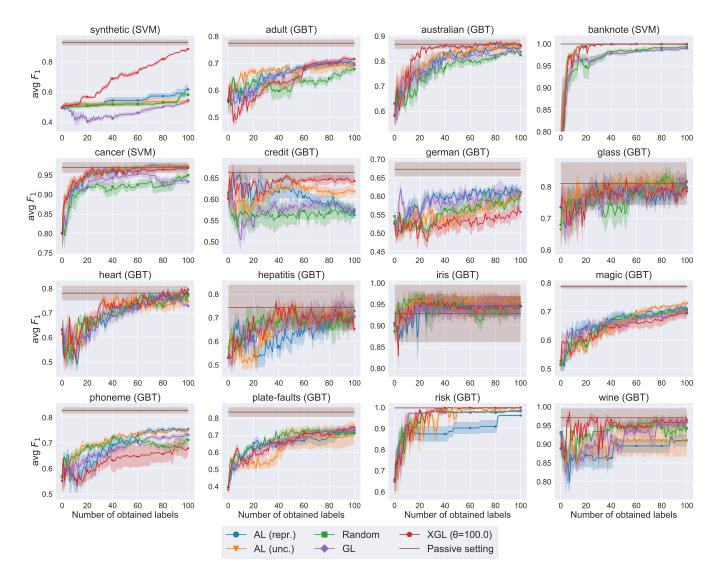


Figure 7: F_1 score of HINTER and the other competitors on all original data sets.

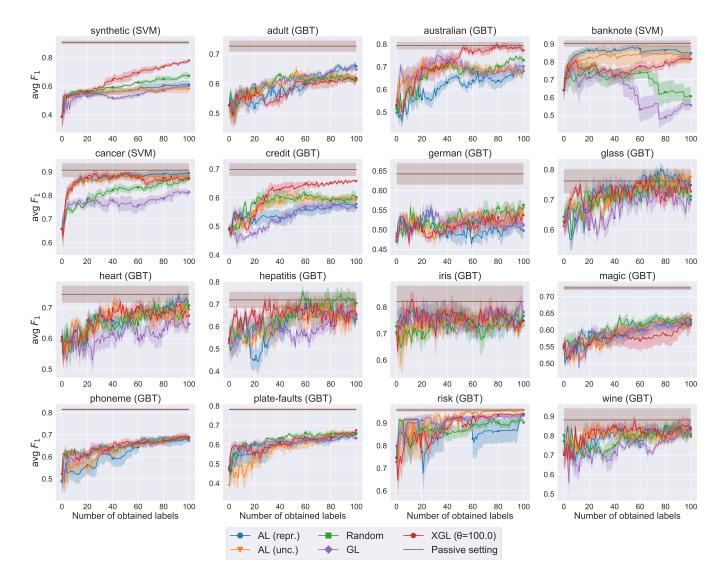


Figure 8: F_1 score of HINTER and the other competitors on the UU-augmented data sets.

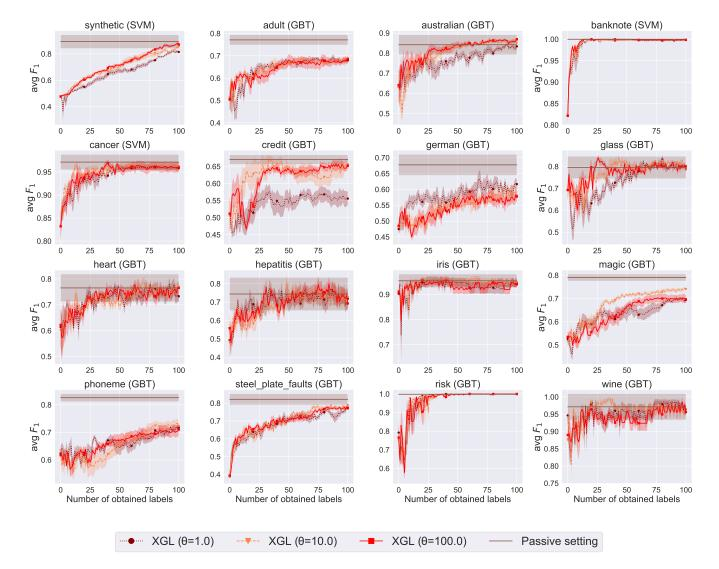


Figure 9: Behavior of HINTER as the helpfulness θ of the user simulator changes.