Open-Ended Fine-Grained 3D Object Categorization by Combining Shape and Texture Features in Multiple Colorspaces

Nils Keunecke* and S. Hamidreza Kasaei*

Abstract-As a consequence of an ever-increasing number of service robots, there is a growing demand for highly accurate real-time 3D object recognition. Considering the expansion of robot applications in more complex and dynamic environments, it is evident that it is not possible to pre-program all object categories and anticipate all exceptions in advance. Therefore, robots should have the functionality to learn about new object categories in an open-ended fashion while working in the environment. Towards this goal, we propose a deep transfer learning approach to generate a scale- and pose-invariant object representation by considering shape and texture information in multiple color spaces. The obtained global object representation is then fed to an instance-based object category learning and recognition, where a non-expert human user exists in the learning loop and can interactively guide the process of experience acquisition by teaching new object categories, or by correcting insufficient or erroneous categories. In this work, shape information encodes the common patterns of all categories, while texture information is used to describes the appearance of each instance in detail. Multiple color space combinations and network architectures are evaluated to find the most descriptive system. Experimental results showed that the proposed network architecture outperformed the selected state-of-the-art in terms of object classification accuracy and scalability. Furthermore, we performed a real robot experiment in the context of serve_a_beer scenario to show the real-time performance of the proposed approach.

I. INTRODUCTION

At the end of this decade, autonomous mobile robots are believed to be used in our life as service robots, selfdriving cars, and collaborative industrial robots. However, as the environment becomes more complex, it is important that the robots use an accurate and robust perception system. To work in such a dynamic environment and safely interact with human users, robots need to know which kind of objects exist in the scene and where they are. Therefore, object detection and recognition play important role in collaborative robots. Three-Dimensional (3D) Object recognition is a fundamental research problem in computer vision and robotic communities. Although recent approaches have shown promising results under structure environments, there are several unresolved issues. In particular, most recent approaches follow the train-then-test protocol, which means that the robot is trained once all data has been gathered. Therefore, the performance of the robot strongly dependent on the quality



Fig. 1: Basic-level object categorization such as differentiating the left three objects has been done for years and high performance is achieved frequently. In contrast, differentiating between object classes in fine-grained object categorization tasks like the three sets of three objects on the right side is difficult if either only shape or color information is used. This paper shows how a combination of texture and shape significantly increases the accuracy in such tasks.

and quantity of training data. Furthermore, the knowledge of such robots is fixed after the training phase, and any changes in the environment require complicated, time-consuming, and expensive robot re-programming by expert users.

A dynamic environment makes it impossible to preprogram all possible object categories, and anticipate all exceptions before the robot goes into operation. Therefore, the robot should have the ability to learn about new object categories in an online and open-ended fashion. In order to meet these requirements, a robot should be able to update the model of existing categories as new instances are encountered and create a new model once facing a new object category. While this procedure can be partly supervised in the form of human-in-the-loop feedback (i.e., non-expert human users can interactively guide the process of experience acquisition by teaching new categories or by correcting insufficient or erroneous categories), the robot also has to learn independently from on-site experiences in its environment. In human-centric environment, the robot frequently encounters a new object that can be either not similar (e.g., *apple* vs. *juice box*) or very similar (e.g., *coke* can vs. beer can) to the previously learned object categories in terms of texture and shape. This is a very challenging task to learn about fine-grained object categories using a few examples since deep learning approaches often need largescale training data to avoid over-fitting.

In this work, we propose an approach to represent an object based on depth and colored orthographic (top, side, and front) views. In particular, we use three depth views of an object to represent the geometrical properties (basic-level), and a colored orthographic view, i.e., rendered from the direction that has maximum entropy, is used for describing the texture of the object (fine-grained). Towards this goal,

We thank the NVIDIA Corporation for their generous donation of GPUs which was partially used in this research.

^{*}Department of Artificial Intelligence. University of Groningen, Groningen, Netherlands. n.keunecke@student.rug.nl hamidreza.kasaei@rug.nl

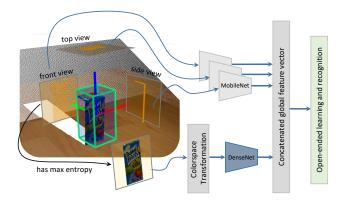


Fig. 2: The overall system architecture: in the first step the point cloud of the object is processed to generate three depth orthographic projections for encoding the shape of the object, and one colored projection is rendered from the view that has maximum entropy. On the top-right of the figure, the shape information is processed via MobileNetV2. On the bottom-right, the RGB color information is transformed into different color spaces and evaluated individually either via a DenseNet or the MobileNetv2, depending on the setup. The output of both sides is concatenated into a global feature vector which is finally used for learning and recognition purposes.

we first construct a unique Local Reference Frame (LRF) for the object, and then, render orthographic projections by exploiting the LRF. Each projected view is then fed to a CNN to obtain a view-wise deep feature. The representation of the object is finally constructed by concatenating the color and depth representations. The final representation is a pose- and scale-invariant, and designed with the objective of supporting accurate 3D object recognition. Notice the eventual deep object representation for a *juice box* object as shown in Fig. 2.

II. RELATED WORK

Three-dimensional object recognition has become a field of fundamental importance in computer vision, pattern recognition, and robotics. Convolutional Neural Networks (CNNs) are frequently used for image classification purposes [4]. Recently a tendency towards deeper network architectures can be observed [5]. However, the gained accuracy comes at the price of an increased model size and number of parameters. This poses an issue in many robot applications where computation power and memory availability may be limited once the robot is in operation. Generally, there is a trend towards optimizing the descriptiveness to computational complexity ratio of network architecture [3] [6].

Additionally, it has been identified that it is impossible to pre-train neural networks for 3D object recognition entirely. Open-Ended learning approaches have recently become more popular [7] [8]. These approaches address the problem of CNNs to adapt to an increasing number of categories as this would require reshaping of the typology of the network. CNNs tend to require a lot of training data to perform accurately, which is unfeasible in open-ended learning as new categories have to be learned opportunistically with very few instances in the beginning, and incrementally updated as more instances are presented. Among others, Kasaei et al. [1] reported that their transfer learning approach yields excellent results for such tasks. These network architectures are usually pre-trained on the imageNet dataset [9].

OrthographicNet [1] is one of several recently proposed view-based approaches [10] [11], which tend to show superior performance compared to volume-based [12] [13] and point-based approaches [14] [15]. View-based approaches construct 2D representations based on the point cloud of the object. In contrast, volume-based approaches use the point cloud to construct a 3D voxel-grid. Point-based approaches directly operate on the point cloud, obtained from the object. All approaches use the obtained representation as to their respective input for a neural network (typically some form of CNN). In contrast to other view-based approaches, the OrthographicNet uses a partial point cloud of the object to generate 2D orthographic projections of the object. For robotics applications and other real-world implementations, multi-view representations of objects are problematic due to the lack of scenarios where objects are fully observable. Unlike our approach, all these approaches only considered shape information and discard color information completely.

In general, most object recognition algorithms can be divided in two groups with either focus on shapeinformation [17] [18] or on color-information [19] [20]. While shape-only approaches frequently struggle with similarly shaped objects [2] (Fig. 3), color-based approaches are volatile to shadows and illumination [21] and tend to have a bias towards texture [22].

Even though there exist several state-of-the-art shape-only approaches, the neuroscientific argument has been made by Bramao et al., that for humans color-information is essential for object recognition [23] which can be transferred to neural networks by several recent findings [2] [24]. Several strategies to achieve the interaction between shape and texture exist. Three approaches are presented in order of increasing computational complexity. (i) a color constancy value can be calculated to find the average color of an object [2]. While this approach already increases the performance, it lacks the ability to detect complicated textures. (ii) Shape information can be evaluated in parallel to an RGB image of the object [25]. This reduces in particular the overall tendency of the purely color-based descriptors to be biased towards texture and will help shape-only descriptors to differentiate between objects of similar shape (like two different soda cans). (iii) Gowda et al. [3] have found that combining different color spaces by transforming the RGB image improves the reported overall accuracy as different features of an object are represented differently in different color spaces. The third approach combines color information with shape



Fig. 3: Representing object based on shape-only or color-only is not enough to distinguish very similar objects (adapted from [16]).

information. It searches for the most optimal combination of color spaces and combines them with a state-of-the-art shape descriptor, such as the aforementioned OrthographicNet. It is expected that the resulting architecture has all the advantages of shape and color descriptors while the two parts of the network architecture mitigate each other's weaknesses.

III. METHOD

In this work, we assume that objects are placed on a surface, e.g., table, and already segmented from the input point cloud. Each object is represented by a set of points, $p_i \in \{1, ..., n\}$, where each point contains standard RGB color information [R, G, B], as well as a depth value in three axes [x, y, z].

For rendering orthographic images of a 3D object, we put three virtual cameras around the object: where the Z axes of a camera is parallel with one of the principal axes of the object, and pointing towards the centroid of the object, and perpendicular to plane constructed by the other two axes of the object. Therefore, it is necessary to first create a Local Reference Frame (LRF) for the object. Towards this goal, we first compute the geometric center of the object, which is defined as the arithmetic mean position of all the points of the object. Afterwards, we construct a LRF by performing eigenvalue decomposition analysis on the

normalized covariance matrix, Σ , of the object, i.e., $\Sigma \mathbf{V} = \mathbf{E}\mathbf{V}$, where $\mathbf{E} = [e_1, e_2, e_3]$ contains the descending sorted eigenvalues, and $\mathbf{V} = [\vec{v}_1, \vec{v}_2, \vec{v}_3]$ shows the eigenvectors. In this work, the largest eigenvectors, \vec{v}_1 is considered as \mathbf{X} axis. Since we assumed the object is laying on a table, the \mathbf{Z} axis of the object is set to the direction that is perpendicular to the table (gravity direction). We finally define the \mathbf{Y} axis as the cross product of $\mathbf{X} \times \mathbf{Z}$. The object is then transformed to be placed in the reference frame (see Fig. 4). Finally, from each camera pose, we project the object into a depth image using the z-buffering and orthogonal projection methods [33].

After rendering orthographic projects, the depth and color views are separated into two input streams, one for color information and one for shape information (see Fig. 2). In particular, three scale and rotation invariant projections are rendered based on the z-buffering technique to encode geometrical information of the object. The obtained orthographic depth projections, namely the *front-*, *side-*, and *top-view* are fed into the OrthographicNet [1]. In this work, the MobileNetv2 [26] was used for each individual projection, as Kasaei et al. reported the best results with this network [1].

To process the texture information, one intuitive option is to rendered three colored orthographic projections of the object (similar to orthographicNet). However, a set of preliminary tests showed that no performance improvements could be gained using all three projections but rather that




Fig. 5: An illustrative example of rendering three colored orthographic projections from the partial point cloud of a soda can.

a single projection performed significantly better than the other two (see Fig. 5). This is related to the aforementioned texture-bias of color-based classifiers. We use viewpoint entropy to define which of the three orthographic projections is best for further processing (see Fig. 2). The underlying reason for considering viewpoint entropy as the metric of selecting the best view is that viewpoint entropy nicely takes into account both the number of occupied pixels and their values. Entropy is defined as a metric to measure how much information is contained in a single projection, \mathbf{X} , and can be calculated as:

$$H(\mathbf{X}) = -\sum_{i=1}^{n} p(x_i) \ logp(x_i) \tag{1}$$

where x_i represents the normalized value of i^{th} pixel. All three orthographic RGB projections of an object are compared and the projection with the highest entropy (e.g., most information) is selected for further processing. Based on the work of Gowda and Yuan [3], the following color spaces were selected: RGB, HED, HSV, LAB, YCbCr, YIQ, and YUV. Additionally, grayscale was included for a total of 8 color spaces. While all color spaces represent the same color, they use different mathematical models to represent that color. The resulting numerical differences have an impact on neural networks where different filters are learned depending on the color space. Input images are transformed into each color space using the respective transformation as displayed exemplary in the following equation, shown for a color transformation from RGB to the YUV color space:

$$\begin{bmatrix} Y \\ U \\ V \end{bmatrix} = \begin{bmatrix} 0.299 & 0.587 & 0.114 \\ -0.168 & -0.331 & 0.500 \\ 0.500 & -0.418 & -0.0813 \end{bmatrix} \begin{bmatrix} R \\ G \\ B \end{bmatrix} + \begin{bmatrix} 0 \\ 128 \\ 12 \end{bmatrix}$$
(2)

After the color space transformations, input images are fed into the respective network to encode the texture information.

In this paper two neural network architectures were used to evaluate color information. A DenseNet 40-12-BC [27] is used, which is 40 layers deep and has a growth factor of 12. The BC refers to compression layers at the end of each dense block.

Additionally,

the MobileNetv2 (here refer to as MobileNet) was used, which is significantly deeper than the DenseNet

Model	DenseNet	MobileNetv2		
Depth	40	88		
Feature length	132 float	1280 float		
Input size	64 x 64	224 x 224		
Parameters	0.225M	2.25M		
Size	3 MB	14.5 MB		

TABLE I: Properties of the used CNNs.

and has almost 10 times the parameters as the DenseNet (Table I). Each color space was trained on both networks




Fig. 4: An example of object reference frame construction and bounding box estimation for a juice box. The red, green, and blue lines show the **X**, **Y**, and **Z** axes, respectively.

using Washington RGB-D dataset [28] (refer to Section IV-A for more details).

To classify the learned representations, a MLP consisting of two linear layers with output size 1024 and 256 respectively were used. Both layers use rectified linear units (ReLU) and a dropout layer with rate 0.2. Finally, predictions are made by a linear layer with softmax activation. Statistic Gradient Descent (SGD) [29] is used for optimization with a momentum of 0.9 and nesterov momentum. The initial learning rate is set to $lr_0 = 0.05$ and an exponential learning rate decay $lr = lr_0 * e^{-kt}$ with k = -0.02, where t is the number of iterations. No warm-up nor restarts were used. This configuration was used for all offline evaluations. Training was carried out for 150 epochs with a batch size of 128. In addition, a global weight decay of 10^{-6} was used.

IV. RESULTS

To evaluate the proposed approach, a total of three experiments were performed: the offline-evaluation, onlineevaluation, and a real-time robot demonstration. All tests were performed with a PC running Ubuntu 18.04 with a 3.20 GHz Intel Xeon(R) i7 CPU, and a Quadro P5000 NVIDIA. In the case of offline and online evaluations, experiments were carried out using the Washington RGB-D dataset [28]. This dataset contains 300 common household items, which are organized into 51 classes. From the available 250000 views, 50000 orthographic projections were generated and divided into a train, validation, and test set with a 70/15/15 split. During the offline evaluation, Average Class Accuracy (ACA) over 10 trials is reported.

A. Offline Evaluation

1) Color space evaluation: Firstly, the individual color spaces were evaluated. From the results reported in Table II, it can be observed that on average the MobileNet performed about 2% better than the DenseNet. However, in the HSV and the YCbCr color spaces, the DenseNet showed better results than the MobileNet. The best average class accuracy (ACA) was 98.56%, which was obtained by MobileNet architecture and RGB color space configuration. In the case of DenseNet, the best ACA, obtained with the YCbCr color space, was 97.44%.

Notably, some color spaces perform significantly worse in this classification task (i.e., Grayscale, YIQ, and HED). It is evident that not all color spaces may be beneficial to improve object recognition accuracy. As the

network architecture

TABLE II:	Object recognition accuracy	y
for all color	spaces.	

Colorspace	DenseNet	MobileNet	
RGB	96.56%	98.56%	
HED	93.59%	96.86%	
HSV	97.32%	96.40%	
LAB	96.37%	96.87%	
YCbCr	97.44%	97.19%	
YIQ	92.33%	92.51%	
YUV	95.24%	97.43%	
Grayscale	91.55%	95.80%	

both perform well, though on different color spaces, the

combination of color spaces was optimized on both color spaces.

2) Color space optimization: Colorspace optimization was carried out performing an exhaustive search of all combinations of color spaces. It was found that the best combination of color spaces for the MobileNet as well as the DenseNet was a combination of the RGB, HSV, YCbCr, and YUV color space at 98.84% and 98.16%, respectively. As computational performance is a key metric of evaluation and additional color spaces obviously impact increase the computation steps, Table III summarizes the best combinations of one to four colorspaces for both network architectures. Neither benefits from more than four colorspaces.

Once the best color space combination is obtained, the final and complete system architecture can be constructed. In particular, an object representation is finally constructed by concatenating the two individual shape and color feature vectors of the object. It should be noted that maximum or average pooling cannot be applied here. The underlying reason is that to encode the geometrical properties of the object, all orthographic projections are used while for representing the texture of the object, only the orthographic view of the object with the maximum entropy is used.

3) Evaluation of the final network architecture: The Washington RGB-D dataset is known to be color biased [2] and because of that in the previous round of experiments, all evaluations consistently yielded higher average class accuracies (ACA) than the best accuracy (i.e., 86.85%)reported for the OrthographicNet [1] which only evaluates shape information. To investigate the optimal balance of color and shape information, a color weight vector w is introduced and applied to the color feature vector. Similarly, a (1-w) weight vector is applied to the shape feature vector:

$$\mathbf{f}(x, y, z, h) = (1 - w) * \mathbf{f}_s(x, y, z) + w * \mathbf{f}_c(h)$$
(3)

where \mathbf{f}_s and \mathbf{f}_c stand for shape and color feature vectors, respectively. The combined feature vector $\mathbf{f}(x, y, z, h)$ is obtained by weighting the shape and the color feature vectors, and x, y, z are the views of the respective orthographic projections, and h is the color image of the view with the maximum entropy.

In this round of experiments, to reduce the overhead of the color space transformation, only for this part of the evaluation, all images were transformed beforehand. The training was carried out on the Washington-D dataset following the

TABLE III: Colorspace optimization for DenseNet and MobileNet.

Model	Colorspace combination	ACA (%)
DenseNet	YCbCr	97.44%
	YCbCr, HSV	97.48
	YCbCr, HSV, RGB	97.67
	YCbCr, HSV, RGB, YUV	98.12
MobileNet	RGB	98.56
	RGB, YCbCr	98.69
	RGB, YCbCr, YUV	98.79
	RGB, HSV, YCbCr, YUV	98.89

protocol laid down in Section 4. The ACA over 10 trials is summarized in Table IV. Based on the results reported in IV, it can be concluded that the model with DenseNet (w = 0.6) achieved the highest ACA (99.14%) and the MobileNet with w to 0.8 obtained the second-best result. It should be noted

that the MobileNet has $\approx 9.75M$ parameters while the DenseNet has only $\approx 0.75M$ parameters. By comparing all results, it is visible that the combination of color and shape outperformed

TABLE IV: Average class accuracy for the combined network of color and shape information.

weight	DenseNet (%)	MobileNet (%)
0	90.56	90.56
0.2	97.44	97.51
0.4	98.10	98.48
0.6	99.14	99.00
0.8	99.00	99.07
1.0	98.12	98.89

both shape-only (w = 0.0) and color-only (w = 1.0) settings. While the classifier is theoretically able to learn the optimal weight between color and shape feature vectors during training, minor improvements can be observed from the weight initialization. The obtained w is used to test the open-ended capabilities of the network architecture.

B. Online Evaluation

The scalability in the open-ended scenario was evaluated using a recently introduced test-then-train protocol [2]. We developed a simulated user to interact with the robot using three different actions, including teach, ask, and correct. The simulated teacher should be connected to a large object dataset, therefore, the Washington RGB-D dataset [28] is used in this round of evaluation. The main idea is to let the robot learns a new object category with the help of a simulated teacher (human-in-the-learning-loop). Towards this goal, we replaced the classification part of the network with an instance-based learning approach [7]. More specifically, an instance-based learning and recognition (IBL) approach considers category learning as a process of learning about the instances of a category, i.e., a category is represented by a set of known instances, $C \leftarrow \{\mathbf{f}_1, \mathbf{f}_2, \dots, \mathbf{f}_n\}$, where \mathbf{f}_i is the representation of an object, as discussed in section IV-A.3. It should be noted that IBL is a baseline approach to evaluate object representations. An advantage of the IBL approaches over other machine learning methods is the ability to rapidly adapt an object category model to an unseen instance by storing the new instance or by throwing away an old instance.

The teacher first teaches two new object categories to the robot using the *teach* action. In the case of "*teach*", the learning agent stores the object views in its perceptual memory. In the case of **ask**-action, the teacher selects a previously unseen view of a known category and asks the robot to predict the category label of the object. If misclassification happens, the simulated teacher uses the **correct**-action to correct the system and sends the true category model using the misclassified object. The simulated teacher sequentially picks unseen objects from the known categories and asks the robot to recognize them. The teacher progressively estimates

the recognition accuracy of the agent using a sliding window and a new category is introduced, when all known categories tested at least once and the recognition accuracy exceeds the protocol threshold ($\tau = 0.67$, meaning accuracy is at least twice the error rate). Should the system fail to reach this threshold after 100 iterations, the experiment is aborted by the simulated user, as it can be concluded that the robot no longer has the capability to learn additional categories. Following this protocol, it is possible to simulate an environment in which the robot is simultaneously learning and recognizing.

The performance was evaluated five metrics: QCI denotes the number of question-correct iterations, that was necessary to learn the categories. This acts as a measure of how fast the robot learned. NLC is the average number of all categories learned by the robot. AIC is the average number of instances per category. Finally, the global class accuracy (GCA) and the Average Protocol Accuracy (APA) indicate how well the robot performs. It is worth mentioning that the ability to provide 'real-time' 3D object recognition can not be abandoned due to its importance in applications in service robots, and collaborative robots. Therefore, memory usage (NLC) and computation time (#QCI) have to be used as performance metrics during the evaluation of any robot perception system as well.

The obtained results for these experiments in relation to other recent approaches in open-ended object recognition such as BoW, RACE, Open-Ended LDA, and GOOD are reported in Table V. It can be observed that our approach with MobileNet not only learns it the fastest with 1329.10 question-correction iterations but the average instances per category decreased by 1 compared to the shape-only OrthopgraphicNet. Additionally, the network architecture shows a 3-4% performance increase in the GCA and APA evaluation metrics. The excellent scalability of the OrthographicNet can still be observed as all 10 experiments for both new network architectures have consistently learned all 51 categories.

However, the significant performance improvement from a purely shape-based descriptor to shape- and color-based descriptor as seen in the offline evaluation (> 10%) could not be achieved in the online evaluation. The DenseNetbased architecture performed slightly worse than the original OrthographicNet. The DenseNet model learned all existing categories slower than OrthographciNet, in contrast to the architecture using MobileNetv2. This pattern repeated for

TABLE V: Summary of the online evaluation using RGB-D dataset, averaged over 10 trials.

Method	QCI	NLC	AIC	GCA	APA
RACE [30]	382.10	19.90	8.88	0.67	0.78
BoW [31]	411.80	21.80	8.20	0.71	0.82
Local-LDA [32]	262.60	14.40	9.14	0.66	0.80
GOOD [18]	1659.20	39.20	17.28	0.66	0.74
OrthographicNet(*)	1342.60	51.00	8.97	0.77	0.80
Our + DenseNet (*)	1409.10	51.00	10.28	0.75	0.77
Our + MobileNe(*)	1329.10	51.00	7.97	0.81	0.83

(*) indicates that the stopping condition was "lack of data".

GCA and APA metrics. A possible cause for the slightly lower performance of the DenseNet is the comparatively shallow depth of the network and the small feature vector generated by the DenseNet.

C. Real-time robot demonstrations

To show the real-time performance of the proposed approach, we performed a real-robot experiment in the *serve_a_beer* scenario. The setup (Fig. 6) consists of a table with five different objects, namely a *BeerCan*, *CocktailCan*, *Mug*, *Oreo*, and *Vase*. A Kinect sensor is used as the perception device and a UR5e robot arm is employed as the active device. In this experiment, the proposed approach is integrated into the RACE cognitive robotic systems [30] as a learning and



Fig. 8: Two very similar objects used in this experiment.

recognition module. Note that, we used three similar objects (i.e., Oreo, Mug, and Vase objects) and two very similar objects (the two types of cans as shown in Fig. 8) to assess the performance of the proposed approach in terms of openended learning and recognition of basic and fine-grained objects using very few examples. Fig. 7 shows snapshots of the demonstration.

In this experiment, the robot should detect and recognize all table-top objects, as indicated by the green bounding boxes and red texts on top of the objects. Initially, the robot does not have any information about the objects, therefore, all objects are recognized as unknown category. A human user is involved in the learning loop, The user can interact with the robot using a provided graphical menu to teach the robot new object categories and also provide corrective feedback whenever it is necessary (e.g., misclassifications happen). This way the robot is able to obtain the new data-points from the users in an interactive way. The user starts providing the robot with the respective category labels. As more categories are introduced, the robot learns and recognizes each of them as different categories and not as other instances of previously introduced categories. This demonstration showed that our approach is able to learn about object categories in an interactive and open-ended fashion. Furthermore, it shows the descriptive power of the proposed approach by learning and recognizing very similar objects using very few examples on-site. When the command to "serve a beer" is given by the user, the robot retrieves



Fig. 6: Our experimental setup for the real-robot experiment consists of a table, a Kinect sensor, and a UR5e robotic-arm.

the pose of the *BeerCan* object, goes into the pre-grasp pose of the object, and finally grasps and picks it up. the robot then moves the grasped *BeerCan* over the *Mug*, and serve the drink. With this real-time robot demonstration, it has been shown that the robot is able to recognize objects from different orientations, learn new categories in an openended fashion, and perform object recognition in real-time (\approx 30Hz). A video of this demonstration is available at: https://youtu.be/dB5s5x6m6WY.

V. CONCLUSIONS

In this work, we proposed a deep learning-based approach for 3D object recognition, which enables robots to learn about new object categories in an interactive and open-ended fashion. We encoded both shape and texture information to produce a global scale- and pose-invariant object descriptor. We showed that the obtained representation is descriptive enough to represent both basic and fine-grained object categories. In particular, we rendered rotation and scale-invariant (depth) orthographic projections of an object to encode the shape feature, and from the view that has maximum entropy, we rendered a color image to represent the texture of the object. Afterward, shape and texture projections were fed separately to two networks: one to encode the shape (i.e., we mainly used MobileNet), and the other one was used for encoding the texture information (i.e., we evaluated both MobileNet and DenseNet for this purpose). Afterward, the obtained feature vectors from the shape encoding stream and color encoding stream were combined in a weighted feature vector. The obtained object description was finally used for classification purposes. The proposed approach was analyzed in an offline setting and online experiment, where a simulated human teacher was involved in the learning loop. Experimental results showed that the proposed network architecture outperformed the selected state-of-the-art approaches in terms of object classification accuracy and scalability. Furthermore, we perform a real robot experiment in the context of *serve_a_beer* scenario to show the real-time performance of the proposed approach. In the case of offline evaluation, DenseNet proved superior over the MobileNet both in terms of descriptiveness and computational time. Interestingly, throughout online evaluation, DenseNet showed slightly lower descriptiveness than MobileNet. For future work, we plan to investigate how the rendered orthographic projections can be used for object grasping purposes, and then, develop a deep learning architecture to do simultaneous object recognition and grasping.

REFERENCES

- Hamidreza Kasaei. OrthographicNet: A deep learning approach for 3D object recognition in open-ended domains. In *IEEE/ASME Transactions on Mechatronics*, 2020.
- [2] Hamidreza Kasaei, Maryam Ghorbani, Jits Schilperoort, and Wessel Rest. Investigating the importance of shape features, color constancy, color spaces and similarity measures in open-ended 3D object recognition. In *Intelligent Service Robotics 14*, 2021.
- [3] Shreyank Gowda and Chun Yuan. In ColorNet: Investigating the Importance of Color Spaces for Image Classification, pages 581–596. Lecture Notes in Computer Science, vol 11364. Springer, 2019.

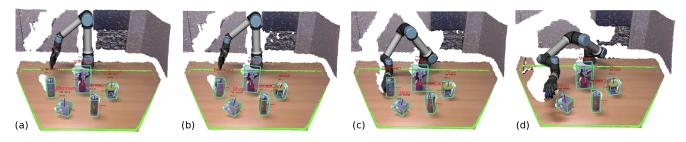


Fig. 7: Performance of the robot during the *serve_a_beer* scenario: (a) the table and all table-top objects are detected as indicated by the green bounding boxes. Initially, the system recognized all object as "unknown"; (b) a human user teaches all objects to the robot, then, the robot conceptualizes all categories and recognizes all objects correctly; (c) afterwards, the user instructs the robot to perform "*serve a beer*" task. The beer object is detected and grasped by the robot. (d) The robot moves the beer object over the mug object and serve the drink.

- [4] Ahmed Ali Mohammed Al-Saffar, Hai Tao, and Mohammed Ahmed Talab. Review of deep convolution neural network in image classification. In 2017 International Conference on Radar, Antenna, Microwave, Electronics, and Telecommunications (ICRAMET), pages 26–31. IEEE, 2017.
- [5] Zhipeng Zhang and Houwen Peng. Deeper and wider siamese networks for real-time visual tracking. In *Proceedings of the IEEE Conference on Computer Vision and Pattern Recognition*, pages 4591– 4600, 2019.
- [6] Yu Cheng, Duo Wang, Pan Zhou, and Tao Zhang. A survey of model compression and acceleration for deep neural networks. In *Artificial Intelligence Review* 53, 5113–5155, 2020.
- [7] S Hamidreza Kasaei, Miguel Oliveira, Gi Hyun Lim, Luís Seabra Lopes, and Ana Maria Tomé. Interactive open-ended learning for 3D object recognition: An approach and experiments. In *Journal of Intelligent and Robotic Systems*, 80(3-4):537–553, 2015.
- [8] Miguel Oliveira, Luís Seabra Lopes, Gi Hyun Lim, S Hamidreza Kasaei, Angel D Sappa, and Ana Maria Tomé. Concurrent learning of visual codebooks and object categories in open-ended domains. In 2015 IEEE/RSJ International Conference on Intelligent Robots and Systems (IROS), pages 2488–2495. IEEE, 2015.
- [9] Jia Deng, Wei Dong, Richard Socher, Li-Jia Li, Kai Li, and Fei Fei Li. Imagenet: a large-scale hierarchical image database. In *IEEE Conference on Computer Vision and Pattern Recognition*, Miami, FL, pp. 248-255, 2009.
- [10] Asako Kanezaki, Yasuyuki Matsushita, and Yoshifumi Nishida. Rotationnet: Joint object categorization and pose estimation using multiviews from unsupervised viewpoints. In *Proceedings of the IEEE Conference on Computer Vision and Pattern Recognition*, pages 5010– 5019, 2018.
- [11] Su, H., Maji, S., Kalogerakis, E., and Learned-Miller, E. Multiview convolutional neural networks for 3D shape recognition. In *Proceedings of the IEEE international conference on computer vision*, pp. 945-953. 2015.
- [12] Qi, C. R., Su, H., Nießner, M., Dai, A., Yan, M., and Guibas, L. J. Volumetric and multi-view cnns for object classification on 3D data. In *Proceedings of the IEEE conference on computer vision and pattern recognition*. 2016.
- [13] Wu, J., Zhang, C., Xue, T., Freeman, B., and Tenenbaum, J. Learning a probabilistic latent space of object shapes via 3D generativeadversarial modeling. *Advances in neural information processing* systems, 29, 82-90. 2016.
- [14] Qi, C. R., Su, H., Mo, K., and Guibas, L. J. Pointnet: Deep learning on point sets for 3D classification and segmentation. In *Proceedings* of the IEEE conference on computer vision and pattern recognition. 2017.
- [15] Qi, C. R., Yi, L., Su, H., and Guibas, L. J. Pointnet++: Deep hierarchical feature learning on point sets in a metric space. In Advances in neural information processing systems, 5099-5108. 2017.
- [16] H. Ayoobi, H. Kasaei, M. Cao, Rineke Verbrugge, and B. Verheij. Local-HDP : Interactive open-ended 3D object categorization. In *ECCV 2020*, 2020.
- [17] Ismail Khalid Kazmi, Lihua You, and Jian Jun Zhang. A survey of 2D and 3D shape descriptors. In 2013 10th International Conference Computer Graphics, Imaging and Visualization, pages 1–10. IEEE, 2013.

- [18] Hamidreza Kasaei, Ana Tomé, Luís Seabra Lopes, and Miguel Oliveira. Good: A global orthographic object descriptor for 3D object recognition and manipulation. In *Pattern Recognition Letters*, 83, 07 2016.
- [19] Alex Krizhevsky, Ilya Sutskever, and Geoffrey E Hinton. Imagenet classification with deep convolutional neural networks. In Advances in neural information processing systems, pages 1097–1105, 2012.
- [20] J. Krause, M. Stark, J. Deng and L. Fei-Fei. 3D Object Representations for Fine-Grained Categorization. In *IEEE International Conference on Computer Vision Workshops, Sydney, NSW*, pp. 554-561. 2013.
- [21] Christian H Poth and Werner X Schneider. Breaking object correspondence across saccades impairs object recognition: The role of color and luminance. In *Journal of Vision*, 16(11):1–1, 2016.
- [22] Robert Geirhos, Patricia Rubisch, Claudio Michaelis, Matthias Bethge, Felix A Wichmann, and Wieland Brendel. Imagenet-trained cnns are biased towards texture; increasing shape bias improves accuracy and robustness. In *arXiv preprint arXiv:1811.12231*, 2018.
- [23] Inês Bramão, Alexandra Reis, Karl Magnus Petersson, and Luís Faísca. The role of color information on object recognition: A review and meta-analysis. In *Acta psychologica*, 138:244–53, 07 2011.
- [24] Chi-Yi Tsai and Shu-Hsiang Tsai. Simultaneous 3D object recognition and pose estimation based on RGB-D images. In *IEEE Access*, 6:28859–28869, 2018.
- [25] Umar Asif, Mohammed Bennamoun, and Ferdous A Sohel. RGB-D object recognition and grasp detection using hierarchical cascaded forests. In *IEEE Transactions on Robotics*, 33(3):547–564, 2017.
- [26] Mark Sandler, Andrew Howard, Menglong Zhu, Andrey Zhmoginov, and Liang-Chieh Chen. Mobilenetv2: Inverted residuals and linear bottlenecks. In *Proceedings of the IEEE conference on computer vision* and pattern recognition, pages 4510–4520, 2018.
- [27] Gao Huang, Zhuang Liu, Laurens Van Der Maaten, and Kilian Q Weinberger. Densely connected convolutional networks. In *Proceedings* of the IEEE conference on computer vision and pattern recognition, pages 4700–4708, 2017.
- [28] Kevin Lai, Liefeng Bo, Xiaofeng Ren, and Dieter Fox. A large-scale hierarchical multi-view RGB-D object dataset. In *IEEE International Conference on Robotics and Automation*, Shanghai, pp. 1817-1824, 2011.
- [29] Bottou, L. Large-scale machine learning with stochastic gradient descent. In *Proceedings of COMPSTAT'2010*, pp. 177-186. 2010.
- [30] Miguel Oliveira, Luís Seabra Lopes, Gi Hyun Lim, S Hamidreza Kasaei, Ana Maria Tomé, and Aneesh Chauhan. 3d object perception and perceptual learning in the race project. In *Robotics and Autonomous Systems*, 75:614–626, 2016.
- [31] Kasaei Hamidreza, Oliveira Miguel, Gi Hyun Lim, Luís Seabra Lopes, Ana Maria Tomé. Towards lifelong assistive robotics: A tight coupling between object perception and manipulation In *Neurocomputing*, vol. 291, pp. 151–166, 2018.
- [32] S. H. Kasaei, L. S. Lopes and A. M. Tomé. Local-LDA: Open-Ended Learning of Latent Topics for 3D Object Recognition. In *IEEE Transactions on Pattern Analysis and Machine Intelligence*, vol. 42, no. 10, pp. 2567-2580, 2020.
- [33] Liu, Shichen and Li, Tianye and Chen, Weikai and Li, Hao Soft rasterizer: A differentiable renderer for image-based 3D reasoning In *Proceedings of the IEEE International Conference on Computer Vision*, pages 7708-7717, 2019.