Image Retrieval for Structure-from-Motion via Graph Convolutional Network

Shen Yan, Yang Pen, Shiming Lai, Yu Liu, Maojun Zhang

Paper ID

Abstract. Conventional image retrieval techniques for Structure-from-Motion (SfM) suffer from the limit of effectively recognizing repetitive patterns and cannot guarantee to create just enough match pairs with high precision and high recall. In this paper, we present a novel retrieval method based on Graph Convolutional Network (GCN) to generate accurate pairwise matches without costly redundancy. We formulate image retrieval task as a node binary classification problem in graph data: a node is marked as positive if it shares the scene overlaps with the query image. The key idea is that we find that the local context in feature space around a query image contains rich information about the matchable relation between this image and its neighbors. By constructing a subgraph surrounding the query image as input data, we adopt a learnable GCN to exploit whether nodes in the subgraph have overlapping regions with the query photograph. Experiments demonstrate that our method performs remarkably well on the challenging dataset of highly ambiguous and duplicated scenes. Besides, compared with state-of-theart matchable retrieval methods, the proposed approach significantly reduces useless attempted matches without sacrificing the accuracy and completeness of reconstruction.

Keywords: Matchable image retrieval; Graph convolutional network; Structure-from-Motion

1 Introduction

Contemporary Structure-from-Motion (SfM) systems [1,2,3] widely employ image retrieval techniques to relieve the heavy computational burden of image matching process, assuming that image pairs only with high visual similarity are likely to match. The retrieval methods for SfM are commonly implemented within two steps: Step 1, map every image in the dataset to individual vectors via an embedding function; Step 2, for each query image, find its nearest neighbors through a certain similarity metrics between quantized vectors. A variety of approaches have been developed in such two operations. For example, in Step 1, vocabulary tree models [4,5] or CNN-based approaches [6,7] are proposed to describe image features as a whole. In Step 2, KD-Tree [8] or Ball-Tree [9] is often adopted to accelerate the approximate search. However, while the index techniques have shown promising results in effectively filtering unnecessary matches, they have still been underachieving.




Fig. 1: Basic idea of our method. (a) This paper intends to perform image retrieval. (b-c) Directly retrieve image with hyper-parameters (τ or k). (d) Our idea: use GCN to learn surrounding local context for retrieval prediction.

We believe that former retrieval techniques face two major challenges. First, the embedding function in Step 1 is vulnerable to symmetric or repetitive textured patterns in ambiguous scenes. The embedding function, either trained by vocabulary tree or CNN model, cannot make features extracted from ambiguous structure manifest a notable difference. Such visually similar yet distinctive patterns are therefore inappropriately identified as overlapping in Step 2. To make matters worse, these misidentified pairs not only deceive the retrieval algorithms but can also pass the two-view geometry verification and form erroneous pairwise epipolar geometry. The false matches significantly mislead the direction of reconstruction and give rise to incomplete folded structure or total collapse of SfM. As a result, a sufficient subset of matches that does not contain potentially wrong epipolar geometry is superior to redundant matches that may have incorrect matching pairs for 3D reconstruction.

Second, it is extremely difficult to set up exactly sufficient match pairs for SfM. Previous research usually tries to achieve this purpose by empirically adjusting the number of retrieved items k or the similarity threshold score τ in Step 2. The problem is that, on the one hand, smaller hyper-parameter (k or τ) settings will cause the missing of true positive matches, which may lead to a decline in the completeness of SfM or even model disconnections. On the other hand, larger hyper-parameter (k or τ) settings will bring about some false positive matches, which will inevitably result in inefficiency and inaccuracy of SfM. Moreover, as the density of scenic spots varies, it is improper to assume that all views share a consistent amount of index items k.

To mitigate the two challenges mentioned above, we introduce a novel retrieval method based on Graph Convolutional Network (GCN) to generate accurate pairwise matches without costly redundancy. The framework of the proposed method can be summarized as follow.

For a query image, we build a Query Enclosing Subgraph (QES) around it to bring in candidate retrieved items and depict its local context. The motivation behind this work is that the similarity likelihood between a node and its neighbors can be effectively reasoned from its local topological information [10,11,12]. Then, we adopt a Graph Convolutional Network (GCN) to learn to integrate valuable context knowledge and classify nodes in QES with positive or negative output label. All positive samples are regarded as sharing scene overlaps with the query image. Note that we only consider nearest neighbors of the query image as candidate retrieved items in practice, as only a few of matches are needed to be retrieved in SfM.

Since our algorithm grasps context information provided by QES, the measure of similarity which is unable to be computed in image feature space, can be effectively calculated in topological space. The symmetric and repetitive textured patterns can be successfully distinguished as they reveal different properties in the later space. Besides, due to the fact that GCN model directly returns prediction results for candidate index images, it is no longer necessary to try to carefully select hyper-parameters (k or τ). We show that the retrieved items inferred from GCN model basically cover all required match pairs for SfM and do not contain too much redundancy. The main idea of the proposed method is illuminated in Fig 1.

Our main contributions could be summarized as follows:

- 1. We convert the problem of matchable image retrieval to the problem of node binary classification in subgraphs, which helps to overcome scene ambiguous difficulty.
- 2. We propose a learnable GCN to automatically predict the matchable relationship between candidate image pairs, and the generated pairwise matches are proved to be exactly enough for SfM.
- 3. We conduct extensive experiments on various kinds of 3D reconstruction datasets and compare our approach to vocabulary tree and CNN-based models. Our method outperforms state-of-the-art retrieval methods on challenging ambiguous dataset and can offer precisely enough matchable pairs for SfM.

2 Related Work

2.1 Image Retrieval Techniques for Structure-from-Motion

Vocabulary tree [4,5] is the most extensively used technique to rank images in dataset given a query photo, which has been implemented by most publicly available SfM pipelines [1,2,13,3,14] as a preemptive pruning step. A vocabulary tree is learned typically from hierarchically clustering local feature descriptors of all images in dataset. Then, Term Frequency Inverse Document Frequency (TF-IDF) is utilized to efficiently score the similarity of images with inverted files. Research community reaches a higher level of maturity by improving quantization procedure [15,16,17], adopting compact representations [18,19,20,21,22], incorporating geometric cues [23,16,15,24], and applying query expansion [25,26,27]. Although vocabulary tree assists SfM pipelines to eliminate computation cost, substantial memory footprints are still required during both constructing and indexing processes.

Recent developments [28,29,30,31,31] illuminate that Convolutional Neural Networks (CNN) offer an attractive alternative for image encoding with small memory footprint. Object retrieval task has already applied deep CNN descriptors to represent images. However, most CNN-based object retrieval methods build on the assumption that images should share salient semantic regions like landscapes or architecture. In real 3D reconstruction, many photographs merely serve as bridge to connect partial scenes, with discontinuous or even no semantically meaningful regions.

Filip Radenovic et al. [6] and Shen et al. [7] specialize on solving the matchable image retrieval mission of 3D reconstruction. They employ state-of-the-art reconstruction algorithms to rebuild 3D models, which are re-projected on images to generate ground-truth supervised data. These training data ensure that images will be retrieved according to scene overlaps rather than semantic similarity. Filip Radenovic et al. adopt a siamese architecture with contrastive loss [32]. Besides, they introduce learned whitening and R-MAC [30] to improve performance. Shen et al. employ a triplet loss [33,34] architecture, with pre-matching regional code (PRC) to boost accuracy at the expense of reducing efficiency.

In summary, matchable image retrieval task in 3D reconstruction have experienced developments from vocabulary tree to CNN-based methods. The most important part in previous work is to find an embedding function to map images into a compact feature space. However, these methods only consider visual information, leading to the result that ambiguous patterns cannot be convincingly differentiated. Besides, previous research ignores how to acquire exactly enough match pairs for SfM.

2.2 Graph Convolutional Network (GCN)

Recently, there is increasing interest in extending deep learning approaches for graph data [35,36,37,38,39,40,41], such as e-commence, social network and molecular chemistry. Similar to using CNN on Euclidean data, GCN is proposed to deal with irregular graph data. According to the definition of convolution on graph structure, GCN is divided into two main streams, the spectral-based approaches [35,36,37] and the spatial-based approaches [38,39,40,41]. Spectral-based GCN develops a graph convolution based on Graph Fourier Transform theory, while spatial-based GCN directly performs manually-defined convolution based on a nodes spatial relations.

GCN has many applications across different tasks and domains including node classification [42] and link prediction [43]. Actually, link prediction could be regarded as binary classification problem. Traditional methods calculate the linkage likelihood between two given nodes by developing carefully designed heuristics [44,45,46,47]. However, a significant limitation of these heuristics is that they lack universal applicability to different kinds of graphs. Zhang and Chen therefore propose a Weisfeiler-Lehman Neural Machine [10] and a graph neural network [11] to learn general subgraph structure for linkage likelihood computation. Based on their work, Wang et al. further propose a linkage based face clustering algorithm [12], utilizing potential identities to group a set of faces. These methods are closely related to our work, since we solve the image retrieval problem by adopting a GCN to infer the matchable information between a query image and its neighbors.

3 Proposed Approach

3.1 Overview

Assume that we have a collection of N unordered images $\{I_1, \dots, I_q, \dots, I_N\}$ with geometric overlaps, for each query image I_q , we aim to find an index set $S^q = \{I_1^q, I_2^q, \dots, I_k^q\}$, where k is the number of retrieved items. To find the retrieval set, one typical pipeline is to first map images $\{I_1, \dots, I_q, \dots, I_N\}$ into a certain compact feature space via an embedding function $f(\cdot)$. Then nearest neighbors of I_q is searched by a defined similarity measurement $D(f(I_q), f(I_p))$.

$$D(f(I_q), f(I_p)) = \left\| \frac{f(I_q)}{\|f(I_q)\|} - \frac{f(I_p)}{\|f(I_p)\|} \right\|_2.$$
 (1)

However, when images are acquired from a site with highly ambiguous structure, this methodology fails. In what follows we provide an example for illustration. Fig 2(a) shows an extremely symmetric dataset Temple-Of-Heaven, which is composed of 341 rotationally symmetric images. In Fig 2(b-c), we observe that some photos taken in quite different positions look extremely similar. This phenomenon explains why it is unreliable to retrieve images only by visual features. Fortunately, in Fig 2(d), we notice that though two image pairs both staying close in feature space, they have totally different distances in topological space. Intuitively, we consider utilizing the local context surroundings to supply extra information for boosting matchable retrieval performance.

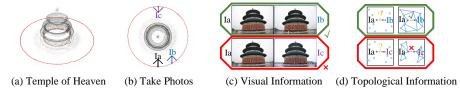


Fig. 2: Example of Temple-of-Heaven dataset.

Suppose that the image collections $\{I_1, \dots, I_q, \dots, I_N\}$ have already been embedded as $\{f(I_1), \dots, f(I_q), \dots, f(I_N)\}$, we treat each feature $f(I_i)$ as node *i*. For query node *q*, the primary action is to exploit some kind of data structure to describe its local context. We look on query node *q* as a center, and build a subgraph around it called Query Enclosing Subgraph (QES). The construction of QES is described in detail in Section 3.2. Given a QES as input data, we then deploy a Graph Convolution Network (GCN) on it for node binary classification and the network directly outputs retrieved items (marked as positive). The mechanism of GCN is presented in Section 3.3.

3.2 Construction of Query Enclosing Subgraph

For query node q, Query Enclosing Subgraph (QES) is represented as $G^q = (V^q, E^q)$, where V^q is the set of nodes, and E^q is the set of undirected edges. Let $v_i^q \in V^q$ denote a node and $e_{ij}^q = (v_i^q, v_j^q) \in E^q$ denote an undirected edge between v_i^q and v_j^q , and n represents the number of nodes. The adjacency matrix \mathbf{A}^q is an $n \times n$ matrix with $A_{ij}^q = 1$ if $e_{ij}^q \in E^q$ and $A_{ij}^q = 0$ if $e_{ij}^q \notin E^q$. G^q has node attributes \mathbf{X}^q , where $\mathbf{X}^q \in \mathbf{R}^{n \times d}$ is a node feature matrix with $\mathbf{x}_{v^q} \in \mathbf{R}^d$ indicating the feature vector of a node v^q . As QES consists of three different data types, namely nodes V^q , edges E^q and features \mathbf{X}^q , we correspondingly construct QES by three stages illustrated in Fig 3.

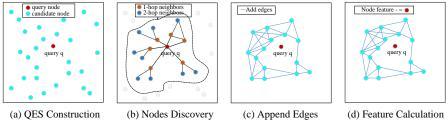


Fig. 3: Construction of Query Enclosing Subgraph (QES) with three stages.

Stage 1: Node discovery We use $\{N_k(i)\}$ to denote the set of k nearest neighbors (kNNs) of a node i, which are searched through Equation 1. For query node q, we first add its 1-hop kNNs nodes $\{N_{k_1}(q)\}$ to the unordered node list V^q . Then, nodes $\{N_{k_2}(p)|p \in N_{k_1}(q)\}$ in 2-hop are iteratively added to the node set V^q . k_1, k_2 denote the number of nearest neighbors in the first and second hop respectively. Although this chain can be continuously extended, we only sample kNNs of q up to 2-hop. This is because 2-hop QES already covers all the information needed to calculate any first and second-order heuristics for link prediction. In addition, note that query node q itself is excluded from V^q .

Stage 2: Append edges among nodes Assuming we have obtained a node set V^q from Stage 1, the next step is appending edges among the nodes. We traverse all nodes $\{p \in V^q\}$, search its uNNs $\{N_u(p)\}$ among all nodes in original entire dataset. If a node $r \in \{N_u(p)\}$ also appears in V^q , we insert an undirected edge e_{pr}^q into the edge set E^q .

Stage 3: Node feature calculation The embedding function $f(\cdot)$ used to extract image global feature is a pre-trained CNN-based [7] model. We assign each node $v^q \in V^q$ with extracted feature vector $\mathbf{x}_{v^q} = f(I_{v^q})$. In order to make $v^q \in V^q$ share information of query node q, we uniformly subtract node features

 $\{\mathbf{x}_{v^q}\}$ by query feature $\mathbf{x}^q = f(I_q)$. The final feature matrix \mathbf{X}^q is described as follows:

$$\mathbf{X}^{q} = [\cdots, \mathbf{x}_{v^{q}} - \mathbf{x}_{q} \cdots]^{T}, \text{ for all } v^{q} \in V^{q}.$$

$$\tag{2}$$

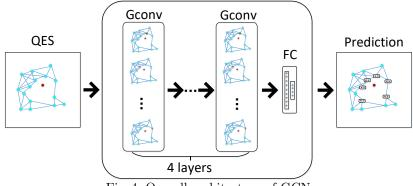


Fig. 4: Overall architecture of GCN.

3.3 Graph Convolutional Network on QES

After accomplishing the construction of QES for query node q, we apply a Graph Convolution Network (GCN) on it to perform retrieving. The GCN determines if a node v^q in QES is positive (should be retrieved to query node q) or negative (should not be retrieved to query node q). Specifically, we introduce the adopted GCN in two aspects: the graph convolutional layer and the overall architecture.


Graph Convolutional Layer The graph convolutional layer basically follows GCN [37] with slight modifications, who takes node feature matrix \mathbf{X}^q together with an adjacency matrix \mathbf{A}^q as input and output a filtered feature matrix \mathbf{Y}^q .

A graph convolutional layer first encapsulates each nodes hidden representation by aggregating feature information from its neighbors. This operation is achieved by left multiplying \mathbf{X}^q by an aggregation matrix \mathbf{G}^q . The aggregation matrix is defined as $\mathbf{G}^q = \mathbf{\Lambda}^{q-\frac{1}{2}} \mathbf{A}^q \mathbf{\Lambda}^{q-\frac{1}{2}}$, where $\mathbf{\Lambda}^q$ is a diagonal matrix with $\mathbf{\Lambda}^q_{ii} = \sum_j \mathbf{A}^q_{ij}$. Then we concatenate feature matrix \mathbf{X}^q with aggregation feature matrix $\mathbf{G}^q \mathbf{X}^q$ along the feature dimension. After feature aggregation, a non-linear transformation is applied to the resulted outputs, the weight matrix parameters \mathbf{W}^q is to be learned. Formally, a graph convolutional layer in our paper has the following formulation,

$$\mathbf{Y}^{q} = \sigma([\mathbf{X}^{q} || \mathbf{G}^{q} \mathbf{X}^{q}] \mathbf{W}^{q}), \tag{3}$$

where operator || represents matrix concatenation and $\sigma(\cdot)$ is a non-linear activation function.

Overall Architecture The proposed GCN model can be regarded as a combination of two components: feature extraction part and the node classification part, as shown in Fig 4. For feature extraction part, the main block is a stack of four graph convolution layers activated by the ReLU function. By stacking four layers, the final hidden representation of each node receives messages from a further neighborhood. After that, we add a couple of fully connected layers in order to wrap up the high-level node representations. For node classification part, we use the cross-entropy loss function after the sigmoid activation for optimization. Because only a few of retrieved items matter in SfM, in train phase, we only backpropagate the gradient for the nodes of the 1-hop neighbors; in test phase, we perform node binary classification on the 1-hop nodes as well.



(a) View graph of CNN-based method (b) View graph of our method

Fig. 5: (a) We observe that there are numerous match errors by directly applying pretrained CNN-based models with k = 25. (b) The proposed GCN method effectively eliminates these mistakes and finds sufficient retrieved images.

To demonstrate the effect of GCN on image retrieval task, we use the view graph of Temple-of-Heaven to give an explanation in Fig 5. In this dataset, the center part of view graph should be empty as front and back views cannot be matched. We can distinctly notice that our method has fewer false matches than pretrained CNN-based model.

4 Experiment

4.1 Datasets Overview

To evaluate the effectiveness of our GCN-based image retrieval algorithm for SfM, we conduct experiments on different kinds of datasets: GL3D [7], HKUST ambiguous dataset [14], public outdoor dataset [3], and 1DSfM dataset [48].

GL3D is a large-scale dataset specially created for 3D reconstruction and geometry-related learning problems. GL3D provides the degree of mesh overlaps (MO_{ij}) and common track (CT_{ij}) between images pairs (I_i, I_j) from accurate mesh re-projection, which serves to our supervised GCN training. HKUST ambiguous dataset is a small-scale dataset containing scenes with symmetric and

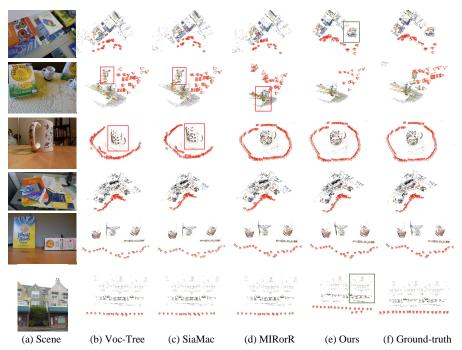
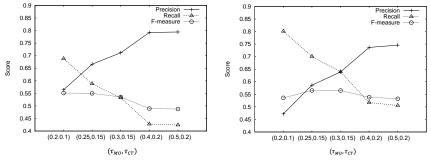
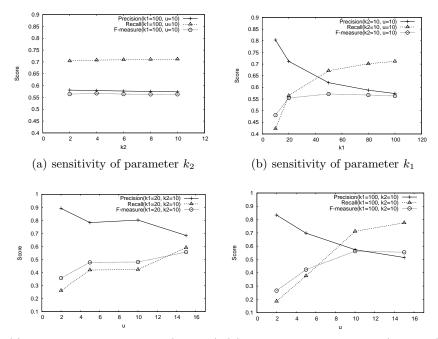


Fig. 6: Experiment results on ambiguous dataset. From top to bottom are Books, Cereal, Cup, Desk, Oats and Street respectively. From left to right: the 1st column - one view of an ambiguous scene, from 2nd to 4th columns - SfM model using matches from Voc-Tree, SiaMAC and MIRorR, the 5th column - SfM model using our retrieved matches, the 6th column - SfM model using manually judged matches. Green box indicates structure only rebuilt by our method, while red box indicates wrong structure reconstructed by comparing methods.



(a) sensitivity of (τ_{MO}, τ_{CT}) by MAC (b) sensitivity of (τ_{MO}, τ_{CT}) by R-MAC Fig. 7: Sensitivity of τ_{MO} , τ_{CT} and feature type.



(c) sensitivity of parameter u $(k_1 = 20)$ (d) sensitivity of parameter u $(k_1 = 100)$ Fig. 8: Sensitivity of parameters k_1 , k_2 and u.

	VOC-Tree [14]	SiaMAC [6]			MIRorR [7]			Ours	
Score	depth=6, branch=8	MAC	R-MAC	MAC + Lw	MAC	R-MAC	PR-MAC	MAC	R-MAC
Precision	0.589	0.591	0.5971	0.6197	0.6309	0.6263	0.6422	0.6661	0.5864
Recall	0.564	0.5626	0.5667	0.5936	0.6015	0.5947	0.6113	0.5882	0.7008
F-measure	0.498	0.4979	0.5027	0.5248	0.5336	0.5288	0.5434	0.55	0.5651

Table 1: Experimental results on the matchable image retrieval task (k=25).

Table 2: Experimental results on the matchable image retrieval task (k=100).

	VOC-Tree [14]	SiaMAC [6]			MIRorR [7]			Ours	
Score	$\overline{ \text{depth}=6, \text{branch}=8}$	MAC	R-MAC	MAC + Lw	MAC	R-MAC	PR-MAC	MAC	R-MAC
Precision	0.2288	0.2712	0.2726	0.2835	0.2753	0.282	0.2921	0.6661	0.5864
Recall	0.7414	0.8489	0.8534	0.8857	0.8687	0.8792	0.9027	0.5882	0.7008
F-measure	0.3166	0.3728	0.3749	0.3903	0.3801	0.3881	0.4013	0.55	0.5651

duplicated structures. Public outdoor dataset includes medium-scale images specially for 3D reconstruction task. 1DSfM dataset consists of thousands of Internet photos downloaded from Flickr. Note that a large number of images in this dataset may be unrelated with 3D reconstruction.

4.2 Evaluation Metrics

For information retrieval system, mean Average Precision (mAP) is a very popular metric to measure the performance. However, mAP is not suitable for assessing image retrieval in SfM. There are two reasons for it: (1) as all retrieved items in the list (no matter ranked high or low) will be equally used for later SfM pipeline, the retrieval ranking is not important; (2) SfM pipeline has to confirm a retrieval number k to form match pairs, the precision and recall calculation less than k are meaningless. Therefore, we adopt precision, recall and F-measure with retrieval number k to measure the experimental performance.

As for SfM evaluation, in matching procedure, we report the number of total attempted matches (TAM), the number of useful matches (UM) which pass geometric verification, and the running time to express the efficiency of our method. In mapping procedure, we record the number of recovered cameras, the number of sparse points, the number of observation points, and the re-projection error to describe the completeness and accuracy of rebuilt models.

4.3 Baselines Introduction

We include three baselines, VOC-Tree [14], MIRorR [7], and SiaMAC [6], which are used for image retrieval task especially in SfM. For a fair comparison, we tune the compared baselines to their best performance as described in their papers.

4.4 Parameters Selection

During QES construction, there are three kinds of hyper-parameters: k_1 and k_2 for discovering nodes; u for appending edges; feature types MAC and R-MAC from pretrained embedding function [7] for calculating node features. Type MAC means that the representation features are extracted from full images, while type R-MAC implies that representation features are generated from summing up regional features of multiple different scales.

During GCN training on QES, MO_{ij} and CT_{ij} determine whether image pairs should be matched. We treat image pairs matched as long as $MO_{ij} \ge \tau_{MO}$ or $CT_{ij} \ge \tau_{CT}$, where τ_{MO} and τ_{CT} are pre-set threshold scores.

In training phase, as only a few of matches matter in SfM, we select $k_1 = 100$. In order to avoid QES being too complicate to affect the efficiency, we set $k_2 = 5$ and u = 10. To explore the impact of various values of τ_{MO} and τ_{CT} and different feature types of MAC and R-MAC, we conduct two groups of experiments and the results are shown in Fig 7. We find that R-MAC always has a better performance than MAC, and GCN model could get the highest F-measure score when setting $\tau_{MO} = 0.25$, $\tau_{CT} = 0.15$. In following experiments, we decide to adopt R-MAC as feature type.

In testing phase, as there is no need to follow the same settings with the training phase, we carry out comprehensive experiments to investigate the impact of different values of k_1 , k_2 and u. The results are reported in Fig 8. First, we keep k_1 and u constant, vary k_2 to show how statistics change. We observe in Fig 8(a) that k_2 has no significant effect on the results. Next, we fix k_2 and u, test the sensitivity of parameter k_1 . As reported in Fig 8(b), larger k_1 brings more candidate links to be predicted, thus yielding higher recall but lower precision. At last, for parameter u, we conduct two groups of experiments. In Fig 8(c) and Fig 8(d), we observe that parameter u has a similar effect with parameter k_1 .

4.5 Experiments for Matchable Image Retrieval

From parameter selection part, we find that settings with $\tau_{MO} = 0.25$, $\tau_{CT} = 0.15$, $k_1 = 100$, $k_2 = 5$, u = 10 have a balanced performance between precision and recall, and can get the highest F-measure score. In this section, we apply this configuration for the matchable image retrieval experiments in GL3D.

The results are shown in Table 1 with k = 25 and Table 2 with k = 100 respectively. Our approach outperforms other comparing methods in terms of F-measure score. Through Table 1 and Table 2 we can clearly realize how difficult it is to select a proper retrieve number k for previous research that can guarantee both completeness and efficiency. Our approach does not need to set this annoying parameter.

4.6 Experiments for SfM

In this section, we conduct plenty of reconstruction experiments to demonstrate the integration of image retrieval techniques with SfM. All reconstructions are

Table 3: Experimental results of image matching on public outdoor dataset.

	VOC-Tree	VOC-Tree [14]		[6]	MIRorR	1 [7]	Ours		
Scene	UM/TAM	Time (min)	UM/TAM	Time (min)	UM/TAM	Time (min)	UM/TAM	Time (min)) Speedup
fc	1939/2339 (0.83)	0.400	Fail	Fail	2090/2624 (0.80)	0.440	1412/1458 (0.97)	0.260	x1.5
stadium	1619/2699 (0.60)	1.367	1513/2658 (0.57)	1.459	1330/2685 (0.50)	1.523	939/1298 (0.72)	0.604	x2.3
garrard-hall	1030/1520 (0.68)	0.829	1018/1520 (0.67)	0.810	1044/1567 (0.67)	0.867	502/546 (0.92)	0.272	x3.0
south-building	1546/2079 (0.74)	1.263	1613/2043 (0.79)	1.322	1650/1996 (0.83)	1.287	900/941 (0.96)	0.569	x2.2
graham-hall	5898/10475 (0.56)	5.902	5965/8845 (0.67)	4.964	5831/8600 (0.68)	4.740	4846/6635 (0.73)	3.935	x1.2
person-hall	3645/5734 (0.64)	3.484	3168/5162 (0.61)	3.185	3165/4986 (0.63)	3.031	2422/3608 (0.67)	2.199	x1.4

implemented in the framework of COLMAP [3], which can be found in the supplementary material.

First, we report SfM results on challenging HKUST ambiguous dataset. As a small number of wrong pairwise matches in this dataset may cause a failure of reconstruction, the accuracy of image retrieval is extremely important. For our GCN model, we decide to apply configurations with $\tau_{MO} = 0.5$, $\tau_{CT} = 0.2$, $k_1 = 100$, $k_2 = 5$, u = 10 in training phase and $k_1 = 10$, $k_2 = 5$, u = 2 in testing phase. For fairness consideration, we select k = 5 for compared retrieval methods to improve their accuracy. Since different retrieval methods lead to great diversities in reconstruction results, we directly show the rebuilding models in Fig 6. We find that our GCN-based retrieval method displays obvious advantages comparing visually-based retrieval approaches.

Second, we conduct experiments on public outdoor dataset. As this dataset is created especially for 3D reconstruction, we adopt a normal configuration with $\tau_{MO} = 0.25$, $\tau_{CT} = 0.15$, $k_1 = 100$, $k_2 = 5$, u = 10 in training phase and $k_1 = 100$, $k_2 = 5$, u = 5 in testing phase. We select k = 25 for comparing methods in consideration of both efficiency and completeness. Table 3 provides statistics of matching process, and Table 4 provides statistics of mapping process. The matching and mapping experiments imply that although our method generates minimal attempted match pairs, almost all of them could pass epipolar geometry verification and contribute to accurate and complete 3D models. This property can help to save massive computation resources especially in large-scale dataset.

At last, we conduct experiments on 1DSfM dataset. Since 1DSfM dataset is downloaded from the Flickr, a large number of images in the dataset have nothing to do with final reconstruction, which is quite different from our training dataset GL3D. To narrow down this gap, we try to retrieve more images to prevent missing necessary images. We set $\tau_{MO} = 0.25$, $\tau_{CT} = 0.15$, $k_1 = 100$, $k_2 = 5$, u = 10 in training phase and $k_1 = 100$, $k_2 = 5$, u = 15 in testing phase. For comparing methods, we set k = 100 due to the same reason. The matching results are reported in Table 5, and the mapping results are reported in Table 6. The experiments show that we achieve comparable results with other retrieval approaches costing less computation.

5 Conclusion

In this paper, we propose a novel image retrieve method for SfM via Graph Convolutional Network (GCN). We emphasize that the local context surround-

Scene	Method	Images	Registered	Sparse Points	Observations	Track Length	Repro. Error
fc	VOC-Tree	150	150	26513	140062	5.2828	0.4839
	SiaMAC		Fail	Fail	Fail	Fail	Fail
	MIRorR		150	26295	136650	5.1968	0.4837
	Ours		150	24738	126795	5.1255	0.4745
stadium	VOC-Tree	157	157	84723	381464	4.5024	1.0471
	SiaMAC		154	81387	366107	4.5	1.0373
	MIRorR		156	77175	345419	4.4758	1.0279
	Ours		155	72632	322246	4.4367	1.0101
garrard-hall	VOC-Tree	100	100	57081	331992	5.8161	1.024
	SiaMAC		100	56920	331489	5.8238	1.025
	MIRorR		100	57047	331838	5.817	1.0248
	Ours		100	55184	319800	5.7952	0.9997
south-buildin	g VOC-Tree	128	128	85599	514822	6.0145	0.5909
	SiaMAC		128	85660	514248	6.0033	0.5905
	MIRorR		128	85626	514552	6.0093	0.5911
	Ours		128	83630	501698	5.999	0.5824
graham-hall	VOC-Tree	562	556	271255	1711980	6.3113	1.0869
	SiaMAC		559	292897	1603609	5.475	1.0268
	MIRorR		560	287487	1623510	5.6473	1.0492
	Ours		555	261222	1560843	5.9751	1.0343
person-hall	VOC-Tree	330	330	200196	1406306	7.0247	1.156
	SiaMAC		238	139566	975117	6.9868	1.0845
	MIRorR		330	198354	1389135	7.0033	1.141
	Ours		330	202641	1362836	6.7254	1.108

Table 4: Experimental results of mapping on public outdoor dataset.

ing query image provides rich information about the matchable likelihood between this image and its neighbors. By constructing Query Enclosing Subgraph (QES) to depict the local context, we adopt GCN to directly predict whether test image pairs share scene overlaps. Extensive experiments indicate that the proposed method can handle challenging scenes with ambiguous structure, and significantly reduces the number of image pairs for matching without degrading the quality of subsequent SfM pipeline.

References

- Agarwal, S., Furukawa, Y., Snavely, N., Simon, I., Curless, B., Seitz, S.M., Szeliski, R.: Building rome in a day. Communications of the ACM 54 (2011) 105–112
- Moulon, P., Monasse, P., Marlet, R.: Global fusion of relative motions for robust, accurate and scalable structure from motion. In: Proceedings of the IEEE International Conference on Computer Vision. (2013) 3248–3255
- Schonberger, J.L., Frahm, J.M.: Structure-from-motion revisited. In: Proceedings of the IEEE Conference on Computer Vision and Pattern Recognition. (2016) 4104–4113
- Sivic, J., Zisserman, A.: Video google: A text retrieval approach to object matching in videos. In: null, IEEE (2003) 1470

Table 5: Experimental results of image matching on 1DSfM dataset.

	1				5	0				
	VOC-Tree [14]		SiaMAC [6]		MIRorR [7]		Ours			
Scene	UM/TAM	Time (min)	UM/TAM	Time (min)	UM/TAM	Time (min)	UM/TAM	Time (min)	Speedup	
Alamo	32532/214257 (0.15)	82.144	54665/209073 (0.26)	75.730	27629/160767 (0.17)	57.890	21740/49604 (0.43)	19.612	x3.0	
Ellis Island	Fail	Fail	46699/183036 (0.26)	62.286	Fail	Fail	23227/52847 (0.44)	20.007	x2.3	
Gendarmenmarkt	31494/100432 (0.31)	40.043	43558/104397 (0.42)	40.736	20018/82438 (0.24)	31.626	19875/32856 (0.60)	13.291	x2.4	
Madrid Metropolis	13477/97553 (0.14)	32.712	23337/92380 (0.25)	28.725	9584/73410 (0.13)	21.389	9632/26543 (0.36)	7.129	x3.0	
Roman Forum	39711/168677 (0.24)	65.761	65516/168650 (0.39)	65.510	30894/129521 (0.24)	49.525	29228/47952 (0.61)	18.317	x2.7	
Tower of London	17181/115211 (0.15)	44.538	28761/110655 (0.26)	41.054	12536/87786 (0.14)	31.879	11452/27272 (0.42)	11.153	x2.9	

Scene	Method	Images	Registered	l Sparse Points	s Observations	Track Length	Repro. Error
Alamo	VOC-Tree	2915	938	166907	2003316	12.0026	0.6496
	SiaMAC		967	172913	2067066	11.9544	0.6606
	MIRorR		925	159171	1894934	11.905	0.6364
	Ours		862	146979	1767485	12.0254	0.6317
Ellis Island	VOC-Tree	2587	Fail	Fail	Fail	Fail	Fail
	SiaMAC		410	106275	738273	6.947	0.8137
	MIRorR		Fail	Fail	Fail	Fail	Fail
	Ours		326	87070	606156	6.9617	0.8109
Gendarmenmarkt	VOC-Tree	1463	1057	208925	1366892	6.5425	0.7185
	SiaMAC		1054	209716	1358449	6.4776	0.7217
	MIRorR		980	168822	1090269	6.4581	0.7205
	Ours		997	181568	1138802	6.272	0.6926
Madrid Metropolis	s VOC-Tree	1344	452	71281	518857	7.279	0.6228
	SiaMAC		503	77667	554452	7.1388	0.6186
	MIRorR		489	66476	464502	6.9875	0.5898
	Ours		420	61111	437402	7.1575	0.6098
Roman Forum	VOC-Tree	2364	1641	332421	2769546	8.3314	0.7308
	SiaMAC		1677	348262	2888378	8.2937	0.7339
	MIRorR		1623	306893	2506663	8.1678	0.7117
	Ours		1575	296194	2405047	8.1198	0.7105
Tower of London	VOC-Tree	1567	742	166622	13883301	8.332	0.6152
	SiaMAC		765	171273	1426670	8.3298	0.62198
	MIRorR		740	151625	1252361	8.2596	0.6014
	Ours		570	135843	1151801	8.4789	0.6078

Table 6: Experimental results of mapping on 1DSfM dataset.

- Nister, D., Stewenius, H.: Scalable recognition with a vocabulary tree. In: 2006 IEEE Computer Society Conference on Computer Vision and Pattern Recognition (CVPR'06). Volume 2., Ieee (2006) 2161–2168
- Radenović, F., Tolias, G., Chum, O.: Cnn image retrieval learns from bow: Unsupervised fine-tuning with hard examples. In: European conference on computer vision, Springer (2016) 3–20
- Shen, T., Luo, Z., Zhou, L., Zhang, R., Zhu, S., Fang, T., Quan, L.: Matchable image retrieval by learning from surface reconstruction. In: Asian Conference on Computer Vision, Springer (2018) 415–431
- Bentley, J.L.: Multidimensional binary search trees used for associative searching. Communications of the ACM 18 (1975) 509–517
- 9. Omohundro, S.M.: Five balltree construction algorithms. International Computer Science Institute Berkeley (1989)
- Zhang, M., Chen, Y.: Weisfeiler-lehman neural machine for link prediction. In: Proceedings of the 23rd ACM SIGKDD International Conference on Knowledge

Discovery and Data Mining. (2017) 575-583

- Zhang, M., Chen, Y.: Link prediction based on graph neural networks. In: Advances in Neural Information Processing Systems. (2018) 5165–5175
- Wang, Z., Zheng, L., Li, Y., Wang, S.: Linkage based face clustering via graph convolution network. In: Proceedings of the IEEE Conference on Computer Vision and Pattern Recognition. (2019) 1117–1125
- Sweeney, C., Sattler, T., Hollerer, T., Turk, M., Pollefeys, M.: Optimizing the viewing graph for structure-from-motion. In: Proceedings of the IEEE International Conference on Computer Vision. (2015) 801–809
- Shen, T., Zhu, S., Fang, T., Zhang, R., Quan, L.: Graph-based consistent matching for structure-from-motion. In: European Conference on Computer Vision, Springer (2016) 139–155
- Philbin, J., Chum, O., Isard, M., Sivic, J., Zisserman, A.: Object retrieval with large vocabularies and fast spatial matching. In: 2007 IEEE conference on computer vision and pattern recognition, IEEE (2007) 1–8
- Jegou, H., Douze, M., Schmid, C.: Hamming embedding and weak geometric consistency for large scale image search. In: European conference on computer vision, Springer (2008) 304–317
- Philbin, J., Chum, O., Isard, M., Sivic, J., Zisserman, A.: Lost in quantization: Improving particular object retrieval in large scale image databases. In: 2008 IEEE conference on computer vision and pattern recognition, IEEE (2008) 1–8
- Perronnin, F., Liu, Y., Sánchez, J., Poirier, H.: Large-scale image retrieval with compressed fisher vectors. In: 2010 IEEE Computer Society Conference on Computer Vision and Pattern Recognition, IEEE (2010) 3384–3391
- Jegou, H., Perronnin, F., Douze, M., Sánchez, J., Perez, P., Schmid, C.: Aggregating local image descriptors into compact codes. IEEE transactions on pattern analysis and machine intelligence 34 (2011) 1704–1716
- Radenović, F., Jégou, H., Chum, O.: Multiple measurements and joint dimensionality reduction for large scale image search with short vectors. In: Proceedings of the 5th ACM on International Conference on Multimedia Retrieval. (2015) 587–590
- Arandjelovic, R., Zisserman, A.: All about vlad. In: Proceedings of the IEEE conference on Computer Vision and Pattern Recognition. (2013) 1578–1585
- Tolias, G., Furon, T., Jégou, H.: Orientation covariant aggregation of local descriptors with embeddings. In: European Conference on Computer Vision, Springer (2014) 382–397
- 23. Chum, O., et al.: Large-scale discovery of spatially related images. IEEE transactions on pattern analysis and machine intelligence **32** (2009) 371–377
- Shen, X., Lin, Z., Brandt, J., Wu, Y.: Spatially-constrained similarity measurefor large-scale object retrieval. IEEE transactions on pattern analysis and machine intelligence 36 (2013) 1229–1241
- Chum, O., Mikulik, A., Perdoch, M., Matas, J.: Total recall ii: Query expansion revisited. In: CVPR 2011, IEEE (2011) 889–896
- Qin, D., Gammeter, S., Bossard, L., Quack, T., Van Gool, L.: Hello neighbor: Accurate object retrieval with k-reciprocal nearest neighbors. In: CVPR 2011, IEEE (2011) 777–784
- 27. Tolias, G., Jégou, H.: Visual query expansion with or without geometry: refining local descriptors by feature aggregation. Pattern recognition **47** (2014) 3466–3476
- Babenko, A., Slesarev, A., Chigorin, A., Lempitsky, V.: Neural codes for image retrieval. In: European conference on computer vision, Springer (2014) 584–599

¹⁶ ACCV-20 submission ID

- Sharif Razavian, A., Sullivan, J., Maki, A., Carlsson, S.: A baseline for visual instance retrieval with deep convolutional networks. In: International Conference on Learning Representations, May 7-9, 2015, San Diego, CA, ICLR (2015)
- Tolias, G., Sicre, R., Jégou, H.: Particular object retrieval with integral maxpooling of cnn activations. arXiv preprint arXiv:1511.05879 (2015)
- Babenko, A., Lempitsky, V.: Aggregating deep convolutional features for image retrieval. arXiv preprint arXiv:1510.07493 (2015)
- Chopra, S., Hadsell, R., LeCun, Y.: Learning a similarity metric discriminatively, with application to face verification. In: 2005 IEEE Computer Society Conference on Computer Vision and Pattern Recognition (CVPR'05). Volume 1., IEEE (2005) 539–546
- 33. Wang, J., Song, Y., Leung, T., Rosenberg, C., Wang, J., Philbin, J., Chen, B., Wu, Y.: Learning fine-grained image similarity with deep ranking. In: Proceedings of the IEEE Conference on Computer Vision and Pattern Recognition. (2014) 1386– 1393
- Schroff, F., Kalenichenko, D., Philbin, J.: Facenet: A unified embedding for face recognition and clustering. In: Proceedings of the IEEE conference on computer vision and pattern recognition. (2015) 815–823
- Bruna, J., Zaremba, W., Szlam, A., LeCun, Y.: Spectral networks and locally connected networks on graphs. arXiv preprint arXiv:1312.6203 (2013)
- Defferrard, M., Bresson, X., Vandergheynst, P.: Convolutional neural networks on graphs with fast localized spectral filtering. In: Advances in neural information processing systems. (2016) 3844–3852
- Kipf, T.N., Welling, M.: Semi-supervised classification with graph convolutional networks. arXiv preprint arXiv:1609.02907 (2016)
- Hechtlinger, Y., Chakravarti, P., Qin, J.: A generalization of convolutional neural networks to graph-structured data. arXiv preprint arXiv:1704.08165 (2017)
- Hamilton, W., Ying, Z., Leskovec, J.: Inductive representation learning on large graphs. In: Advances in neural information processing systems. (2017) 1024–1034
- Veličković, P., Cucurull, G., Casanova, A., Romero, A., Lio, P., Bengio, Y.: Graph attention networks. arXiv preprint arXiv:1710.10903 (2017)
- Yan, S., Xiong, Y., Lin, D.: Spatial temporal graph convolutional networks for skeleton-based action recognition. In: Thirty-second AAAI conference on artificial intelligence. (2018)
- 42. Shchur, O., Mumme, M., Bojchevski, A., Günnemann, S.: Pitfalls of graph neural network evaluation. arXiv preprint arXiv:1811.05868 (2018)
- Liben-Nowell, D., Kleinberg, J.: The link-prediction problem for social networks. Journal of the American society for information science and technology 58 (2007) 1019–1031
- 44. Brin, S., Page, L.: The anatomy of a large-scale hypertextual web search engine. (1998)
- Jeh, G., Widom, J.: Simrank: a measure of structural-context similarity. In: Proceedings of the eighth ACM SIGKDD international conference on Knowledge discovery and data mining. (2002) 538–543
- Zhou, T., Lü, L., Zhang, Y.C.: Predicting missing links via local information. The European Physical Journal B 71 (2009) 623–630
- Katz, L.: A new status index derived from sociometric analysis. Psychometrika 18 (1953) 39–43
- Wilson, K., Snavely, N.: Robust global translations with 1dsfm. In: European Conference on Computer Vision, Springer (2014) 61–75