Hybrid-Attention Guided Network with Multiple Resolution Features for Person Re-Identification

Guoqing Zhang^a, Junchuan Yang^a, Yuhui Zheng^a, Ye Wang^{b,*}, Yi Wu^c, Shengyong Chen^d

^aSchool of Computer and Software, Nanjing University of Information Science and Technology, Nanjing, 210044, China ^bSchool of Marketing and Logistics Management, Nanjing University of Finance and Economics, Nanjing, China ^cWormpex AI Research

^dSchool of Computer Science and Engineering, Tianjin University of Technology

Abstract

Extracting effective and discriminative features is very important for addressing the challenges of person re-identification (re-ID). Prevailing deep convolutional neural networks usually use high-level features for identifying pedestrian. However, some essential spatial information resided in low-level features will be lost when learning the high-level features. Most existing person re-ID methods mainly rely on hand-craft bounding boxes, where person images are precisely aligned. It is unrealistic in practical applications due to the inaccuracy of automatic detection algorithms. To address these problems, we propose a hybrid-attention guided network with multiple resolution features for person re-ID. We first construct a multi-resolution fusion strategy to ensure that multi-resolution features can be spatially aligned during feature fusion and at the same time ensure the discriminability of features after fusion. Then, we introduce the attention mechanism and multi-granularity operation to reduce the impact of irregular bounding boxes by gently expanding the size of feature maps. In addition, a new multi-pool feature extractor is designed to obtain different types of information by using two different pools and the feature representation capability can be further improved. Extensive ex-

Preprint submitted to Journal of IATEX Templates

^{*}Corresponding author

Email address: wangye@nufe.edu.cn (Ye Wang)

periments display the superiority of our approach. Our code is available at https://github.com/libraflower/MutipleFeature-for-PRID.

Keywords: Person re-identification, multiple scale and multiple resolution features, attention mechanism.

1. Introduction

Given a query image of a person, re-identification is to identify the person from different cameras without overlapping fields of view. Due to complicated and variable conditions such as person posture, camera view, and low resolution, person re-ID still encounters great challenges. Currently, existing person re-ID approaches mainly contain two aspects: traditional algorithms and deep learning-based algorithms. Most traditional person re-ID approaches are mainly based on hand-craft features, which cannot adapt well to complex scenarios with a large amount of data. Recently, numerous deep learning based algorithms have been presented and greatly improved the performance of re-ID. Different from traditional methods, deep learning approaches can extract highly discriminative image features and learn more accurate similarity measurements by building multi-layer models with nonlinear characteristics.

Although deep learning based person re-ID algorithms have received increasing explorations [8, 21, 33, 38, 53], it is still very difficult to effectively apply them to real scenes. Prevailing algorithms are usually designed based on the manually annotated datasets, which provide accurate pedestrian detection bounding boxes. However, in practice, the automatically detected bounding boxes are usually blurred and misaligned, which seriously degrade the performances of existing re-ID algorithms (as shown in Figure 1 (a)). Besides, due to some limitations of the deep models, some discriminative features will be lost with the deepening of the network, which brings difficulty to practical applications.

To match the person identity, features extracted from the top (deep) layer of a Convolutional Neural Network (CNN) are generally used for similarity matching. However, one CNN usually contains multiple feature extraction layers,

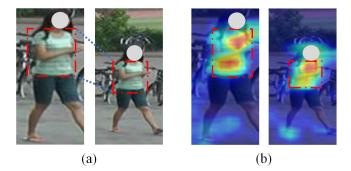


Figure 1: (a) The two images on the left represent two different images of the same person whose bounding boxes do not match perfectly. (b) The two images on the right show the activation map of our method. It can be seen that our method can still find more discriminative local regions (inside the red border) completely.

which are superimposed layer by layer. From the shallow to the deep layer, the visual cues captured by high-level feature maps tend to be more abstract and the semantic levels are higher, i.e., features of the last layer of a network mostly encode semantic information, like object presence [29], may lose some basic information, such as the color of clothes or the shape of human's body. To remedy this problem, we should reason simultaneously across multiple levels of semantic abstraction. That means both deep features and shallow features of a CNN should be considered jointly.

Part-based models have shown superior performance in many computer vision tasks because of their robustness to image occlusion or partial variation challenges, which also affect the development of person re-ID. Part-based Convolutional Baseline (PCB) structure [38] is a simple and effective model, which is one of the most acknowledged part-based approaches, and its performance exceeds most deep learning models. However, the current PCB model has some shortcomings: (1) PCB structure only considers the divided features and completely ignores the role of global features in the whole network; (2) The effectiveness of PCB structure depends on the accuracy of the bounding box and ignores the incomplete image detection and blurred bounding boxes in real scenes. In proposed method, we exploit multi-granularity operation to reduce the dependence of the model on the precise bounding boxes.

Recently, many researchers have introduced attention mechanisms into deep models to strengthen the learned features and suppress some disturbances of the features [17, 51, 57, 58]. The purpose of attention is to make the model pay more attention to the salient regions in the image during training process and ignore the noises that are not related to the recognition. This is consistent with the task of person re-ID. Therefore, attention mechanisms can be used to mine the significant regions of pedestrians to enhance the representation ability of the model.

To address these concerns, we propose a hybrid-attention guided network with multiple resolution features for person re-ID. Firstly, we construct a multiresolution feature fusion strategy, which aims to fuse high- and low-level features for alleviating the influence of information loss caused in the process of learning high-level features. Besides, we utilize hybrid-attention mechanism to suppress the noises and strength the salient regions in the features simultaneously. Secondly, our proposed model adopts a multi-granularity operation so as to gradually expand the size of feature maps and reduce the dependence of model on the precise bounding boxes. Finally, a multi-pool feature extractor is designed to further enhance the discriminant ability of features by fusing two types of pooling information.

Our main contributions are summarized as follows:

- We propose a hybrid-attention guided network with multiple resolution features for person re-ID, which constructs a multi-resolution feature fusion strategy to ensure the spatial alignment of feature maps at different stages during feature fusion. In addition, this strategy can also explore the potential salient regions in the feature maps through the hybrid-attention mechanism and can be suitable for any convolutional neural network.
- We design a new multi-pool feature extractor to further improve the feature representation capability of the model by using two different pooling modes to obtain multiple discriminant information existing in the feature

maps.

• Our model achieves the state-of-the-art performance on four benchmark datasets, including Market-1501, DukeMTMC-reID, CUHK03-NP and MSMT17.

2. Related Work

2.1. Deep Learning for Person Re-ID

Person re-ID is usually regarded as a sub-problem of image retrieval [18]. It refers to the task of finding the target in different periods of videos captured from different cameras in different locations under the condition of a given pedestrian. Traditional person re-ID approaches mainly focus on learning better manual visual features to reduce intra-person divergence and enhance the inter-person discrimination capability [1, 4, 6] or designing appropriate distance metric to accurately measure the similarity of different identities [2, 3, 5, 7, 69]. In recent years, with the extensive progress of deep learning technology, it has been widely adopted to computer vision tasks, such as medical image processing and person re-ID [9, 10, 12, 11, 13, 16]. Ding et al. [41, 52] developed deep learning to the classification of different longitudinal surfaces of infant cerebrum fMRI and multimodal infant brain segmentation problems. Besides, different from traditional re-ID approaches, methods based on deep learning can adaptively learn discriminative features from pedestrian images [11, 17, 44] and contribute a lot to the re-ID task.

Previous person re-ID methods use global features of the whole image to match images [21, 22, 25, 42], which ignore various partial information of a given person. Recently, researchers found that local features show a great prospect for dealing with the misalignment of the pedestrian images. Therefore, extracting various local features from a large-scale dataset to improve re-ID performance is now the new mainstream [14, 16, 17, 24, 10, 11]. The idea of extracting different solutions at multiple stages and using skip connections to combine multiple-stage features has proven to be very useful in the field of target detection [31, 32], image classification, and object recognition. This idea has also

been exploited in person re-ID and promoted re-ID model to obtain very accurate prediction results [39, 40]. However, previous person re-ID methods usually pool the features of different stages into a single vector, which will inevitably lose some feature information of different stages [33]. Therefore to reduce this loss, we keep the size of feature maps from previous stages the same as that of the last stage.

2.2. Local Features for Person Re-ID

Global and local features extracted by CNNs are widely used to perform person matching. The global feature means the network extracts information from the whole image without considering all local information [45, 33]. Due to the complexity of pedestrian images, a single global feature cannot meet the performance requirement, so learning more complex local features has become a research hotspot [16, 17, 24, 28, 29].

Feature map partition is a very common feature extraction algorithm [24, 38, 15, 13]. Most of the current methods adopt integrated global features and many stripe-based features to achieve advanced performance by linear pooling the partitioned feature maps [16, 26, 30, 68]. In [65], a multi-level network was proposed to decompose human features into multiple fine-grained local features, and fine-grained local features of different levels were integrated at the end of the model. Tay et al. [17] used three independent structures to obtain local features, global features, and pose features respectively, and then fused these three kinds of information to obtain the final feature.

2.3. Attention Mechanism for Person Re-ID

Attention mechanism has been widely used in a variety of deep learning domains, such as image processing, natural language processing, speech recognition, and so on. The human visual system tends to pay attention to some information of assist judgment in the image and ignore the irrelevant information. Therefore, in computer vision community, some parts of the input may be more useful to the target task than others. The attention mechanism allows the model to adaptively focus on certain parts of the input related to the target.

Attention mechanism has also been adopted to address the re-ID task [17, 58, 57, 60, 46, 38, 51]. Many models hope to find out more discriminative features (color or texture) in the image through attention mechanism and ignore other features (background) which are irrelevant to the task. Sun et al. [27] simply used the attention mechanism to locate the visible areas in a given image through a positioning method and learned their local features based on these visible areas. Chen et al. [46] proposed the high-order attention module and utilized the complex high-order statistical information in the attention mechanism to capture the subtle differences between pedestrians. Huang et al. [51] introduced 3D attention into the model to enhance the ability of feature discrimination.

3. The Proposed Method

Previous person Re-ID methods usually adopted the highest-level features for representing pedestrians, such as the output of the last convolutional layer of ResNet-50. Although it is very useful in representing object images using high-level features, yet at the same time some low-level features such as texture and color information will be lost. These low-level features are very significant clues for performing person re-ID. More importantly, in the last several layers of CNN, the distinguishing rate of feature maps is lower, which may not accurately represent the patterns on clothes, facial subtle features, differences in posture or other details. This indicates that person re-ID methods benefit from information fusion with multiple layers.

3.1. Multi-resolution Feature Fusion Strategy

A Multi-resolution Feature Fusion strategy (MFF) can fuse different resolution features of multiple stages in any CNN. For a convolutional network, the receptive field of deep feature map is usually larger, while the receptive field of low feature map is usually smaller. Therefore, the feature maps with different

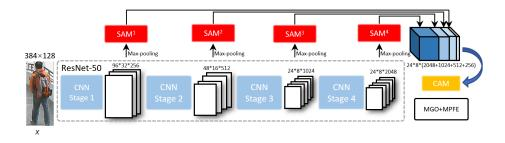


Figure 2: Architecture of our model for person re-ID. Our proposed model consists of ResNet-50, SAM, CAM, MGO and MPFE. We extracted features from different stages of the network (ResNet-50), weighted them through the spatial attention module (SAM), spliced them together by channels, and then weighted the spliced feature maps through the channel attention module (CAM), followed by multi-granularity feature extraction (MGO+MPFE).

resolutions are not aligned in spatial. It is necessary to align these feature maps in spatial before fusion to ensure that the feature representation ability of the model is not affected. Since pooling has the characteristics of translation invariance and max-pooling can preserve the most responsive and strongest part of the information in feature maps, we use max-pooling to ensure that feature maps of different resolutions are spatially aligned before fusion.

As shown in Figure 2, in order to better integrate the high and low-level features of the CNNs, we adopt the hybrid-attention mechanism to enhance the discriminative regions and suppress the noises in these features. More specifically, we use spatial attention module (SAM) to mine the discriminative regions of the spatial-aligned feature maps in spatial dimension before the fusion. The SAM is mainly concerned with "where" is the feature that is helpful for recognition. Since the cascade during the fusion expands the channel dimension of feature maps, we use channel attention module (CAM) to find out "which" channels we need after the fusion.

3.2. Hybrid-Attention Mechanism

Hybrid-Attention Mechanism (HAM) consists of a CAM and a SAM, in which the CAM explores the correlation between channels and the SAM explores the strong semantic features within the spatial dimension.

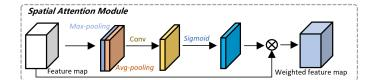


Figure 3: Pipeline of Spatial Attention Module (SAM).

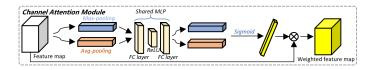


Figure 4: Pipeline of Channel Attention Module (CAM).

Spatial Attention Module (SAM). We exploit the relationship of feature space to generate spatial attention map. The pipeline of SAM is shown in Figure 3. By using two different pooling operations, two two-dimensional context descriptors from the original feature maps can be generated, denoted as F_{max}^{SAM} and F_{avg}^{SAM} . Then we connect these two features and generate the final two-dimensional spatial attention map by using the convolution layer and sigmoid function. Thus, the finally spatial attention can be defined as:

$$M_{SAM}(F) = \sigma(f([AvgPool(F) \leftarrow MaxPool(F)]))$$

= $\sigma(f([F_{max}^{SAM} \leftarrow F_{avg}^{SAM}])),$ (1)

where σ is the sigmoid function, f means the convolution layer and $A \leftarrow B$ means to connect B to the end of A by channel.

Channel Attention Module (CAM). The channel attention map can be generated through the inter-channel relationship of features. As shown in Figure 4, we first get different 1D context descriptors through the operations of max-pooling and avg-pooling, denoted as F_{max}^{CAM} and F_{avg}^{CAM} . And then we obtain the channel attention map through a shared multi-layer perception, which includes two fully connected layers and ReLU activation functions. The final channel attention confidence map can be briefly expressed as:

$$M_{CAM}(F) = \sigma(f_{multi}([AvgPool(F) + MaxPool(F)]))$$

= $\sigma(f_{multi}([F_{avg}^{CAM} + F_{max}^{CAM}])),$ (2)

where σ represents the sigmoid function and f_{multi} represents the shared multilayer perception.

3.3. Multi-Granularity Operation

Multi-Granularity Operation (MGO) module aims to obtain local features at different levels of feature maps to alleviate the influence of inaccurate bounding boxes on the model.

We first obtain feature $F \in R(C * H * W)$ through the fusion and HAM (as shown in Figure 2). Then, we set the partitioning level to K and get local features of different granularity in different levels. At the top level of MGO, only one global feature is included. Similarly, at the bottom layer, the module will obtain k stripe-based local features: $F_{1\sim k} \in R(C * (H/k) * W)$. At the middle layer, the module will reorganize the feature maps according to level pto obtain the relaxed feature maps:

$$M_P = F_{1 \sim P} \in R(C, (((k-1) * H/n + 1) : ((k-1) * H/n + l * H/n)), W), (3)$$

where l = 1, 2..., p and n = 1, 2..., k.

3.4. Multi-Pool Feature Extractor

The local features obtained by the MGO will be sent to the Multi-Pool Feature Extractor (MPFE) to obtain the final feature representation vector. For high-level features, avg-pooling can better aggregate the high-level semantic information of features. However, max-pooling can preserve the most responsive part of the feature maps. Therefore, two different pooling methods are used in this extractor to ensure the integrity of feature information and highlight the discriminative part of features.

As shown in Figure 5, we can get two corresponding context descriptors by adopting the max-pooling and avg-pooling for the obtained local feature

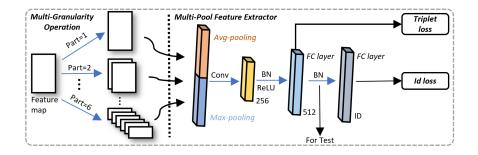


Figure 5: Illustration of multi-granularity operation (MGO) and multi-pool feature extractor (MPFE). The MGO module is responsible for partitioning embeddings to obtain different granularity of local features. The MPFE module is used to extract the final feature.

maps, and then splicing the two descriptors. As the dimension increases after splicing, a 1 * 1 convolutional layer is introduced to reduce the dimension of the spliced descriptor for improving the efficiency of the extractor. After a Batch Normalization (BN) layer and a ReLU activation function, the dimension of descriptor is changed into 512-dimensional through a fully connected (FC) layer, and this feature vector is used to calculate the triplet loss. Then, the final classification feature vector can be obtained through a BN layer and a FC layer, which is used to calculate ID loss. Note that, in the testing phase, we use the output of BN layer as the testing vector.

3.5. Multiple Loss Function

In order to learn discriminant features, two different loss functions, including ID loss [4] and triplet loss [23] are exploited in our network. Therefore, we define the total loss of our network as:

$$L^{all} = \frac{1}{N}L^{id} + \frac{1}{M}L^{tp},$$
(4)

where L^{id} is ID loss, L^{tp} is triplet loss. N represents the number of ID loss calculated, and M represents the number of triplet loss.

4. Experiments

To verify the superiority of our model, four datasets such as Market-1501[34], DukeMTMC-reID[19], CUHK03[35] and MSMT17[67] are used in our experiments.

4.1. Experimental Setting

Implementation details: Following the experiment setting in [38], all images of input are resized to 384 * 128. In our model, we utilize the ResNet-50 network with the pretrained weights on ImageNet as the backbone and remove the last full connection layer. To retain more spatial details, we change strides of last sampling to 1 in last stage, such that the size of the feature map we obtained from the stage 4 of CNN is 2048*24*8.

In all experiments, we set the number of parts as 6 and the margin in the triplet loss is 1.0 in our network. Besides, label smoothing strategy is used in ID loss. We utilize the common data augmentation strategies to improve the performance of our model, including random erasing, horizontal flipping, random cropping and dropblock [59]. The size of mini-batch is 64 for each iteration. We use stochastic gradient descent (SGD) as the optimizer with a momentum of 0.9 and 0.0005 is the weight decay factor. We train our model for 150 epochs and set 0.01 as the initial learning rate, and later the warm-up strategy as described in equal (5) is adopted. We keep the same experiments setting on all datasets. With a NVIDIA Tesla A100 GPU and Pytorch as the platform, training ResNet-50 (IDE) and our model on Market-1501 (12,936 training images) consumes about 100 and 180 minutes, respectively. The increased training time is mainly caused by the cancellation of the last spatial down-sample operation in the stage 4, which enlarges the feature map by $4 \times$.

The learning rate lr(e) in epoch e is computed as:

$$lr(e) = \begin{cases} 3*10^{-4}*\frac{e}{10}, e \le 10\\ 0.01, 10 < e \le 60\\ 0.005, 60 < e \le 90\\ 0.0025, 90 < e \le 120\\ 0.00125, 120 < e \le 150 \end{cases}$$
(5)

Evaluation metrics: To compare our method with existing advanced approaches, we use Cumulative Match Characteristics (CMC) and mean Average Precision (mAP) to measure their performances on all the datasets. Notably, we do not adopt the re-ranking strategy to improve the results in our experiments.

4.2. Datasets

Market-1501: This dataset includes 1,501 different identities of 32,668 images observed from six cameras with overlapping and one camera is low-resolution, five cameras are high-resolution. Following the same setting in PCB [38], 751 IDs with 12,936 images are allocated for training and the rest 750 IDs with 19,732 gallery images and 3,368 query images build the testing set.

DukeMTMC-reID: This dataset consists of 1,404 identities, 2,228 queries, 17,661 gallery images, and 16,522 training images captured from 8 high-resolution cameras. The training set is randomly selected from 702 identities and the rest 702 pedestrians are utilized for testing. In addition, 408 additional dis-related identities are regarded as distractors.

CUHK03-NP: This dataset includes 14,097 images from 1,467 identities observed from 2 different cameras. There are two ways to obtain the annotations: manually labeled and DPM detected bounding boxes. For each camera, each person selects one image as the probe and we choose the rest images to construct the gallery set. The labelled dataset contains 767 identities, 7,368 training, 5,328 gallery and 1,400 query images while the detected set includes 767 identities, 7,365 training, 5,332 gallery and 1,400 query images.



Figure 6: Exemplary images in Market-1501, DukeMTMC-reID, MSMT17 and CUHK03 datasets. Each column represents the images of same person from different cameras.

MSMT17: It is a new person re-ID dataset, which includes 4,101 pedestrians and 126,441 bounding boxes. Different from other datasets, MSMT17 is randomly divided according to the ratio of training and testing 1:3. The training set includes 32,621 images with 1041 identities, while the testing set includes 93,820 images with 3,060 identities.

Table 1 lists four datasets widely adopted in person re-ID task and some images are shown in Figure 6. All datasets contain many practical challenges, such as occlusions, changes in viewpoint and lighting, or misaligned bounding boxes from object detectors.

4.3. Comparison with State-of-the-Art Approaches

We compare our model with some advanced approaches on four datasets in this section.

Market-1501: It is a standard dataset for person re-ID. Bounding boxes of probe images in the dataset are manually drawn, while pedestrian bounding boxes in gallery are detected by using DPM detector. Table 2 lists the results of our model and some advanced algorithms on Market-1501. From this table, we can find that our model obtains rank-1/mAP=95.7%/87.7% without using re-ranking algorithm. Table 2 presents the current main approaches and all of which integrate global and local features in their networks. As can be seen from this table, our method obtains the best performance on rank-1 and competitive

Table 1: All datasets are faced with some practical challenges: disappearing some parts of person due to occlusions, changes in light and viewpoint, or bounding box errors because of the object detectors. For the CUHK03-NP Dataset, L means manually labeled bounding boxes, D means DPM detected.

Dataset	Market	Duke	CUHK03-NP (L/D)	MSMT17
Identities	1501	1812	1467	4101
Bounding boxes	32668	36411	13164	126441
Cameras	6	8	6	15
Label method	DMP/Hand	Hand	$\mathrm{Hand}/\mathrm{DPM}$	Faster RCNN
Train images	12936	16522	7368/7365	32621
Train ids	751	702	767	1041
Test images	19732	17661	5328/5332	93820
Test ids	750	702	700	3060

result on mAP. GCP obtains the highest accuracy on mAP and only 0.3% improvement over our method.

DukeMTMC-reID: It is another standard dataset that contains a sufficient number of images for deep learning. Images in this dataset are of high quality and the pedestrian is complete. However, extra IDs are added to the dataset as a distraction for model training. The comparisons are reported in Table 3. Our model also performs very well on this dataset and achieves rank-1=90.2%, mAP=80.2% accuracy, which outperform state-of-the-art algorithms by a large margin. Our model achieves the best results on mAP and rank-1.

The top-10 ranking results of some queries are displayed in Figure 7. In this figure, the green bounding boxes list the correct match images and the red boxes list the wrong match images. The first three matching results show that our method has a strong robustness: the extracted features can identify the captured pedestrians well, regardless of their poses, views and lights changing. For the third query image, our method can still eliminate the interference of scene lighting changes to obtain accurate results. For the fourth query image, we can see that the current dataset contains a large number of similar images of

		Market-1501		
Method	Backbone	rank-1	mAP	
DaRe (CVPR18) [33]	ResNet50	86.4	69.3	
DaRe+RE (CVPR18) $[33]$	ResNet50	88.5	74.2	
PSE+ECN (CVPR18) [36]	ResNet50	90.4	80.5	
HA-CNN (CVPR18) [26]	ResNet50	91.2	75.7	
DuATM (CVPR18) [37]	Inception-A	91.4	76.6	
PCB+RPP (CVPR18) [38]	ResNet50	93.8	81.6	
MHN-PCB (ICCV19) [46]	ResNet50	95.1	85.0	
MGN (ACMMM18) [43]	ResNet50	95.7	86.9	
HPM (AAAI19) [68]	ResNet50	94.2	82.7	
AANet (CVPR19) $[17]$	$\operatorname{ResNet152}$	93.9	83.4	
DCDS(ICCV19) [47]	ResNet101	94.8	85.8	
OSNet (ICCV19) $[49]$	OSNeT	94.8	84.9	
GCP (AAAI20) [48]	ResNet50	94.8	88.0	
SAN(AAAI20) [50]	ResNet50	95.1	85.8	
3DTANet (TCSVT20) $[51]$	_	95.3	86.9	
HOReID (CVPR20) $[53]$	ResNet50	94.2	84.9	
RGA-CS(CVPR20) [54]	ResNet50	95.3	87.8	
Ours	ResNet50	95.7	87.7	

Table 2: Comparisons (%) on Market-1501 at 2 evaluation metrics: mAP, rank-1




Figure 7: Visualization results on DukeMTMC-reID dataset. The first column is probe images and the right part lists top-10 retrieved gallery images corresponding to the probe image (not from the same camera). The images with green bounding boxes are the true matches, and those with red boxes are false ones.

pedestrians (ranks 1-10). Even with human eyes, it is impossible to distinguish whether these images belong to the same person, but our method can still obtain relatively accurate results (ranks 1-5).

CUHK03-NP: This is a challenging dataset. The challenge comes from the fact that it includes a large number of images with varied perspectives, pedestrian occlusions and low resolution which bring great interference to the training of the model. However, the proposed method still obtains the best results and surpasses all competing algorithms on rank-1. Our model also obtains the second best result on mAP. The comparisons are shown in Table 4. In our experiment, we adopt the new protocol of CUHK03 for training and testing. As can be seen when manually labeled bounding boxes are exploited, our method achieves rank-1=80.3% and mAP=76.2% accuracy. When detected setting are

Matha I	De alabaara	DukeMTMC-ReID		
Method	Backbone	rank-1	mAP	
SPReID (CVPR18) [55]	ResNet152	85.9	73.3	
PCB+RPP (ECCV18) [38]	ResNet50	83.3	69.2	
DuATM (CVPR18) [37]	DenseNet121	81.8	64.6	
PSE+ECN(CVPR18) [36]	ResNet50	84.5	75.7	
AANet (CVPR19) $[17]$	$\operatorname{ResNet152}$	87.7	74.3	
DCDS(ICCV19) [47]	ResNet101	87.6	75.5	
CASN(CVPR19) [57]	ResNet50	87.7	73.7	
HPM (AAAI19) [68]	ResNet50	86.6	74.3	
MHN-PCB $(ICCV19)$ [46]	ResNet50	89.1	77.2	
OSNet (ICCV19) $[49]$	OSNET	88.6	73.5	
MGN(ACMMM18) [43]	ResNet50	88.7	78.4	
ABDNet (ICCV19) $[58]$	ResNet50	89.0	78.6	
GCP(AAAI20) [48]	ResNet50	89.7	78.6	
SAN(AAAI20) [50]	ResNet50	87.9	75.5	
3DTANet (TCSVT20) [51]	_	89.9	78.4	
M3+ ResNet50(CVPR20) [56]	ResNet50	84.7	68.5	
M3+DenseNet121(CVPR20) $[56]$	DenseNet121	84.9	68.0	
HOReID (CVPR20) $[53]$	ResNet50	86.9	75.6	
Ours	ResNet50	90.2	80.2	

Table 3: Comparisons (%) on DukeMTMC-reid dataset at 2 evaluation metrics: mAP, rank -1

used, our method obtains rank-1=75.5% and mAP=72.5% accuracy.

MSMT17: This dataset is a new person re-ID dataset, which contains more pedestrians, more bounding boxes, and more cameras. It has more complex scenarios and backgrounds, such as outdoor and indoor. In addition, this dataset takes a long time to capture, covers multiple time periods, and has complex and obvious light changes. As a better pedestrian detector, Faster-RCNN was adopted to collect the dataset. Therefore, this dataset presents a more realistic

Method	Backbone	CUHK	CUHK03 (L)		CUHK03 (D)	
Method	Dackbone	rank-1	mAP	rank-1	mAP	
DaRe (CVPR18) [33]	DenseNet121	56.4	52.2	54.3	50.1	
Mancs (ECCV18) $[60]$	ResNet50	69.0	63.9	65.5	60.5	
PCB+RPP(ECCV18) [38]	ResNet50	_	_	63.7	57.5	
BFE(ICCV19) [59]	ResNet50	79.4	76.7	76.4	73.5	
MGN (ACMMM18) [43]	ResNet50	68.0	67.4	66.8	66.0	
MHN-PCB(ICCV19) $[46]$	ResNet50	77.2	72.4	71.7	65.4	
HPM (AAAI19) [68]	ResNet50	_	_	63.1	57.5	
OSNet (ICCV19) $[49]$	OSNET	72.3	67.8	—	_	
CASN(CVPR19) [57]	ResNet50	73.7	68.0	71.5	64.4	
M3 + Res(CVPR20) [56]	ResNet50	66.9	60.7	—	_	
M3+Dense(CVPR20) [56]	DenseNet121	61.6	54.4	_	-	
GCP(AAAI20) [48]	ResNet50	77.9	75.6	77.9	69.6	
3DTANet(TCSVT20) [51]	_	80.2	75.2	75.2	68.9	
Ours	ResNet50	80.3	76.2	77.5	72.5	

Table 4: Comparison results (%) on CUHK03 dataset at 2 evaluation metrics: mAP, rank-1. L represents 'labeled' which means that the probe images are labeled by hand-crafted. D represents 'detected' which means that the probe images are labeled by DPM.

Method	Backbone	MSMT17			
method	Dackbone	rank-1	rank-5	mAP	
GoogLeNet (ICCV17) $[61]$	GoogLeNet	47.6	_	23.0	
PDC (ICCV17) [61]	GoogLeNet	58.0	73.6	29.7	
GLAD (ACMMM17) [63]	ResNet50	61.4	76.8	34.0	
IANet (CVPR19) $[62]$	ResNet50	75.5	85.5	46.8	
BFE (ICCV19) [59]	ResNet50	78.8	89.1	51.5	
ABDNet (ICCV19) $[58]$	ResNet50	82.3	90.6	60.8	
OSNet $(ICCV19)$ [49]	OSNET	78.7	_	52.9	
SAN(AAAI20) [50]	ResNet50	79.2	_	55.7	
3DTANet (TCSVT20) [51]	_	76.6	86.8	46.7	
Circle Loss (CVPR20) [64]	ResNet50	76.3	_	50.2	
Ours	ResNet50	79.6	90.2	57.6	

 Table 5: Comparisons (%) on MSMT17 dataset at 3 evaluation metrics: mAP, rank-1 and rank-5.

situation, which is a great challenge for the current models. The comparison results with related methods are listed in Table 5. Our approach obtains the rank-1 of 79.6% and 57.6% on mAP, which is superior to most of related algorithms except ABDNet. Our model obtains the second best results on rank-1 and mAP.

4.4. Ablation Study

To evaluate the usefulness of different components in our model, we perform several ablation experiments about each component in a single query mode on Market-1501 dataset. Note that all the experiments in this section follow the same settings in Section IV. A.

Influences of Each Component (Same domain): Our network is composed of different components, so we add these components (SAM, CAM, MPFE, MGO, and Bag of tricks) into the baseline in turn, and follow the same training settings and bag of tricks consists of random erasing, Label Smoothing, and

Model	Market	t-1501	DukeMTMC-reID		
Model	rank-1	mAP	rank-1	mAP	
Baseline	88.1	71.1	79.2	63.7	
+ Bag of Tricks	92.3	81.9	85.1	69.5	
+ MPFE	93.4	83.4	86.6	73.5	
+ MGO	94.7	86.5	88.6	77.9	
+ SAM	95.3	87.2	89.2	78.1	
+ CAM	95.7	87.7	90.2	80.2	

Table 6: Ablation study on different components is evaluated on Market 1501 and DukeMTMC-reID datasets.

warm-up strategy. The ablation experiment can prove that each component plays a positive role in improving the performance of our model.

The baseline we refer to in Section IV. A is ResNet-50, which can reach 71.1% and 88.1% of mAP and rank-1 on the Market-1501 dataset. The performance of our baseline used can reach the same level compared with the baseline reported by other papers. Then we add Bag of tricks, MGO, MPFE, SAM, and CAM to the baseline respectively during the training process. As shown in Table 6, the interaction of all these components makes our model reach 95.7% on rank-1 and 87.7% on mAP accuracy on Market-1501 dataset, and the individual experiment shows that each component has a positive effect on our model. Our approach has improved the baseline network by 7.6% of rank-1 and 16.6% of mAP. It is noteworthy that in all the components, the use of local features can greatly improve our model's performance, especially the improvement effect of mAP.

Meanwhile, we also introduce different components into the baseline one by one to evaluate how framework components contribute to the baseline. We conducted multiple experiments on the DukeMTMC-reID dataset. As shown in Table 7, any single component can improve the performance of the model. This indicates that these five components are mutually complementary each other. In addition, we keep the experimental settings unchanged and test the performance of MGO and PCB in our model, respectively. As can be seen from

Baseline	Tricks	MGO	MPFE	SAM	CAM	PCB	rank-1	mAP
\checkmark							79.2	63.7
\checkmark	\checkmark						85.1	69.5
\checkmark		\checkmark					84.9	69.5
\checkmark			\checkmark				83.6	71.2
\checkmark				\checkmark			84.3	72.3
\checkmark					\checkmark		85.1	72.8
\checkmark	\checkmark	\checkmark	\checkmark	\checkmark	\checkmark		90.2	80.2
✓	\checkmark		\checkmark	\checkmark	\checkmark	\checkmark	88.7	79.5

Table 7: Ablation study on different components is evaluated on DukeMTMC-reIDDATASET.

Table 7, when using PCB to obtain local features, the model obtains 88.7% of rank-1 and 79.5% of mAP. However, when using MGO to obtain the local visual cues, the model achieves 90.2% of rank-1 and 80.2% of mAP, and the results are improved by 1.5% and 0.7% for rank-1 and mAP, respectively. The experimental results show that the local features obtained by MGO are more robust and the feature representation ability of the model is also enhanced.

Influences of Each Component (Cross-domain): To further verify the usefulness of each of our components, we also perform cross-domain experiments and the results are listed in Table 8. To eliminate the negative effect caused by overfitting, cross-domain experiments are conducted on Market-1501 and DukeMTMC-reID datasets. Duke \rightarrow Market means training our model on DukeMTMC-reID dataset and evaluating it on Market-1501. Similarly, Market \rightarrow Duke means that Market-1501 dataset is used for training and DukeMTMC-reID is used for evaluating. From the results, we can see that even in the cross-domain experiments, each of our components has a positive impact on the performance. Especially, on Duke \rightarrow Market, Bag of tricks and MGO have huge performance improvements from rank-1/mAP=33.43%/12.65% to 41.21%/17.13% (+7.78%/4.48%) and from rank-1/mAP=42.31%/18.90% to 51.15%/24.68% (+8.84%/5.78%).

Model	Duke \rightarrow	Market	$\mathrm{Market} \to \mathrm{Duke}$		
model	rank-1	mAP	rank-1	mAP	
Baseline	33.43	12.65	19.61	9.19	
+ Bag of Tricks	41.21	17.13	30.48	15.95	
+ MPFE	42.31	18.90	34.07	18.22	
+ MGO	51.15	24.68	39.86	23.01	
+ SAM	51.98	25.16	40.79	23.96	
+ CAM	54.33	26.43	42.52	25.37	

Table 8: Ablation study on different components is evaluated on cross-domain datasets. Duke \rightarrow Market means trained on DukeMTMC-reID and evaluated it on Market-1501.

Effectiveness of Attention Module: As shown in Table 9, Baseline $_{BMM}$ refers to add Bag of Tricks, MGO and MPFE modules to the baseline and aims to verify the effect of attention module on the performance of our model. We use S and C to respectively represent spatial attention module (SAM) and channel attention module (CAM) and 'C' represents connection operation. Therefore, S+C+(c) means we first adopt CAM and then use SAM, finally perform connection operation. The character order represents the order in which operations are performed. Similarly, $(\widehat{\mathbf{C}})$ +S+C means the first step is to perform connection operation. $C+(\widehat{C})+S$ means the first step is to perform CAM. It can be seen from Table 9 that $Baseline_{BMM}+S+\textcircled{C}+C$ can get the best results and achieves 95.7% on rank-1 and 87.7% on mAP accuracy. The second part of this table shows the performance of our model after adding channel attention and spatial attention respectively (using the feature map of Stage 4 only). At the same time, we also consider the order of adding two attention modules into our model, which the results are shown in the third and fourth parts of this Table, respectively. We can see that when we first adopt spatial attention model and then perform connection, and finally adopt the channel attention model, our model can get the best results.

Figure 8 displays the activation maps of different person images and we can see that our model can focus on more discriminative regions than the baseline.

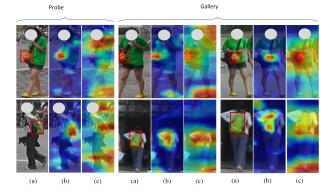


Figure 8: Each triplet contains from left to right, (a) original image, (b) activation map of our model (Stage 4), and (c) activation map of baseline. These images show that our model is better able to focus on where is more discriminative feature.

The first row of Figure 8 shows that our method can focus on the significant regions, regardless of changes of the perspective. In addition, our method can also detect the same significant regions with different perspectives and scales (the images in the second row).

The impact of Multi-resolution Feature Fusion Strategy: To evaluate the validity of the multi-resolution feature fusion, we divide our model into different stages and judge the validity of our model by fusing different stages of features. Table 10 lists the results of our model at different stages, trained with random erasing and evaluated without re-ranking algorithm. By comparing the results of different stages, we can observe that as the stages gradually increase, the performance of our network gradually improves from rank-1/mAP= 84.80/63.67% to 95.65/87.67%. In addition, we also see that if we only consider single stage, with the increased number of stages, a deeper convolutional network can extract more discriminative features. However, note that stage 3 achieves higher performance than stage 4. The possible reason is that in stage 4, the features are too "high level" and too much information will be lost because of the extra pooling layers. As expected, the fusion of all the stages can get the best results, and mAP also gains a lot of improvements. This indicates that the robustness of the features after fusion has been greatly improved. What's more,

Model	rank-1	mAP
$Baseline_{BMM}$	94.7	86.5
$Baseline_{BMM} + S$	94.9	86.6
$Baseline_{BMM} + C$	95.1	86.9
$Baseline_{BMM} + \textcircled{C} + C + S$	94.8	86.7
$Baseline_{BMM} + C + S + \textcircled{C}$	95.3	86.2
$Baseline_{BMM} + C + O + S$	95.3	87.2
$Baseline_{BMM} + \textcircled{C} + \texttt{S} + \texttt{C}$	95.0	86.9
$Baseline_{BMM} + S + C + \textcircled{C}$	95.5	87.2
$Baseline_{BMM} + S + \textcircled{C} + C$	95.7	87.7

Table 9: The performance of Attention Module is evaluated on Market1501 datasets.

Table 10: Results (%) with multi stages on Market-1501 and DukeMTMC-ReID datasets.

Model	Market	-1501	DukeMTMC-reID		
Model	rank-1	mAP	rank-1	mAP	
stage 1	84.80	63.67	74.69	55.67	
stage 2	90.62	76.02	82.50	67.56	
stage 3	93.89	83.43	87.93	75.36	
stage 4	93.72	86.05	88.63	77.47	
stage 1-2 $$	90.80	76.06	82.23	68.00	
stage $1-3$	94.42	85.85	88.33	76.09	
stage 2-4	95.24	86.93	88.78	78.01	
All stage	95.65	87.67	90.17	80.16	

it is also worth noting that even if we only fuse a few stages of features such as stages 1-2, stages 1-3, and stages 2-4, our results still exceed most of related algorithms.

5. Conclusion

In this paper, we have proposed a novel deeply supervised model for addressing the challenging person re-ID problem. By fusing the low- and high-level feature maps from any network, our model can effectively reduce the information loss. Our model can directly learn different granularity of local features from different stages, which are not used in some parts locating operations such as pose information. Hybrid-attention mechanisms are also introduced into our model to obtain more valuable features at spatial and channel levels. Finally, We adopted two loss functions to train the network and learned the discriminative features for improving the matching performance. Experimental results display that our approach is superior to many state-of-the-art approaches.

Acknowledgment

This research is supported in part by the National Natural Science Foundation of China under Grant 61806099, U20B2065; and by the Natural Science Foundation of Jiangsu Province of China under Grant BK20180790; and by the Natural Science Research of Jiangsu Higher Education Institutions of China under Grant 18KJB520033; This research is also supported in part by the Priority Academic Program Development of Jiangsu Higher Education Institutions (PAPD) fund, in part by the Engineering Research Center of Digital Forensics, Ministry of Education.

References

- F. Michela, B. Loris, P. Alessandro, M. Vittorio, C. Marco, Person reidentification by symmetry-driven accumulation of local features, in: IEEE Conference on Computer Vision and Pattern Recognition (CVPR), 2010, pp. 2360-2367.
- [2] H. Li, J. Xu, J. Zhu, D. Tao, Z. Yu, Top distance regularized projection and dictionary learning for person re-identification, Inf. Sci., 502 (2019), 472-491.

- [3] I. Kviatkovsky, A. Adam, E. Rivlin, Color invariants for person reidentification, IEEE Trans. Pattern Anal. Mach. Intell, 35 (7) (2012) 1622-1634.
- [4] S. Liao, Y. Hu, X. Zhu, S. Li, Person re-identification by local maximal occurrence representation and metric learning, in: IEEE Conference on Computer Vision and Pattern Recognition (CVPR), 2015, pp. 2197-2206.
- [5] B. Ma, Y. Su Y, F. Jurie, Local descriptors encoded by fisher vectors for person re-identification, in: European Conference on Computer Vision (ECCV), 2012, pp. 413-422.
- [6] H. Li, J. Pang, D. Tao, Z. Yu, Cross adversarial consistency self-prediction learning for unsupervised domain adaptation person re-identification. Information Sciences, 559(2021), 46-60.
- [7] M. Dikmen, E. Akbas, T. S. Huang, N. Ahuja, Pedestrian recognition with a learned metric, in: Asian Conference on Computer Vision (ACCV), 2010, pp. 501-512
- [8] Z. Zhong, L. Zheng, Z. Zheng, S. Li, Y. Yang, CamStyle: a novel data augmentation method for person re-identification, IEEE Trans. Image Process, 28 (3) (2019) 1176-1190.
- [9] E. Ahmed, M. Jones, T. K. Marks, An improved deep learning architecture for person re-identification, in: IEEE Conference on Computer Vision and Pattern Recognition (CVPR), 2015, pp. 3908-3916.
- [10] W. Deng, L. Zheng, Q. Ye, G. Kang, Y. Yang, J. Jiao, Image-image domain adaptation with preserved self-similarity and domain-dissimilarity for person re-identification, in: IEEE Conference on Computer Vision and Pattern Recognition (CVPR), 2018, pp. 994-1003.
- [11] Y. Huang, J. Xu, Q. Wu, Z. Zheng, Z. Zhang, J. Zhang, Multi-pseudo regularized label for generated data in person re-identification, IEEE Trans. Image Process, 28 (3) (2018) 1391-1403.

- [12] X. Qian, Y. Fu, T. Xiang, W. Wang, J. Qiu, Y. Wu, Y. Jiang, X. Xue, Pose-normalized image generation for person re-identification, in: European Conference on Computer Vision (ECCV), 2018, pp. 650-667.
- [13] K. Wang, S. Dong, N. Liu, J. Yang, T. Li,Q. Hu, PA-Net: learning local features using by pose attention for short-term person re-identification, Inf. Sci., 565 (2021), 196-209
- [14] X. Chen, Y. Duan, R. Houthooft, J. Schulman, I. Sutskever, P. Abbeel, Infogan: Interpretable representation learning by information maximizing generative adversarial nets, in: Neural Information Processing Systems (NeurIPS), 2016, pp. 2172-2180.
- [15] L. Ma, Q. Sun, S. Georgoulis, G. L. Van, B. Schiele, and M. Fritz, Disentangled person image generation, in: IEEE Conference on Computer Vision and Pattern Recognition (CVPR), 2018, pp. 99-108.
- [16] J. Xu, R. Zhao, F. Zhu, H. Wang, W. Ouyang, Attention-aware compositional network for person re-identification, in: IEEE Conference on Computer Vision and Pattern Recognition (CVPR), 2018, pp. 2119-2128.
- [17] C. P. Tay, S. Roy, and K. H. Yap, AANet: Attribute Attention Network for Person Re-Identifications, in: IEEE Conference on Computer Vision and Pattern Recognition (CVPR), 2019, pp. 7134-7143.
- [18] L. Zheng, Y. Yang, A.G. Hauptmann, Person re-identification: Past, present and future, arXiv preprint arXiv:1610.02984, 2016.
- [19] Z. Zheng, L. Zheng, Y. Yang, Unlabeled samples generated by gan improve the person re-identification baseline in vitro, in: IEEE International Conference on Computer Vision (ICCV), 2017, pp. 3754-3762.
- [20] G. Liang, X. Lan, X. Chen, K. Zheng, S. Wang, N. Zhang, Cross-view person identification based on confidence-weighted human pose matching, IEEE Trans. Pattern Anal. Mach. Intell. 28(8) (2019) 3821-3835.

- [21] Z. Zheng, L. Zheng, Y. Yang, Pedestrian alignment network for large-scale person re-identification, IEEE Trans. Circuits Syst. Video Technol. 29 (10) (2018) 3037-3045.
- [22] Y. Sun, L. Zheng, W. Deng, S. Wang, Svdnet for pedestrian retrieval, in: IEEE International Conference on Computer Vision (ICCV), 2017, pp. 3800-3808.
- [23] A. Hermans, L. Beyer, B. Leibe, In defense of the triplet loss for person re-identification, arXiv preprint arXiv:1703.07737, 2017.
- [24] X. Chang, T. M. Hospedales, T. Xiang, Multi-level factorisation net for person re-identification, in: IEEE Conference on Computer Vision and Pattern Recognition (CVPR), 2018, pp. 2109-2118.
- [25] X. Liu, H. Zhao, M. Tian, L. Sheng, J. Shao, S. Yi, J. Yan, X. Wang, Hydraplus-net: Attentive deep features for pedestrian analysis, in: IEEE International Conference on Computer Vision (ICCV), 2017, pp. 350-359.
- [26] W. Li, X. Zhu, S. Gong, Harmonious attention network for person reidentification, in: IEEE Conference on Computer Vision and Pattern Recognition (CVPR), 2018, pp. 2285-2294.
- [27] Y. Sun, Q. Xu, Y. Li, C. Zhang, Y. Li, S. Wang, J. Sun, Perceive where to focus: learning visibility-aware part-level features for partial person reidentification, in: IEEE Conference on Computer Vision and Pattern Recognition (CVPR), 2019, pp. 393-402.
- [28] C. Farabet, C. Couprie, L. Najman, Y. LeCun, Learning hierarchical features for scene labeling, IEEE Trans. Pattern Anal. Mach. Intell. 35 (8) (2012) 1915-1929.
- [29] B. Hariharan, P. Arbeláez, R. Girshick, and J. Malik, Hypercolumns for object segmentation and fine-grained localization, in: IEEE Conference on Computer Vision and Pattern Recognition (CVPR), 2015, pp. 447-456.

- [30] J. Long, E. Shelhamer, T. Darrell, Fully convolutional networks for semantic segmentation, in: IEEE Conference on Computer Vision and Pattern Recognition (CVPR), 2015, pp. 3431-3440.
- [31] F. Chen, N. Wang, J. Tang, D. Liang, A negative transfer approach to person re-identification via domain augmentation, Inf. Sci., 549 (2021), 1-12.
- [32] S. Xie, Z. Tu, Holistically-nested edge detection, in: IEEE International Conference on Computer Vision (ICCV), 2015, pp. 1395-1403.
- [33] Y. Wang, L. Wang, Y. You, X. Zou, V. Chen, S. Li, G. Huang, B. Hariharan, K. Q. Weinberger, Resource aware person re-identification across multiple resolutions, in: IEEE Conference on Computer Vision and Pattern Recognition (CVPR), 2018, pp. 8042-8051.
- [34] L. Zheng, L. Shen, L. Tian, S. Wang, J. Wang, Q. Tian, Scalable person re-identification: A benchmark, in: IEEE International Conference on Computer Vision (ICCV), 2015, pp. 1116-1124.
- [35] W. Li, R. Zhao, T. Xiao, X. Wang, Deepreid: Deep filter pairing neural network for person re-identification, in: IEEE Conference on Computer Vision and Pattern Recognition (CVPR), 2014, 152-159.
- [36] S. M. Saquib A. Schumann, A. Eberle, R. Stiefelhagen, A pose-sensitive embedding for person re-identification with expanded cross neighborhood reranking, in: IEEE Conference on Computer Vision and Pattern Recognition (CVPR), 2018, 420-429.
- [37] J. Si, H. Zhang, C. G. Li, J. Kuen, X. Kong, A. C. Kot, G. Wang, Dual attention matching network for context-aware feature sequence based person re-identification, in: IEEE Conference on Computer Vision and Pattern Recognition (CVPR), 2018, 5363-5372.

- [38] Y. Sun, L. Zheng, Y. Yang, Q. Tian, S. Wang, Beyond part models: Person retrieval with refined part pooling (and a strong convolutional baseline), in: European Conference on Computer Vision (ECCV), 2018, pp. 480-496.
- [39] H. Huang, D. Li, Z. Zhang, X. Chen, K. Huang, Adversarially occluded samples for person re-identification, in: IEEE Conference on Computer Vision and Pattern Recognition (CVPR), 2018, 5098-5107.
- [40] D. Chen, D. Xu, H. Li, N. Sebe, X. Wang, Group consistent similarity learning via deep crf for person re-identification, in: IEEE Conference on Computer Vision and Pattern Recognition (CVPR), 2018, 8649-8658.
- [41] W. Ding, C. Lin, Z. Cao, Deep neuro-cognitive co-evolution for fuzzy attribute reduction by quantum leaping PSO with nearest-neighbor memeplexes, IEEE Trans. Cybern., 49 (7), (2019): 2744-2757.
- [42] J. Almazan, B. Gajic, N. Murray, D. Larlus, Re-id done right: towards good practices for person re-identification, arXiv preprint arXiv:1801.05339, 2018.
- [43] G. Wang, Y. Yuan, X. Chen, J. Li, X. Zhou, Learning discriminative features with multiple granularities for person re-identification, in: ACM international conference on Multimedia (ACM Multimedia), 2018, pp. 274-282.
- [44] M. Zheng, S. Karanam, Z. Wu, R. J. Radke, Re-Identification with Consistent Attentive Siamese Networks, in: IEEE Conference on Computer Vision and Pattern Recognition (CVPR), 2019, pp. 5735-5744.
- [45] X. Sun, L. Zheng, Dissecting person re-identification from the viewpoint of viewpoint, in: IEEE Conference on Computer Vision and Pattern Recognition (CVPR), 2019, pp. 608-617.
- [46] B. Chen, W. Deng, J. Hu, Mixed high-order attention network for person re-identification, in: IEEE International Conference on Computer Vision (ICCV), 2019, pp. 371-381.

- [47] L. T. Alemu, M. Pelillo, and M. Shah, Deep constrained dominant sets for person re-identification, in: IEEE Conference on Computer Vision and Pattern Recognition (CVPR), 2019, pp. 9855-9864.
- [48] H. Park, B. Ham, Relation Network for Person Re-identification, in: AAAI Conference on Artificial Intelligence (AAAI), 34 (7) (2020) 11839-11847.
- [49] K. Zhou, Y. Yang, A. Cavallaro, T. Xiang, Omni-scale feature learning for person re-identification, in: IEEE Conference on Computer Vision and Pattern Recognition (CVPR), 2019, pp. 3702-3712.
- [50] X. Jin, C. Lan, W. Zeng W, G. Wei, Z. Chen, Semantics-Aligned Representation Learning for Person Re-Identification, in: AAAI Conference on Artificial Intelligence (AAAI), 34 (7) (2020) 11173-11180.
- [51] Y. Huang, S. Lian, S. Zhang, H. Hu, D. Chen, T. Su, Three-Dimension Transmissible Attention Network for Person Re-Identification, IEEE Trans. Circuits Syst. Video Technol. 30 (12) (2020) 4540-4553.
- [52] W. Ding, M. Abdel-Basset, H. Hawash, W. Pedrycz, Multimodal Infant Brain Segmentation by Fuzzy-informed Deep Learning, IEEE Trans. on Fuzzy Syst.,(2021) 1-1.
- [53] Y. Ge, D. Chen, F. Zhu, R. Zhao, H. Li, Self-paced Contrastive Learning with Hybrid Memory for Domain Adaptive Object Re-ID, arXiv preprint arXiv:2006.02713, 2020.
- [54] Z. Zhang, C. Lan, W. Zeng, X. Jin, Z. Chen, Relation-Aware Global Attention for Person Re-identification, in: IEEE Conference on Computer Vision and Pattern Recognition (CVPR), 2020, pp. 3186-3195.
- [55] M. M, Kalayeh, E. Basaran, M. Gokmen, M. E. Kamasak, M. Shah, Human semantic parsing for person re-identification, in: IEEE Conference on Computer Vision and Pattern Recognition (CVPR), 2018, pp. 1062-1071.

- [56] J. Zhou, B. Su, Y. Wu, Online Joint Multi-Metric Adaptation from Frequent Sharing-Subset Mining for Person Re-Identification, in: IEEE Conference on Computer Vision and Pattern Recognition (CVPR), 2020, pp. 2909-2918.
- [57] M. Zheng, S. Karanam, Z. Wu, R. J. Radke, Re-identification with consistent attentive siamese networks, in: IEEE Conference on Computer Vision and Pattern Recognition (CVPR), 2019, pp. 5735–5744.
- [58] T. Chen, S. Ding, J. Xie, Y. Yuan, W. Chen, Y. Yang, Z. Ren, Z. Wang. Abdnet: Attentive but diverse person re-identification, in: IEEE International Conference on Computer Vision (ICCV), 2019, pp. 8351–8361.
- [59] Z. Dai, M. Chen, X. Gu, S. Zhu, P. Tan, Batch dropblock network for person reidentification and beyond, in: IEEE International Conference on Computer Vision (ICCV), 2019, pp. 3691–3701.
- [60] C. Wang, Q. Zhang, C. Huang, W. Liu, X. Wang, Mancs: A multi-task attentional network with curriculum sampling for person re-identification, in: European Conference on Computer Vision (ECCV), 2018, pp. 365–381.
- [61] C. Su, J. Li, S. Zhang, J. Xing, W. Gao, Q. Tian, Pose-driven deep convolutional model for person re-identification, in: IEEE International Conference on Computer Vision (ICCV), 2017, pp. 3960– 3969.
- [62] R. Hou, B. Ma, H. Chang, X. Gu, S. Shan, X. Chen, Interaction-andaggregation network for person re-identification, in: IEEE Conference on Computer Vision and Pattern Recognition (CVPR), 2019, pp. 9317–9326.
- [63] L. Wei, S. Zhang, H. Yao, W. Gao, Q. Tian, Glad: Global-local-alignment descriptor for pedestrian retrieval, in: ACM international conference on Multimedia (ACM Multimedia), 2017, pp. 420–428.
- [64] Y. Sun, C. Cheng, Y. Zhang, C. Zhang, L. Zheng, Z. Wang, and Y. Wei, Circle loss: A unified perspective of pair similarity optimization, in: IEEE

Conference on Computer Vision and Pattern Recognition (CVPR), 2020, pp. 6398-6407.

- [65] X. Chang, T. M. Hospedales, T. Xiang, Multi-level factorisation net for person re-identification, in: IEEE Conference on Computer Vision and Pattern Recognition (CVPR), 2018, pp. 2109–2118.
- [66] S. Woo, J. Park, J. Y. Lee, I. S. Kweon, Cham: Convolutional block attention module, in: European Conference on Computer Vision (ECCV), 2018, pp. 3-19.
- [67] L. Wei, S. Zhang, W. Gao, Q. Tian, Person transfer gan to bridge domain gap for person re-identification, in: IEEE Conference on Computer Vision and Pattern Recognition (CVPR), 2018, pp. 79-88.
- [68] Y. Fu, Y. Wei, Y. Zhou, H. Shi, G. Huang, X. Wang, Z. Yao, T. Huang, Horizontal Pyramid Matching for Person Re-identification, in: AAAI Conference on Artificial Intelligence (AAAI), 33 (01) (2019) 8295-8302.
- [69] G. Zhang, J. Yang, Y. Zheng, Z. Luo, J. Zhang, Optimal discriminative feature and dictionary learning for image set classification, Inf. Sci., 547 (2021) 498-513.