How does the structure embedded in learning policy affect learning quadruped locomotion?

Kuangen Zhang^{1,2,3}, Jongwoo Lee², Zhimin Hou⁴, Clarence W. de Silva³, Chenglong Fu¹, Neville Hogan²

Abstract-Reinforcement learning (RL) is a popular datadriven method that has demonstrated great success in robotics. Previous works usually focus on learning an end-to-end (direct) policy to directly output joint torques. While the direct policy seems convenient, the resultant performance may not meet our expectations. To improve its performance, more sophisticated reward functions or more structured policies can be utilized. This paper focuses on the latter because the structured policy is more intuitive and can inherit insights from previous modelbased controllers. It is unsurprising that the structure, such as a better choice of the action space and constraints of motion trajectory, may benefit the training process and the final performance of the policy at the cost of generality, but the quantitative effect is still unclear. To analyze the effect of the structure quantitatively, this paper investigates three policies with different levels of structure in learning quadruped locomotion: a direct policy, a structured policy, and a highly structured policy. The structured policy is trained to learn a task-space impedance controller and the highly structured policy learns a controller tailored for trot running, which we adopt from previous work. To evaluate trained policies, we design a simulation experiment to track different desired velocities under force disturbances. Simulation results show that structured policy and highly structured policy require 1/3 and 3/4 fewer training steps than the direct policy to achieve a similar level of cumulative reward, and seem more robust and efficient than the direct policy. We highlight that the structure embedded in the policies significantly affects the overall performance of learning a complicated task when complex dynamics are involved, such as legged locomotion.

Index Terms—Multi-legged robots, sensorimotor learning, compliance and impedance control.

I. INTRODUCTION

Controlling a legged robot is challenging because it is a high dimensional and under-actuated system. To realize the locomotion control, some existing research utilized modelbased methods, which included a feedforward trajectory

This work was supported by the National Key R&D Program of China [Grant 2018YFB1305400]; National Natural Science Foundation of China [Grant U1913205, 61533004 and U1613206]; Guangdong Innovative and Entrepreneurial Research Team Program [Grant 2016ZT06G587]; Shenzhen and Hong Kong Innovation Circle Project [Grant SGLH20180619172011638]; and Centers for Mechanical Engineering Research and Education at MIT and SUSTech.

¹The Department of Mechanical and Energy Engineering, Southern University of Science and Technology, Shenzhen 518055, China (Corresponding author: Chenglong Fu: fucl@sustech.edu.cn).

²The Department of Mechanical Engineering, Massachusetts Institute of Technology, Cambridge, MA, USA.

³The Department of Mechanical Engineering, University of British Columbia, Vancouver V6T1Z4, Canada.

⁴The Department of Biomedical Engineering, National University of Singapore, Singapore.

Code: https://github.com/KuangenZhang/StructuredRL Video: https://youtu.be/VmgcgLO2SxQ planner and a feedback sensory controller [1]-[5]. The model-based method may control the robot to perform well in a specific task, but at the cost of generality. Therefore, reinforcement learning (RL) becomes popular in robotics recently because it allows for training a neural network policy to control a robot by learning from its own experience [6]-Using RL, mono-, bi-, and quadruped robots were [8]. successfully trained to walk in rich environments [6], [9]. Combining imitation learning with RL, Peng et al. trained a biped robot in simulation to walk in complex environments and even mimic complex human behaviors, such as backflip and dancing [10], [11]. Xie et al. utilized a reference trajectory to train and control a real biped robot (Cassie) to walk in a stable manner [12]. Transferring a neural network policy learned in a simulation environment to the real world has also been successful [13], [14].

One of the popular methods in RL for robotics is to learn a direct neural network policy that maps from robot states to joint torques [15]–[17]. Some researchers also designed a hierarchical framework that consists of a high-level neural network and a low-level neural network to realize locomotion control [17], [18]. Because the hierarchical framework does not incorporate any kinematic nor dynamic information of the robot, it can be still regarded as a direct policy. There are several advantages to the direct policy. First, it requires little information of the robot model, hence it can be used for a general class of robots and tasks [19]. Second, in principle, the direct policy does not have any constraint and may potentially outperform constrained policies.

On the other hand, the performance of the direct policy may not meet the expectations of researchers. This problem can be solved by adding additional reward functions [9], [13], [20], but it is hard to find suitable reward functions and tune the weights between different reward functions. Besides, it usually takes a long time to train the direct policy, especially when the robot has a large state-action space. It is often not very intuitive to limit the search space of the direct policy.

In order to address these drawbacks, it has been proposed to explore different action spaces by embedding some structures in controller and training policies to learn parameters and/or variables of the controller. Herein *structured policy* denotes this approach. A common example is to implement a joint impedance controller. Peng *et al.* trained a policy to calculate the target angles of joint impedance controllers to imitate a wide variety of captured motion clips [11]. Buchli *et al.* proposed a PI^2 algorithm to learn joint impedance parameters and joint trajectories simultaneously [21]. Bogdanovic *et al.* demonstrated that a variable joint impedance controller for contact-sensitive tasks could outperform a direct joint torque controller [22].

Another alternative is the task-space impedance control. Varin et al. [19] and Martín-Martín et al. [23] both demonstrated that the policy to learn task-space impedance control significantly improved sampling efficiency and quality of a manipulation task compared to joint-space impedance control. The authors reasoned that the former could utilize the robot kinematics and dynamics that are well understood; moreover, working with the task-space controller allowed engineers to intuitively limit the search space by considering the desired workspace of a manipulator. These results show that employing a proper structure heavily affects the sampling efficiency and even the performance of trained behavior. It remains a question whether the same argument can be applied to legged robots. If so, what is the quantitative effect of the structure and how complicated should the structure be.

In this regard, the present paper focuses on improving the performance of the direct policy by embedding structures and analyzing the quantitative effect of different levels of structure on learning quadruped locomotion. This paper compares policies with three different levels of structure: a direct policy, a structured policy, and a highly-structured policy (Fig. 1). The direct policy outputs joint torques as a function of system states and desired velocity without imposing any structure. The structured policy outputs trajectories and impedance parameters of a task-space impedance controller. The highly-structured policy outputs a set of parameters determining task-space impedance and trajectoryscaling parameters of a quadruped locomotion controller that we adopt from previous research [1], [24]. As shown in Fig. 1, the highly-structured policy exploits additional structures tailored to achieve quadrupedal locomotion. The simulation results show that the structured policy and the highly structured policy are able to 1) require 1/3 and 3/4 fewer training steps, 2) increase robustness, and 3) even decrease energetic cost in tracking different desired velocities under disturbances, compared to the direct policy. The highly structured policy also decreases the sensitivity of the policy to the cost function, which is better than the other policies. but its generalization ability is worse than the other policies.

II. POLICIES

A. Direct policy

The direct policy is a common policy in RL [15], [16], which directly maps the states of a robot to the joint torques τ_t (Fig. 1a). In our application, the resulting control law is:

$$\begin{aligned} \boldsymbol{a}_{t}^{d} &= \pi^{d}(\boldsymbol{s}_{t}^{d}), \\ \boldsymbol{\tau}_{t} &= \boldsymbol{a}_{t}^{d}, \\ \boldsymbol{s}_{t}^{d} &= [\boldsymbol{v}_{d}, \boldsymbol{p}_{t}^{\text{com}}, \boldsymbol{v}_{t}^{\text{com}}, \boldsymbol{q}_{t}, \dot{\boldsymbol{q}}_{t}, \text{contact states}] \end{aligned}$$
(1)

where π_d denotes the actor network of the direct policy. a_t^d is the action of the actor network. The state s_t^d includes the desired velocity v_d , center-of-mass height and pitch

orientation (p_t^{com}) , horizontal and vertical velocity of center of mass and rate of pitch (v_t^{com}) , joint angles q_t and angular velocities \dot{q}_t , and contact states of feet (e.g., touchdown and swing).

B. Structured policy

The structured policy learns impedance parameters in polar coordinates $(k_r, b_r, k_\theta, b_\theta)$ and desired foot positions $(\boldsymbol{x}_t^{\text{des}}, \boldsymbol{y}_t^{\text{des}})$ and velocities $(\dot{\boldsymbol{x}}_t^{\text{des}}, \dot{\boldsymbol{y}}_t^{\text{des}})$ for each leg in Cartesian space (Fig. 1b).

$$\begin{aligned} \boldsymbol{a}_{t}^{s} &= \pi^{s}(\boldsymbol{s}_{t}^{s}), \\ [\boldsymbol{x}_{t}^{\text{des}}, \boldsymbol{y}_{t}^{\text{des}}, \dot{\boldsymbol{x}}_{t}^{\text{des}}, \dot{\boldsymbol{y}}_{t}^{\text{des}}, k_{r}, b_{r}, k_{\theta}, b_{\theta}] &= \boldsymbol{a}_{t}^{s}, \\ \boldsymbol{s}_{t}^{s} &= [\boldsymbol{v}_{d}, \boldsymbol{p}_{t}^{\text{com}}, \boldsymbol{v}_{t}^{\text{com}}, \boldsymbol{q}_{t}, \dot{\boldsymbol{q}}_{t}, \text{ contact states}], \end{aligned}$$

$$(2)$$

where π^s and a_t^s denote the actor network and the action of the structured policy. The state s_t^s is the same as s_t^d in (1).

The task-space impedance controller is defined in polar coordinates as shown in Fig. 2b and the reasoning is described in detail in [1], [24]. The desired position and velocity of the foot in Cartesian coordinates, obtained from the neural network policy, are converted to polar coordinate variables $(\boldsymbol{r}_t^{\rm des}, \boldsymbol{\theta}_t^{\rm des}, \dot{\boldsymbol{r}}_t^{\rm des})$ then substituted into the impedance controller.

$$\boldsymbol{\tau}_{t,i} = \boldsymbol{J}_{\text{polar}}(\boldsymbol{q}_{t,i})^T \begin{bmatrix} k_r(r_{t,i}^{\text{des}} - r_{t,i}) + b_r(\dot{r}_{t,i}^{\text{des}} - \dot{r}_{t,i}) \\ k_\theta(\theta_{t,i}^{\text{des}} - \theta_{t,i}) + b_\theta(\dot{\theta}_{t,i}^{\text{des}} - \dot{\theta}_{t,i}) \end{bmatrix},$$

$$[r_{t,i}^{\text{des}}, \theta_{t,i}^{\text{des}}, \dot{r}_{t,i}^{\text{des}}, \dot{\theta}_{t,i}^{\text{des}}] = T_C^P(x_{t,i}^{\text{des}}, y_{t,i}^{\text{des}}, \dot{x}_{t,i}^{\text{des}}, \dot{y}_{t,i}^{\text{des}}),$$

$$(3)$$

where $J_{\text{polar}}(q_{t,i})$ indicates Jacobian matrix of the leg i $(i \in \{\text{FL}, \text{FR}, \text{BL}, \text{BR}\})$. FL, FR, BL, and BR denote front left, front right, back left, and back right, respectively. $r_{t,i}, \theta_{t,i}, \dot{r}_{t,i}, \dot{\theta}_{t,i}$ indicate the radial and angular position and velocity of the foot with respect to corresponding hip. T_C^P represents the transformation from the Cartesian space to the polar space.

C. Highly structured policy

While the desired foot positions and velocities of the structured policy are directly mapped from robot states using a neural network policy, the highly structured policy exploits a parameterized trajectory planner to design a trajectory (Fig. 1c). As shown in Fig. 2, the desired trajectory is parameterized by T_{st} , T_{sw} , C, l_{span} , δ , and P_0 . Details of the shape and timing of the trajectory can be found in [1], [24], [25], in which all parameters were tuned manually.

The trajectory planner composes of a gait pattern modulator which governs the temporal pattern of four legs based on a touchdown event of a reference leg (front left), and a leg trajectory generator which shapes the trajectory with a Bézier curve and a sinusoidal curve.

The highly structured policy tries to learn the parameters of the gait modulator and trajectory generator that can scale

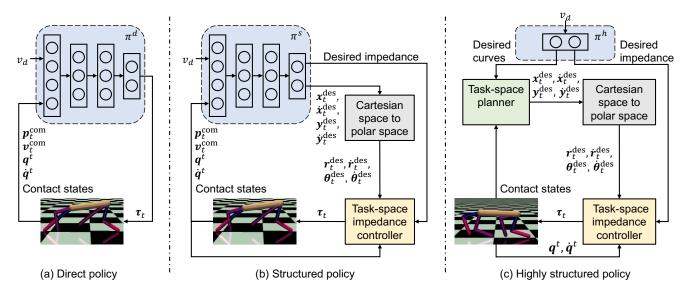


Fig. 1. Overview of three different policies.

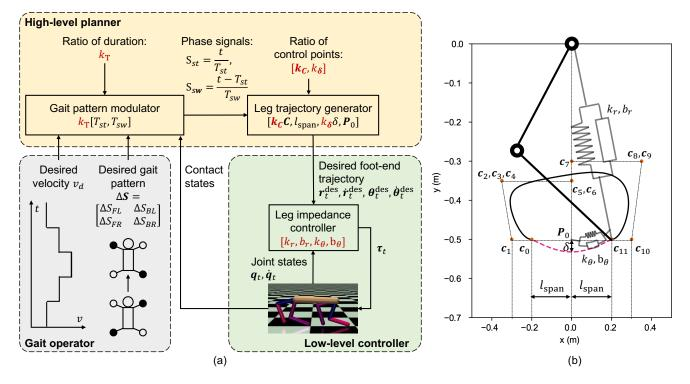


Fig. 2. (a) Framework of the task-space planner and controller. Optimized control parameters (see Table I) are marked with red color. (b) The virtual leg impedance in the polar task space and the desired foot-end trajectory. The swing-phase trajectory (black solid line) is a Bézier curve controlled by 12 points $C: c_0, \ldots, c_{11}$. The stance-phase trajectory (red dash line) is a sinusoidal wave whose amplitude and half of the stroke length are P_0 and δ .

TABLE I
THE DEFINITION OF CONTROL PARAMETERS.

Terminology	Definition	Terminology	Definition
$ \begin{matrix} T_{\rm st} \\ C \\ \delta \\ k_r \\ k_{\theta} \end{matrix} $	Desired stance-phase period (s) Bézier control points in the swing phase (m) Amplitude of the sinusoidal wave in the stance phase (m) Radial stiffness of each leg (N/m) Angular stiffness of each leg (Nm/rad)	$\begin{array}{c} T_{\rm sw} \\ l_{\rm span} \\ P_0 \\ b_r \\ b_{\theta} \end{array}$	Desired swing-phase period (s) Half of the stroke length (m) Center point of the stance-phase trajectory (m) Radial damping of each leg (Ns/m) Angular damping of each leg (Nms/rad)

a nominal trajectory based on the input desired velocity (v_d) .

$$\begin{aligned} \boldsymbol{a}_{t}^{h} &= \pi^{h}(\boldsymbol{s}_{t}^{h}), \\ [k_{T}, \boldsymbol{k}_{C}, k_{\delta}, k_{r}, b_{r}, k_{\theta}, b_{\theta}] &= \boldsymbol{a}_{t}^{h}, \end{aligned} \tag{4} \\ \boldsymbol{s}_{t}^{h} &= v_{d} \end{aligned}$$

where the desired velocity v_d is the only input of the actor of the highly structured policy π^h , and the output action a_t^h is a series of control parameters.

$$[\mathbf{r}_t^{\text{des}}, \boldsymbol{\theta}_t^{\text{des}}, \dot{\mathbf{r}}_t^{\text{des}}, \dot{\boldsymbol{\theta}}_t^{\text{des}}] = F(k_T T_{\text{st}}, k_T T_{\text{sw}}, \mathbf{k}_C \mathbf{C}, l_{\text{span}}, k_\delta \delta, \mathbf{P}_0),$$
(5)

where F denotes the trajectory planner. k_T is the scaled ratio of $T_{\rm st}, T_{\rm sw}$; k_C denotes a scaled ratio vector for control points of the swing trajectory $C: c_0, \ldots, c_{11}$; k_δ is the scaled ratio of δ . The meanings of all parameters are described in Fig. 2 and Table I. It is not necessary to learn $l_{\rm span}$ and P_0 because they are constrained by other parameters (see Fig. 2).

The low-level impedance controller of the highly structured policy is the same as that of the structured policy (3).

III. LEARNING ALGORITHMS

Both the direct policy and the structured policy were trained by a state-of-art reinforcement learning algorithm, twin delayed deep deterministic policy gradient algorithm (TD3) [16], which is based on the temporal difference (TD) learning [26]. The highly structured policy was trained by an one-step deep deterministic policy gradient (One-step DDPG) method rather than the TD method [6].

A. TD3

RL is based on a Markov decision process, which includes states $s_t \in S$, actions $a_t \in A$, stochastic transitions $p(s_{t+1}|s_t, a_t)$, a reward function $r(s_t, a_t)$, and a discount factor γ . The fundamental idea of RL is to train a policy $a_t = \pi(s_t) : S \to A$ that selects the optimal action a_t based on the current states s_t . The policy receives a reward for the state-action pair $r(s_t, a_t)$ and its objective is to maximize the expected cumulative reward J,

$$J = \mathbb{E}_{\boldsymbol{s}_{t+1} \sim p_{\pi}(\boldsymbol{s}_t), \boldsymbol{a}_t \sim \pi} \left[\sum_{t=0}^{T-1} \gamma^t r_t(\boldsymbol{s}_t, \boldsymbol{a}_t) \right].$$
(6)

The cumulative reward J is denoted by a Q value in the standard Q-learning and is trained through the TD learning method [26], which is based on the Bellman equation:

$$Q_{\theta}(\boldsymbol{s}_{t}, \boldsymbol{a}_{t}) = r_{t} + \gamma \mathbb{E}_{\boldsymbol{s}_{t+1}, \boldsymbol{a}_{t+1}} [Q_{\theta}(\boldsymbol{s}_{t+1}, \boldsymbol{a}_{t+1})],$$

$$\boldsymbol{a}_{t+1} = \pi_{\phi}(\boldsymbol{s}_{t+1}),$$
 (7)

where Q_{θ} and π_{ϕ} indicate a critic with parameters θ and an actor with parameters ϕ .

The standard actor-critic method based on the TD learning (7) may overestimate the Q value because the maximum Q value at the next time step is adopted to update the current Q value. TD3, whose detailed implementation is shown in [16], decreases the error of estimating the Q value by proposing two independent critics Q_{θ_1} and Q_{θ_2} and two corresponding target critic networks $Q_{\theta'_1}$ and $Q_{\theta'_2}$. The minimum of two target Q values is utilized to calculate the target y:

$$y = r_t + \gamma \min_{i=1,2} Q_{\theta'_i}(s_{t+1}, a_{t+1}),$$

$$a_{t+1} = \pi_{\phi}(s_{t+1}) = \operatorname*{argmax}_{a_{t+1}} Q_{\theta'_1}(s_{t+1}, a_{t+1}).$$
(8)

The mean squared error between the target value y and the current Q values $Q_{\theta_i}(s_t, a_t)$ is set as the loss of the critics to track the target y:

$$\mathcal{L}(\theta_i) = \mathbb{E}_{\pi_{\phi}}[(Q_{\theta_i}(\boldsymbol{s}_t, \boldsymbol{a}_t) - y)^2].$$
(9)

B. One-step DDPG

In this paper, an one-step learning method is utilized to directly estimate and maximize the cumulative reward in an episode. RL usually adopts TD learning rather than one-step learning because TD learning updates the estimation at each time step before the final outcome is known [27].

Nevertheless, TD learning is not necessary for the proposed highly structured policy. For TD learning, which is shown in (7), the current state-action pair (s_t, a_t) is different from the state-action pair at the next time step (s_{t+1}, a_{t+1}) . Therefore, TD learning can adjust the estimation values for different action-state pairs at each time step, which increases the sampling efficiency. However, the proposed highly structured policy only receives the desired velocity v_d , which is constant in an episode. The output control parameters a only depend on the desired velocity v_d and remain the same if the desired velocity v_d does not change. There is only one stateaction pair in an episode, and the cumulative reward will be known when the episode is finished. If the cumulative reward is known, it is not necessary to use the TD learning to update the estimation recursively. Using the one-step learning method, the critic network estimating the cumulative reward can be trained stably by supervised learning with the collected samples of actual cumulative reward. The detailed training process of the highly structured policy is shown in Algorithm 1.

IV. SIMULATION SETUP

We compared the performance of direct, structured, and highly structured policies in learning a quadruped robot to track desired velocities. A planar, 11 degrees-of-freedom¹ robot model was built in MuJoCo [28]. The parameters of the model are listed in an Appendix. We used the built-in integrator of MuJoCo, semi-implicit Euler, with simulation time step $\Delta t = 0.01$ s.

The reward function at each time step was designed as

$$r_t = 1 - \frac{|v_t - v_d|}{v_d},$$
 (10)

where v_t and v_d are the center-of-mass velocity of the robot at each time step and the desired velocity, respectively.

¹Eight for each leg hip and knee joints, two for the center of mass horizontal and vertical position, and pitch orientation of a base platform.

Algorithm 1 One-step DDPG

Initialize the critic Q_{θ} and the actor π_{ϕ} using random parameters θ and ϕ , and initialize replay buffer \mathcal{B} . for t = 1 to T do if $t < T_{\text{random}}$ then

Generate parameters randomly $\boldsymbol{a} \sim \mathcal{U}(\boldsymbol{a}_{\min}, \boldsymbol{a}_{\max})$. else

Generate parameters with exploration noise $\boldsymbol{a} \sim \pi_{\phi}(v_d) + \boldsymbol{\varepsilon}, \, \boldsymbol{\varepsilon} \sim \mathcal{N}(0, \sigma).$

end if

if an episode is not finished then Collect the reward: $R = \sum_{i=0}^{i_{\text{max}}} r_i(v_d, \boldsymbol{a}).$ else Store the state-action tuple (v_d, a, R) in \mathcal{B} . Sample N tuples (v_d, a, R) from \mathcal{B} . for k = 1 to K do $\leftarrow \quad \arg\min_{\theta} N^{-1} \sum (R -$ Update critic θ $Q_{\theta}(v_d, \boldsymbol{a}))^2$. end for for k = 1 to K do Update the actor π_{ϕ} by the deterministic policy gradient $\nabla_{\phi} J(\phi)$: $N^{-1} \sum \left[-\nabla_{\boldsymbol{a}} Q_{\boldsymbol{\theta}}(v_d, \boldsymbol{a}) \right]_{\boldsymbol{a} = \pi_{\phi}(v_d)} \nabla_{\phi} \pi_{\phi}(v_d)].$ end for Change the desired velocity $v_d \sim \mathcal{U}(v_{\min}, v_{\max})$. end if end for

We also implemented an 'early stop' condition, with which the simulator detected a failure of locomotion and terminated each episode during training if excessive pitch rotation or the center-of-mass height decrease was detected ($|\text{pitch}_t| > 1$ rad or $h_t^{\text{com}} < 0.3$ m). This condition changes the cost function to discourage undesirable behaviors [11].

All policies were trained for 3×10^5 time steps and evaluated every 5000 time steps. The maximum time steps in each episode were 1000, corresponding to 10 seconds in the simulation. If the episode does not meet the early stop condition, the number of total iterations is 300 ($3 \times 10^5/1000$). The desired velocity changed randomly from 1 m/s to 5 m/s at the start of each episode in both the training and evaluation stage. In the evaluation stage, 10 episodes were repeated without exploration noise to calculate the mean of the cumulative rewards. The policy with the highest mean of the cumulative reward was saved as the best policy. Each policy was trained five times with different random seeds. The hyperparameters of training different policies are listed in an Appendix. A computer with an Intel i7-9700K CPU and an NVIDIA GeForce RTX2070 GPU was used to train policies.

Once the best parameters for each policy were determined, we tested the performance of each policy in the task of tracking different velocities under disturbances. Each simulation was run with an initial desired velocity of 2 m/s, changed to 4 m/s at 4 s, then to 3 m/s at 8 s. A pushing (forward) force with 10 N and a pulling (backward) force with 10 N were applied to the center of mass of the model to test the robustness of each policy, at 12 s and 16 s, respectively.

V. SIMULATION RESULTS

A. Training result

The results of trained policies are summarized in Table II. The learning curves of each policy are shown in Fig. 3. The results show that the highly structured policy is not sensitive to different cost functions. Conversely, both the direct and structured policies show different performance for different cost functions. If a cost function (e.g., r_{v_d} with early stop) was chosen appropriately, the structured policy could achieve a higher cumulative reward than the highly structured policy after exploring a long time (Fig. 3b and Table II). In the following sections, we only compare the trained policies using the cost function with early stop because all three policies converged, which is shown in Fig. 3b.

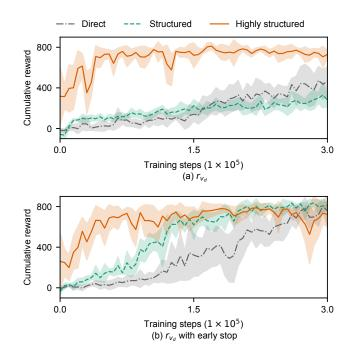


Fig. 3. Received cumulative reward in the training process. The line and the shaded region represent the mean and standard deviation of the average evaluation in five trials. Two figures show the results of different cost functions.

The highly structured policy converged much more quickly than the other two policies, and the structured policy converged more quickly than the direct policy if the cost function was suitable (Fig. 3b). The convergence rate is represented by the rise steps and rise time in Table II. The rise steps and rise time denote the required simulation steps and computing time to train a policy to receive an average cumulative reward higher than 700, which is 70% of the maximum possible cumulative reward.

B. Velocity tracking under force disturbance

Fig. 4 shows that both the structured and the highly structured policy could track different desired velocities and recover after force disturbances were applied. On the

TABLE II Performance of different policies

Policy	Direct	Structured	Highly structured
Rise steps $(\times 10^5)$	2.6	1.8	0.6
Rise time (minutes)	65	45	3
Highest reward	821.17	867.53	832.08
Std of pitch (rad)	0.86	0.17	0.09
Std of height (m)	0.14	0.08	0.04
COT	4.97	3.98	2.63

other hand, the direct policy became unstable under the disturbances.

The variation of body height and pitch are indicative of locomotion stability. As shown in Fig. 4 and Table II, the standard deviation (std) of the body height and pitch of the robot trained with the highly structured policy were lower than that with the other two policies. In particular, the robot sometimes tumbled ($|\text{pitch}_t| > 1 \text{ rad or } |h_t^{\text{com}}| < 0.3 \text{ m}$) under disturbances with the direct policy.

C. Energy efficiency

While the energetic efficiency was not the objective of training, the cost of transport was compared to assess the quality of the resultant behaviors. The COT was calculated as $COT = \frac{\bar{P}}{W\bar{v}}$, where \bar{P} is the average power, W is the weight of the robot, and \bar{v} is the average velocity [1]. As shown in Table II, the more structured the policy was, the more efficient the resultant behavior was.

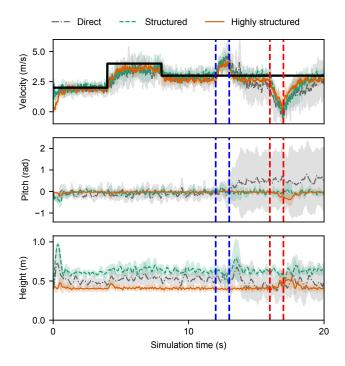


Fig. 4. Tracking different velocities under disturbances. The line and the shaed areas indicate the mean and a standard deviation of the values in five trials. The black solid line indicates the desired velocity v_d . The blue dash line and the red dash line represent a 10 N forward disturbance force and a 10 N backward disturbance force, respectively.

D. Gait periodicity

Fig. 5 shows the trajectory of all four legs with different policies while the robot was tracking a constant desired velocity (2 m/s). As shown in Fig. 5, the highly structured policy had a repetitive pattern, while the other two policies showed highly variable trajectories; any pattern, if it existed, was not clear.

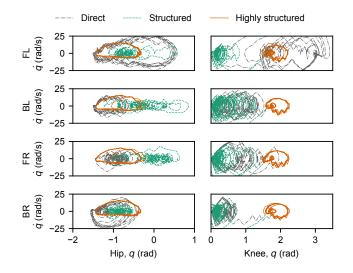


Fig. 5. Joint periodic orbits of learned policies for tracking a constant velocity: 2 m/s.

VI. DISCUSSION

The present study incorporated different structures with the direct policy to improve its performance on learning quadruped locomotion and investigated the quantitative effect of embedded structures on the performance of the policy. Simulation results validated that the highly structured policy could decrease the required training time and sensitivity to the cost function, and achieve more robust and energetically efficient gaits. There were subtle but important differences in the performance of direct and structured policies as well.

Our results replicated previous findings that different action spaces resulted in different performance for learning robotic tasks [19], [22]. In principle, the direct policy could achieve better performance compared to its structured alternative because it has no constraint. In practice, from the perspective of optimization, finding the global optimum is rarely possible especially if the objective function is complex. To the best knowledge of the authors, legged locomotion is a complicated task as the objective function usually becomes highly nonlinear, non-convex, non-smooth, and even discontinuous due to intermittent contact between the leg and the ground. Hence it seems that using the direct policy for learning legged locomotion has very little advantage. Employing a structured controller that can effectively limit the search space and formulate the problem in a feasible way is beneficial.

The highly structured policy outperformed the other two policies. What was the essential difference between the structured and the highly structured policy presented in this work? First of all, unlike the direct and the structured policy, whose actor network has hundreds of thousands of trainable parameters, the complicated structure of the last approach reduced the dimension of parameters to train to 32. Moreover, as stated in section III, the direct and the structured policies were trained by the TD3, which required to train the network at each time step, while the highly structured policy only requires to train the network after finishing each episode. Hence, the rise time for the highly structured policy could be decreased to 3 minutes, which was about 5% of that required for the direct policy.

We posit that a more important difference is the explicit representation of the planner in the highly structured policy, which provides proper timing to the impedance controller. There is substantial evidence that animal legged locomotion is generated and controlled by feedback mechanisms interacting with a central pattern generator (CPG) [29], [30]. This network of neurons is intrinsically capable of producing rhythmic output without requiring sensory feedback. The CPG, processing forward-path information, and peripheral neuro-mechanics, coping with interactive dynamics, have fundamentally distinctive structure [31], and both may be equally important for successful locomotion. Our task-space impedance controller copes with interactive dynamics. In addition, the task-space planner in the highly structured policy may correspond to the CPG. Lacking a forward-path rhythmic signal generator in the structured policy may have degraded its performance.

While implementing the early stop condition is a common technique used in RL for robotics to reduce total training time [11], [16], the highly structured control was largely unaffected by this condition. Moreover, in our preliminary experiments, if either excessive pitch or excessive height was removed from the failure detection, the direct and the structured policy did not perform well. This seems attributable to the complex mechanics of legged locomotion; the system is floating-based and under-actuated. In summary, the robot may lose its controllability in certain configurations, for example when all four legs are off the ground. As the direct and the structured policy do not incorporate this complexity in learning locomotion, it is necessary to provide additional information in the form of an early stop condition to prevent policies from exploring infeasible regions in state-action spaces. On the other hand, the highly structured control was already designed to avoid such failures, and thus the early stop condition was not important [1]. Likewise, the energetically efficient and periodic gait pattern emerged from the highly structured policy as properties of its sophisticated controller.

Are we concluding that the highly structured policy with more details is always the best? Not exactly. The performance, including the robustness and energy cost, of the highly structured policy heavily depends on the control structure. If a different control structure is utilized, the highly structured policy may have notably different properties. Therefore, a proper control structure should be carefully chosen before designing the highly structured policy. The highly structured policy we used in the present study is tailored to a specific task: trotting of a planar quadruped robot. It cannot be generalized to a broader class of robots (hexapods with more legs or bipeds with fewer legs, etc.), different forms of running (gallop, pronk, bound, etc.), nor it is not straightforward how to expand this controller to 3D robots. We speculate that there exists a sweet-spot between these two extremes - the direct and the highly structured.

What we have discussed so far are different ways of embedding structure in the machine learning problem. We may design a sophisticated controller tailored to desirable behavior. Instead, we may embed structure by properly designing cost functions and hard-coding constraints in state-action spaces. Combining these two by identifying and extracting proper state-action spaces from successful controllers and designing policy appropriately might be the sweet spot. In pursuing this, a favorable approach seems to incorporate insight and intuition from previous engineering experience that are abundant in the literature.

VII. CONCLUSION

In the present paper, different structures were incorporated to improve the performance of the policy on the task of learning quadruped locomotion to track desired velocities, and the quantitative effects of different structures were analyzed. The simulation results showed that the direct and the structured policy required additional consideration on balance in designing reward for training algorithm while highly structured policy did not. Both the structured policy and the highly structured policy showed better performance in terms of sampling efficiency, velocity error, robustness, and energy efficiency than the direct policy. In particular, the structured policy and the highly structured policy required 1/3 and 3/4 fewer simulation steps to achieve a high cumulative reward, compared to the direct policy. The high performance of the highly structured policy should be attributable to the reduced state-action space of the policy by incorporating engineering insights for successful quadruped locomotion in the structured policy. It seems beneficial to inherit physical intuitions and insights underlying previous controllers and adapt its structure to simplify the learning problems rather than using direct policies for these highly complicated robotic tasks.

APPENDIX

A. Robot model parameters

The total mass of the robot is 14 kg. Each segment mass was determined based on its volume. The size and mechanical joint limits are listed in Table III.

B. Training hyperparameters

The hyperparameters used to train the TD3 and one-step DDPG are shown in Table IV.

TABLE III

MODEL PARAMETERS

Segment	Length (m)	Radius (m)
Body	0.6	0.05
Thigh	0.283	0.03
Shank	0.283	0.03
Joint	Motion range (°)	Maximum torque $(N \cdot m)$
Hip	[-80, 80]	100
Knee	[10, 170]	100

TABLE IV

TRAINING HYPERPARAMETERS

Algorithm	TD3 [16]	One-step DDPG [6]
Optimizer	Adam	Adam
Learning rate	0.001	0.001
Discount γ	0.99	/
Exploration noise	0.1	0.1
Total time steps	3×10^5	3×10^5
Buffer size	3×10^5	3×10^5
Batch size	100	100
Training steps in each episode	/	100
Time steps of random exploration	1×10^4	1×10^4
Target network update rate	0.005	/
Target policy noise	0.2	/
Delayed time steps of policy updates	2	/

REFERENCES

- D. J. Hyun, S. Seok, J. Lee, and S. Kim, "High speed trotrunning: implementation of a hierarchical controller using proprioceptive impedance control on the mit cheetah," *The International Journal* of Robotics Research, vol. 33, no. 11, pp. 1417–1445, Sep. 2014.
- [2] C. Fu and K. Chen, "Gait synthesis and sensory control of stair climbing for a humanoid robot," *IEEE Transactions on Industrial Electronics*, vol. 55, no. 5, pp. 2111–2120, May 2008.
- [3] M. Neunert, M. Stäuble, M. Giftthaler, C. D. Bellicoso, J. Carius, C. Gehring, M. Hutter, and J. Buchli, "Whole-body nonlinear model predictive control through contacts for quadrupeds," *IEEE Robotics* and Automation Letters, vol. 3, no. 3, pp. 1458–1465, Jul. 2018.
- [4] O. A. V. Magaña, V. Barasuol, M. Camurri, L. Franceschi, M. Focchi, M. Pontil, D. G. Caldwell, and C. Semini, "Fast and continuous foothold adaptation for dynamic locomotion through cnns," *IEEE Robotics and Automation Letters*, vol. 4, no. 2, pp. 2140–2147, Apr. 2019.
- [5] S. Fahmi, C. Mastalli, M. Focchi, and C. Semini, "Passive whole-body control for quadruped robots: experimental validation over challenging terrain," *IEEE Robotics and Automation Letters*, vol. 4, no. 3, pp. 2553–2560, Jul. 2019.
- [6] T. P. Lillicrap, J. J. Hunt, A. Pritzel, N. Heess, T. Erez, Y. Tassa, D. Silver, and D. Wierstra, "Continuous control with deep reinforcement learning," arXiv:1509.02971 [cs, stat], Sep. 2015.
- [7] J. Xu, Z. Hou, W. Wang, B. Xu, K. Zhang, and K. Chen, "Feedback deep deterministic policy gradient with fuzzy reward for robotic multiple peg-in-hole assembly tasks," *IEEE Transactions on Industrial Informatics*, vol. 15, no. 3, pp. 1658–1667, Mar. 2019.
- [8] J. Chen, T. Shu, T. Li, and C. W. de Silva, "Deep reinforced learning tree for spatiotemporal monitoring with mobile robotic wireless sensor networks," *IEEE Transactions on Systems, Man, and Cybernetics: Systems*, pp. 1–15, 2019.
- [9] K. Zhang, Z. Hou, C. W. de Silva, H. Yu, and C. Fu, "Teach biped robots to walk via gait principles and reinforcement learning with adversarial critics," arXiv:1910.10194 [cs], Oct. 2019.
- [10] X. B. Peng, G. Berseth, K. Yin, and M. Van De Panne, "DeepLoco: dynamic locomotion skills using hierarchical deep reinforcement learning," *ACM Transactions on Graphics (TOG)*, vol. 36, no. 4, pp. 41:1–41:13, Jul. 2017.

- [11] X. B. Peng, P. Abbeel, S. Levine, and M. van de Panne, "DeepMimic: example-guided deep reinforcement learning of physics-based character skills," ACM Transactions on Graphics, vol. 37, no. 4, pp. 1–14, Jul. 2018.
- [12] Z. Xie, P. Clary, J. Dao, P. Morais, J. Hurst, and M. van de Panne, "Iterative reinforcement learning based design of dynamic locomotion skills for cassie," *arXiv*:1903.09537 [cs], Mar. 2019.
- [13] J. Hwangbo, J. Lee, A. Dosovitskiy, D. Bellicoso, V. Tsounis, V. Koltun, and M. Hutter, "Learning agile and dynamic motor skills for legged robots," *Science Robotics*, vol. 4, no. 26, p. eaau5872, Jan. 2019.
- [14] A. Singla, S. Bhattacharya, D. Dholakiya, S. Bhatnagar, A. Ghosal, B. Amrutur, and S. Kolathaya, "Realizing learned quadruped locomotion behaviors through kinematic motion primitives," in 2019 International Conference on Robotics and Automation (ICRA), May 2019, pp. 7434–7440.
- [15] T. Haarnoja, A. Zhou, P. Abbeel, and S. Levine, "Soft actor-critic: offpolicy maximum entropy deep reinforcement learning with a stochastic actor," in *International Conference on Machine Learning*, Jul. 2018, pp. 1861–1870.
- [16] S. Fujimoto, H. Hoof, and D. Meger, "Addressing function approximation error in actor-critic methods," in *International Conference on Machine Learning*, Jul. 2018, pp. 1587–1596.
- [17] Z. Hou, K. Zhang, Y. Wan, D. Li, C. Fu, and H. Yu, "Off-policy maximum entropy reinforcement learning: soft actor-critic with advantage weighted mixture policy(sac-awmp)," arXiv:2002.02829 [cs, stat], Feb. 2020.
- [18] D. Jain, A. Iscen, and K. Caluwaerts, "Hierarchical reinforcement learning for quadruped locomotion," arXiv:1905.08926 [cs], May 2019.
- [19] P. Varin, L. Grossman, and S. Kuindersma, "A comparison of action spaces for learning manipulation tasks," in 2019 IEEE/RSJ International Conference on Intelligent Robots and Systems (IROS), Nov. 2019, pp. 6015–6021.
- [20] V. Tsounis, M. Alge, J. Lee, F. Farshidian, and M. Hutter, "Deepgait: planning and control of quadrupedal gaits using deep reinforcement learning," *IEEE Robotics and Automation Letters*, vol. 5, no. 2, pp. 3699–3706, Apr. 2020.
- [21] J. Buchli, F. Stulp, E. Theodorou, and S. Schaal, "Learning variable impedance control," *The International Journal of Robotics Research*, vol. 30, no. 7, pp. 820–833, Jun. 2011.
- [22] M. Bogdanovic, M. Khadiv, and L. Righetti, "Learning variable impedance control for contact sensitive tasks," *arXiv*:1907.07500 [cs], Jul. 2019.
- [23] R. Martín-Martín, M. A. Lee, R. Gardner, S. Savarese, J. Bohg, and A. Garg, "Variable impedance control in end-effector space: an action space for reinforcement learning in contact-rich tasks," arXiv:1906.08880 [cs], Aug. 2019.
- [24] J. Lee, D. J. Hyun, J. Ahn, S. Kim, and N. Hogan, "On the dynamics of a quadruped robot model with impedance control: self-stabilizing high speed trot-running and period-doubling bifurcations," in 2014 IEEE/RSJ International Conference on Intelligent Robots and Systems, Sep. 2014, pp. 4907–4913.
- [25] D. J. Hyun, J. Lee, S. Park, and S. Kim, "Implementation of trotto-gallop transition and subsequent gallop on the mit cheetah I," *The International Journal of Robotics Research*, vol. 35, no. 13, pp. 1627– 1650, Nov. 2016.
- [26] R. S. Sutton, "Learning to predict by the methods of temporal differences," *Machine Learning*, vol. 3, no. 1, pp. 9–44, Aug. 1988.
- [27] R. S. Sutton and A. G. Barto, *Reinforcement learning: An introduction*. MIT press, 2018.
- [28] E. Todorov, T. Erez, and Y. Tassa, "MuJoCo: A physics engine for model-based control," in 2012 IEEE/RSJ International Conference on Intelligent Robots and Systems, Oct. 2012, pp. 5026–5033.
- [29] F. Delcomyn, "Neural basis of rhythmic behavior in animals," *Science*, vol. 210, no. 4469, pp. 492–498, 1980.
- [30] S. Grillner and P. Wallen, "Central pattern generators for locomotion, with special reference to vertebrates," *Annual review of neuroscience*, vol. 8, no. 1, pp. 233–261, 1985.
- [31] N. Hogan, "Physical interaction via dynamic primitives," in *Geometric* and Numerical Foundations of Movements. Springer, 2017, pp. 269– 299.