Deep inelastic vortex scattering: A third outcome for head-on collisions

Ethan P. Honda^{*}

Melbourne, Florida, 32940, USA

(Dated: September 8, 2020)

Results are presented from numerical simulations of the flat-space nonlinear Maxwell-Klein-Gordon equations demonstrating deep inelastic scattering of m = 1 vortices for a range of Ginzburg-Landau (or Abelian-Higgs) parameters (κ), impact parameters (b), and initial velocities (v_0). The threshold (v_0^*) of right-angle scattering is explored for head-on (b = 0) collisions by varying v_0 . Solutions obey time-scaling laws, $T \propto \alpha \ln(v_0 - v_0^*)$, with κ -dependent scaling exponents, α , and have v_0^* that appear not to have the previously reported upper bound. The arbitrarily long-lived static intermediate attractor at criticality ($v_0 = v_0^*$) is observed to be the κ -specific m = 2 vortex solution. Scattering angles are observed for off-axis ($b \neq 0$) collisions for a wide range of b, v_0 , and κ . It is shown that for arbitrarily small impact parameters ($b \rightarrow 0$), the unstable κ -dependent m = 2 "critical" vortex is an intermediate attractor and decays with a κ -independent scattering angle of 135°, as opposed to either of the well-known values of 180° or 90° for b = 0.

I. INTRODUCTION

Topological defects are known to appear in a wide variety of physical models that involve spontaneous symmetry breaking of gauge field theories. In three spatial dimensions, they can appear in the form of monopoles, strings/vortices, or domain walls and are often lumped together with their slightly more exotic cousins, textures [1]. This paper discusses vortices that are solutions to the axisymmetric Maxwell-Klein-Gordon equations of motion. They have a conserved topological charge and are characterized by a "winding number" that counts the number of times the phase of the complex scalar field rotates when propagated along a closed loop around the vortex axis. Such vortices are present in a range of contexts, including the Abelian-Higgs model of particle physics and the Ginzburg-Landau model of condensed matter physics. While these models have very different physical interpretations, they reduce to the same dimensionless action and have the same dimensionless Maxwell-Klein-Gordon equations of motion, thus giving rise to common phenomenology of great interest across many parts of the physics community.

Nielsen and Olesen explored vortices in the Abelian-Higgs model to better understand the possible string nature of fundamental particles, noting the approximate correspondence between a vortex and a Nambu string [2]. A great number of authors have studied Abelian-Higgs vortices in the context of early universe cosmology, where they can appear as topological defects (cosmic strings) when a grand unified theory has undergone spontaneous symmetry breaking [3]. While not yet experimentally observed, cosmic strings are believed by many to have been present in the early universe, where they may have influenced the large-scale structure currently observed in the universe [4–6].

Abrikosov vortices, on the other hand, are solutions to the Ginzburg-Landau equations of motion that describe magnetic flux tubes within superconductors. They were first predicted by Abrikosov in 1957 [7, 8] and later observed in the laboratory by Cribier et al. by means of neutron diffraction in 1964 [9]. This paper adopts the conventions typically used in the context of Ginzburg-Landau vortices, where vortices and the "bulk" supporting them are characterized by a number of parameters. The Ginzburg-Landau parameter is given by $\kappa = \Lambda/\xi$ and is the ratio of the London penetration depth of the magnetic field (Λ) to the coherence length of the complex scalar field (ξ). Superconductors with $\kappa < 1/\sqrt{2}$ are referred to as Type-I superconductors; vortices in Type-I superconductors attract one another and typically coalesce, breaking down the superconductivity when in abundance. Superconductors with $\kappa > 1/\sqrt{2}$ are referred to as Type-II superconductors; vortices in Type-II superconductors repel one another (do not coalesce) and form flux tube (Abrikosov) lattices when in abundance. Superconductors with $\kappa = 1/\sqrt{2}$ are referred to as having critical coupling, and they support vortices that are noninteracting.

As topological solitons, vortices have a conserved topological charge and are characterized by their winding number, m. The equations of motion do not allow an m = 1 vortex to "unwind" itself, which ensures stability independent of κ . However, the stability of vortices with m > 1 is a κ -dependent phenomenon. Bogomol'nyi demonstrated using a trial function approach that vortices with $\kappa \le 1/\sqrt{2}$ can be stable for m > 1, while vortices with $\kappa > 1/\sqrt{2}$ are unstable for m > 1 [10]. The repulsive interaction and instability of vortices with m > 1 in a Type-II bulk gives rise to very interesting and nontrivial scattering.

In 1988, it was numerically demonstrated that the head-on collisions of two vortices could lead to deep inelastic right-angle scattering [11, 12]. This remarkable phenomenon was predicted for a number of models for

^{*} ehonda@alum.mit.edu

the noninteracting (critical coupling) cases where one can obtain Bogomol'nyi equations that reduce secondorder partial differential equations (PDEs) to simpler, first-order PDEs [13]. While this approach had the benefit of greatly reducing computational demands at a time when such calculations were prohibitive, the results were only relevant at or near critical coupling. The noninteracting $(\kappa = 1/\sqrt{2})$ vortices would scatter at right angles, independent of velocity, while repulsive ($\kappa > 1/\sqrt{2}$) vortices would transition from direct backscattering to right-angle scattering at a κ -dependent velocity. In 1992, Myers et al. performed a numerical study [14] of vortex scattering, clearly demonstrating right-angle scattering for repulsive vortices with coupling as strong as $\kappa = 2\sqrt{2}$ $(\lambda_{\rm MRS} = 32$ in their Abelian-Higgs model). While the authors pushed the limits of computation at the time, the breadth of (b, v_0) parameter space, the resolution of simulations, and the range of κ were limited.

This paper discusses new results and enhances previous results of vortex-vortex scattering within this model. The previously understood bound on the critical velocity, $v_0^*(\kappa)$, that marks the transition from backscattering to right-angle scattering is shown not to exist. Further, it is shown that there exist intermediate attractor solutions that are arbitrarily long-lived and demonstrate a third type of scattering in the limit where the impact parameter goes to zero. While the results are applicable to both the Abelian-Higgs or Ginzburg-Landau models, conventions are adopted that are most consistent with the Ginzburg-Landau model.

The remainder of the paper is organized as follows. In Sec. II, the formalism is defined and the fully general equations of motion are presented. In Sec. III, the initial data and evolution equations are discussed. Section IV discusses head-on collisions and observed scaling laws and shows that in the center of mass frame, a static m =2 vortex is the intermediate attractor for the threshold of backscattering and right-angle scattering. Section V presents results from off-axis collisions and discusses a new κ -independent scattering phenomenon. Appendix A shows how to obtain the dimensionless Maxwell-Klein-Gordon action from the dimensionful Ginzburg-Landau action and shows how to relate that dimensionless action to the actions in [12] and [14]. Appendix B discusses the computational methods used.

II. GENERAL FORMALISM, DEFINITIONS, AND CONVENTIONS

The dimensionless Maxwell-Klein-Gordon Lagrangian being studied here is easily obtained from the Abelian-Higgs or Ginzburg-Landau models by transforming to dimensionless variables (Appendix A),

$$L = -\frac{1}{4}F^{\mu\nu}F_{\mu\nu} - \frac{1}{2}g^{\mu\nu}D_{\mu}\phi \left(D_{\nu}\phi\right)^{*} + \frac{1}{2}\phi^{2} - \frac{1}{4}\phi^{4},$$
(1)

where the gauge covariant derivative and the Maxwell field tensor are given by

$$D_{\mu}\phi = \left(\frac{1}{\kappa}\partial_{\mu} - iA_{\mu}\right)\phi$$
 and (2)

$$F_{\mu\nu} = \partial_{\mu}A_{\nu} - \partial_{\nu}A_{\mu}, \qquad (3)$$

respectively. The Maxwell equations are given by

$$\frac{1}{\sqrt{-g}}\partial_{\rho}\left(\sqrt{-g}F^{\sigma\rho}\right) = J^{\sigma} \quad \text{and} \tag{4}$$

$$\partial_{[\alpha} F_{\mu\nu]} = 0, \qquad (5)$$

where

$$J^{\sigma} = -\frac{1}{\kappa} g^{\sigma\nu} \left(\phi_2 \partial_{\nu} \phi_1 - \phi_1 \partial_{\nu} \phi_2\right) - \left(\phi_1^2 + \phi_2^2\right) A^{\sigma} \quad (6)$$

is the Maxwell four-current. The Klein-Gordon equations for the components of the complex scalar field are given by

$$\Box \phi_1 = -2\kappa A^{\sigma} \partial_{\sigma} \phi_2 - \kappa \phi_2 \nabla_{\sigma} A^{\sigma} + \kappa^2 \phi_1 A_{\sigma} A^{\sigma} - \kappa^2 \phi_1 + \kappa^2 \phi_1 \left(\phi_1^2 + \phi_2^2\right) \quad \text{and} \tag{7}$$

$$\Box \phi_2 = 2\kappa A^{\sigma} \partial_{\sigma} \phi_1 + \kappa \phi_1 \nabla_{\sigma} A^{\sigma} + \kappa^2 \phi_2 A_{\sigma} A^{\sigma} -\kappa^2 \phi_2 + \kappa^2 \phi_2 \left(\phi_1^2 + \phi_2^2\right), \qquad (8)$$

where

$$\Box \phi_i = \frac{1}{\sqrt{-g}} \partial_\rho \left(\sqrt{-g} g^{\rho\sigma} \partial_\sigma \phi_i \right) \tag{9}$$

is the covariant d'Alembertian. Finally, it is worth noting that the signature of the metric is (-+++) and all quantities represent dimensionless variables.

III. INITIAL DATA AND EQUATIONS OF MOTION

Any analysis of vortex scattering begins with a single static vortex solution. The ansatz for an axisymmetric static vortex with winding number m is given by

$$\phi_m(R,\theta) = \phi(R)e^{im\theta}.$$
 (10)

This work discusses scattering of m = 1 vortices with $\kappa > 1/\sqrt{2}$ and only considers solutions with zero charge $(A_t = E_R = 0)$ at t = 0. Assuming the Lorentz gauge, Eqs. (4), (5), (7), and (8) in cylindrical symmetry reduce to the following equations:

$$\partial_R \chi = -2\kappa A_\theta \frac{\phi}{R} + \kappa^2 A_\theta^2 \phi - \kappa^2 \phi + \kappa^2 \phi^3, \quad (11)$$

$$\partial_{R^2} \left(R\phi \right) = \frac{1}{2}\chi,\tag{12}$$

$$\partial_R B_z = -\frac{1}{\kappa} \frac{\phi^2}{R} + A_\theta \phi^2$$
, and (13)

$$\partial_{R^2} \left(RA_\theta \right) = \frac{1}{2} B_z. \tag{14}$$

The inner (R = 0) boundary conditions are given by

$$\chi(0) = \chi_0,\tag{15}$$

$$\phi(0) = 0, \tag{16}$$

$$B_z(0) = (B_z)_0$$
, and (17)

$$A_{\theta}(0) = 0, \tag{18}$$

since regularity at R = 0 implies that $\phi(R) \approx cR^m$ for $R \approx 0$. The initial conditions χ_0 and $(B_z)_0$ are varied while "shooting" on the large-R boundary conditions,

$$\phi(\infty) = 1 \quad \text{and} \tag{19}$$

$$B_z(\infty) = 0. \tag{20}$$

As is typical for shooting methods, the fields diverge before reaching the outer boundary, so solutions were smoothed and matched to their known large-R behavior.

To numerically simulate a collision of two vortices, individual static vortices must be boosted and combined. The vortices are assumed to be positioned symmetrically about the origin and boosted at one another in the x direction with equal magnitude velocities, v_0 , and with a given impact parameter. The Maxwell fields of the individually boosted vortices are added together, while the complex scalar fields are combined by multiplying the magnitudes and adding the phases of the individually boosted vortex solutions. The $\Pi_i = \partial_t \phi_i$ are obtained by computing the time derivative of the Lorentz-boosted static-vortex scalar field solutions in the boosted frame. These initial data are then time evolved with the hyperbolic equations of motion in Cartesian coordinates. The equations of motion for the electric and magnetic fields are obtained from (4) and (5), giving

$$\partial_t E_x = \partial_y B_z + \frac{1}{\kappa} \left(\phi_2 \partial_x \phi_1 - \phi_1 \partial_x \phi_2 \right) + A_x \left(\phi_1^2 + \phi_2^2 \right), \qquad (21)$$

$$\partial_t E_y = -\partial_x B_z + \frac{1}{\kappa} \left(\phi_2 \partial_y \phi_1 - \phi_1 \partial_y \phi_2 \right)$$

$$+A_y \left(\psi_1 + \psi_2 \right), \tag{22}$$
$$\partial_t E = (\partial_t B - \partial_t B) + 4 \left(\phi^2 + \phi^2 \right) \tag{23}$$

(99)

$$O_t E_z = (O_x D_y - O_y D_x) + A_z (\phi_1 + \phi_2), \quad (23)$$

$$\partial_t B_x = -\partial_y E_z, \tag{24}$$

$$O_t B_y = O_x E_z, \quad \text{and} \tag{25}$$

$$\partial_t B_z = -\left(\partial_x E_y - \partial_y E_x\right). \tag{26}$$

The evolution equations for the components of the gauge potential are obtained from the definition of the Maxwell tensor,

$$\partial_t A_x = \partial_x A_t - E_x,\tag{27}$$

$$\partial_t A_y = \partial_y A_t - E_y, \tag{28}$$

$$\partial_t A_z = -E_z,\tag{29}$$

and the Lorentz gauge condition,

$$\partial_t A_t = \partial_x A_x + \partial_y A_y. \tag{30}$$

The complex scalar field evolution equations are obtained from (7) and (8), giving

$$\partial_{t}\Pi_{1} = \partial_{x}\Phi_{1x} + \partial_{y}\Phi_{1y} + 2\kappa \left(-A_{t}\Pi_{2} + A_{x}\Phi_{2x} + A_{y}\Phi_{2y}\right) -\kappa^{2}\phi_{1}\left(-A_{t}^{2} + A_{x}^{2} + A_{y}^{2} + A_{z}^{2}\right) +\kappa^{2}\phi_{1} - \kappa^{2}\phi_{1}\left(\phi_{1}^{2} + \phi_{2}^{2}\right) \text{ and }$$
(31)

$$\partial_t \Pi_2 = \partial_x \Phi_{2x} + \partial_y \Phi_{2y} - 2\kappa \left(-A_t \Pi_1 + A_x \Phi_{1x} + A_y \Phi_{1y} \right) -\kappa^2 \phi_2 \left(-A_t^2 + A_x^2 + A_y^2 + A_z^2 \right) +\kappa^2 \phi_2 - \kappa^2 \phi_2 \left(\phi_1^2 + \phi_2^2 \right),$$
(32)

while the definition of Π_i and commutation of partial derivatives give

$$\partial_t \Phi_{1x} = \partial_x \Pi_1, \tag{33}$$

$$\partial_t \Phi_{1y} = \partial_y \Pi_1, \tag{34}$$

$$\partial_t \Phi_{2x} = \partial_x \Pi_2, \tag{35}$$

$$\partial_t \Phi_{2y} = \partial_y \Pi_2, \tag{36}$$

$$\partial_t \phi_1 = \Pi_1, \text{ and}$$
 (37)

$$\partial_t \phi_2 = \Pi_2. \tag{38}$$

For all simulations discussed in this paper, these data are evolved with vortices starting at positions $(-x_0, y_0)$ and $(x_0, -y_0)$ with velocities $(v_0, 0)$ and $(-v_0, 0)$, respectively. The impact parameter $b = 2y_0$ is defined to be the distance between the vortices perpendicular to their collision velocity.

IV. CRITICAL HEAD-ON SCATTERING

This section builds upon, and in one case corrects, the current understanding of head-on (b = 0) scattering of repulsive vortices. It was clearly shown by [14] that repulsive vortices backscatter, $\theta_s = 180^\circ$, for low-velocity collisions, $v_0 < v_0^*$, and right-angle scatter, $\theta_s = 90^\circ$, for high-velocity collisions, $v_0 > v_0^*$, for some critical velocity, v_0^* . However, based on the simulations performed at the time, it appeared and was conjectured that the critical velocity approached an asymptotic value of $v_0 \approx 0.56$ for large κ . Those investigations used couplings of $1 \leq \lambda_{\text{MRS}} \leq 32$ in the Abelian-Higgs model¹, which corresponds to $1/2 \leq \kappa \leq 2\sqrt{2}$ in the Ginzburg-Landau model, and used a coherence length to the lattice spacing ratio (ξ/dx) of 5:1 at $\kappa = 2\sqrt{2}$. This work uses a ξ/dx ratio of greater than 10:1 and maintains this ratio for increasing κ (decreasing ξ) while keeping the domain large enough to also capture the magnetic field dynamics that remain on the length scale $\Lambda \approx 1$. This approach maintains energy conservation through the life of the simulations to a few parts in 10^3 for high values of κ and a few parts in 10^4 for smaller κ (Appendix B).

The threshold of backscattering and right-angle scattering is first explored for $\kappa = 1$. Initial values of v_0 are

¹ See Appendix A for detailed model comparison.

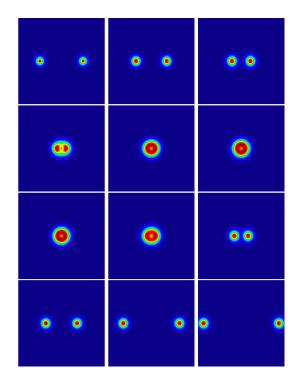


FIG. 1. Time slices of the energy density for the headon (b = 0) collision of two m = 1 vortices with subcritical velocities for $\kappa = 1$. The plots represent times t =0, 5, 10, 16.75, 25, 50, 75, 91.75, 100, 107.5, 117.5, and 125, displayed from top left to bottom right, respectively. The simulations were conducted on a 401×401 grid with domain spanning $\{x : -10 < x < 10\}$ and $\{y : -10 < y < 10\}$. The initial velocities are tuned to within one part in 10^{13} of the critical solution, and the long-lived m = 2 static intermediate attractor can be observed ($25 \lesssim t \lesssim 91.75$). The solution demonstrates exact backscatter, $\theta_s = 180^{\circ}$.

selected that are observed to be above and below v_0^* and are referred to as v_0^+ and v_0^- , respectively. Vortices colliding with velocity v_0^+ exhibit right-angle scattering, while vortices with velocity v_0^- backscatter. A bisecting procedure was performed to bracket v_0^* with v_0^\pm values that become successively closer to v_0^* until machine (double) precision is reached. As v_0 approaches v_0^* from either side, one observes longer interaction; the two m = 1 vortices become a single m = 2 vortex with a lifetime that grows as v_0 gets closer to v_0^* . Figures 1 and 2 demonstrate the time evolution of head-on vortex scattering simulations for v_0 just below and above v_0^* , referred to as subcritical and supercritical scattering, respectively.²

Figure 1 demonstrates subcritical scattering with v_0 tuned to one part in 10^{13} below v_0^* . The vortices are

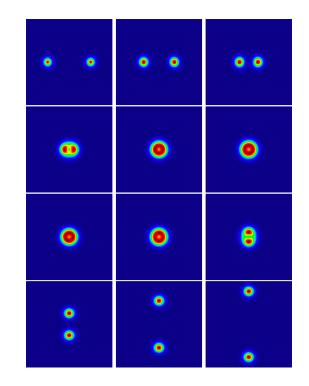


FIG. 2. Time slices of the energy density for the headon (b = 0) collision of two m = 1 vortices with supercritical velocities for $\kappa = 1$. The plots represent times t = 0, 5, 10, 16.75, 25, 50, 75, 91.75, 100, 107.5, 117.5, and 125, displayed from top left to bottom right, respectively. The simulations were conducted on a 401×401 grid with domain spanning $\{x : -10 < x < 10\}$ and $\{y : -10 < y < 10\}$. The initial velocities are tuned to within one part in 10^{13} of the critical solution, and the long-lived m = 2 static intermediate attractor can be observed ($25 \lesssim t \lesssim 91.75$). The solution demonstrates right-angle scattering, $\theta_s = 90^{\circ}$.

observed to collide, overcoming the mutual repulsion, at $t \approx 17$. For times $17 \leq t \leq 92$, the m = 2 vortex is approximately static, and at $t \approx 92$, the m = 2 vortex decays into two m = 1 vortices with $\theta_s = 180$. Similarly, Fig. 2 demonstrates supercritical scattering with v_0 tuned to one part in 10^{13} above v_0^* . The vortices are observed to collide, to overcome mutual repulsion, to coalesce into an m = 2 vortex, and to eventually decay into two m = 1 vortices, only this time with $\theta_s = 90$. Based on conservation of topological charge, the presence of an approximate m = 2 vortex was well understood to exist previously [12]. However, the ability to fine-tune the collision to allow a static m = 2 vortex to be created and exist for an arbitrary amount of time is new to this work.

To confirm the presence of an m = 2 static vortex as the intermediate attractor, it is useful to consider the dynamic energy of the scalar field,

$$E_{\Pi} = \frac{1}{2\kappa^2} \int dx dy \left(\Pi_1^2 + \Pi_2^2 \right),$$
 (39)

² This $(v_0 = v_0^*)$ critical scattering should not be confused with critical coupling $(\kappa = 1/\sqrt{2})$ of noninteracting vortices.

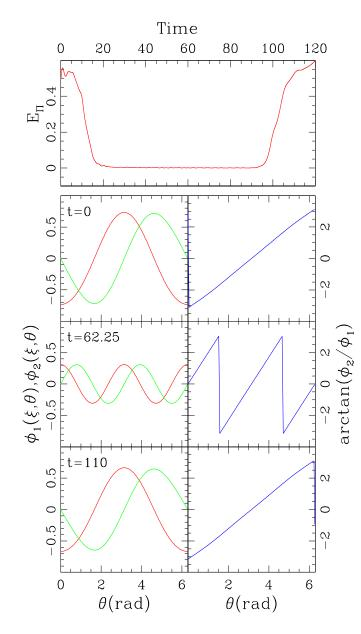


FIG. 3. Plots demonstrating the static intermediate attractor for a near-critical solution. The top plot demonstrates the dynamic energy of the scalar field (E_{Π}) as a function of time. The lower plots show the real scalar field components (ϕ_1, ϕ_2) (left) and the phase (right) around the vortex at a radius equal to the coherence length, ξ , at three times: before interacting (t = 0), during the interaction (t = 62.25), and after interacting (t = 100). It is clear that during the interaction, the scalar field is static $(E_{\Pi} \approx 0)$ and has winding number m = 2. For before and after solutions, the left vortex is shown.

which is defined here simply to be contribution of the kinetic energy of the scalar field from only the time derivative terms, i.e., without the "shape" energy from the spatial derivative terms. Figure 3 demonstrates the dynamic energy in the scalar field as a function of time for the same subcritical collision shown in Fig. 1. Figure 3 also

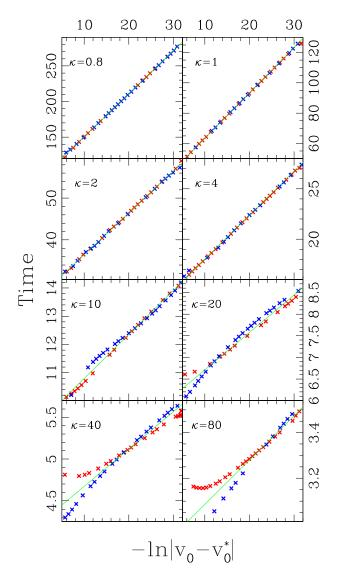


FIG. 4. Solution lifetime as a function of $-\ln |v_0 - v_0^*|$ for a range of κ . Time-scaling laws are observed as the critical solution is approached in parameter space. The critical solutions and associated scaling exponents, α (slope of green best-fit line), are κ dependent. Solutions are colored red or blue for evolutions with v_0 above or below v_0^* , respectively.

shows the components of the complex scalar field (left) and the phase of the scalar field (right) along a circular path centered on the vortex with radius equal to the coherence length, $\xi = 1$, for before, during, and after the collision. At times t = 0 and t = 110, the phase of the scalar field rotates once (m = 1) around the left vortex, whereas at t = 62.25, the phase rotates twice (m = 2)around the single vortex at the origin. While this result is not surprising, it definitively shows that the intermediate state during the deep inelastic scattering is indeed a vortex with winding number m = 2.

Figures 1, 2, and 3 also begin to show the longevity of the m = 2 vortex and its role as an intermediate attrac-

tor. The upper-right graph of Fig. 4 demonstrates the "lifetime" of each collision as a function of $\ln |v_0 - v_0^*|$ for $\kappa = 1$. Since all of the evolutions for a given κ start out with vortices in the same positions and end based on common exit criteria, the relative increase in lifetime is a good measure of the lifetime of the m = 2 intermediate vortex. It is clear that a time-scaling relationship is observed,

$$T \propto -\alpha \ln |v_0 - v_0^*|, \qquad (40)$$

where the slope α governs the scaling and the y intercept is ignored because it depends on the initial positions and exit criteria. This type of time scaling has been observed in many contexts, including the gravitational collapse of Yang-Mills and boson fields [15–17] and the selfinteraction of nonlinear oscillons in flat space [18–20]. In each of these cases, the time scaling describes the life of an unstable intermediate attractor solution that can be observed by tuning a parameter that results in one of two possible outcomes. In the case of gravitational collapse, the threshold is the creation (or not) of a black hole. In the case of oscillons, the threshold appears at resonances that separate solutions with n and n+1 "shape mode" modulations. In this work, the discrete outcomes are right-angle and backward scattering resulting from the head-on (b = 0) collision of two m = 1 vortices.

While the above discussion is for $\kappa = 1$ vortex collisions, there exist similar time-scaling relations for all of the repulsive ($\kappa > 1/\sqrt{2}$) vortices explored. Figure 4 demonstrates the scaling laws for a wide range of κ , from $\kappa = 0.8$ to $\kappa = 80$. This dynamic range in κ corresponds to $2.56 \leq \lambda_{\text{MRS}} \leq 25,600$ in the Abelian-Higgs model studied in [14], where the authors explored $1 \leq \lambda_{\text{MRS}} \leq 32$. Table I captures the results for the critical velocities, time-scaling exponents, grid size, and dimensions for each κ explored.

One observation that can immediately be made from Table I is that the previously understood upper bound on critical velocity of $v_0^* \approx 0.56$ does not exist. Figure 5 clearly demonstrates a relationship between

-				
κ	v_0^*	α	Nx	x_{\max}
0.8	0.152	6.03	401	10.0
1.0	0.271	3.00	401	10.0
2.0	0.482	1.00	587	10.92
4.0	0.617	0.436	757	8.06
8.0	0.706	0.195	1005	5.73
10.0	0.728	0.150	1733	8.00
20.0	0.790	0.0897	1517	3.58
40.0	0.814	0.0448	2088	2.48
80.0	0.837	0.0202	2773	1.65

TABLE I. Table of observed critical velocities and timescaling exponents for various κ . Critical velocities were finetuned to machine (double) precision but are reported here to three significant figures. Simulation parameters are provided, and all grids are square with Nx = Ny, $\{x : -x_{\max} \le x \le x_{\max}\}$, and $\{y : -y_{\max} \le y \le y_{\max}\}$, where $y_{\max} = x_{\max}$.

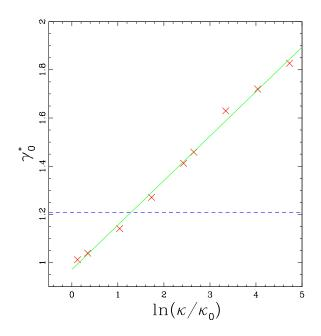


FIG. 5. Plot of $\gamma_0^* = (1 - (v_0^*)^2)^{-1/2}$ dependence on $\ln(\kappa)$. Red ×'s denote γ_0^* for each critical solution obtained, and the green line is the best fit for a linear dependence, $\gamma_0^* \propto m_{\gamma} \ln(\kappa/\kappa_0)$, where $m_{\gamma} \approx 0.184$. The blue dashed line represents $\gamma_0^* = 1.21$, corresponding to the previously understood upper bound of $v_0^*(\kappa) \approx 0.56$.

 $\gamma_0^* = \left(1-(v_0^*)^2\right)^{-1/2}$ and the Ginzburg-Landau parameter,

$$\gamma_0^* = m_\gamma \ln\left(\kappa/\kappa_0\right) + c_\gamma,\tag{41}$$

where the best fit gives $m_{\gamma} = 0.184$, $c_{\gamma} = 0.97$, and where $\kappa_0 \equiv 1/\sqrt{2}$. While the factor of κ_0 is redundant and could be absorbed into c_{γ} , this form nicely results in the relevant domain of $\ln(\kappa/\kappa_0)$ being $[0, +\infty]$. The observed value of $c_{\gamma} \approx 1$ also suggests that

$$(\gamma_0^* - 1) \approx m_\gamma \ln \left(\kappa / \kappa_0 \right), \tag{42}$$

which would imply that as κ approaches κ_0 , v_0^* approaches zero. This clear relationship not only provides new insight into vortex scattering, but it also provides convincing evidence that the only upper bound to $v_0^*(\kappa)$ would be the speed of light, and this would occur in the limit of infinite κ . It is this author's belief that the work of [14] was groundbreaking and incredibly thorough for its time, but it is likely that the simulations performed therein were underresolved. The higher ratio of vortex size to lattice spacing used here for the entire range of κ being explored appears to be necessary to fully resolve vortex-vortex interactions.

Another observation one can make from Table I (and Fig. 6) is that there appears to be a relationship between the time-scaling exponent and the Ginzburg-Landau parameter,

$$\ln \alpha = m_{\alpha} \ln \left(\kappa - \kappa_0 \right) + c_{\alpha}, \tag{43}$$

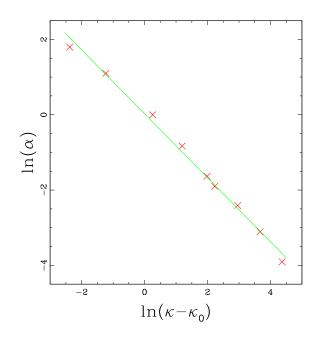


FIG. 6. Plot of $\ln(\alpha)$ dependence on $\ln(\kappa - \kappa_0)$. Red ×'s denote $\ln(\alpha)$ for each critical solution obtained, and the green line is the best fit for a linear dependence, $\ln(\alpha) \propto m_{\alpha} \ln(\kappa - \kappa_0)$, where $m_{\alpha} = -0.85$ and $\kappa_0 = 1/\sqrt{2}$.

where the best fit gives $m_{\alpha} = -0.85$, $c_{\alpha} = 0.02$, and again, where $\kappa_0 \equiv 1/\sqrt{2}$. This suggests that the timescaling exponent, α , is (nearly) inversely proportional to the Ginzburg-Landau parameter, κ ,

$$\alpha \approx \left(\kappa - \kappa_0\right)^{-0.85}.\tag{44}$$

In the limit where κ approaches κ_0 , the vortices become less and less repulsive, the critical velocity goes to zero, and the lifetime of the intermediate attractor goes to infinity. This is actually just the trivial case of two noninteracting vortices located at the same position at rest. In the limit where κ approaches infinity, the time-scaling exponent goes to zero. This results in shorter lifetimes for larger κ , as seen in Fig. 4. This should also be intuitively expected in that with larger κ , the vortices are more repulsive, and it becomes harder to suppress (through fine-tuning v_0) the increasingly dominant unstable mode, where the scaling exponent α is inversely proportional to the Lyapunov exponent of the unstable mode, similar to [21, 22].

These results not only adjust the previous understanding of head-on (b = 0) vortex collisions (the upper bound of v_0^*), but they also provide additional insight into headon collision dynamics that were not previously understood. It is definitively shown that the m = 2 vortex is the intermediate attractor on the threshold of rightangle scattering, and more interestingly, the new scaling relations observed here strongly suggest that with appropriate fine-tuning of v_0 , one can predictably create an arbitrarily long-lived m = 2 vortex from the head-on collision of two m = 1 vortices.

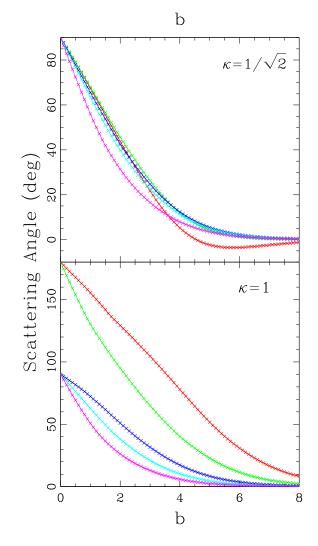


FIG. 7. Plots of scattering angle dependence on impact parameter, b, for $\kappa = 1/\sqrt{2}$ (top) and $\kappa = 1$ (bottom) for $v_0 =$ 0.1, 0.2, 0.4, 0.6, and 0.8, plotted in red, green, blue, cyan, and magenta, respectively. noninteracting vortices ($\kappa = 1/\sqrt{2}$) demonstrate right-angle scattering only, while $\kappa = 1$ vortices demonstrate both right-angle scattering and backscattering, depending on the collision velocity ($v_0^* \approx 0.271$).

V. OFF-AXIS SCATTERING

This section presents new results for off-axis scattering of m = 1 vortices. Initial data are again prepared as described in Sec. III, only now for $b \neq 0$. Figure 7 shows results of scattering angle as a function of impact parameter, $\theta_s(b)$, for $\kappa = 1/\sqrt{2}$ (top) and $\kappa = 1$ (bottom) with linearly sampled b, and where each $\theta_s(b)$ curve is for a given v_0 . The $\theta_s(b)$ for noninteracting vortices converge to a single point, $\theta_s = 90^\circ$, at b = 0, whereas the $\theta_s(b)$ for repulsive vortices converge to either $\theta_s = 90^\circ$ or $\theta_s = 180^\circ$ at b = 0, depending on whether v_0 is above or below the critical velocity ($v_0^* \approx 0.271$ for $\kappa = 1$), respectively. Figure 7 displays $\theta_s(b)$ with 81 points per $\theta_s(b)$ for

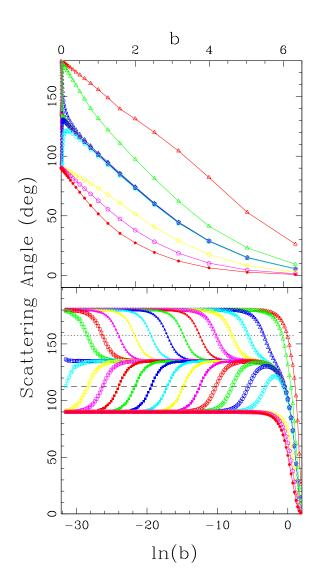


FIG. 8. Plots of scattering angle dependence on impact parameter, b, for $\kappa = 1$, shown for linear b (top) and $\ln(b)$ (bottom). Plots display logarithmically sampled b for $v_0 = 0.1, 0.2, 0.4, 0.6, 0.8$, and $(1 \pm 10^{-n}) \cdot v_0^*$, for n = 2through n = 14 at an increment of $\Delta n = 1$. Plots are shown in increasing v_0 with open then closed triangles, squares, and pentagons, each cycling through the colors red, green, blue, cyan, yellow, and magenta, respectively. The dotted and dashed lines represent $\theta_s = 157.5^\circ$ and $\theta_s = 112.5^\circ$, respectively. Intersections of the plots with the dotted and dashed θ_s -constant lines denote departures from $\theta_s = 135^\circ$ scattering.

5 different v_0 . As such, these data enhance the results of [12] for noninteracting ($\lambda_{\rm SR} = 1$) collisions and [14] for repulsive ($\lambda_{\rm MRS} = 4$) vortices and serve as a starting point to better understand the off-axis deep inelastic scattering of vortices.

By observing $\theta_s(b)$ curves with v_0 approaching v_0^* , one can explore the threshold of right-angle scattering by using two dynamical degrees of freedom, b and v_0 . Figure 8 displays $\theta_s(b)$ for $\kappa = 1$, with b sampled logarithmically

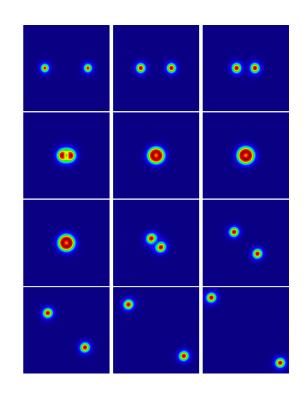


FIG. 9. Time slices of the energy density for the nearly head-on $(b = 10^{-10})$ collision of two m = 1 vortices with supercritical velocities for $\kappa = 1$. The plots represent times t = 0, 5, 10, 16.75, 25, 50, 75, 91.75, 100, 107.5, 117.5, and 125, displayed from top left to bottom right, respectively. The simulations were conducted on a 401×401 grid with domain spanning $\{x : -10 < x < 10\}$ and $\{y : -10 < y < 10\}$. The initial velocities are tuned to within one part in 10^{13} of the critical solution, and the long-lived m = 2 static intermediate attractor can be observed ($25 \lesssim t \lesssim 75$). The solution demonstrates scattering with $\theta_s = 135^{\circ}$.

to more easily observe the behavior in the $b \rightarrow 0$ limit. To allow Fig. 7 (bottom) and previous work [14] to be easily compared to Fig. 8, the top graph in Fig. 8 displays data as a function of linear b while the bottom graph displays the same data as a function of $\ln(b)$. While the same v_0 used in Fig. 7 are used in Fig. 8, an additional 26 values of v_0 are also used that logarithmically approach v_0^* from above and below in constant intervals of $\ln |v_0 - v_0^*|$,

$$v_{0,n} = \left(1 \pm 10^{-n}\right) v_0^*,\tag{45}$$

where n ranges from 2 to 14 with $\Delta n = 1$, and the b are sampled at 10 samples per decade for a total of 141 points for each $\theta_s(b)$, resulting in data from 4371 vortex-vortex collisions. It is immediately apparent that there exists more structure in the $\theta_s(b)$ curves than was originally observed in Fig. 7 and [12, 14]. Figure 8 clearly demonstrates that as v_0 approaches v_0^* from above or below, the $\theta_s(b)$ "latch on" to an intermediate attractor solution that plateaus at $\theta_s \approx 135^\circ$. Figure 9 shows the time

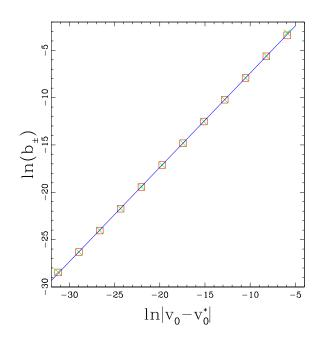


FIG. 10. Plot of $\ln(b_{\pm})$ dependence on $\ln |v_0 - v_0^*|$ for $\kappa = 1$ and a range of v_0 approaching the critical velocity, v_0^* , from above and below. As v_0 approaches v_0^* , the impact parameter denoting a transition from $\theta_s = 135^\circ$ scattering to $\theta_s = \{90^\circ, 180^\circ\}$ scattering (b_{\pm}) goes to zero. The b_+ values are plotted with red squares and the b_- values with green \times 's. The best-fit line is in blue and has slope $m_b \approx 1.00$ and y intercept $c_b \approx 2.56$.

evolution of a slightly off-axis collision $(b = 10^{-10})$ for v_0 tuned to v_0^* to about one part in 10^{13} . Although $\kappa = 1$ solutions will always have either $\theta_s = 90^\circ$ or $\theta_s = 180^\circ$ at exactly b = 0, as $v_0 \to v_0^*$ the b at which $\theta_s(b)$ departs from $\theta_s \approx 135^\circ$ (with decreasing b) approaches zero.

This effect can be quantitatively analyzed by looking at the values of b for which the $\theta_s(b)$ curves diverge from $\theta \approx 135^{\circ}$ as b approaches zero. This divergence can be measured by finding the impact parameter at which $\theta_s(b)$ intersects the angle that is halfway between $\theta_s = 135^{\circ}$ and its $\theta_s(b=0)$ value. For instance, subcritical collisions $(v_0 < v_0^*)$ with $\theta_s(b=0) = 180^\circ$ are determined to diverge when $\theta_s(b) = 157.5^\circ$, denoted by intersections with the dotted line in Figure 8 (bottom). Likewise, supercritical collisions $(v_0 > v_0^*)$ with $\theta_s(b=0) = 90^\circ$ are determined to diverge when $\theta_s(b) = 112.5^\circ$, denoted by intersections with the dashed line in Figure 8 (bottom). These impact parameter values are denoted b_{\pm} , where b_+ is for subcritical solutions with $\theta_s(b_+) > 135^\circ$ and $b_$ is for supercritical solutions with $\theta_s(b_-) < 135^\circ$. Figure 10 plots $\ln(b_{\pm})$ as a function of $\ln |v_0 - v_0^*|$, which clearly shows that as v_0 approaches v_0^* , the b_{\pm} go to zero. Fitting the data to

$$\ln(b_{\pm}) = m_b \ln |v_0 - v_0^*| + c_b \tag{46}$$

results in a good fit to a straight line with best-fit values of $m_b = 1.00$ and $c_b = 2.56$.

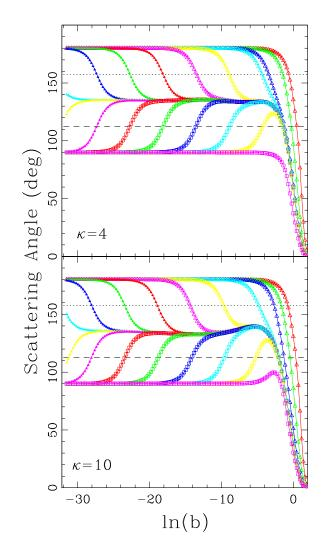


FIG. 11. Plots of scattering angle dependence on the logarithm of the impact parameter, $\ln(b)$, for $\kappa = 4$ (top) and $\kappa = 10$ (bottom). Plots display logarithmically sampled b for $v_0 = 0.2, 0.4, 0.6, 0.8$, and $(1 \pm 10^{-n}) \cdot v_0^*$, for n = 2 through n = 14 at an increment of $\Delta n = 2$. Plots are shown in increasing v_0 with open then closed triangles and squares, each cycling through the colors red, green, blue, cyan, yellow, and magenta, respectively. The dotted and dashed lines represent $\theta_s = 157.5^\circ$ and $\theta_s = 112.5^\circ$, respectively. Intersections of the plots with the dotted and dashed θ_s -constant lines denote departures from $\theta_s = 135^\circ$ scattering.

Figures 11 and 12 show similar results for off-axis vortex collisions with $\kappa = 4, 10, 40$, and 80. Figure 11 shows $\theta_s(b)$ curves for $\kappa = 4$ (top) and $\kappa = 10$ (bottom), for $v_0 = 0.2, 0.4, 0.6, 0.8$, and $(1 \pm 10^{-n}) \cdot v_0^*$, for n = 2 through n = 14 at an increment of $\Delta n = 2$, and with b sampled at 10 samples per decade, for a total of 2538 collisions for each κ . Figure 12 shows $\theta_s(b)$ curves for $\kappa = 40$ (top) and $\kappa = 80$ (bottom), for $v_0 = 0.8, 0.85$, and $(1 \pm 10^{-n}) \cdot v_0^*$, for n = 3 through n = 12 at an increment of $\Delta n = 3$, and with b sampled at five samples per decade, for a total of 710 collisions

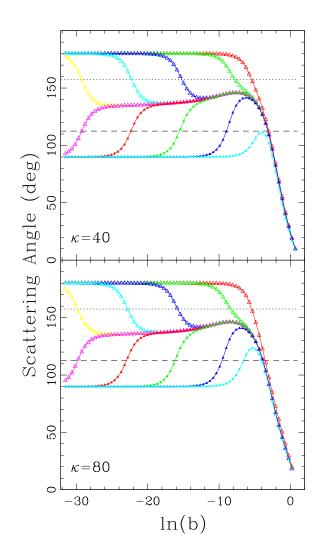


FIG. 12. Plots of scattering angle dependence on the logarithm of the impact parameter, $\ln(b)$, for $\kappa = 40$ (top) and $\kappa = 80$ (bottom). Plots display logarithmically sampled bfor $v_0 = 0.8, 0.85$, and $(1 \pm 10^{-n}) \cdot v_0^*$, for n = 3 through n = 12 at an increment of $\Delta n = 3$. Plots are shown in increasing v_0 with open then closed triangles and squares, each cycling through the colors red, green, blue, cyan, yellow, and magenta, respectively. The dotted and dashed lines represent $\theta_s = 157.5^\circ$ and $\theta_s = 112.5^\circ$, respectively. Intersections of the plots with the dotted and dashed θ_s -constant lines denote departures from $\theta_s = 135^\circ$ scattering.

for each κ . While the density of *b* samples and the number of v_0 explored are decreased with increasing κ due to significantly increasing computational demands (while maintaining $\xi/dx > 10$), one begins to see common phenomena across the entire range of κ explored.

For all κ observed, as v_0 approaches v_0^* , the $\theta_s(b)$ curves approach an intermediate attractor solution that plateaus at $\theta_s = 135^\circ$ with b_{\pm} that approach zero. Figure 13 displays plots of $\ln(b_{\pm})$ as a function of $\ln|v_0 - v_0^*|$ for $\kappa = 4, 10, 40$, and 80. It is again clear that there is a linear relationship and (46) appears to accurately describe b_{\pm} , especially as v_0 approaches v_0^* . Table II captures the

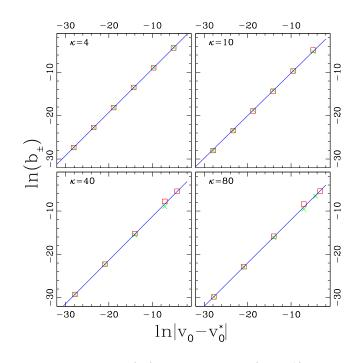


FIG. 13. Plot of $\ln(b_{\pm})$ dependence on $\ln |v_0 - v_0^*|$ for $\kappa = 4, 10, 40$, and 80 for a range of v_0 approaching the v_0^* from above and below. As v_0 approaches v_0^* , the impact parameter (b_{\pm}) denoting a transition from $\theta_s = 135^\circ$ to $\theta_s = \{90^\circ, 180^\circ\}$ goes to zero.

best-fit values for the range of κ explored. The numerical closeness of m_b to 1 suggests the possibility that $m_b = 1$ exactly, which would give a simple relationship,

$$b_{\pm} \approx c_b' |v_0 - v_0^*|,$$
 (47)

where $c'_b = e^{c_b}$.

Independent of whether $m_b = 1$ exactly, it has been shown that at the threshold of right-angle scattering, $\theta_s(b)$ plateaus to $\theta_s = 135^{\circ}$ and $b_{\pm} \rightarrow 0$. Since the b_{\pm} at which $\theta_s(b)$ diverges from 135° goes to zero, $\theta_s(b)$ can be shown to be 135° for an arbitrarily small b. This behavior is demonstrated for a range of κ and persists for arbitrarily small b, as long as v_0 is sufficiently fine-tuned to v_0^* . So, while precisely head-on (b = 0) scattering only allows $\theta_s = 90^{\circ}$ or $\theta_s = 180^{\circ}$, at criticality $(v_0 = v_0^*)$ there exists an intermediate attractor m = 2 vortex solution that decays with a scattering angle of $\theta_s = 135^{\circ}$ for arbitrarily small impact parameters.

κ	m_b	c_b
1	1.00	2.56
4	1.00	0.79
10	0.98	-0.32
40	1.01	-1.16
80	1.00	-2.04

TABLE II. Best-fit parameters for relationship (46) for a range of κ . Values are rounded to those in table.

VI. CONCLUSIONS

Results have been presented from numerical simulations of the flat-space nonlinear Maxwell-Klein-Gordon equations with a spontaneously broken symmetry demonstrating deep inelastic scattering of m = 1 vortices for a wide range of Ginzburg-Landau parameters (κ), impact parameters (b), and initial velocities (v_0).

Head-on (b = 0) collision simulations were conducted that explored the threshold of right-angle scattering by varying the initial velocity. While the fact that repulsive vortices exhibit right-angle scattering above a critical velocity (v_0^*) has been known for decades, until this work, the threshold of the transition from backward scattering to right-angle scattering has not been thoroughly explored or understood. This work corrects previous work that appeared to demonstrate an upper bound to the critical velocity. In addition to this clarification, a new phenomenon was observed for b = 0 collisions. It was shown that solutions obey time-scaling laws, $T \propto \alpha \ln |v_0 - v_0^*|$, with κ -dependent scaling exponents α that vary according to a simple power-law dependence on $\kappa - \kappa_0$, where $\kappa_0 = 1/\sqrt{2}$ is the Ginzburg-Landau parameter for noninteracting vortices. While expected, it was definitively shown that the intermediate attractor solution on the threshold is the m = 2 vortex solution for the κ being investigated.

Off-axis $(b \neq 0)$ collision simulations were conducted to gain new insight into vortex-vortex scattering, especially for small impact parameters and with $v_0 \approx v_0^*$. It is shown that for arbitrarily small (nonzero) impact parameters, the unstable intermediate attractor m = 2vortex decays with a κ -independent scattering angle of 135°. This was demonstrated through careful analysis of scattering angle curves $\theta_s(b)$ and their divergence away from $\theta_s = 135^\circ$ in the $v_0 \rightarrow v_0^*$ and $b \rightarrow 0$ limits. Simply put, for an appropriately fine-tuned initial velocity, an arbitrarily small impact parameter can be shown to scatter at $\theta_s = 135^\circ$. As such, this work has demonstrated the existence of a third outcome for "head-on" $(b \rightarrow 0)$ vortex collisions.

Appendix A: Dimensionless Lagrangian

The Ginzburg-Landau system is described by the following dimensionful Lagrangian containing a Maxwell field coupled to a complex scalar field in a gauge covariant way with a spontaneously broken U(1) symmetry:

$$L = -\frac{\epsilon_0 c^2}{4} F^{\mu\nu} F_{\mu\nu} - \frac{\hbar^2}{2m} g^{\mu\nu} D_\mu \phi \left(D_\nu \phi \right)^* + \alpha_B \phi^2 - \frac{\beta_B}{2} \phi^4$$
(A1)

where

$$D_{\mu}\phi = \left(\partial_{\mu} - i\frac{q}{\hbar}A_{\mu}\right)\phi,\tag{A2}$$

$$F_{\mu\nu} = \partial_{\mu}A_{\nu} - \partial_{\nu}A_{\mu}, \qquad (A3)$$

 A_{μ} is the Maxwell gauge potential, ϕ is the order parameter, and $|\phi^2|$ is the number of superconducting particles per unit volume. Following standard practice, to convert (A1) to a dimensionless Lagrangian, one converts each coordinate and field variable to a dimensionless form,

$$\hat{x}^{\mu} = \left(\frac{1}{\Lambda}\right) x^{\mu},\tag{A4}$$

$$\hat{A}_{\mu} = \left(\frac{q\xi}{\hbar}\right) A_{\mu}, \quad \text{and}$$
 (A5)

$$\hat{\phi} = \left(\frac{\beta_B}{\alpha_B}\right)^{1/2} \phi, \tag{A6}$$

where one can use the standard definitions,

$$\kappa = \frac{\Lambda}{\xi},\tag{A7}$$

$$\frac{\alpha_B}{\beta_B} = \phi_0^2,\tag{A8}$$

$$\Lambda^{-2} = \frac{q^2 \phi_0^2}{m \epsilon_0 c^2}, \quad \text{and} \tag{A9}$$

$$\xi^2 = \frac{\hbar^2}{2m\alpha_B} \tag{A10}$$

to obtain the dimensionless Lagrangian,

$$\hat{L} = -\frac{1}{4}\hat{F}^{\mu\nu}\hat{F}_{\mu\nu} - \frac{1}{2}g^{\mu\nu}\hat{D}_{\mu}\hat{\phi}\left(\hat{D}_{\nu}\hat{\phi}\right)^{*} + \frac{1}{2}\hat{\phi}^{2} - \frac{1}{4}\hat{\phi}^{4},$$
(A11)

where

$$\hat{D}_{\mu}\hat{\phi} = \left(\frac{1}{\kappa}\hat{\partial}_{\mu} - i\hat{A}_{\mu}\right)\hat{\phi}, \text{ and } (A12)$$

$$\hat{F}_{\mu\nu} = \hat{\partial}_{\mu}\hat{A}_{\nu} - \hat{\partial}_{\nu}\hat{A}_{\mu}.$$
(A13)

The Lagrangian (A11) is used throughout this paper but with the hats removed for clarity. The work by Shellard and Ruback [12] uses the Lagrangian

$$L_{\rm SR} = \frac{1}{2} \eta^{\mu\nu} \left(\partial_{\mu} - iA_{\mu} \right) \phi \left(\partial_{\nu} + iA_{\nu} \right) \phi^{*} - \frac{1}{4} F^{\mu\nu} F_{\mu\nu} - \frac{1}{8} \lambda_{\rm SR} \left(\phi \phi^{*} - 1 \right)^{2}, \quad (A14)$$

while the work by Myers et al. [14] uses the Lagrangian

$$L_{\rm MRS} = \eta^{\mu\nu} \left(\partial_{\mu} - ieA_{\mu} \right) \phi \left(\partial_{\nu} + ieA_{\nu} \right) \phi^{*} \\ -\frac{1}{4} F^{\mu\nu} F_{\mu\nu} - \frac{1}{4} \lambda_{\rm MRS} \left(\phi^{*} \phi - \sigma^{2} \right)^{2}.$$
(A15)

These two Lagrangians are physically identical to (A11), and they can all be compared to one another with the conversions in Table III. A quantity that is commonly discussed is the Ginzburg-Landau (or Abelian-Higgs) coupling parameter for noninteracting vortices that separates attractive (Type I) vortices from repulsive (Type II) vortices. Table III (bottom row) shows that $\kappa = 1/\sqrt{2}$ corresponds to $\lambda_{\rm SR} = 1$ and $\lambda_{\rm MRS} = 2e^2$ (where the convention e = 1 is usually used).

Ĺ	$L_{\rm SR}$	$L_{\rm MRS}$
$\kappa \hat{A}_{\mu}$	A_{μ}	$\sqrt{2}\sigma A_{\mu}$
$\hat{\phi}$	ϕ	$\sigma\phi$
$g_{\mu u} \ \hat{\partial}_{\mu}$	$-\eta_{\mu u}$	$-\eta_{\mu\nu}$
	∂_{μ}	$\sqrt{2}e\sigma\partial_{\mu}$
$2\kappa^2$	$\lambda_{ m SR}$	$\lambda_{ m MRS}/(2e^2)$

TABLE III. Model parameters for the Ginzburg-Landau model used in this work (\hat{L}) and how it compares to the Abelian-Higgs models of [12, 14]. Conversion from one model to another is performed by substituting values from one column with their respective values from another column.

Appendix B: Computational Methods

This appendix briefly discusses the numerical methods used in this paper. All vortex collisions were performed using a second-order implicit Crank-Nicolson finite difference scheme coded in C++ and CUDA and were run on a single NVIDIA GeForce RTX 2060 Super graphics processing unit (GPU) with 8 GB of RAM. This GPU platform was ideally suited for these calculations and the grid sizes used; all of the grid functions could be stored directly on the GPU device simultaneously (roughly 60% memory utilization for the largest, $\kappa = 80$, grids), resulting in minimal inefficiencies from moving data over the PCI-e bus.

Given the large dynamic range of length scales, where the magnetic fields change on the order of $\Lambda \approx 1$ while the scalar field changes (at a vortex) on the order of the coherence length ($\xi = 1/\kappa$), it is imperative that one use fine enough grid resolution to properly resolve the salient features of the system. This was done by maintaining a ratio of $\xi/dx > 10$ for all simulations, which led to simulations on large grids (Table I).

A common method used to determine solution quality is to monitor how well energy is conserved in the simulation over time. This is done by integrating the energy density in the spatial grid at any time and adding that to the integrated momentum flux along the boundary from the beginning of the simulation to the time of interest. The energy density of the system is given by the sum of the energy densities,

$$\rho^{kin} = \frac{1}{2\kappa^2} \left[\Pi_1^2 + \Pi_2^2 + \Phi_{1x}^2 + \Phi_{1y}^2 + \Phi_{2x}^2 + \Phi_{2y}^2 \right], (B1)$$
$$\rho^{cur} = \frac{1}{\kappa} \left[A_t \left(\phi_2 \Pi_1 - \phi_1 \Pi_2 \right) + A_x \left(\phi_2 \Phi_{1x} - \phi_1 \Phi_{2x} \right) \right]$$

$$+A_{y}\left(\phi_{2}\Phi_{1y}-\phi_{1}\Phi_{2y}\right)],$$
(B2)

$$\rho^{EM} = \frac{1}{2} \left[E_x^2 + E_y^2 + E_z^2 + B_x^2 + B_y^2 + B_z^2 \right], \quad (B3)$$

$$\rho^{mass} = \frac{1}{2} \left(\phi_1^2 + \phi_2^2 \right) \left[A_t^2 + A_x^2 + A_y^2 + A_z^2 \right], \text{ and } (B4)$$

$$\rho^{V} = -\frac{1}{2}\phi^{2} + \frac{1}{4}\phi^{4} + \rho_{0}^{V}, \qquad (B5)$$

where ρ_0^V is set such that $\rho^V = 0$ when ϕ is at the expectation value of the spontaneously broken symmetry. The

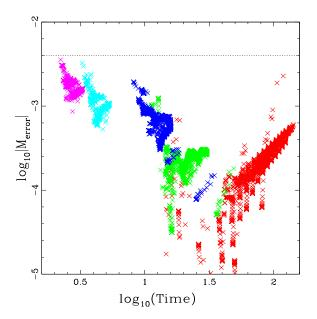


FIG. 14. Plots of final $M_{\rm error}$ all 10,867 simulations from Figs. 8, 11, and 12. Simulations with $\kappa = 1, 4, 10, 40$, and 80 are plotted in red, green, blue, cyan, and magenta, respectively. Most simulations had $M_{\rm error}$ on the order of 10^{-3} , while all simulations had $M_{\rm error} < 4 \times 10^{-3}$ (dotted line).

momentum densities of the system are given by

1

$$_{x}^{\mathrm{kin}} = -\frac{1}{\kappa^{2}} \left(\Phi_{1x} \Pi_{1} + \Phi_{2x} \Pi_{2} \right), \qquad (\mathrm{B6})$$

$$j_{y}^{\rm kin} = -\frac{1}{\kappa^{2}} \left(\Phi_{1y} \Pi_{1} + \Phi_{2y} \Pi_{2} \right), \qquad (B7)$$

$$\begin{aligned} \dot{s}_{x}^{\text{cur}} &= -\frac{1}{\kappa} \left[A_{t} \left(\phi_{2} \Phi_{1x} - \phi_{1} \Phi_{2x} \right) \right. \\ &+ A_{x} \left(\phi_{2} \Pi_{1} - \phi_{1} \Pi_{2} \right) \right], \end{aligned} \tag{B8}$$

$$j_y^{\text{cur}} = -\frac{1}{\kappa} \left[A_t \left(\phi_2 \Phi_{1y} - \phi_1 \Phi_{2y} \right) \right]$$

$$+A_y (\phi_2 \Pi_1 - \phi_1 \Pi_2)],$$
 (B9)

$$J_x = E_y D_z - E_z D_y, \tag{B10}$$

$$j_y^{\text{IM}} = E_z B_x - E_x B_z, \tag{B11}$$

$$j_x^{\text{mass}} = -(\phi_1^2 + \phi_2^2) A_x A_t$$
, and (B12)

$$j_y^{\text{mass}} = -(\phi_1^2 + \phi_2^2) A_y A_t.$$
(B13)

Figure 14 shows the final mass error,

$$M_{\rm error} = \frac{M_{\rm final} + M_{\rm radiated} - M_{\rm initial}}{M_{\rm initial}}, \qquad (B14)$$

where $M_{\rm final}$ is the integrated energy density at the end of the simulation, $M_{\rm initial}$ is the integrated energy density at t = 0, and $M_{\rm radiated}$ is the integrated outgoing momentum flux over the outer boundary of the computational domain over the entire time of the simulation. Most of the simulations conducted had final $M_{\rm error}$ between 10^{-4} and 10^{-3} . While the ratio $\xi/dx > 10$ was maintained for all simulations, the increase in v_0^* as κ increases leads to Lorentz contraction of the vortex in

lower than previous work.

the x direction by a factor of γ_0^* that reduces the effective number of grid points per vortex in the direction of motion, leading to lower effective resolution and higher final M_{error} values for larger κ . Despite this reduction in resolution, the simulations conducted here have typical mass errors that are still 1, if not 2, orders of magnitude

- J. A. Bryan, S. M. Carroll, and T. Pyne, Phys. Rev. D 50, 2806 (1994).
- [2] H. Nielsen and P. Olesen, Nuclear Physics B 61, 45 (1973).
- [3] T. W. B. Kibble, Journal of Physics A: Mathematical and General 9, 1387 (1976).
- [4] B. P. Abbott (LIGO Scientific Collaboration and Virgo Collaboration), Phys. Rev. D 97, 102002 (2018).
- [5] T. Helfer, J. C. Aurrekoetxea, and E. A. Lim, Phys. Rev. D 99, 104028 (2019).
- [6] J. J. Blanco-Pillado, K. D. Olum, and J. M. Wachter, Phys. Rev. D 100, 023535 (2019).
- [7] A. A. Abrikosov, Sov. Phys. Jet P 5, 1174 (1957).
- [8] A. A. Abrikosov, Rev. Mod. Phys. 76, 975 (2004).
- [9] D. Cribier, B. Jacrot, L. M. Rao, and B. Farnoux, Physics Letters 9, 106 (1964).
- [10] E. Bogomol'nyi, Sov. J. Nucl. Phys. (Engl. Transl.); (United States) 24, (1976).
- [11] K. Moriarty, E. Myers, and C. Rebbi, Physics Letters B 207, 411 (1988).
- [12] E. Shellard and P. Ruback, Physics Letters B 209, 262 (1988).
- [13] P. Ruback, Nuclear Physics B 296, 669 (1988).
- [14] E. Myers, C. Rebbi, and R. Strilka, Phys. Rev. D 45, 1355 (1992).
- [15] M. W. Choptuik, T. Chmaj, and P. Bizoń, Phys. Rev. Lett. 77, 424 (1996).
- [16] P. R. Brady, C. M. Chambers, and S. M. C. V. Gonçalves, Phys. Rev. D 56, R6057 (1997).
- [17] S. H. Hawley and M. W. Choptuik, Phys. Rev. D 62, 104024 (2000).
- [18] E. J. Copeland, M. Gleiser, and H.-R. Müller, Phys. Rev. D 52, 1920 (1995).
- [19] E. P. Honda and M. W. Choptuik, Phys. Rev. D 65, 084037 (2002).
- [20] M. Gleiser and M. Krackow, Phys. Rev. D 100, 116005 (2019).
- [21] C. Gundlach, Critical phenomena in gravitational collapse (review paper) (1997), arXiv:gr-qc/9712084 [gr-qc].
- [22] T. Hara, T. Koike, and S. Adachi, Renormalization group and critical behaviour in gravitational collapse (1996), arXiv:gr-qc/9607010 [gr-qc].