On analytical construction of observable functions in extended dynamic mode decomposition for nonlinear estimation and prediction

Marcos Netto, Member, IEEE, Yoshihiko Susuki, Member, IEEE, Venkat Krishnan, Senior Member, IEEE, and Yingchen Zhang, Senior Member, IEEE

Abstract—We propose an analytical construction of observable functions in the extended dynamic mode decomposition (EDMD) algorithm. EDMD is a numerical method for approximating the spectral properties of the Koopman operator. The choice of observable functions is fundamental for the application of EDMD to nonlinear problems arising in systems and control. Existing methods either start from a set of dictionary functions and look for the subset that best fits the underlying nonlinear dynamics or they rely on machine learning algorithms to "learn" observable functions. Conversely, in this paper, we start from the dynamical system model and lift it through the Lie derivatives, rendering it into a polynomial form. This proposed transformation into a polynomial form is exact, and it provides an adequate set of observable functions. The strength of the proposed approach is its applicability to a broader class of nonlinear dynamical systems, particularly those with nonpolynomial functions and compositions thereof. Moreover, it retains the physical interpretability of the underlying dynamical system and can be readily integrated into existing numerical libraries. The proposed approach is illustrated with an application to electric power systems. The modeled system consists of a single generator connected to an infinite bus, where nonlinear terms include sine and cosine functions. The results demonstrate the effectiveness of the proposed procedure in off-attractor nonlinear dynamics for estimation and prediction; the observable functions obtained from the proposed construction outperform methods that use dictionary functions comprising monomials or radial basis functions.

Index Terms—Extended dynamic mode decomposition, EDMD, Koopman spectral analysis, Lie derivative, nonlinear estimation and prediction, observable function, polynomialization.

I. INTRODUCTION

OOPMAN operator theory (KOT) and associated numerical methods [1] are promising for system identification [2], state estimation [3], stability assessment [4], and control [5] of nonlinear dynamical systems. The increasing interest in the applications of KOT to systems and control is primarily because of two of its characteristics: i) it does not rely on any model—from beginning to end, numerical methods based on KOT are truly data driven, yet they are supported by a mathematical foundation anchored on the spectral theory of dynamical systems [1]; and ii) linear and *nonlinear* modes are

M. Netto, V. Krishnan, and Y. Zhang are with the Power Systems Engineering Center, NREL, Golden, CO 80401, USA. Y. Susuki is with the Department of Electrical and Information Systems, Osaka Prefecture University, Osaka 599-8531, and JST, PRESTO, 4-1-8 Honcho, Kawaguchi, Saitama 332-0012, Japan. M. Netto is supported by the Director's Postdoctoral Fellowship under the Laboratory Directed Research and Development program at NREL. Y. Susuki is supported in part by JST, PRESTO Grant No. JP-MJPR1926. V. Krishnan is supported by the U.S. Department of Energy, Office of Electricity, Grant No. DE-OE0000876. Corresponding author: marcos.netto@nrel.gov.

captured, although the numerical methods rely exclusively on linear algebra. In simple words, these outstanding characteristics can be explained by the fact that the Koopman operator is a linear, infinite-dimensional operator that acts on functions. In principle, any measured quantity of a dynamical system can be expressed as a function of its state variables, x, hereafter referred to as an observable function, g(x). See, e.g., [1] for a formal exposition of this topic.

A great deal of progress has been made in devising numerical methods that provide a finite-dimensional approximation to the infinite-dimensional Koopman operator. Extended dynamic mode decomposition (EDMD) [6] is an example of a powerful numerical method tailored to this purpose; see [7] for a study on the convergence of EDMD to the Koopman operator. EDMD is, however, sensitive to the set of observable functions provided as input [8]; finding the right set of observable functions, e.g., a set of observable functions that yields a Koopman invariant subspace [9], is nontrivial and an unsolved problem. Although there is an increase in the number of applications based on EDMD, very few researchers have tackled the fundamental challenge of choosing the right set of observable functions. One strategy is to start from a large set of dictionary functions and apply a sparse regression penalty on the number of functions selected to approximate the dynamics of the underlying system [10]. Another strategy is to use neural networks to "learn" the observable functions [8], [11]–[13]. These strategies have found success in a broad range of complex problems where data are abundant and state-space models are scarce or nonexistent. A question that always plagues these strategies is how well the discovered mapping describes the underlying system dynamics beyond sampled trajectories. This is a challenging question to answer with limited to no access to a model. On the other hand, for real engineering systems, state-space models are often available in systems and control. Although in certain cases the uncertainty in the parameters is large, the structure of the model is known. In this context, for a given set of observable functions, one can optimize the approximated spectral properties of the Koopman operator, in particular the Koopman eigenfunctions [14]. But the selection of observable functions is particularly challenging if the statespace model contains nonlinear terms given by nonpolynomial functions and the underlying dynamical system has multiple fixed points [9]. Note that the Carleman linearization [15] is limited to polynomial vector fields.

The challenge in selecting observable functions is very well

explained in [16], wherein time derivatives of the underlying nonlinear dynamical system are used to approximate Koopman operators in the vicinity of fixed points. The rationale of using time derivatives essentially is that of a Taylor series expansion, except that one replaces the nonlinear terms obtained from the time derivatives by observable functions, and then proceeds on the expansion. Note that the lifting of dynamical systems containing terms such as $\sin x$ and $\cos x$ by using time derivatives has no closure; hence, the set of observable functions obtained by using the method proposed in [16] needs to be truncated at a certain point. The problem of selecting a set of observable functions to obtain a linear embedding for engineering systems with known model structure that is representative of the entire domain of attraction has not been addressed before. Moreover, a method that provides a closed set of observables functions is nonexistent; these are the main contributions of this letter. We start by noticing that a broad class of dynamical systems [3], [17]-[19] comprise elementary nonlinear functions, such as $\sin x$, $\cos x$, e^x , $\frac{x}{b+x}$, and compositions of these elementary functions; and that dynamical systems that fall into this class can be put into a polynomial form by lifting the original system to a space of higher dimension. The lifting procedure, originally proposed in [20], relies on Lie derivatives. We show that this embedding, referred to as polynomialization, makes EDMD more effective for the aforementioned class of dynamical systems. This letter is intended to set the direction for others working on the problem of selecting observable functions. Additionally, we envision the numerical illustration in Section IV to serve as a benchmark problem and solution that researchers could use to compare their choice of observable functions against.

II. PRELIMINARIES

A. Koopman Operator Theory [1]

Let an autonomous dynamical system evolving on a finite, n-dimensional manifold \mathbb{X} be:

$$\dot{\boldsymbol{x}}(t) = \boldsymbol{f}(\boldsymbol{x}(t)), \tag{1}$$

for continuous time $t \in \mathbb{R}$, where $x \in \mathbb{X}$ is the state, and $f: \mathbb{X} \to T\mathbb{X}$ (tangent bundle of \mathbb{X}) is a nonlinear vector-valued function. In what follows, we introduce the Koopman operator for continuous time systems. Let g(x) be a scalar-valued function defined in \mathbb{X} , such that $g: \mathbb{X} \to \mathbb{C}$. The function g is referred to as an *observable function*. The space of observable functions is $\mathcal{F} \subseteq C^0$, where C^0 denotes all continuous functions. Note that the choice of \mathcal{F} is discussed in [1]. The Koopman operator, denoted by \mathcal{K}_t , is a linear, infinite-dimensional operator that acts on g in the following manner, $\mathcal{K}_t g := g \circ S_t$, where:

$$oldsymbol{S}_t: \mathbb{X} o \mathbb{X}; \ x(0) o x(t) = x(0) + \int_0^t oldsymbol{f}(oldsymbol{x}(au)) d au \qquad (2)$$

is called the *flow*. The *Koopman eigenvalues*, λ , and *Koopman eigenfunctions*, $\phi(x)$, of (1) are such that:

$$\mathcal{K}_t \phi_i = e^{\lambda_i t} \phi_i, \quad i = 1, ..., \infty, \tag{3}$$

where $\lambda_i \in \mathbb{C}$, and $\phi_i \in \mathcal{F}$ is nonzero. Now, consider a vector-valued function, $g: \mathbb{X} \to \mathbb{C}^q$. If all elements of g lie within the span of the Koopman eigenfunctions, then:

$$g(x(t)) = \sum_{i=1}^{\infty} \phi_i(x(t)) v_i = \sum_{i=1}^{\infty} \phi_i(x(0)) v_i e^{\lambda_i t}, \quad (4)$$

where $v_i \in \mathbb{C}$ are referred to as *Koopman modes* [1].

B. Extended Dynamic Mode Decomposition [6]

Consider pairs of snapshots of the system state variables, $\{\boldsymbol{x}_{k-1}, \boldsymbol{x}_k\}, \ k=1,...,m$, as sampled data of continuous flows, i.e., under a sampling period Δt , we have $x_k=x(k\Delta t)$. The data matrices are defined as $\boldsymbol{X}_0=[\boldsymbol{x}_0\ldots\boldsymbol{x}_{m-1}],\ \boldsymbol{X}_1=[\boldsymbol{x}_1\ldots\boldsymbol{x}_m],$ where $\boldsymbol{X}_0,\boldsymbol{X}_1\in\mathbb{R}^{n\times m}$. The vector of observable functions is defined as $\boldsymbol{g}(\boldsymbol{x}_k):=[g_1(\boldsymbol{x}_k)\ldots g_q(\boldsymbol{x}_k)]^\mathsf{T},$ where $\boldsymbol{g}:\mathbb{R}^n\to\mathbb{R}^q,\ q\geq n$. Also, the matrices of observables are defined as $\boldsymbol{G}_0=[\boldsymbol{g}(\boldsymbol{x}_0)\ldots\boldsymbol{g}(\boldsymbol{x}_{m-1})],$ $\boldsymbol{G}_1=[\boldsymbol{g}(\boldsymbol{x}_1)\ldots\boldsymbol{g}(\boldsymbol{x}_m)],$ where $\boldsymbol{G}_0,\boldsymbol{G}_1\in\mathbb{R}^{q\times m}.$ A finite-dimensional approximation to the Koopman operator is estimated as follows:

$$K = G_1 G_0^{\dagger}, \tag{5}$$

where G_0^{\dagger} denotes the Moore-Penrose pseudoinverse of G_0 , and $K \in \mathbb{R}^{q \times q}$. The eigenvalues $\mu \approx e^{(\lambda \cdot \Delta t)}$ of K provide an approximation to the Koopman eigenvalues, whereas an approximation to the Koopman eigenfunctions is given by:

$$\phi\left(\boldsymbol{x}_{k}\right)\approx\boldsymbol{L}\boldsymbol{g}\left(\boldsymbol{x}_{k}\right),$$
 (6)

where \boldsymbol{L} contains the left eigenvectors of \boldsymbol{K} , and $\phi\left(\boldsymbol{x}_{k}\right)=\left[\phi_{1}\left(\boldsymbol{x}_{k}\right)\dots\phi_{q}\left(\boldsymbol{x}_{k}\right)\right]^{\mathsf{T}}$. Finally, to recover the Koopman modes for the full set of state variables $\boldsymbol{g}\left(\boldsymbol{x}_{k}\right)=\boldsymbol{x}_{k}$, let the projection matrix, $\boldsymbol{P}\in\mathbb{R}^{n\times q}$, be a matrix defined such that $\boldsymbol{x}_{k}=\boldsymbol{P}\boldsymbol{g}\left(\boldsymbol{x}_{k}\right)$. From (6), we have that $\boldsymbol{g}\left(\boldsymbol{x}_{k}\right)=\boldsymbol{L}^{-1}\phi\left(\boldsymbol{x}_{k}\right)$, and thus, $\boldsymbol{x}_{k}=\boldsymbol{P}\boldsymbol{g}\left(\boldsymbol{x}_{k}\right)=\boldsymbol{P}\boldsymbol{L}^{-1}\phi\left(\boldsymbol{x}_{k}\right)$. Hence, an approximation to the Koopman modes is provided by the column vectors of $\boldsymbol{U}=\boldsymbol{P}\boldsymbol{L}^{-1},\,\boldsymbol{U}\in\mathbb{C}^{n\times q}$, and:

$$\boldsymbol{x}_{k} \approx \sum_{i=1}^{q} \phi_{i}\left(\boldsymbol{x}_{k}\right) \boldsymbol{v}_{i} = \sum_{i=1}^{q} \phi_{i}\left(\boldsymbol{x}_{0}\right) \boldsymbol{v}_{i} \mu_{i}^{k}.$$
 (7)

Eq. (7) is a finite truncation of (4) under the sampling.

III. CONSTRUCTION OF OBSERVABLE FUNCTIONS

This section contains the main contribution of this letter. Let $\mathbb{X} \subseteq \mathbb{R}^n$ in the continuous time system (1). In what follows, we drop the time index, t, for simplicity. We are interested in the case where the nonlinear functions, f(x), can be written as a linear combination of elementary functions, $h(x) \in \mathcal{F}$ —that is, if we consider the i-th state variable:

$$\dot{x}_i = c_{00} + c_0^\mathsf{T} x + c_1 h_1(x) + \dots + c_r h_r(x),$$
 (8)

where c_0^{T} denotes the transpose of c_0 . The elementary functions include $\sin x$, $\cos x$, e^x , and $\frac{x}{b+x}$, as well as compositions of these elementary functions. Note that because of the composition of functions, these elementary functions encompass a broad class of models encountered in engineering, making this approach well-suited to applications of KOT. Indeed, mathematical models of many engineering systems can be written in the form of (8)—including models of ion channels [17], semiconductor devices [18], and power systems [3], [19]—thereby motivating the search for a state-inclusive Koopman observable space [21]. The following procedure was proposed in [20] as part of a model order reduction method, and it was

TABLE I

I RANSFORMATIONS FOR UNIVARIATE ELEMENTARY FUNCTIONS						
Elementary function	New variable(s)	New differential equation(s)				
$h(x) = e^x$	$z = e^x$	$\dot{z} = e^x \dot{x} = z \dot{x}$				
$h(x) = \frac{1}{b+x}$	$z = \frac{1}{b+x}$	$\dot{z} = -\frac{1}{(b+x)^2}\dot{x} = -z^2\dot{x}$				
$h(x) = \ln x$	$z_1 = \ln x$	$\dot{z} = x^{-1}\dot{x} = z_2\dot{x}$				
	$z_2 = x^{-1}$	$\dot{z}_2 = -x^{-2}\dot{x} = -z_2^2\dot{x}$				
$h(x) = \sin x$	$z_1 = \sin x$	$\dot{z}_1 = (\cos x)\dot{x} = z_2\dot{x}$				
	$z_2 = \cos x$	$\dot{z}_2 = (-\sin x)\dot{x} = -z_1\dot{x}$				

TABLE II EXAMPLES OF POLYNOMIALIZATION OF SYSTEMS GIVEN BY COMPOSITION OF ELEMENTARY FUNCTIONS

Original system	New variables	Lifted system
$\dot{x} = \frac{1}{1 + e^{-x}}$		$\dot{x}=z_2$
	$z_1 = e^{-x}$	$\dot{z}_1 = -e^{-x} \frac{1}{1+e^{-x}} = -z_1 z_2$
	$z_2 = \frac{1}{1+z_1}$	$ \dot{z}_1 = -e^{-x} \frac{1}{1+e^{-x}} = -z_1 z_2 \dot{z}_2 = -\frac{1}{(1+z_1)^2} (-z_1 z_2) = z_1 z_2^3 $
$\dot{x} = x \cos x$		$\dot{x} = z_2$
	$z_1 = \cos x$	$\dot{z}_1 = -\sin x(x\cos x) = -z_2 z_3 = -z_1 z_4$
	$z_2 = xz_1$	$\dot{z}_2 = x\cos x\cos x - x^2\sin x\cos x$
		$=z_1z_2-z_2z_4$
	$z_3 = \sin x$	$\dot{z}_3 = \cos x (x \cos x) = z_1 z_2$
	$z_4 = xz_3$	$\dot{z}_4 = x\cos x\sin x + x^2\cos x\cos x$
		$= z_2 z_3 + z_2^2 = z_1 z_4 + z_2^2$

recently applied in the context of system identification on a lifted space [22]. For each elementary function, $h_i(x)$,

- 1) Introduce a new variable $z_i = h_i(\mathbf{x})$.
- 2) Replace $h_i(x)$ by z_i in the original equations.
- 3) Add $\dot{z}_i = \frac{\partial h_i(x)}{\partial x} f$ in the set of original equations.

The equation added in Step 3 is the Lie derivative of z_i with respect to f. Note that the Lie derivative is a Koopman generator in terms of the vector field f. The resulting lifted system is as follows:

$$\dot{x}_i = c_{00} + \boldsymbol{c}_0^\mathsf{T} \boldsymbol{x} + c_1 z_1 + \dots + c_r z_r,$$
 (9)

$$\dot{z}_i = \mathcal{L}_f h_i(\boldsymbol{x}),\tag{10}$$

where $\mathcal{L}_{f}h_{i}(x) = \frac{\partial h_{i}(x)}{\partial x_{1}}\dot{x}_{1} + \cdots + \frac{\partial h_{i}(x)}{\partial x_{n}}\dot{x}_{n}$. Table I shows examples of transformations for univariate elementary functions, and the following remarks are in order:

- 1) x^{-1} can be removed from the new differential equations by introducing another new variable, $y = x^{-1}$.
- 2) There are elementary functions that need to be handled by adding two new variables, e.g., $\sin x$.

Now, for compositions of elementary functions, i.e., h(x) = $(h_1 \circ h_2)(\boldsymbol{x}) = h_1(h_2(\boldsymbol{x})),$ proceed as follows:

- 1) Introduce new variables $z_1 = h_1(\mathbf{x})$ and $z_2 = h_2(z_1)$.
- 2) Replace $h_2(h_1(\boldsymbol{x}))$ by z_2 in the original equations. 3) Add $\dot{z}_1 = \frac{\partial h_1(\boldsymbol{x})}{\partial z} \boldsymbol{f}$ and $\dot{z}_2 = \frac{\partial h_2(z_1)}{\partial z_1} \dot{z}_1$ in the set of

Two examples of polynomialization involving the composition of elementary functions are given in Table II, from which two remarks are in order:

- 1) Elementary functions that need to be handled by adding two new variables must be considered.
- 2) Polynomialization is not a unique transformation, as is clear from the second example.

The polynomial system resulting from the previous procedure often contains terms of third and higher order; these terms can always be eliminated by defining an additional set of observable functions and by subsequently applying the lifting procedure once more. Finally, a quadratic-linear system can be obtained. Upon completion of the polynomialization, we select the state variables, along with the obtained new variables, as observable functions in the EDMD, i.e., $\{x_1, ..., x_n, z_1, z_2, ...\}$. This choice of observable functions is justified by the fact that polynomialization is an exact transformation, from the original state space to a higher dimension space; therefore, the lifted representation serves as a weak canonical form of the original system, given its nonuniqueness.

IV. NUMERICAL RESULTS

KOT is gaining momentum in the power system community [23]. Power systems are chosen as test systems in this work because they have multiple attractors, and their model contains sine and cosine functions. Consider:

$$\dot{\delta} = \omega, \qquad \dot{\omega} = c_{00} + c_0 \omega + c_1 \cos \delta + c_2 \sin \delta. \tag{11}$$

Details of the power system model (11) are provided in Appendix A, and its phase portrait is shown in Fig. 1a. Trajectories with starting point (δ_0, ω_0) in the lattice $\delta =$ $(-0.50:0.25:0.50), \omega = (-1.00:0.25:1.00),$ are sampled at each $\Delta t = 0.005$ second. This sampling rate is consistent with the available technology for power system measurement devices—namely, phasor measurement units. The lattice is indicated in Fig. 1a by the blue rectangle centered at the origin, and it contains 45 starting points, thereby leading to 45 sampled trajectories. Note that all the trajectories in the lattice are in a linear region of the state space. We record the initial 0.8 second of each trajectory, thereby leading to 160 samples per trajectory. These trajectories are used to compute EDMD.

Now, define $z_1 := \delta$, $z_2 := \omega$, $z_3 := \sin \delta$, and $z_4 := \cos \delta$. By applying the procedure outlined in Section III, we have:

$$\dot{z}_1 = z_2, \qquad \dot{z}_2 = c_{00} + c_0 z_2 + c_1 z_4 + c_2 z_3,
\dot{z}_3 = \mathcal{L}_f \sin \delta = z_2 z_4, \ \dot{z}_4 = \mathcal{L}_f \cos \delta = -z_2 z_3,$$
(12)

and (12) contains only monomials in z. The lifted dynamical system in z suggests the use of the following observable functions, $\begin{bmatrix} z_1 & z_2 & z_3 & z_4 & z_2z_3 & z_2z_4 \end{bmatrix}^\mathsf{T}$, which yields:

$$\mathbf{q} = \begin{bmatrix} \delta \ \omega \ \sin \delta \ \cos \delta \ \omega \sin \delta \ \omega \cos \delta \end{bmatrix}^{\mathsf{T}}. \tag{13}$$

We compute EDMD using the observable functions given by (13), which we refer to as EDMD-Lie. Additionally, for comparison, we compute EDMD with other sets of observable functions that have been widely used in the literature. In what follows, EDMD-pN denotes the case where all monomials of the state variables up to degree N are used. For example, in the case of EDMD-p3, $\mathbf{g} = [\delta \omega \delta \omega \delta^2 \omega^2 \delta^2 \omega \delta \omega^2 \delta^3 \omega^3]^{\mathsf{T}}$. We consider using all monomials of the state variables up to degrees 2, 3, and 4, respectively denoted by EDMDp2, EDMD-p3, and EDMD-p4. Further, the use of radial basis functions is also common in the literature. EDMDrbfN denotes the case where the state variables, (δ, ω) , plus N-2 thin-plate spline radial basis functions with center at x_c are used [14]; hence, $g(x) = ||x - x_c||^2 \log(||x - x_c||)$. We consider two cases with radial basis functions. The first case, EDMD-rbf6, is designed to have the same size of the Lie lifted system. This will allow us to make a fair comparison between EDMD-Lie and the case where radial basis functions

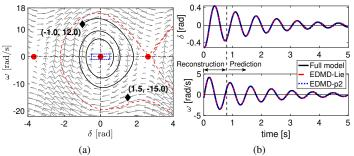


Fig. 1. (a) Phase portrait of (11). The symbol \bullet denotes fixed points, and \blacklozenge denotes initial states (δ_0, ω_0) for cases 1–2 in Fig. 2. The dashed line --- delineates the attractor. The dotted line --- rectangle centered at the origin indicates the region where trajectories were sampled to compute the EDMD. (b) Example of a trajectory starting at $(\delta_0, \omega_0) = (-0.50, -0.75)$, i.e., within the sampled region surrounding the fixed point (0,0) where trajectories were sampled to compute the EDMD. The system mode is mildly damped, $\mu_{\rm true} = -0.5000 \pm j 8.8503$, $f_{\rm true} = 1.4086$ Hz, and $\xi_{\rm true} = 5.6406\%$.

are used. The second case, EDMD-rbf19, is designed to exploit the maximum possible number of radial basis functions before the Koopman Kalman filter (KKF) [3], [24] in Section IV-B becomes unobservable. As mentioned in Section IV-B, the KKF relies on measurements of real and reactive power acquired at the generator terminal. For the single-machine infinite-bus system, the rank of the measurement matrix of the KKF turns deficient beyond the 19 canonical variables defined by the radial basis functions.

We define three criteria to assess the performance of the EDMD in approximating the Koopman operator:

- 1) Accuracy in the estimation of principal eigenvalues.
- 2) Accuracy in the prediction of unknown trajectories.
- 3) Number of observable functions.

These criteria are used in what follows. By linearizing (11) around the fixed point, (0,0), and by computing the eigenvalues of the obtained Jacobian matrix, one finds a pair of complex-conjugate eigenvalues, $\mu_{\text{true}} = -0.5000 \pm j8.8503$, associated with the linear mode of frequency, $f_{\text{true}} = 1.4086$ Hz, and damping ratio, $\xi_{\text{true}} = 5.6406$ %. For comparison, the eigenvalues estimated through EDMD with different sets of observable functions are shown in Table III. The pairs of complex-conjugate eigenvalues associated with the linear mode, referred to as principal eigenvalues, are shaded in blue. Note that the principal eigenvalues are well approximated in all cases; however, although estimating the linear mode with good numerical accuracy is important, this is only part of the information needed to represent the entire domain of attraction through the approximated Koopman tuples, $\{\lambda, \phi, v\}$.

A. Reconstruction and Prediction of Known Trajectories for a Single-Machine Infinite-Bus System

To further assess the performance of the EDMD with different sets of observable functions, we use the approximated Koopman tuples to reconstruct known trajectories. By *known trajectories*, we mean trajectories given as inputs to the EDMD algorithm. In Fig. 1b, we show the results obtained with EDMD-Lie and EDMD-p2. We omit the results obtained with other sets of observable functions because they are quantitatively and qualitatively similar to EDMD-Lie. We

TABLE III
THROUGH EDMD WITH DIFFERENT SETS O

EIGENV	ALUES ESTIMATED THROUGH EDMD WITH DIFFERENT SETS OF
OBSE	RVABLE FUNCTIONS (PRINCIPAL EIGENVALUES ARE SHADED)
EDMD	F: 1

EDMD	Eigenvalues
Lie	$0.0529 -0.5134 \pm j \cdot 8.7623 -3.5394 \pm j \cdot 17.7558$
	-5.4014
p2	$-0.5011 \pm j8.7504$ $-0.9950 \pm j17.4716$ -1.0048
p3	$-0.4943 \pm j8.8511$ $-0.9961 \pm j17.4634$ -1.0095
	$-1.4837 \pm j26.1940$ $-1.4938 \pm j8.6778$
p4	$-0.4949 \pm j8.8487 -0.9734 \pm j17.6953 -1.0001$
	$-1.4782 \pm j26.1682$ $-1.5271 \pm j8.6792$ $-1.9806 \pm j34.9201$
	$-1.9844 -2.0156 \pm j17.3382$
rbf6	$-0.2218 \pm j1.3005$ $-0.5059 \pm j8.7427$ $-1.2829 \pm j14.2659$
rbf19	-0.0463 $-0.4976 \pm j8.7607$ $-1.2354 \pm j19.2201$
	$-2.4783 \pm j1.8160 -6.9312 \pm j11.6575 -7.7604 \pm j26.8570$
	$-9.1463 \pm j20.7501 - 12.7618 \pm j51.9406 - 16.5766 \pm j93.1681$
	$-31.6343 \pm j42.8542$

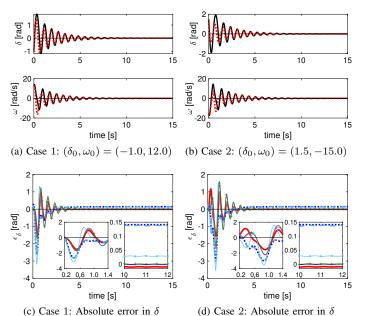


Fig. 2. Example of trajectories starting near the stability boundary.

TABLE IV STATISTICS OF THE ERRORS IN δ AND ω ASSOCIATED WITH CASES 1–2 SHOWN IN FIG. 2 (THE LEAST ERROR IS SHADED)

		EDMD					
Case	Statistics	Lie	p2	р3	p4	rbf6	rbf19
1	$\max \epsilon_{\delta}$	1.5096	2.6313	2.6418	3.1758	1.7058	1.6560
	$\max \epsilon_{\omega}$	14.6195	23.8467	21.9599	32.1051	12.8223	12.9307
	$\sum \epsilon_{\delta}/1e2$	2.2946	5.9485	5.9178	3.8145	2.9216	3.1676
	$\sum \epsilon_{\omega}/1e3$	2.1780	6.4989	5.4375	4.0880	2.3849	2.6352
2	$\max \epsilon_{\delta}$	1.5572	3.0010	3.0463	3.5522	2.2549	2.1697
	$\max \epsilon_{\omega}$	12.7739	29.5142	26.7154	36.9509	16.5962	16.7258
	$\sum \epsilon_{\delta}/1e2$	3.0947	6.9762	7.1406	4.7190	3.8288	4.1487
	$\sum \epsilon_{\omega}/1e3$	2.6237	8.2182	6.9028	5.8950	3.1748	3.4745

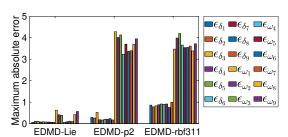


Fig. 3. Maximum absolute error in the prediction of a strongly nonlinear trajectory for each of the 18 system state variables. The error in δ is in [rad], while the error in ω is in [rad/s].

observe that these trajectories do not pose any challenge to the EDMD, independent of the choice of observable functions, because they are in a linear region of the state space. In this case, however, it is difficult to assess whether the EDMD is performing well or simply overfitting the a priori known input data.

B. Prediction of Strongly Nonlinear, Unknown Trajectories for a Single-Machine Infinite-Bus System

In theory, the Koopman operator is valid in the entire domain of attraction; hence, the approximation of the Koopman operator via EDMD should provide the means to predict, with good numerical accuracy, any trajectory in the same domain of attraction for which the EDMD was computed. This is when the choice of observable functions plays a key role—for example, it will directly affect the transient stability analysis of electric power grids. We use the approximated Koopman tuples to predict trajectories that start far from the fixed point and are strongly nonlinear. Further, these trajectories are not used as inputs to the EDMD in the first place. This test will reveal how well the Koopman tuples approximated by the EDMD are representative of the entire domain of attraction. Four trajectories are selected, with initial states indicated by • in Fig. 1a. The Koopman tuples estimated through the EDMD are used to design a robust KKF [3], [24], with real and reactive power measured at the generator terminal. Figs. 2a-2b compare the trajectory obtained with the KKF design with EDMD-Lie versus the full nonlinear model, (11), for each selected starting point. To avoid making the plot too crowded, Figs. 2a-2b do not show the trajectories obtained with the KKF design using other sets of observable functions; instead, we calculate the absolute error in δ and ω for each case and present their statistics in Table IV. Also, the absolute error in δ is shown in Figs. 2c-2d. Table III shows that EDMD-Lie is less accurate in the estimation of principal eigenvalues. On the other hand, Table IV and Fig. 2 show that EDMD-Lie has overall better performance, indicating that the proposed analytical approach to ascertain observable functions captures the system dynamics well enough to predict unforeseen scenarios. In this illustration, the availability of the system model enabled us to make an informed decision on the selection of observable functions. Further, EDMD-Lie yields less observable functions than EDMD-p3, EDMD-p4, and EDMD-p19, thereby providing a computational advantage.

C. Prediction of Strongly Nonlinear, Unknown Trajectories for a Multimachine Power System

Now, consider the New England 39-bus test system [25]. Following the proposed analytical construction, the observable functions are given by:

$$\begin{split} \boldsymbol{g} &= [\delta_{\ell} \ \omega_{\ell} \ \omega_{\ell} \sin \delta_{\ell} \ \omega_{\ell} \cos \delta_{\ell} \ \cos \delta_{\ell} \cos \delta_{p} \ \sin \delta_{\ell} \sin \delta_{p} \\ & \sin \delta_{\ell} \cos \delta_{p} \ \cos \delta_{\ell} \sin \delta_{p} \ \sin \delta_{\ell} \cos \delta_{p} \omega_{\ell} \end{split}$$

 $\cos\delta_\ell\sin\delta_p\omega_\ell$ $\cos\delta_\ell\cos\delta_p\omega_\ell$ $\sin\delta_\ell\sin\delta_p\omega_\ell]^\mathsf{T},$ (27) for $\ell=\{1,...,9\},$ $p=\{1,...,9\},$ and $p\neq\ell;$ and Generator 10 is taken as a reference. The resulting multimachine power system of 18 state variables is lifted by 468 observable functions using EDMD-Lie, 190 observable functions using EDMD-p2, and 311 observable functions using EDMD-rbf311. In this

case, EDMD-p3 (EDMD-p4) leads to 1,330 (7,315) observable functions and renders the KKF unobservable. This is because in the design of the filter, we assume that the following measurements are collected at the terminal of each generator: voltage phasor, current phasor, and real and reactive power. This assumption is consistent with the measurements provided by phasor measurement units. The available measurement set imposes a restriction on the number of observable functions that can be used. Moreover, the choice of observable functions also affects observability. Apart from the difference in the measurement set, the numerical simulation of the New England test system follows exactly the same strategy applied to the singlemachine infinite-bus system. That is, 45 trajectories sampled in a linear region of the state space are recorded for 0.8 second, thereby leading to 160 samples per trajectory. These trajectories are used to compute the EDMD. Then, tests are performed on another set of trajectories sampled in a strongly nonlinear region of the state space. Note that the latter is not used to compute the EDMD. The accuracy in the prediction of a strongly nonlinear trajectory for each of the 18 state variables is shown in Fig. 3. In all tested cases, we observe that EDMD-Lie consistently outperforms EDMD-p2 and EDMD-rbf311.

V. CONCLUSIONS AND FUTURE WORK

We provide an analytical method to select the observable functions to perform extended dynamic mode decomposition of nonlinear dynamics. This method is particularly attractive for dynamical systems where elementary nonlinear functions are beyond polynomial nonlinearities. The proposed method can be applied to a broad class of nonlinear dynamical systems encountered in many engineering fields. We demonstrate numerically that the proposed analytical method outperforms existing alternatives—that is, the use of monomials of order 2, 3, and 4, as well as the use of radial basis functions—in predicting strongly nonlinear trajectories.

The application of the proposed method to control systems is ongoing research and of particular interest to power system models of increased complexity and size, including wind turbine models and their data-driven control. Given that there are Lie bracket-based guarantees for convergence of nonlinear controllers [26], this paper—by connecting the Koopman operator to Lie algebra—might be able to generate mathematical guarantees for the identification and control performance of controllable nonlinear systems using the proposed observable functions. A theoretical investigation of the interplay between the Koopman eigenfunctions and the basis obtained by polynomialization is also an interesting direction for future research.

Appendix A

SINGLE-MACHINE INFINITE-BUS SYSTEM

Consider a synchronous generator represented by model 0.0, also referred to as the classical generator model:

$$\dot{\delta} = \omega - \omega_s,\tag{14}$$

$$M\dot{\omega} + (D/\omega_s)(\omega - \omega_s) = P_m - P_e, \tag{15}$$

connected to an infinite bus as in Fig. 4. In (14)–(15), δ is the electrical angle related to the rotor mechanical angle, ω is the angular velocity of the revolving magnetic field, $\omega_s=120\pi$

is the synchronous angular velocity of the revolving magnetic field, $M = 20/\omega_s$ is the inertia constant, D = 10 is the damping constant, P_m is the mechanical power, and P_e is the electrical power.

 \overline{E} Gen.

Fig. 4. One-line diagram of the single-machine infinite-bus system adapted from Example 2.3 in [27]. \overline{V}_1 , \overline{V}_2 are complex-valued voltage phasors in nodes 1 and 2, respectively. P(Q) is the real (reactive) power injected into holde 1. R, X, and X'_d are parameters. We choose R=0.05, X=0.30, $V_1=1.05$, $V_2=1.00$, P=0.80, and $X'_d=0.20$, all values in per unit. Let $\overline{Y}=Ye^{j\gamma}=G+jB=\frac{1}{R+jX}$. Then:

Let
$$\overline{Y} = Ye^{j\gamma} = G + jB = \frac{1}{B+iX}$$
. Then:

$$\overline{S} = P + jQ = \overline{V}_1 \overline{I}^* = V_1^2 Y (\cos \gamma - j \sin \gamma) - V_1 V_2 Y [\cos (\theta_1 - \gamma) + j \sin (\theta_1 - \gamma)],$$
 (16)

where \overline{I}^* denotes the complex-conjugate of the current phasor injected into node 1. Then:

$$P = \text{Re}\left\{\overline{S}\right\} = V_1^2 Y \cos \gamma - V_1 V_2 Y \cos (\theta_1 - \gamma) = V_1^2 G - V_1 V_2 G \cos \theta_1 - V_1 V_2 B \sin \theta_1.$$
 (17)

By substituting the values of V_1 , V_2 , G, and B into (17), and solving for P = 0.8, one obtains $\theta_1 = 0.2243$. Then:

$$\overline{I} = (\overline{V}_1 - \overline{V}_2) \overline{Y} = 0.7718e^{j0.0640}.$$

 $\overline{E} = Ee^{j\delta} = \overline{V}_1 + jX'_d\overline{I} = 1.0854e^{j0.3651}.$

Let $\overline{S}_e = P_e + jQ_e$ and $\overline{Y}_{eq} = G_{eq} + jB_{eq} = \frac{1}{R+j(X+X_d')}$ Following (16)–(17), we obtain $P_e = E^2 G_{eq} - E V_2 G_{eq} \cos \delta$ $EV_2B_{eq}\sin\delta$. Then:

$$\dot{\delta} = \omega - \omega_s,\tag{18}$$

$$M\dot{\omega} + a_1 \left(\omega - \omega_s\right) = a_2 + a_3 \cos \delta + a_4 \sin \delta,\tag{19}$$

where $a_1 = (D/\omega_s), a_2 = P_m - E^2 G_{eq}, a_3 = EV_2 G_{eq}$ $a_4 = EV_2B_{eq}$, and the fixed point $(\delta_0, \omega_0) = (0.3651, 2\pi f)$. Now, to shift the fixed point to the origin, let $\delta = x_1 + \delta_0$ and $\omega = x_2 + \omega_0$. Then:

$$\dot{x}_1 = x_2 + \omega_0 - \omega_s = x_2$$

$$M\dot{x}_2 + a_1 (x_2 + \omega_0 - \omega_s) = a_2 + a_3 \cos x_1 \cos \delta_0$$

 $-a_3 \sin x_1 \sin \delta_0 + a_4 \sin x_1 \cos \delta_0 + a_4 \sin \delta_0 \cos x_1.$

Thus, $\dot{x}_1 = x_2$, $\dot{x}_2 = c_{00} + c_0 x_2 + c_1 \cos x_1 + c_2 \sin x_1$, and $c_{00} = a_2/M$, $c_0 = -a_1/M$, $c_1 = (a_3 \cos \delta_0 + a_4 \sin \delta_0)/M$, $c_2 = (a_4 \cos \delta_0 - a_3 \sin \delta_0)/M$. Note that the fixed point is now $(x_{1_0}, x_{2_0}) = (0, 0)$. By substituting values, $c_{00} =$ 21.3649, $c_0 = -1$, $c_1 = -21.3649$, and $c_2 = -78.5772$.

REFERENCES

- [1] A. Mauroy, I. Mezić, and Y. Susuki (Editors), The Koopman Operator in Systems and Control: Concepts, Methodologies, and Applications. Cham, Switzerland: Springer Nature Switzerland AG, 2020.
- A. Mauroy and J. Goncalves, "Koopman-Based Lifting Techniques for Nonlinear Systems Identification," IEEE Transactions on Automatic Control, vol. 65, no. 6, pp. 2550-2565, 2020.
- [3] M. Netto and L. Mili, "A Robust Data-Driven Koopman Kalman Filter for Power Systems Dynamic State Estimation," IEEE Transactions on Power Systems, vol. 33, no. 6, pp. 7228-7237, 2018.
- [4] A. Mauroy and I. Mezić, "Global Stability Analysis Using the Eigenfunctions of the Koopman Operator," IEEE Transactions on Automatic Control, vol. 61, no. 11, pp. 3356-3369, 2016.
- M. Korda and I. Mezić, "Optimal construction of Koopman eigenfunctions for prediction and control," IEEE Transactions on Automatic Control, pp. 1-1, 2020.

- [6] M. O. Williams, I. G. Kevrekidis, and C. W. Rowley, "A Data-Driven Approximation of the Koopman Operator: Extending Dynamic Mode Decomposition," Journal of Nonlinear Science, vol. 25, no. 6, pp. 1307-1346, 2015.
- [7] M. Korda and I. Mezić, "On Convergence of Extended Dynamic Mode Decomposition to the Koopman Operator," Journal of Nonlinear Science, vol. 28, no. 2, pp. 687-710, 2018.
- S. E. Otto and C. W. Rowley, "Linearly Recurrent Autoencoder Networks for Learning Dynamics," SIAM Journal on Applied Dynamical Systems, vol. 18, no. 1, pp. 558-593, 2019.
- S. L. Brunton, B. W. Brunton, J. L. Proctor, and J. N. Kutz, "Koopman invariant subspaces and finite linear representations of nonlinear dynamical systems for control," PLOS ONE, vol. 11, no. 2, pp. 1-19, 02 2016.
- [10] S. L. Brunton, J. L. Proctor, and J. N. Kutz, "Discovering governing equations from data by sparse identification of nonlinear dynamical systems," Proceedings of the National Academy of Sciences, vol. 113, no. 15, pp. 3932-3937, 2016.
- Q. Li, F. Dietrich, E. M. Bollt, and I. G. Kevrekidis, "Extended dynamic mode decomposition with dictionary learning: A data-driven adaptive spectral decomposition of the Koopman operator," Chaos, vol. 27, no. 10, p. 103111, 2017.
- [12] B. Lusch, J. N. Kutz, and S. L. Brunton, "Deep learning for universal linear embeddings of nonlinear dynamics," Nature Communications, vol. 9, no. 1, p. 4950, 2018.
- E. Yeung, S. Kundu, and N. Hodas, "Learning deep neural network representations for Koopman operators of nonlinear dynamical systems," in 2019 American Control Conference (ACC), 2019, pp. 4832-4839.
- [14] M. Korda and I. Mezić, "Linear predictors for nonlinear dynamical systems: Koopman operator meets model predictive control," Automatica, vol. 93, pp. 149 - 160, 2018.
- K. Kowalski and W.-H. Steeb, Nonlinear Dynamical Systems and Carleman Linearization. World Scientific, 1991.
- [16] G. Mamakoukas, M. Castano, X. Tan, and T. D. Murphey, "Local Koopman operators for data-driven control of robotic systems," in Robotics: Science and Systems, 2019, p. 54.
- D. Sigg, "Modeling ion channels: Past, present, and future," Journal of General Physiology, vol. 144, no. 1, pp. 7-26, 06 2014.
- T. Grasser, T.-W. Tang, H. Kosina, and S. Selberherr, "A review of hydrodynamic and energy-transport models for semiconductor device simulation," Proceedings of the IEEE, vol. 91, no. 2, pp. 251-274, 2003.
- [19] M. Netto, Y. Susuki, and L. Mili, "Data-Driven Participation Factors for Nonlinear Systems Based on Koopman Mode Decomposition," IEEE Control Systems Letters, vol. 3, no. 1, pp. 198-203, 2019.
- C. Gu, "QLMOR: A Projection-Based Nonlinear Model Order Reduction Approach Using Quadratic-Linear Representation of Nonlinear Systems," IEEE Transactions on Computer-Aided Design of Integrated Circuits and Systems, vol. 30, no. 9, pp. 1307-1320, 2011.
- [21] C. A. Johnson and E. Yeung, "A Class of Logistic Functions for Approximating State-Inclusive Koopman Operators," in 2018 Annual American Control Conference (ACC), 2018, pp. 4803-4810.
- E. Qian, B. Kramer, B. Peherstorfer, and K. Willcox, "Lift & Learn: Physics-informed machine learning for large-scale nonlinear dynamical systems," Physica D: Nonlinear Phenomena, vol. 406, p. 132401, 2020.
- [23] Y. Susuki, I. Mezić, F. Raak, and T. Hikihara, "Applied Koopman operator theory for power systems technology," Nonlinear Theory and Its Applications, IEICE, vol. 7, no. 4, pp. 430-459, 2016.
- M. Netto and L. Mili, "Robust Koopman Operator-based Kalman Filter for Power Systems Dynamic State Estimation," in 2018 IEEE Power and Energy Society General Meeting (PESGM), 2018, pp. 1-5.
- [25] Y. Susuki and I. Mezić, "Nonlinear Koopman Modes and Coherency Identification of Coupled Swing Dynamics," IEEE Transactions on Power Systems, vol. 26, no. 4, pp. 1894-1904, 2011.
- G. Mamakoukas, M. A. MacIver, and T. D. Murphey, "Feedback synthesis for underactuated systems using sequential second-order needle variations," The International Journal of Robotics Research, vol. 37, no. 13-14, pp. 1826-1853, 2018.
- P. M. Anderson and A. A. Fouad, *Power System Control and Stability*, 2nd ed. Wiley, 2002.