Gamma and neutron radiation from condensed matter

Boris I. Ivlev Instituto de Física, Universidad Autónoma de San Luis Potosí, San Luis Potosí, 78000 Mexico

Different electron states in atom are proposed. The states are bound to the electrostatic field of atomic nucleus cut off on its size. These relativistic states are singular and thus non-physical. Under a macroscopic acceleration of the atom the singularity is cut off and during the acceleration the states become physical with the binding energy in the $10\,MeV$ range. Electron transitions to these anomalous states result in gamma radiation. It arises from a non-radioactive matter influenced by a macroscopic perturbation providing the atomic acceleration. This is not nuclear energy. Those high energy electron transitions can also activate nuclear degrees of freedom resulting in neutron emission. The electron-photon interaction displaces the singularity at various positions also leading to its cut off and thus to a physical state. The heavy cloud of virtual photons assists this anomalous state and its spontaneous creation is impossible. Nature allows the anomalous neutron (anomalous electron bound to proton), which exhibits itself as a stable and neutral Bose particle, of approximately neutron mass and size, carrying non-zero baryon and lepton numbers.

PACS numbers: 03.65.Pm, 03.70.+k, 21.10.Ft

Keywords: wave equations, singularity, gamma radiation

I. INTRODUCTION

Properties of electron in the electrostatic field of atomic nucleus are described in textbooks [1, 2]. Solutions of the Dirac equation in harmonic potential are investigated in [3–6]. It seems unlikely to add something different to these fields.

The singular solution, which is $\psi \sim 1/r$ at small r, of the Schrödinger equation $(-\nabla^2/2m + U - E)\psi = 0$ does not exist even formally since it requires the artificial source $\delta(\mathbf{r})$ in the right-hand side. Analogously the singular Coulomb potential does not exist without a point charge (Sec. II A).

A quite different situation may be in relativistic quantum mechanics [2]. The electrostatic nucleus field on short distance $U(r) \simeq U(0) + U''(0)r^2/2$ is finite since it is cut off by the nuclear radius. When the electron energy ε compensates $U(0) \pm m \sim -10 \, MeV$, in the Dirac equation one spinor can be singular, proportional to $1/U''(0)r^2$. This anomalous solution of the Dirac equations formally exists since the singularity is of algebraic origin. However this solution is non-physical because of the singularity (Sec. II B).

Under a macroscopic perturbation in condensed matter an atom can move with the velocity $\dot{\boldsymbol{\xi}}(t)$. The related macroscopic displacement $\boldsymbol{\xi}(t)$ results in the potential U(R), where $\boldsymbol{R} = \boldsymbol{r} - \boldsymbol{\xi}$. In the frame, displaced with $\boldsymbol{\xi}$, the modified form $U''(0)R^2/2 + i\dot{\boldsymbol{\xi}}\cdot\nabla$ (with the electron drag term) is not zero at R=0. This way the singularity disappears and the resulting anomalous state becomes temporarily physical, when the atom acceleration $\dot{\boldsymbol{\xi}}(t)$ is sufficiently large. The binding energy of the state is in the 10~MeV range. Electron transitions to that anomalous state are accompanied by gamma radiation in the same energy range. This is not nuclear energy. The phenomenon corresponds to the different aspect of high energy physics (Sec. III).

The electron, releasing $\sim 10\,MeV$, can also activate the degrees of freedom related to nucleus deformation like in fission. In this process the total energy balance allows a neutron emission. The phenomenon resembles neutron emission caused by high energy electrons colliding the nucleus [7] (Sec. IV). Nuclear reactions under macroscopic perturbations in condensed matter look paradoxical.

The experiments on high voltage discharge in air [8, 9] revealed the gamma and neutron radiations in the $10\,MeV$ range. This amount exceeded the energy directly acquired by each particle in the experiment. With this directly acquired energy nuclear reactions were impossible. Thus the observed radiations came from "nothing" since this phenomena contradicted known fundamental interactions [10]. In experiments [8, 9] it was a small power station producing $100\,J/s$ from "nothing", in the form of $10\,MeV$ radiation, during $10\,ns$ within one discharge event (Sec. V A).

In Ref. [11] shock waves, caused by the electric explosion of titanium foils in liquids, resulted in changes of concentration of chemical elements. Results of [12] are in agreement with those obtained in [11]. These phenomena are impossible without high energy effects (Sec. VB).

The neutron emission, caused by the mechanical stress, was reported in [13, 14]. See also discussions and criticism of [14] in [15, 16] (Sec. VC).

In the experiments [8, 9, 11–14] the paradoxical high energy processes are compatible with the electron transitions to the anomalous states.

A generic phenomenon of the $10\,MeV$ quanta radiation is expected to occur, when the ions of a relatively low energy in a beam or a high-current glow discharge collide a target. This is a surprising difference between the energy scales (Sec. V D).

In the phenomenon of sonoluminescence the surface of the collapsing bubble collides atoms of the gas inside it [17–19]. The atoms acquire the velocity $\dot{\xi} \sim 10^3 m/s$ pro-

viding conditions for anomalous states on the nuclei of the gas atoms. The expected electromagnetic radiation constitutes a different (anomalous) mechanism of sonoluminescence, which is not underlain by a mechanical energy transfer from the moving bubble surface to the gas inside. In the anomalous mechanism heating of the gas in the bubble is expected to be accompanied by high-energy (in the $10\,MeV$ range) electromagnetic radiation (Sec. VB).

When the nucleus is at rest $(\dot{\xi} = 0)$, the anomalous state is singular and thus stays apart from any physical process. However this state can be a basis for formation of physical one if the singularity would be cut off somehow.

The electric field \mathcal{E} keeps the total potential $U(0) + U''(0)r^2/2 - e\mathcal{E} \cdot \mathbf{r}$ quadratic but with the shifted argument defining the new singularity position. This points to "vibrations" of the singularity position in space under fluctuations of the electric field (electron-photon interaction in quantum electrodynamics (QED)). Such process results in smearing of the singularity on the certain radius δ and thus the state becomes physical (Sec. VI B).

The roots of the resulting state are the bare singularity and the interaction with photons. Perturbation theory is useless to study how these things jointly play the leading role. The radius δ is like order parameter incorporated in QED (Sec. VI E). This order parameter is an additional degree of freedom, which can fluctuate itself.

That strong coupling state, assisted by a heavy cloud of virtual photons, is localized inside the atomic nucleus. It is non-singular and with the binding energy in the $10\,MeV$ range. The state is additional to the usual atomic ones and does not exist in its bare form. A spontaneous creation of this subnuclear state is impossible since it is separated by a non-transparent energy barrier. The energy of the barrier comes from the photons to be converted into the heavy cloud (Sec. VI G).

The unexpected issue is that nature allows the particle, which can be referred to as anomalous neutron. It is the proton, assisted by the electron in the subnuclear state. This compound particle exhibits itself as a stable and neutral Bose particle, of approximately neutron mass and size, carrying non-zero baryon and lepton numbers. Spontaneous creation of anomalous neutron is impossible. However, if anomalous neutrons exist in the universe they can be observed in experiments.

The mass of free neutron exceeds the proton mass by approximately 2.53 electron masses. The free neutron has the half-life of 14 minutes decaying to proton, electron, and anti-neutrino. In the anomalous neutron the electron is not "amalgamated" with the proton by anti-neutrino emission. The anomalous neutron can be treated as an atom of $10^{-15}m$ size.

II. SINGULAR ANOMALOUS STATES

In this section singular solutions of the Dirac equation are revealed.

One starts with the Dirac equation for electron in the standard representation, when the total bispinor consists of two spinors $\Phi(\mathbf{r},t)$ and $\Theta(\mathbf{r},t)$ [2]. The central potential well U(r) is supposed to satisfy the condition of harmonic oscillator $U(r) \simeq U(0) + U''(0)r^2/2$ at $r \to 0$. An atomic electron is acted by the nucleus electrostatic field produced by the electric charge Ze. The nuclear charge density is supposed to be spherically symmetric and homogeneously distributed within the sphere of the radius r_N [20]. In this case

$$U(r) = \begin{cases} -Ze^2/r, & r_N < r \\ -3Ze^2/2r_N + \lambda r^2, & r < r_N, \end{cases}$$
 (1)

where $\lambda = Ze^2/2r_N^3$. The radiative correction to the Coulomb field (due to vacuum polarization) $(2e^2/3\pi\hbar c)\ln(0.24\hbar/mcr)$ [2] is negligible at $r \sim r_N$. As shown below, short distances are mainly significant, whereas an influence of other atomic electrons is minor.

For deuteron (Z=1) the nuclear radius is $r_N \simeq 2.14 \times 10^{-15} m$ and $U(0) = -3Ze^2/2r_N \simeq -1.009\,MeV$. For oxygen 16 O (Z=8) the nuclear radius is $r_N \simeq 2.7 \times 10^{-15} m$ and $U(0) \simeq -6.4\,MeV$. For iron 56 Fe (Z=26) the nuclear radius is $r_N \simeq 3.73 \times 10^{-15} m$ and $U(0) \simeq -15.0\,MeV$. For xenon 131 Xe (Z=54) the nuclear radius is $r_N \simeq 4.78 \times 10^{-15} m$ and $U(0) \simeq -24.4\,MeV$. For lead 207 Pb (Z=82) the nuclear radius is $r_N \simeq 5.49 \times 10^{-15} m$ and $U(0) \simeq -32\,MeV$. For thorium 228 Th (Z=90) the nuclear radius is $r_N \simeq 5.75 \times 10^{-15} m$ and $U(0) \simeq -33\,MeV$. This nucleus, with the half-life of 1.92 years, emits α -particle.

The Dirac equation has the form [2]

$$\left\{ \gamma^0 \left[i \frac{\partial}{\partial t} - U(r) \right] + i \boldsymbol{\gamma} \cdot \nabla - m \right\} \psi(\boldsymbol{r}, t) = 0, \quad (2)$$

where the bispinor ψ and γ -matrices are

$$\psi = \begin{pmatrix} \Phi \\ \Theta \end{pmatrix}, \quad \boldsymbol{\gamma} = \begin{pmatrix} 0 & \boldsymbol{\sigma} \\ -\boldsymbol{\sigma} & 0 \end{pmatrix}, \quad \boldsymbol{\gamma}^0 = \begin{pmatrix} 1 & 0 \\ 0 & -1 \end{pmatrix}.$$
 (3)

Here σ is the Pauli matrix and $\hbar = c = 1$. For the spinor eigenfunction $\Phi(\mathbf{r}, t) = \Phi_{\varepsilon}(\mathbf{r}) \exp(-i\varepsilon t)$ and analogously $\Theta(\mathbf{r}, t)$

$$[\varepsilon - U(r)] \Phi_{\varepsilon} + i\boldsymbol{\sigma} \cdot \nabla \Theta_{\varepsilon} = m\Phi_{\varepsilon} \tag{4}$$

$$[\varepsilon - U(r)] \Theta_{\varepsilon} + i\boldsymbol{\sigma} \cdot \nabla \Phi_{\varepsilon} = -m\Theta_{\varepsilon}. \tag{5}$$

The spinor $\Theta_{\varepsilon}(\mathbf{r})$ from (5) is expressed through $\Phi_{\varepsilon}(\mathbf{r})$

$$\Theta_{\varepsilon} = -\frac{i\boldsymbol{\sigma} \cdot \nabla \Phi_{\varepsilon}}{\varepsilon - U + m} \tag{6}$$

and substituted into (4). The result is

$$-\nabla^2 \Phi_{\varepsilon} - \frac{\nabla U}{\varepsilon - U + m} \cdot (\nabla \Phi_{\varepsilon} - i\boldsymbol{\sigma} \times \nabla \Phi_{\varepsilon}) + m^2 \Phi_{\varepsilon} = (\varepsilon - U)^2 \Phi_{\varepsilon}.$$
 (7)

The form (7) can be conveniently used for obtaining the non-relativistic limit, when the energies $E = \varepsilon - m$ and U(r) are small compared to m. In this case the term with ∇U is small ($\sim 1/c^2$ in the physical units) and Eq. (7) turns into the conventional Schrödinger equation for the spinor function Φ_{ε} [1]

$$-\frac{1}{2m}\nabla^2\Phi_{\varepsilon} + U(r)\Phi_{\varepsilon} = E\Phi_{\varepsilon}.$$
 (8)

A. Origin of the singularity

There is another way to reduce Eqs. (4) and (5) to an equation for one spinor. One should express Φ_{ε} from (4) and substitute into Eq. (5). This way an unusual feature of the solution is revealed. It follows that

$$\Phi_{\varepsilon}(\vec{r}) = -\frac{i\boldsymbol{\sigma} \cdot \nabla \Theta_{\varepsilon}(\boldsymbol{r})}{\varepsilon - U(r) - m} \tag{9}$$

and the equation for the spinor Θ_{ε} , if to introduce the function $q(r) = \varepsilon - U(r) - m$, is

$$-\nabla^2 \Theta_{\varepsilon} + \frac{\nabla q}{q} \cdot (\nabla \Theta_{\varepsilon} - i\boldsymbol{\sigma} \times \nabla \Theta_{\varepsilon}) + m^2 \Theta_{\varepsilon} = (\varepsilon - U)^2 \Theta_{\varepsilon}.$$
(10)

The spinor Θ_{ε} is chosen isotropic. This choice is possible since $\nabla q(\boldsymbol{\sigma} \times \nabla \Theta_{\varepsilon})$ is proportional to the orbital momentum $\boldsymbol{r} \times (-i\nabla)$ that is zero c-number for isotropic state. See also Sec. II D. Since U(r) is also isotropic, there is no term $\boldsymbol{\sigma} \times \nabla \Theta_{\varepsilon}$ in (10) and this equation takes the form

$$-\frac{q}{r^2}\frac{\partial}{\partial r}\left(\frac{r^2}{q}\frac{\partial\Theta_{\varepsilon}}{\partial r}\right) + m^2\Theta_{\varepsilon} = (\varepsilon - U)^2\Theta_{\varepsilon}.$$
 (11)

At $\varepsilon = \varepsilon_b$, where $\varepsilon_b = U(0) + m$, at small r the function $q(r) \simeq -\lambda r^2$. On these distances it can be two solutions of Eq. (11), $\Theta_{\varepsilon_b} \sim 1$ and $\Theta_{\varepsilon_b} \sim r$. On large distances these solutions turn into two waves $\exp(\pm ir\sqrt{\varepsilon_b^2-m^2})/r$. That is the solution $\Theta_{\varepsilon_b}(r)$ is not singular at r=0. Contrary, $\Phi_{\varepsilon_b} \sim 1/r^2$ is singular as follows from (9). Thus there exists the formal singular solution of the Dirac equation. This bare (no influence of electromagnetic interaction) anomalous state is an exact result.

Note that the singular solution 1/r of the equation $\nabla^2 1/r = 0$ does not exist even formally since it requires the artificial source $4\pi\delta(\mathbf{r})$ in the right-hand side. In contrast, in our case the singularity is of algebraic origin.

B. Singular states

Above statements are detailed below. At $r \ll r_N$ one can use the approximation $q(r) \simeq -U''(0)(r^2 - r_0^2)/2$, where the classical turning point r_0 is determined by $r_0^2 = 2(\varepsilon - \varepsilon_b)/U''(0)$. The energy ε is well below -m.

Suppose the energy ε to be very close to ε_b so that r_0 is much less than r_N . In Eq. (11) there is the singularity at $r = r_0$. At $(r - r_0) \ll r_0$ it should be $\partial \Theta_{\varepsilon} / \partial r \sim (r - r_0)$ to compensate this singularity. As follows from (9) and the estimate of the terms in (11), at $r \ll r_N$

$$\Phi_{\varepsilon} = \frac{2im}{3} (\boldsymbol{\sigma} \cdot \boldsymbol{r}) c_0, \tag{12}$$

$$\Theta_{\varepsilon} = \left[1 + \frac{mU''(0)}{3} \int_{0}^{r} r_{1}(r_{1}^{2} - r_{0}^{2}) dr_{1} \right] c_{0}, \quad (13)$$

where c_0 is a constant spinor. On large distance there are two waves $\exp(\pm ir\sqrt{\varepsilon^2 - m^2})/r$. The form, with the asymptotics (12) and (13), is a part of the solution corresponding to the usual continuous spectrum at $\varepsilon < -m$.

Eq. (11) has another solution besides (13). On small distances it can be found from the condition $(r^2/q)\partial\Theta_{\varepsilon}/\partial r = \text{const.}$ When $r_0 \ll r_N$, it reads

$$\frac{\partial \Theta_{\varepsilon}}{\partial r} = \frac{r^2 - r_0^2}{r^2} c_b,\tag{14}$$

where c_b is a constant spinor. If $\varepsilon \neq \varepsilon_b$ (that is $r_0 \neq 0$), the part r_0^2/r^2 does not exist even formally. As mentioned above, it requires the artificial δ -source as in the equation $\nabla^2 1/r = -4\pi\delta(\mathbf{r})$. This is similar to electrodynamics, when a point charge supports the singular Coulomb potential.

Therefore besides the usual continuous spectrum at $\varepsilon < -m$, there exists the separate state with the energy ε_b . This anomalous state is not physical due to the singularity $\Phi_{\varepsilon_b} \sim 1/r^2$ but nevertheless it is a formal solution of the Dirac equation. This is true since that singularity is of algebraic origin (zero denominator in (9)) but not due to a direct solution of a differential equation requiring the artificial δ -source. That singular state can be treated as a limiting case of the non-singular one (Sec. II E).

Two Dirac spinors have the form

$$\Phi(\mathbf{r},t) = -\frac{i(\mathbf{\sigma} \cdot \mathbf{r})\Theta_{\varepsilon_b}'(r)}{r[U(0) - U(r)]} \exp(-it\varepsilon_b), \quad (15)$$

$$\Theta(\mathbf{r}, t) = \Theta_{\varepsilon_b}(r) \exp(-it\varepsilon_b). \tag{16}$$

The differential equation

$$-\frac{\partial}{\partial r} \left[\frac{r^2}{U(0) - U(r)} \frac{\partial \Theta_{\varepsilon_b}}{\partial r} \right] = r^2 \left[2m + U(0) - U(r) \right] \Theta_{\varepsilon_b}$$
(17)

follows from (11). One can show after a little algebra that on short distances the total solution of (17) consists of two independent parts expanded in even and odd powers of r

$$\Theta_{\varepsilon_b}(r) = \left(1 + \frac{m\lambda}{6}r^4 + \dots\right)c_0 + r\left(1 + \frac{m\lambda}{10}r^4 + \dots\right)c_b.$$
(18)

On large distance there are free particle solutions $\sin(r\sqrt{\varepsilon_b^2 - m^2})/r$ and $\cos(r\sqrt{\varepsilon_b^2 - m^2})/r$. Here the Coulomb phases [2], proportional in physical units to

$$\int_0^r \frac{dr_1}{\hbar c} U(r_1),\tag{19}$$

are omitted.

The part with c_0 is the usual state of the continuous spectrum with the energy ε_b . This part coincides with (13) at $r_0 = 0$. The anomalous part with the spinor c_b ,

$$c_b = \begin{pmatrix} c_1 \\ c_2 \end{pmatrix}, \tag{20}$$

corresponds to (14) at $r_0 = 0$. c_b is defined by (44). Otherwise it is impossible to choose the isotropic $\Theta_{\varepsilon_b}(r)$.

Eq. (17) has two solutions, conventional and anomalous, which are two parts in (18) at small r. It follows from (15) and (16) for the anomalous state b

$$\Phi_{\varepsilon_b} = \frac{i\boldsymbol{\sigma} \cdot \boldsymbol{r}}{r^3} \frac{r_N^2}{U(0)} c_b \begin{cases} -3, & r \ll r_N \\ \beta_1 r p_b \sin(r p_b + \beta_2), & r_N \ll r \end{cases}$$
(21)

$$\Theta_{\varepsilon_b} = c_b \begin{cases} r, & r \ll r_N \\ (\beta_1 r_N^2 / r) \cos(r p_b + \beta_2), & r_N \ll r \end{cases}$$
 (22)

where $\varepsilon_b = U(0) + m$, $p_b = \sqrt{\varepsilon_b^2 - m^2}$, and c_b is a constant spinor to be specified from an additional condition. In the physical units the length scale $1/p_b \sim r_N \hbar c/Ze^2$. We consider $m \ll U(0)$. The parameters $\beta_{1,2}$ are determined by the exact solution of (17) to match two asymptotics. Strictly speaking, the crossover of two asymptotics in (21) and (22) occurs at $r < r_N$ but we do not consider here these details.

The anomalous level $\varepsilon_b = U(0) + m$ corresponds to the singular function Φ_{ε_b} . This is the electron-like level since it joins the set of levels around $\varepsilon = m$ under an adiabatic reduction of the potential U(r).

Eqs. (6) and (9) are of the same type differing by sings of mass. One can say the same about the pair (7) and (10). Thus one can apply the above formalism to Eqs. (6) and (7). This allows to conclude about the identical state with the energy $\varepsilon_a = U(0) - m$ and the wave number $p_a = \sqrt{\varepsilon_a^2 - m^2}$. For the anomalous state a

$$\Phi_{\varepsilon_a} = c_a \begin{cases} r, & r \ll r_N \\ (\alpha_1 r_N^2 / r) \cos(r p_a + \alpha_2), & r_N \ll r \end{cases}$$
 (23)

$$\Theta_{\varepsilon_a} = \frac{i\boldsymbol{\sigma} \cdot \boldsymbol{r}}{r^3} \frac{r_N^2}{U(0)} c_a \begin{cases} -3, & r \ll r_N \\ \alpha_1 r p_a \sin(r p_a + \alpha_2), & r_N \ll r \end{cases}$$
(24)

The level $\varepsilon_a = U(0) - m$ corresponds to the singular function Θ_{ε_a} . The levels b and a, additional to the conventional continuous spectrum, are shown in Fig. 1.

The obtained anomalous forms exist as formal mathematical solutions of the Dirac equation. Due to the singularities they are non-physical and should be disregarded if we remain in frameworks of Dirac quantum mechanics.

Note that the transition from the time variable in (2) to the energy variable ε in (4) and (5) is not influenced by the singularity in the coordinate space.

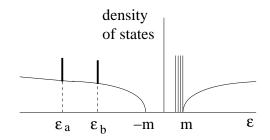


FIG. 1: Positive $(m < \varepsilon)$ and negative $(\varepsilon < -m)$ continuous spectra. The usual discrete levels in the Coulomb field U(r) are shown by thin vertical lines below the energy $\varepsilon = m$. Two anomalous levels, additional to the conventional continuous set, have the energies $\varepsilon_b = U(0) + m$ and $\varepsilon_a = U(0) - m$.

The charge density is given by the expression [2]

$$n = e\psi^*\gamma^0\gamma^0\psi = e(\Phi^*\Phi + \Theta^*\Theta). \tag{25}$$

In Dirac quantum mechanics [2] the density of electric current is

$$\mathbf{j} = e\psi^*\gamma^0\gamma\psi = e(\Phi^*\boldsymbol{\sigma}\Theta + \Theta^*\boldsymbol{\sigma}\Phi). \tag{26}$$

One can rotate the space to get one component of the spinor (20) to be zero. Each state, a or b, is degenerated double with j=1/2, m=1/2 ($c_2=0$) and j=1/2, m=-1/2 ($c_1=0$). Here j is a quantum number of the total angular momentum.

C. Different types of nuclear potential

The condition of isotropic potential U(r) is not a crucial aspect. When $U(r) - U(0) \sim \alpha x^2 + \beta y^2 + z^2$ close to the minimum of U(r), the spinor

$$\Theta_{\varepsilon_h} = r \left[a(\theta, \varphi) + i \boldsymbol{b}(\theta, \varphi) \cdot \boldsymbol{\sigma} \right] + \dots \tag{27}$$

is also expanded in odd powers of r as in (18). Forms of the spinor functions $a(\theta,\varphi)$ and $\boldsymbol{b}(\theta,\varphi)$ follow from (10). As in the isotropic case, the spinor Θ_{ε_b} is smooth but $\Phi_{\varepsilon_b} \sim 1/[U(0)-U(\boldsymbol{r})]$ is also proportional to $1/r^2$. The energy ε_b has the same form as above. In the isotropic case $(\alpha=\beta=1)$ a=1 and $\boldsymbol{b}=0$ as in Eq. (18).

For a model of the Dirac harmonic oscillator $U(r) = m\Omega^2 r^2/2$ [3–6] the results of Sec. IIB are also valid. In this case the anomalous levels are $\varepsilon_{b,a} = \pm m$.

When the nucleus is proton, the nuclear charge density $\rho(r)$ is linear at small r [21] and hence the nuclear electrostatic potential satisfies the condition $[U(r) - U(0)] \sim r^3$ at small r. Eqs. (15) - (17) are valid for this situation. Analogously to (18), at $r \ll r_N$ two solutions of (17) are

$$\Theta_{\varepsilon_b}(r) = \left[1 + \frac{mU'''(0)}{45}r^5 + \dots\right]c_4 + r^2(1 + \dots)c_5. (28)$$

The anomalous term with c_5 leads to $\Phi \sim 1/r^2$ (15) as before. At $r_N \ll r$ the solution is (22) but with a

different phase. Analogously the singular solution exists for neutron, where in the core region the charge density is similar to proton [21]. We return to this case in Sec. VII.

One can conclude that the singular solution, proportional to $1/r^2$, of the Dirac equation exists in a nucleus with a real distribution of charge density.

D. Full set of singular states

For the central potential U(r) one can easily reformulate the problem (4) and (5) in terms of spherical spinors [2]. In this method

$$\Phi_{j,l,m} = f(r)\Omega_{jlm}, \quad \Theta_{j,l,m} = (-1)^{(1+l-l')/2}g(r)\Omega_{jl'm},$$
(29)

where $l = j \pm 1/2$ and l' = 2j - l. The spherical spinors are expressed through spherical harmonics $Y_{lm}(\theta, \varphi)$ [1]

$$\Omega_{l+1/2,l,m} = \frac{1}{\sqrt{2j}} \begin{pmatrix} \sqrt{j+m} Y_{l,m-1/2} \\ \sqrt{j-m} Y_{l,m+1/2} \end{pmatrix}, \quad (30)$$

$$\Omega_{l-1/2,l,m} = \frac{1}{\sqrt{2j+2}} \begin{pmatrix} -\sqrt{j-m+1} Y_{l,m-1/2} \\ \sqrt{j+m+1} Y_{l,m+1/2} \end{pmatrix}. \quad (31)$$

Eqs. (29) - (31) define the set of 2j + 1 states at each total angular momentum j.

The functions in Eqs. (29) satisfy the equations [2]

$$\left[\varepsilon - U(r) - m\right]f + g' + \frac{1 - \kappa}{r}g = 0 \tag{32}$$

$$\left[\varepsilon - U(r) + m\right]g - f' - \frac{1+\kappa}{r}f = 0, \qquad (33)$$

where

$$\kappa = \begin{cases} -(l+1), & j = l+1/2\\ l, & j = l-1/2 \end{cases}$$
 (34)

For the states b (with the energy ε_b) in Sec. II B Eqs. (32) and (33) take the forms

$$q(r)f + g' + \frac{1-\kappa}{r}g = 0,$$
 (35)

$$[2m + q(r)]g - f' - \frac{1+\kappa}{r}f = 0.$$
 (36)

Let us consider the case l = j + 1/2 in (34). The function $q(r) \simeq -\lambda r^2$ at small r and Eqs. (35) and (36) turn to

$$2m\lambda f = \frac{1}{r^2} \frac{\partial}{\partial r} \left(r^2 \frac{\partial f}{\partial r} \right) - \frac{l(l+1)}{r^2} f, \qquad (37)$$

$$2m\lambda r^2 g = \frac{\partial^2 g}{\partial r^2} - \frac{(l-1)(l-2)}{r^2} g. \tag{38}$$

The solutions at small r are

$$f^{(0)}(r) = \frac{m}{j+1} r^{1/2-j}, \quad g^{(0)}(r) = r^{j-1/2}.$$
 (39)

and

$$f^{(s)}(r) = \frac{1}{r^{3/2+j}}, \quad g^{(s)}(r) = \frac{\lambda}{2-2j}r^{3/2-j}.$$
 (40)

The solution (39) is conventional. The solution (40) is anomalous. It makes sense at l=1 (j=1/2) and l=2 (j=3/2), when $g^{(s)}(r)$ is not singular. The accompanying singularity of $f^{(s)}(r)$ is of algebraic origin. This is explained in Sec. II E. Thus the anomalous form (40), at j=1/2,3/2, is a formal solution, despite it is non-physical, of the Dirac equation. At large r the wave functions behave similar to the asymptotics (21) - (22) and (23) - (24).

The states, studied in Sec. II B, relate to j=1/2 ($\kappa=l=1$). In this case (38) is an analogue of Eq. (17) at small r. One can directly check that at small r the solutions of (37) and (38) are

$$f^{(s)}(r) = \frac{1}{r^2} \left(1 + \frac{m\lambda}{2} r^4 + \dots \right), \quad j = \frac{1}{2}, \quad (41)$$

$$g^{(s)}(r) = \lambda r \left(1 + \frac{m\lambda}{10} r^4 + \dots \right).$$
 (42)

It follows from Eqs. (29) - (31) that, for the anomalous state b, at small r the wave functions are

$$\Phi_{1/2,1,m} = \frac{i(\boldsymbol{\sigma} \cdot \boldsymbol{r})}{\lambda r^3} \frac{\partial \Theta_{1/2,1,m}(r)}{\partial r}, \quad \Theta_{1/2,1,m}(r) = rc_b(m).$$
(43)

This is equivalent to (15) and (16) and the expansion (18). The spinor $c_b(m)$ has the form

$$c_b(1/2) = -\frac{\lambda}{\sqrt{4\pi}} \begin{pmatrix} 1\\0 \end{pmatrix}, \quad c_b(-1/2) = -\frac{\lambda}{\sqrt{4\pi}} \begin{pmatrix} 0\\1 \end{pmatrix}$$
(44)

Thus the formalisms of Sec. II B and Sec. II D (for j = 1/2) lead to the same results.

Analogously one can consider the angular momentum l=j-1/2 in (34) corresponding to the anomalous state $a~(\varepsilon=\varepsilon_a)$. In this case $g^{(s)}\sim 1/r^{3/2+j}$ and $f^{(s)}\sim r^3g^{(s)}$ is non-singular at j=1/2,3/2.

E. Algebraic origin of the singularity

At $\varepsilon = \varepsilon_b$ and $r/r_N \ll \sqrt{m/U(0)}$ the Dirac equations (4) - (5) have the form (dropping the indices)

$$\lambda r^2 \Phi = i \boldsymbol{\sigma} \cdot \nabla \Theta \tag{45}$$

$$2m\Theta = -i\boldsymbol{\sigma} \cdot \nabla \Phi. \tag{46}$$

This is the first order differential equation for bispinor, which can be reduced to the fourth order equation for one function. Thus the solution is split to two ones corresponding to two different equations of the second order.

The first solution is obtained by exclusion of Θ in (45) - (46). The bispinor and the equation for each component

of the spinor Φ are

$$\psi^{(0)} = \begin{pmatrix} \Phi^{(0)} \\ -\left(i\boldsymbol{\sigma} \cdot \nabla\Phi^{(0)}\right)/2m \end{pmatrix}, \quad \frac{1}{2m} \nabla^2 \Phi^{(0)} = \lambda r^2 \Phi^{(0)}. \tag{47}$$

This Schrödinger equation has the conventional solution (12) at small r. That equation does not have the second (singular) solution $\Phi^{(0)} = (i\boldsymbol{\sigma} \cdot \boldsymbol{r}/r^3)c_b$ because it should be supported by the artificial term $\boldsymbol{\sigma} \cdot \nabla \delta(\boldsymbol{r})$. Analogously the singular Coulomb potential does not exist without a point charge.

The second solution is obtained by exclusion of Φ in (45) - (46). The bispinor and the equation for each component of the isotropic $\Theta(r)$ are

$$\psi^{(s)} = \begin{pmatrix} \left(i\boldsymbol{\sigma} \cdot \nabla\Theta^{(s)}\right)/\lambda r^2 \\ \Theta^{(s)} \end{pmatrix}, \quad \frac{1}{2m} \frac{\partial^2 \Theta^{(s)}}{\partial r^2} = \lambda r^2 \Theta^{(s)}. \tag{48}$$

This "one-dimensional" Schrödinger equation has the conventional solution (13) at small r. Both representations, (47) and (48), are equivalent in the conventional case

The differential equation (48) has also the anomalous solution that is the part with c_b in (18). Both bispinors, (47) and (48), describe the same anomalous solution at $r \neq 0$. But this solution of (47) does not exist at r = 0. In contrast, the upper spinor of (48) exists despite it is singular. This happens because the singularity is of algebraic origin (the right-hand side of (45) divided by λr^2) and does not require an artificial δ -source.

That statement becomes clear, when the region around the point $\mathbf{r} = 0$ is resolved by substitution $\lambda r^2 \to \lambda r^2 + \dot{\xi} \partial/\partial z$ in (45) as in Sec. III A. In this case the spinor $\Phi^{(0)}$ does not change at $r \to 0$. But the spinor $(i\boldsymbol{\sigma} \cdot \nabla \Theta^{(s)})/\lambda r^2$ becomes not singular due to the cut off at $r \sim l$ (Appendix A). At $\dot{\xi} \to 0$ the cut off length l tends to zero and the singularity remains as it would be formed algebraically.

III. DYNAMIC ANOMALOUS STATES

In this section cutting of the singularity is analyzed.

A. Electron states of the moving nucleus

Suppose the electron in an atom to be acted by the nuclear potential $U(|\mathbf{r} - \boldsymbol{\xi}(t)|)$ localized at the time variable position $\boldsymbol{\xi}(t)$. We suppose $\dot{\boldsymbol{\xi}} \ll c$. The field of other atomic electrons is not significant since it is much smaller than the MeV scale.

One can make the change of variable ${\pmb r}={\pmb R}+{\pmb \xi}(t)$ resulting in

$$\frac{\partial \psi(\mathbf{r},t)}{\partial t} \to \left[\frac{\partial}{\partial t} - \dot{\boldsymbol{\xi}}(t) \cdot \frac{\partial}{\partial \mathbf{R}} \right] \psi(\mathbf{R},t). \tag{49}$$

The Dirac equation acquires the form $(\hbar = 1)$

$$\left\{ \gamma^{0} \left[i \frac{\partial}{\partial t} - i \dot{\boldsymbol{\xi}}(t) \cdot \nabla - U(\boldsymbol{R}) \right] + i c \boldsymbol{\gamma} \cdot \nabla - m c^{2} \right\} \psi(\boldsymbol{R}, t) = 0$$
(50)

where $\nabla = \partial/\partial \mathbf{R}$. When $\ddot{\xi} = 0$, (49) corresponds to the Lorentz transformation of coordinates in the limit $\dot{\xi} \ll c$. One can also make the transformation

$$\psi(\mathbf{R}, t) = \left[1 + \frac{\mathbf{v}(t)}{2c} \cdot \begin{pmatrix} 0 & \mathbf{\sigma} \\ \mathbf{\sigma} & 0 \end{pmatrix} \right] \psi'(\mathbf{R}, t)$$
 (51)

of the wave function. When $\dot{\boldsymbol{v}}=0$, in the limit $v\ll c$ (51) corresponds to the Lorentz transformation of the wave function [22].

The second term in (51) is proportional to 1/c but it is acted by $ic\gamma \cdot \nabla$. As a result, the Dirac equation (50) takes the form

$$\left\{ \gamma^{0} \left[i \frac{\partial}{\partial t} - i (\dot{\boldsymbol{\xi}} - \boldsymbol{v}) \cdot \nabla - U(\boldsymbol{R}) \right] + \boldsymbol{\gamma} \cdot \left(i c \nabla + \frac{i \dot{\boldsymbol{v}}}{2c} \right) \right. \\
\left. - m c^{2} \right\} \psi'(\boldsymbol{R}, t) = 0.$$
(52)

To obtain Eq. (52) one has to act on (50) by the operator (51) with the changed sign of \boldsymbol{v} [22].

The transformation of the spatial coordinate and the wave function, performed above, is not the Lorentz transformation since the new frame is not inertial because of the finite $\ddot{\boldsymbol{\xi}}$ and $\dot{\boldsymbol{v}}$. When these accelerations are zero, the Lorentz transformation restores corresponding to $\boldsymbol{v} = \dot{\boldsymbol{\xi}}$, which cancels the velocity imbalance in (52). In this limit, to complete the Lorentz invariance, the transformation of the electromagnetic four-potential A^i should be done. In our case the transformation of A^i would result in small corrections $\dot{\boldsymbol{\xi}}/c$ in (52).

The small non-adiabatic term $i\dot{\boldsymbol{v}}/2c$ in Eq. (52) describes a weak electron lag behind the nuclear motion (the Stewart-Tolman effect [23]). In our case this term is non-physical since it looks as imaginary vector potential resulting in the non-physical source $-\dot{\boldsymbol{v}}\cdot\boldsymbol{j}/c^2$ in the right-hand side of the continuity equation.

When $\boldsymbol{\xi}=0$, according to the Lorentz transformation, $\boldsymbol{v}=\dot{\boldsymbol{\xi}}$ and the Dirac equation acquires its conventional form. Contrary, at $\ddot{\boldsymbol{\xi}}\neq 0$ that velocity compensation is non-physical and thus $\boldsymbol{v}(t)=0$ in this case. A transition between these regimes occurs at sufficiently small $\ddot{\boldsymbol{\xi}}(t)$. One can expect the crossover, when the macroscopic acceleration becomes comparable with fluctuation background (Sec. III C).

The solution of Eq. (52) can be written in the form

$$\psi' \simeq \begin{pmatrix} \Phi'(\mathbf{R}) \\ \Theta'(\mathbf{R}) \end{pmatrix} \exp(-it\varepsilon).$$
 (53)

When $\ddot{\boldsymbol{\xi}}(t) \neq 0$, (53) satisfies Eq. (52) with $\boldsymbol{v} = 0$

$$\left[(\varepsilon - \varepsilon_b) + q(R) - i\dot{\xi} \cdot \nabla \right] \Phi' = -ic\boldsymbol{\sigma} \cdot \nabla \Theta'$$
 (54)

$$\left[2mc^2 + (\varepsilon - \varepsilon_b) + q(R) - i\dot{\boldsymbol{\xi}} \cdot \nabla\right] \Theta' = -ic\boldsymbol{\sigma} \cdot \nabla \Phi', (55)$$

where $q(R) = \varepsilon_b - U(R) - mc^2$.

In condensed matter experiments an atom jumps to a neighbor position so that the function $\dot{\boldsymbol{\xi}}(t)$ has a peak. Whereas in the electron system the typical time is of the nuclear scale, $\dot{\boldsymbol{\xi}}(t)$ varies slowly with the typical time of the inverse Debye frequency $1/\omega_D \sim 10^{-13}s$. Thus the dynamics is mainly adiabatic [24, 25] and the spinors Φ' and Θ' depend on t through an instant value of $\boldsymbol{\xi}(t)$.

With the transformation $\mathbf{r} = \mathbf{R} + \boldsymbol{\xi}(t)$ ($\dot{\boldsymbol{\xi}} \ll c$) the left-hand side of the equation for QED electron propagator is analogous to (50). The equation for photon propagator acquires the small part $\dot{\boldsymbol{\xi}}/c$, which is not essential.

B. Cutting off the singularity

At small $R < r_N$ the function $q(R) \simeq -\lambda R^2$ (Sec. II B). At not very small R > l (but still less than r_N) the terms with $\dot{\boldsymbol{\xi}} \cdot \nabla$ and $\varepsilon - \varepsilon_b$ in (54) can be dropped. In this case the solution of (54) and (55) is given by (21) and (22). The spatial scale l and the maximal energy variation in the state $|\varepsilon - \varepsilon_b| = \Delta \varepsilon$ can be estimated comparing the terms in the left-hand side of (54), $\lambda l^2 \sim \Delta \varepsilon \sim \dot{\xi}/l$. In physical units $(m < |\varepsilon_b|)$

$$l = r_N \left(\frac{2\hbar \dot{\xi}}{Ze^2}\right)^{1/3} \simeq 10^{-16} [10^{-3} \dot{\xi}(m/s)]^{1/3}(m), (56)$$

$$\Delta \varepsilon = \frac{|\varepsilon_b|}{3} \left(\frac{2\hbar \dot{\xi}}{Ze^2}\right)^{2/3} \simeq 10[10^{-3} \dot{\xi}(m/s)]^{2/3} (keV). (57)$$

The time dependence of l and $\Delta \varepsilon$ follows from $\dot{\xi}(t)$. The expressions (56) and (57) weakly depend on Z since $r_N^3 \sim Z$.

As follows from (54) and (55), the singularity at R=0 is not formed. It is clear since the left-hand side of (54), due to finite $\dot{\boldsymbol{\xi}}$, does not turn to zero at R=0 and thus the singularity $F\sim 1/R^2$ (21) is cut off on $R\sim l$. Details are in Appendix A.

Now one can approximate the anomalous wave function by

$$\Phi'(\mathbf{R}) \sim \frac{i\boldsymbol{\sigma} \cdot \mathbf{R}}{R^2 + l^2} \begin{cases} r_N / R, & R \ll r_N \\ \sin(R\sqrt{\varepsilon^2 - m^2} + \beta), & r_N \ll R \end{cases}$$
(58)

Compared to (21) it is put $r_N p_b \sim 1$ for simplicity. The expression analogous to (22) holds for Θ' .

At $|\varepsilon - \varepsilon_b| < \Delta \varepsilon$ an influence of these energies in (54) is negligible. Thus all those $(\varepsilon - \varepsilon_b)$ participate in broadening of the sharp peak marked as b in Fig. 1. At larger $|\varepsilon - \varepsilon_b|$ the states are conventional ones belonging to the Dirac sea. With the integration on $(\varepsilon - \varepsilon_b)$ the bispinor (53) takes the form

$$\psi' \simeq \begin{pmatrix} F(\mathbf{R}) \\ G(\mathbf{R}) \end{pmatrix} \exp(-it\varepsilon_b).$$
 (59)

The upper spinor

$$F \sim \frac{i\boldsymbol{\sigma} \cdot \boldsymbol{R}}{R^2 + l^2} C_b(R - ct) \begin{cases} r_N / R, & R \ll r_N \\ \sin(R\varepsilon_b + \beta), & r_N \ll R \end{cases}$$
(60)

plays the principal role.

With the Gaussian average on $(\varepsilon - \varepsilon_b)$, with the width $\Delta \varepsilon$, one can interpolate between the region $R < r_N$ and far one, where the particle is free,

$$C_b(R - ct) \sim \frac{1}{\sqrt{L}} \exp\left\{-\frac{[R - c(t - t_0)]^2}{L^2}\right\} \theta(t - t_0).$$
 (61)

The state is created at the moment $t = t_0$ (Sec. III C). This is the reason of appearance of $\theta(t - t_0)$ in (61). The state is the spherical wave packet, of the width

$$L = \frac{c}{\Delta \varepsilon} \sim l \, \frac{c}{\dot{\xi}} \sim \frac{10^{-11} (m)}{[10^{-3} \dot{\xi} (m/s)]^{2/3}},\tag{62}$$

normalized for one particle and moving away from the nucleus. At $R \lesssim r_N$ the time shift R/c is small and at this region $F \sim \exp[-(t-t_0)^2(\Delta \varepsilon)^2]\theta(t-t_0)$.

The conclusion on the packet propagation does not depend on details of average on energy. In the limit $\varepsilon\gg m$ the group velocity is almost c and packet smearing is weak. The wave packet (60) can interact with surrounding atoms transferring them the energy up to $\Delta\varepsilon$ (57). This results in $10\,keV$ X-ray radiation.

The cut off length l should be not shorter than the Compton radius $10^{-18}m$ of the Higgs boson. As follows from the Standard Model [26–28], on shorter distances the usual concept of electron mass is not valid. Thus it should be $\dot{\xi} > 10^{-3}m/s$.

C. Dynamic anomalous states

A macroscopic mechanical perturbation can create the electron state with the binding energy $|\varepsilon_b| \sim 10\,MeV$. The state is the spherical wave packet of the width L moving from the nucleus. The state is "instantly" (within the short interval $1/\varepsilon_b \ll 1/\Delta\varepsilon$) initiated at the moment t_0 at the nucleus region. t_0 belongs to the time interval $1/\omega_D$ that is, when $\ddot{\xi}(t) \neq 0$. Due to the energy uncertainty $\Delta\varepsilon$ each peak in Fig. 1 smears out within this energy interval. This state is referred to as dynamic anomalous state.

That state resembles a hole in the Dirac sea and does not exist at $t \to -\infty$, when $\ddot{\boldsymbol{\xi}}(t)$ is zero. That state is nothing itself. It is exhibited under electron transitions (at $t=t_0$) from higher levels with energy emission. This way the dynamic anomalous state can annihilate with a usual atomic electron emitting photon. The proper probability is (B4).

Suppose that there are macroscopic displacements of each site $\xi_n(t) \sim 10^{-10} m$ corresponding, for instance, to

a lattice instability or similar strongly anharmonic processes including a dislocation motion. Thus in the solid the electron, belonging to the lattice site n, is acted by the potential $U[\mathbf{r}-\boldsymbol{\xi}_n(t)]$ and described by the wave function $\psi_n(\mathbf{r},t)$. For each wave function $\psi_n(\mathbf{r},t)$ one can make the change of variable $\mathbf{r}-\boldsymbol{\xi}_n(t)=\mathbf{R}$ resulting, analogously to (49), in $\partial \psi_n/\partial t \to \partial \psi_n/\partial t - \dot{\boldsymbol{\xi}}_n \cdot \nabla \psi_n$. Thus the conclusions of Sec. III A are valid for each lattice cite n. In that process $\ddot{\boldsymbol{\xi}}_n \sim \omega_D^2 \boldsymbol{\xi}_n \sim (10^{13}1/s)^2(10^{-10}m) \sim 10^{16}m/s^2$.

Lattice cites participate in the fluctuation motion $\tilde{\boldsymbol{\xi}}_n(t) \sim 10^{-11} m$ with the typical time scale $1/\omega_D \sim 10^{-13} s$ and $\langle \tilde{\boldsymbol{\xi}}_n \rangle = 0$. That is $\tilde{\tilde{\xi}}_n \sim 10^{15} m/s^2$.

In the adiabatic limit $\tilde{\boldsymbol{\xi}}_n \to 0$ the Lorentz transformation restores that is the electron at each lattice site is described by the Dirac equation (52) with $\tilde{\boldsymbol{\xi}}_n$ and $\tilde{\boldsymbol{v}}_n = \dot{\tilde{\boldsymbol{\xi}}}_n$. In this case the small non-adiabatic term $i\ddot{\tilde{\boldsymbol{\xi}}}_n/2c$ in (52) does not participate itself due to the extra i. Instead it forms the fluctuation correlator

$$\tilde{D}_n(\omega) \sim \frac{\omega^4}{c^2} \langle \tilde{\boldsymbol{\xi}}_n \omega \tilde{\boldsymbol{\xi}}_n^* \omega \rangle.$$
 (63)

This correlator corresponds to the phonon propagator in electron-phonon interaction [29]. It results in diagrams as in Fig. 3, where the dashed line now relates to $\tilde{D}_n(\omega)$ but not to (79). With the propagator (63), due to ω^4 , there is no accumulation of singularities in diagrams as in the case of the electron-photon interaction in Sec. VI. Thus the lattice fluctuations produce a weak effect and can be neglected.

To create the dynamic anomalous state the macroscopic acceleration $\ddot{\xi}_n$ of nuclei should exceed the fluctuation background

$$\ddot{\xi}_n^2(t) > \langle \ddot{\tilde{\xi}}_n^2 \rangle. \tag{64}$$

This general criterion does not depend on type of fluctuations. In condensed matter the right-hand side of (64) is approximately $(10^{15}m/s^2)^2$ that is two orders of magnitude less than the left-hand side.

The electron-photon interaction just slightly modifies the dynamic anomalous states. The width $L \sim 10^{-11} m$ of the associated wave packet is comparable with the Bohr radius and thus an influence of the QED interaction on this scale is minor. One can expect strengthening of the QED interaction on the short distance $R \sim l$, where the wave function is almost singular. But on this distance the fraction of the total particle charge (25) is small

$$e \int F^* F d^3 R \sim \frac{er_N^2}{lL} \sim 10^{-3} e.$$
 (65)

Analogously a contribution to the parameter (88) of the effective interaction with photons is small.

Thus the extra (anomalous) states appear in the conventional Dirac sea.

IV. NEUTRON EMISSION

In this section an excitation of nuclear collective modes by the transition to the anomalous state is studied.

A. General arguments

The nucleus was treated above as a rigid object interacting via the Coulomb force with electrons. According to the liquid drop model, collective oscillations of the nuclear matter are possible with frequencies in a wide range on the order of $10\,MeV$ (nuclear giant resonance [30–32]). An external γ -radiation, absorbed by those collective modes, can lead to nuclear deformations, generic with nuclear fission, resulting in neutron emission [33]. Nuclear collective modes correspond, for example, to elliptical deformation of the spherical nucleus.

There is another mechanism of neutron emission caused by incident high energy electrons. The direct interaction of the incident electrons with the nucleus is weaker compared to the γ -radiation. However those high energy electrons can convert their kinetic energy into photons and also lead to neutron emission [7].

The dynamic anomalous states are not singular (Sec. III). Thus the perturbation theory holds with respect to the Coulomb interaction of anomalous electrons and the nuclear modes. In the electron transitions to the anomalous level these modes are directly activated. In this process the electron gives up the energy $-\varepsilon_a$ to nuclear collective modes. A subsequent nucleus deformation (as in fission) can result in neutron emission analogously to [33].

The absorption of the anomalous electron by the iron nucleus may, for example, correspond to the process

$$_{26}^{56} \text{ Fe} + e_A \to _{25}^{55} \text{ Mn} + n + \nu_e + \gamma,$$
 (66)

where ν_e is the electron neutrino and the symbol e_A stays for the anomalous electron. The mass of the iron nucleus is $M_{\rm Fe} \simeq 52.1028 \cdot 10^3 MeV$. Analogously $M_{\rm Mn} \simeq 51.1742 \cdot 10^3 MeV$ and $M_n \simeq 0.9395 \cdot 10^3 MeV$. According to these estimates, the threshold of the process (66) corresponds to the excitation (by the electron e_A) of the iron nucleus up to the energy of $10.45 \ MeV$. In our case the excitation energy $-\varepsilon_a = 15.5 \ MeV$ exceeds that threshold and thus the reaction (66) is energetically possible. The emitted neutrons are expected with the energies up to $5 \ MeV$. Note that the minimal excitation energy of copper or lead nucleus, to emit neutrons, is around $10 \ MeV$ [33].

Another way of occupation of the anomalous state can relate to the Meitner-Auger processes in the electron system of atom [1]. Due to the Coulomb interaction, one of two usual atomic electrons falls to the anomalous state and the other is kicked out to the $10\,MeV$ spectrum. This high energy electron, relaxing down, emits γ -quanta and thus neutrons. The probability of the Meitner-Auger processes is small compared to photon ones.

B. Electron interaction with collective nuclear modes

The transition, from the usual atomic level A to the anomalous level b, via photon emission occurs with the probability (B4). In addition to this, the nucleus collective modes also interact (through the Coulomb field) with electrons. In other words, "vibrations" of the nucleus play the analogous role as photons and thus transitions to the anomalous level can excite collective nucleus modes.

One can start with the pure quantum mechanical description, when $A \to b$ transition occurs under the certain macroscopic perturbation $V(\mathbf{R}, t)$. In this case the probability of the process is [1]

$$W = \left| \int dt V_{Ab}(t) \exp(-i\omega t) \right|^2, \tag{67}$$

where $\omega = \varepsilon_A - \varepsilon_b$ and the matrix element is

$$V_{Ab}(t) = \int F^*(\mathbf{R})V(\mathbf{R}, t)\psi_A(R)d^3R.$$
 (68)

Here $F(\mathbf{R})$ is given by (60) and the atomic wave function $\psi_A(R)$ is defined in Appendix B.

One can approximate $V(\mathbf{R},t) = \alpha(\mathbf{R})V(t)$, where the dimensionless function $\alpha(\mathbf{R}) \sim 1$ is not zero at $R < r_N$ only and accounts for details of the Coulomb interaction with nuclear deformations. In this case the probability (67) is estimated as

$$W \sim \frac{Zr_N^4}{a_B^3 L} \int dt_1 V(t_1) \exp(-i\omega t_1) \int dt_2 V^*(t_2) \exp(i\omega t_2)$$
(69)

In reality a nuclear deformation is not a macroscopic variable but a fluctuating degree of freedom. Thus one has to substitute $V(t_1)V(t_2) \to \langle V(t_1)V(t_2) \rangle = \mathcal{D}(t_1 - t_2)$, where $\mathcal{D}(t_1 - t_2)$ is the fluctuation correlator. With the Fourier component \mathcal{D}_{ω} of the function $\mathcal{D}(t)$ the probability (69) becomes linear in time $W = t/\tau_N$, where the transition rate, corresponding to neutron emission, is

$$\frac{1}{\tau_N} \sim \frac{Zr_N^4}{a_B^3 L} \, \mathcal{D}_\omega. \tag{70}$$

According to estimates of typical nuclear times and energies $V \sim \omega \sim \varepsilon_b$, the correlator $\mathcal{D}_\omega \sim \varepsilon_b$. The actual probability of transition to the anomalous state in the atom with Z electrons, $w_N = Z(L/c)(1/\tau_N)$, is proportional to the time L/c, when the wave packet overlaps the nucleus (Sec. III B). Thus

$$w_N \sim \frac{Z^3 e^2}{\hbar c} \left(\frac{r_N}{a_B}\right)^3 \sim Z^4 \cdot 10^{-16}$$
 (71)

is the probability to emit neutron by a properly accelerated (64) atom.

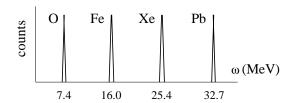


FIG. 2: Gamma radiation of the energy $\omega = |\varepsilon_b| + mc^2$ related to transitions to the anomalous level from an atomic state for different elements.

In the case of iron the electron transition to the anomalous level a excites the nucleus up to the energy $\omega \simeq 16\,MeV$. This energy can trigger off the process (66).

Two substantially different phenomena, macroscopic mechanical stress in a solid and nuclear reactions, are hardly expected to be connected. However the concept of anomalous states links these worlds.

V. EXPERIMENTS

Macroscopic processes in condensed matter can lead to high energy (up to tens of MeV) phenomena, which are of electron origin. They are connected to electron transitions to deep (anomalous) levels and thus it is not nuclear energy. The necessary condition is a sufficiently strong macroscopic acceleration (deceleration) of atoms exceeding the fluctuation background. Manifestations of these phenomena are gamma radiation, with the probability (B4), and neutron emission, with the probability (71). The energy spectrum of the gamma radiation is shown in Fig. 2.

High energy emission under a macroscopic perturbation of condensed matter is paradoxical and cannot be explained by a combination of known mechanisms. However, there exist experimental confirmations of high energy phenomena in macroscopic processes in condensed matter.

A. Emission from gases

In high voltage discharges in gases a fast ion motion can result in conditions of anomalous states (Sec. III C) and thus to the high energy release. In Refs. [8, 9] the high voltage discharge in air was revealed to produce a high energy radiation penetrating across the $10\,cm$ thick lead wall. It was identified as gamma and neutron radiations in the energy range of $10\,MeV$. Within one discharge event the system emits 10^6 gamma quanta during $10^{-8}s$. This corresponds to the rate of gamma emission $10^{14}quanta/s$.

Since the applied voltage was not larger than $1\,MV$, the bremsstrahlung energy, like in X-ray tube, could not exceed $1\,MeV$. In [10] it was reasonably stated that known fundamental interactions cannot allow prescribing

the observed events to neutrons. As follows, the observed phenomenon was paradoxical since the high energy came from "nothing".

The contradictions disappear, when the anomalous electron states enter the game. According to the anomalous scenario, one atom produces $10^9 quanta/s$ (Appendix B). This means that during the entire emission process every moment of time 10^5 ions are in the anomalous state.

B. Emission from liquids

Shock waves in liquids and gases are described by step like parameters in the macroscopic approach [34]. Due to the van der Waals forces atoms of the medium start to probe the approaching shock front a few Angstroms ahead of it. Since the shock velocity is about $10^3 m/s$, the atoms ahead of the front acquire the same type of velocity during $10^{-13}s$. The acceleration of atoms $10^{16}m/s^2$ corresponds to the condition (64) for creation of anomalous states. Thus the gamma radiation and neutron emission in the $10\,MeV$ range could be expected. These features distinguish the anomalous phenomena and the usual acoustoluminescence [35].

In Ref. [11] shock waves, caused by the electric explosion of titanium foils in liquids, resulted in changes of concentration of chemical elements. Results of [12] are in agreement with those obtained in [11]. This phenomenon is impossible without high energy effects caused by macroscopic perturbations. In Ref. [36] X-ray radiation, caused by shock waves in water, was experimentally observed.

The neutron emission during acoustic cavitation in deuterated acetone was reported in [37] but these results were not reproduced at other labs. See [38] and references therein.

The neutron emission from a deuterated medium can be supposed to be produced by nuclear processes specific for deuterons. The total mass of separate proton and neutron exceeds the mass of deuteron by $2.215\,MeV$. The transition to the anomalous level releases $1.009\,MeV + m \simeq 1.52\,MeV$. This is not sufficient to break the deuteron getting free proton and neutron. Thus, if the anomalous mechanism is responsible for neutron emission, the presence of deuterium is useless.

1. Sonoluminescence

In the phenomenon of sonoluminescence [17–19] the surface of the collapsing bubble moves with the velocity of $0.9 \times 10^3 m/s$ during a few microseconds. Molecules of the gas inside the bubble are collided by this supersonically moving bubble surface. Due to van der Waals forces the molecules of the gas probe the moving surface a few Angstroms ahead of it [39]. That is the molecules of the gas acquire the velocity $\sim 10^3 m/s$ during $(10^{-10} m)/(10^3 m/s) \sim 10^{-13} s$ producing the acceler-

ation of $10^{16} m/s^2$. That is the criterion (64) of creation of anomalous states, located on the gas nuclei, is fulfilled.

Electron transitions to the anomalous states can contribute to sonoluminescence providing the peak of gamma radiation in the $10\,MeV$ range. This high-energy radiation is an essential feature differing the anomalous mechanism from the usual one with a mechanical transfer of energy to the gas from a moving bubble wall [17–19]. Due to technical reasons, in [17] the electromagnetic emission could be registered in the region from $1.5\,eV$ to $6\,eV$ only. It would be amazing to detect quanta in the $10\,MeV$ range. This observation would indicate that the anomalous mechanism relates to sonoluminescence.

C. Emission from solids

Macroscopic displacements of lattice sites in solids under dislocation motion or destruction under stress can result in anomalous electron states and thus to high energy processes. The examples are crashing [13, 14], pulling apart [40], ripping and rubbing of materials.

In the experiments [14] neutron busts were observed under strong mechanical action on pieces of rocks. See also discussion and criticism [15, 16]. The experimental conditions in [14] corresponded to the motion of defects in a solid, microcracks, etc. In these processes atoms jump with the velocity $\sim 10^3 m/s$ during $\sim 10^{-13} s$. This is the condition of creation of dynamic anomalous states. Under those macroscopic perturbations one iron nucleus can release the total energy of $16.0\,MeV$ referred to as anomalous energy.

There are two ways to convert that energy. Besides pure gamma radiation, one can excite nuclear degrees of freedom resulting in the fission like process of the type (66). In this case the released energy is distributed among emitted neutrons, gamma quanta, and neutrinos. The initial iron nucleus is converted into other isotope(s). The spatial concentration of such events in the solid (and thus the total energy yield) is determined by the probability (71). According to [14], the neutron yield under the mechanical stress essentially exceeded the natural background.

D. Emission from ion beams

A moving ion in a beam (see for example [41]) or a high-current glow discharge decelerates a few Angstroms close to a target surface. The ion of the low kinetic energy $E \sim 100\,eV$, having thus the velocity of $\sim 10^4 m/s$, decelerates during $10^{-14}s$. Resulting bremsstrahlung quanta are in the energy range of $0.1\,eV$. According to Sec. III C, because of the deceleration of the nucleus, the anomalous state with the energy $\varepsilon_a = U(0) - m$ is formed. The parameter U(0) for various nuclei is given in Sec. II. The transition to that level, from a usual atomic state (Appendix B), leads to the emission of the gamma quantum

with the energy $\omega = -\varepsilon_a + m$. In Fig. 2 the corresponding emission peaks are shown for four various ions. The assisting peaks for transitions to the level b (not shown) are $2m \simeq 1.02 \, MeV$ lower in energy.

The width of each peak in Fig. 2 is approximately $\Delta \varepsilon$ that is 0.1% of its position. This quantum mechanical width is slightly influenced by electron-photon interaction (Sec. III C).

Therefore the collision of a target by the low-energy $(E \sim 100\,eV)$ ion, in a beam or a high-current glow discharge, is expected to result in the high $(\omega \sim 10\,MeV)$ energy radiation. The energy ω is E-independent. The high-energy radiation is a consequence of ion deceleration that is a condition of the anomalous states. Thus one $100\,eV$ ion produces $10\,MeV$ quantum from "nothing".

A neutron emission is also possible. This follows from comparison of the probabilities (B4) and (71).

E. Energy radiation

In [8, 9] the fraction $10^5 ions/s$ (Sec V A) of the total ion flux produces the high energy radiation from "nothing" $10 \, MeV \cdot 10^{14} quanta/s \sim 10^2 J/s$. This was a small power station acting during $10 \, ns$ within one discharge.

A steady ion beam, colliding a target, is expected to permanently reproduce that high energy emission. This is because instead of one acceleration shot there are many small shots related to the target collision by individual ions in the beam.

After transitions to the anomalous states the electrons, having the negative energy in the $10\,MeV$ range, run away. This is a steady process during the acceleration period, when the electron flux from a surrounding matter, filling out usual atomic levels, undergoes to the runaway flux after quanta and neutron emission. This high energy process can be referred to as radiation of anomalous energy. This is not nuclear energy despite it is in the $10\,MeV$ range.

VI. SUBNUCLEAR ELECTRON STATES

In this section it is shown that the electron-photon interaction cuts off the bare singularity and the states become physical. This occurs without macroscopic dynamic effects.

A. The Lamb shift of atomic levels

Energy levels of hydrogen atom are slightly shifted under electromagnetic interaction. This Lamb shift is calculated on the basis of QED [2]. There is a different approach, when the electron "vibrates", with the displacement u_{em} , under electromagnetic fluctuations [42–

45]. The mean squared displacement, for the conventional atomic states, is evaluated as

$$\langle \boldsymbol{u}_{em}^2 \rangle = \frac{4r_c^2}{\pi} \frac{e^2}{\hbar c} \ln \frac{\hbar c}{e^2} \simeq (0.82 \times 10^{-13} m)^2,$$
 (72)

where $r_c = \hbar/mc$ is the Compton radius. In this approach the electron moves in the averaged potential

$$\langle U(|\boldsymbol{r} - \boldsymbol{u}_{em}|) \rangle \simeq U(r) + \frac{\langle \boldsymbol{u}_{em}^2 \rangle}{6} \nabla^2 U(r).$$
 (73)

The quantum mechanical expectation value of the last term in (73) is the Lamb shift [42–45]. The mean squared displacement (72) is formed by photons of energies between zero and approximately mc^2 . For usual atomic states, $\sqrt{\langle u_{em}^2 \rangle}$ is much smaller than the electron distribution on the Bohr radius resulting in perturbation theory for this reason.

In the direct QED calculation each next order on nucleus potential results in an additional divergence at small energy of virtual photons [2]. That is the first order of the QED perturbation theory is not sufficient.

B. How photons cut off the singularity

A quite different situation takes place in our case. The singular solutions of the Dirac equation formally exist. They contrast to the known singular form $1/r^{1+l}$ that does not exist even formally since it requires the artificial source of $\delta(\mathbf{r})$ type in the wave equation. Analogously the singular Coulomb potential is not generated without a point charge.

The QED perturbation theory does not work with the singular states since they are non-physical. However these states can be a basis for formation of physical ones if the singularity would be cut off somehow.

The electric field \mathcal{E} keeps the total potential $U(0) + U''(0)r^2/2 - e\mathcal{E} \cdot r$ (Sec. II) quadratic but with the shifted argument defining the new singularity position. This indicates that the singularity position "vibrates" in space under fluctuating electric field. Thus the electron-photon interaction smears the singularity within the spot of the certain radius δ_b resulting in the physical state. In the virtual electromagnetic fluctuations the electric vector is mainly responsible for this process.

That anomalous state cannot be obtained by perturbation theory. Instead, the state exists a priory within the radius δ_b . This radius is like order parameter in phase transitions. It is formed on background of the bare singularity and the interaction with photons. That order parameter is an additional degree of freedom, which can fluctuate itself. In the absence of bare singularity it would be usual radiative corrections instead of order parameter.

C. Formation of the state

The exact electron propagator has the form

$$G(\varepsilon, \mathbf{r}, \mathbf{r}') = \sum_{n} \left[\frac{\langle 0 | \psi(\mathbf{r}) | n \rangle \langle n | \bar{\psi}(\mathbf{r}') | 0 \rangle}{\varepsilon - E_{n}^{+} + i0} + \frac{\langle 0 | \psi(\mathbf{r}') | n \rangle \langle n | \bar{\psi}(\mathbf{r}) | 0 \rangle}{\varepsilon - E_{n}^{-} - i0} \right], \tag{74}$$

where E_n^{\pm} are exact energy levels for two branches of the spectrum and $\bar{\psi} = \psi^* \gamma^0$ is the Dirac conjugate [2]. The matrix element $\langle 0|\psi({\bf r})|n\rangle$ corresponds to the transition from vacuum to the state n. The state n contains one electron (positron), some pairs, and photons. Since the exact anomalous state b is physical, it is also included into (74) as the separate term with n=b, the exact $E_b^+ = \varepsilon_b + \delta \varepsilon_b$, and the notation $\langle 0|\psi({\bf r})|b\rangle = \Psi_b({\bf r})$.

The electron propagator satisfies the Dyson equation

$$(\gamma^{0}[\varepsilon - U(r)] + i\boldsymbol{\gamma} \cdot \nabla - m) G(\varepsilon, \boldsymbol{r}, \boldsymbol{r}')$$

$$- \int d^{3}r_{1} \Sigma(\varepsilon, \boldsymbol{r}, \boldsymbol{r}_{1}) G(\varepsilon, \boldsymbol{r}_{1}, \boldsymbol{r}') = \delta(\boldsymbol{r} - \boldsymbol{r}'),$$
(75)

where Σ is the mass operator [2]. If to formally apply the QED perturbation theory, starting with the bare state b, each next order of the series in Fig. 3 would be more divergent than previous one due to the singularity of b. Because of the singularities, the formal perturbation theory is not physical.

There are also additional singularities in that series. In the diagrams for Σ (86) there is an accumulation of zero photon frequencies in the denominator (infrared singularities).

But the electron-photon fluctuations cut off the singularity on $r \sim \delta_b$, as argued in Sec. VIB, and the exact b-term

$$G(\varepsilon, \mathbf{r}, \mathbf{r}') = \frac{\Psi_b(\mathbf{r}) \bar{\Psi}_b(\mathbf{r}')}{\varepsilon - (\varepsilon_b + \delta \varepsilon_b) + i0}$$
(76)

in the total propagator (74) is formed. Here the singularity of $\Psi_b(\mathbf{r})$ is smeared within the spot of the radius $r \sim \delta_b$ and $\delta \varepsilon_b$ is the energy shift of the exact b-state.

The b-terms, in their bare form, result in the accumulation of spatial singularities in Σ . Thus each bare propagator should be substituted by one with cut off singularity. This is the way to obtain (76). Below is the scheme how to do this.

In the exact b-state the electron strongly couples to photons and their mutual energy uncertainty is $\delta \varepsilon \sim \delta \varepsilon_b$. This uncertainty results in fluctuations of the spot size δ up to δ_b corresponding to the exact b-state. The indication of this is in Sec. VIB, where the energy shift is proportional to $U''(0)\delta_b^2$.

On other hand, δ , as order parameter incorporated in QED, is an additional degree of freedom fluctuating itself besides the usual photon vibrations [46]. Analogously the






FIG. 3: Mass operator $\Sigma(\varepsilon, \boldsymbol{r}, \boldsymbol{r}')$ in the second (a) and the fourth (b) order on electromagnetic interaction.

order parameter, formed by phonons in a superconductor, fluctuates independently of them. As known, fluctuations of order parameter can be taken into account as additional (fluctuation) lines in usual diagrams [46]. Thus the entire set of diagrams, producing (76), consists of usual QED ones with the additional lines caused by fluctuating order parameter.

Below, instead of that complicated procedure, we proceed simply, just using the conventional QED series (keeping b-states only with the finite δ) and exploring the fluctuations to cut off the infrared singularities on $\delta\varepsilon$. Off-diagonal matrix elements, connecting b and other terms, are small ($\sim \sqrt{\delta}$) as follows from (84) and Sec. VI F. In this method δ_b and $\delta\varepsilon_b$ are evaluated self-consistently. The scales of fluctuations are small that is $\delta \ll r_N$ and $\delta\varepsilon \ll \varepsilon_b$. There is an accumulation of factors proportional to $e^2/\delta\varepsilon$ δ instead of the bare singularities.

D. Interaction with photons

Since the off-diagonal (with respect to b) parts are small, one can keep in (75) the principal part (76) only. One obtains

$$\left(\gamma^{0}[\varepsilon - U(r)] + i\boldsymbol{\gamma} \cdot \nabla - m\right) \Psi_{b}(\boldsymbol{r})$$

$$= \int d^{3}r_{1} \Sigma(\varepsilon, \boldsymbol{r}, \boldsymbol{r}_{1}) \Psi_{b}(\boldsymbol{r}_{1}). \tag{77}$$

In the expression (75) $\bar{\Psi}_b(\mathbf{r}')$ cancels in the both sides at $\mathbf{r}' \neq \mathbf{r}$ according to Schwinger [2].

1. Diagrams of the second order

The second order diagram in Fig. 3(a) corresponds to the mass operator [2]

$$\Sigma^{(2)}(\varepsilon, \mathbf{r}, \mathbf{r}_1) = -ie^2 \gamma^{\mu} \int \frac{d\omega}{2\pi} G(\varepsilon + \omega, \mathbf{r}, \mathbf{r}_1) \times D_{\mu\nu}(\omega, \mathbf{r} - \mathbf{r}_1) \gamma^{\nu}$$
(78)

with the photon propagator

$$D_{\mu\nu}(\omega, \mathbf{r}) = -\frac{1}{r} \exp(i|\omega|r) g_{\mu\nu}.$$
 (79)

The metric tensor $g_{\mu\nu}$ has the signature (+---). One has to substitute the expression (76) into (78). The result

$$\Sigma^{(2)}(E_b^+, \mathbf{r}, \mathbf{r}_1) = ie^2 \gamma^{\mu} \int \frac{d\omega}{2\pi} \frac{\Psi_b(\mathbf{r}) \bar{\Psi}_b(\mathbf{r}_1)}{\omega + i0} \gamma^{\nu} g_{\mu\nu}$$

$$\times \frac{1}{|\mathbf{r} - \mathbf{r}_1|} \exp(i|\omega|r). \tag{80}$$

The ω -integration is easily performed and we obtain from (80)

$$\Sigma^{(2)}(E_b^+, \mathbf{r}, \mathbf{r}_1) \Psi_b(\mathbf{r}_1) = \gamma^0 \Psi_b(\mathbf{r}) \frac{e^2 \bar{\Psi}_b(\mathbf{r}_1) \gamma^0 \Psi_b(\mathbf{r}_1)}{2|\mathbf{r} - \mathbf{r}_1|}.(81)$$

It is clear from comparison of (81) and (77) that the role of Σ in (77) is equivalent to renormalization of U(r). Eq. (77) now reads

$$\left(\gamma^0 \left[\varepsilon - U(r) - P(\mathbf{r})\right] + i\mathbf{\gamma} \cdot \nabla - m\right) \Psi_b(\mathbf{r}) = 0. \quad (82)$$

In the considered approach

$$P^{(2)}(\mathbf{r}) = \int d^3 r_1 \frac{en(\mathbf{r}_1)}{2|\mathbf{r} - \mathbf{r}_1|}$$
 (83)

is the electrostatic potential cut off on $r \sim \delta$. It is created by the charge density $n(\mathbf{r}_1) = e \bar{\Psi}_b(\mathbf{r}_1) \gamma^0 \Psi_b(\mathbf{r}_1)$. In the diagram technique, accounting fluctuations of δ (Sec. VIC), these wave functions relate to different propagators and thus their arguments are shifted differently due to fluctuations (different δ). For the same reason, the term $P(\mathbf{r}) \Psi_b(\mathbf{r})$ in (82) has the mean-field form solely at $r \gg \delta$. At $r \ll \delta$ this term has a fluctuation nature since it is a superposition with different δ . From the normalization condition one can approximate

$$\Psi_b(\mathbf{r}) \sim \frac{\sqrt{\delta}}{r^2 + \delta^2}$$
 (84)

It follows that $P^{(2)} \sim e^2/\delta$ at $r \lesssim \delta$. The energy shift $\delta \varepsilon^{(2)}$ of an atomic level is given by the quantum mechanical mean value

$$\delta \varepsilon^{(2)} = \int d^3 r_1 d^3 r_2 \frac{n(\mathbf{r}_1) n(\mathbf{r}_2)}{2|\mathbf{r}_1 - \mathbf{r}_2|} \sim \frac{e^2}{\delta}.$$
 (85)

We neglect the less significant term in (82) (generic with P(r) corresponding to vector potential.

Diagrams of the fourth order

The fourth order diagram in Fig. 3(b) corresponds to the mass operator [2]

$$\Sigma^{(4)}(E_b^+, \mathbf{r}, \mathbf{r}') \sim \int \frac{d\omega_1}{2\pi} \frac{d\omega_2}{2\pi} d^3 r_1 d^3 r_2 \gamma^{\mu} \frac{\Psi_b(\mathbf{r}) \bar{\Psi}_b(\mathbf{r}_1)}{\omega_1 + i0} \gamma^{\alpha}$$

$$\frac{e^2 g_{\mu\beta}}{|\mathbf{r} - \mathbf{r}_2|} \frac{\Psi_b(\mathbf{r}_1) \bar{\Psi}_b(\mathbf{r}_2)}{\omega_1 + \omega_2 + i0} \gamma^{\beta} \frac{e^2 g_{\alpha\nu}}{|\mathbf{r}_1 - \mathbf{r}'|} \frac{\Psi_b(\mathbf{r}_2) \bar{\Psi}_b(\mathbf{r}')}{\omega_2 + i0} \gamma^{\nu}. \quad (86)$$

Here the exponential part in the photon propagator (79) is neglected since the pole integration in (86) results in zero frequency $\omega_1 = \omega_2 = 0$. In this case the denominator $\omega_1 + \omega_2$ becomes zero (the infrared singularity) and one has to cut $1/(\omega_1 + \omega_2) \sim 1/\delta \varepsilon$, where $\delta \varepsilon$ is the uncertainty of electron energy. Now one can easily estimate the fourth order of the right hand side of (77), which contributes to P(r) in (82). Taking $\mu = \nu = \alpha = \beta = 0$ in (86) one obtains

$$P^{(4)}(\mathbf{r}) = \Lambda P^{(2)}(\mathbf{r}), \tag{87}$$

where

$$\Lambda \sim \int \frac{d^3 r_1 d^3 r_2}{\delta \varepsilon} \frac{n(\mathbf{r}_1) n(\mathbf{r}_2)}{|\mathbf{r}_1 - \mathbf{r}_2|} \sim \frac{e^2}{\delta \varepsilon \delta}.$$
 (88)

The same parameter determines the expansion of polarization operator. In (88) δ and $\delta\varepsilon$ are not mean-field parameters but specify the uncertainty regions caused by fluctuations.

$\mathbf{E}.$ Self-consistency

Evaluation of various diagrams for mass and polarization operators can be easily done calculating numbers of lines and integrations. This results in the series

$$P(\mathbf{r}) = \sum_{n=1}^{\infty} P^{(2n)}(\mathbf{r}), \quad P^{(2n)}(\mathbf{r}) \sim \Lambda^{n-1} P^{(2)}(\mathbf{r}).$$
 (89)

Eq. (89) serves just for evaluation of order of magnitude of various contributions since Λ^{n-1} contains factors taken for different fluctuating δ .

The effective coupling constant Λ is the ratio of electrostatic self-energy of the electron, localized within the radius δ , and the fluctuating energy shift of the state. The electrostatic self-energy, like in the macroscopic electrodynamics, appears because off-diagonal matrix elements, connecting b and other terms, are small ($\sim \sqrt{\delta}$) as follows from (84) and Sec. VIF. Contrary, in the problem of the Lamb shift that self-energy is compensated due to interference with other states.

As known, in the zero-charge problem all orders of the QED perturbation theory can be collected by ladder type diagrams corresponding to the logarithmic approximation [22]. In our case it is impossible to specify a leading type of diagrams.

Instead we use the method outlined in Sec. VIC. In the formal QED series the spatial singularity is cut off due to the finite δ_b that is like order parameter incorporated in QED. The infrared singularities are smeared out ultimately due to self-fluctuations of this order parameter.

The collection of the terms, which were singular in the bare limit, allows to evaluate the parameters of the exact state. Since $\Lambda \sim 1$ (92), all diagrams equally contribute as it should be for a strong coupling electronphoton state.

The electron propagator satisfies the Dirac type equation with the substitution $\varepsilon - U(r) \to \varepsilon + \delta \varepsilon - U(r) - P(\mathbf{r})$, where the last term is represented by (89). The part

$$\varepsilon_b + \delta \varepsilon - U(r) - P(\mathbf{r}) - m \simeq \delta \varepsilon - \frac{Ze^2}{2r_N^3}r^2 - P(\mathbf{r})$$
 (90)

is analogous to the denominator in (9).

The second term in the right-hand side of (90) is due to the Coulomb electron-nucleus attraction. The third one can be interpreted as the Coulomb self-repulsion of the electron localized in the δ -vicinity of the nucleus. This term fluctuates at $r \sim \delta$ as noticed in Sec. VID.

In formation of the true propagator three terms in the right-hand side of (90) should be on the same order of magnitude at $r \sim \delta$

$$\delta \varepsilon \sim \frac{Ze^2}{r_N^3} \delta^2 \sim P(\delta).$$
 (91)

This is the self-consistency condition.

Suppose that $\Lambda \ll 1$. Then $P(\delta) \simeq P^{(2)}(\delta) \sim e^2/\delta$ is proportional to $\delta \varepsilon$ as follows from (91). Thus, according to (88), $\Lambda \sim 1$ and $\delta \varepsilon$ relates to δ by

$$\Lambda \sim \frac{e^2}{\delta \varepsilon \, \delta} \sim 1. \tag{92}$$

Since $\Lambda \sim 1$, as follows from (89), $P(\delta) \sim e^2/\delta$. Now due to (91), because the fluctuating $\delta \sim \delta_b$ and $\delta \varepsilon \sim \delta \varepsilon_b$,

$$\delta_b \sim \frac{r_N}{Z^{1/3}}, \quad \delta \varepsilon_b \sim \frac{|U(0)|}{Z^{2/3}}.$$
 (93)

Here U(0) is given by (1). The parameters δ_b and $\delta \varepsilon_b$ (93) hardly depend on Z. This comes from the weak Z-dependence of $r_N/Z^{1/3}$. One can estimate $\delta_b \simeq 10^{-15} m$ and $\delta \varepsilon_b \simeq 1.6 \ MeV$. In iron the length δ_b is of one third of the nuclear radius. Eqs. (93) are formally valid at large Z.

The relations (93) determine the radius of singularity cut off and the energy shift in the exact b-term (76). This shift $\delta \varepsilon_b$ is positive as for the usual Lamb shift of atomic ground state (Sec. VIB). The generic reason for both cases is ultimately the Coulomb repulsion (83) in the electron distribution. This contrasts to a negative energy shift of the ground state, in the second order, in quantum mechanics [1].

F. Cutting on long distance

The anomalous solutions (21) - (22) and (23) - (24) of the Dirac equation are unusual. They are discrete in energy but not normalized since they are singular on small distance and proportional to 1/r on large one. The singularity is shown above to be cut off on small r but what happens to the long tail 1/r?

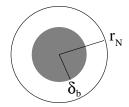


FIG. 4: Subnuclear electron state, of the radius $\delta_b \sim r_N/Z^{1/3}$, inside the nucleus of the radius r_N .

Due to energy exchange with photons the exact anomalous state of the certain energy (denoted as E_b^+) is a superposition of partial states (21) - (22) with electron energies, which are mainly above ε_b (Sec. VI E) within the interval $\delta \varepsilon_b$. Each partial state is of the type $\sin(rp+\beta)/r$ and a type of asymptotics on large distance does not depend on details of a weight function localized on $\delta \varepsilon_b$. That superposition is determined by

$$\int_{p_b}^{\infty} \frac{dp}{r} \cos rp \, \sin \beta \sim \frac{\sin rp_b}{r^2} \sin \beta \tag{94}$$

The power low decaying tail (94) does not prevent now the normalization of the wave function. For evaluation of matrix elements one can use (84) at all r.

G. Subnuclear electron states

The mass and polarization operators are expanded on the modified coupling constant Λ , which exceeds approximately 137 times the usual $e^2/\hbar c$. Under this condition inside the radius $\delta_b \simeq 10^{-15} m$ the strong coupling electron-photon state is formed. It is characterized by the heavy cloud of virtual photons. Formation of a macroscopic electromagnetic field, like in strong coupling polaron in solids [47–56], is impossible. Otherwise (without fluctuations) the electron wave function would not be cut off.

The formed state is referred to as subnuclear electron one. This state is non-singular and thus physical. It is shown in Fig. 4. It is unusual that electron based state is formed inside an atomic nucleus. The state radius δ_b is Z independent whereas the nucleus radius $r_N \sim Z^{1/3}$.

The state, formed within the subnuclear radius, resembles a new phase in condensed matter. That radius is like order parameter incorporated in QED. The roots of the state are the bare singularity and the interaction with photons. These roots are unified in a non-perturbative way.

In principle, the subnuclear state could be created by means of a wave packet of usual photons of the energy $\delta \varepsilon_b$. This packet has the radius $\hbar c/\delta \varepsilon_b \sim 137 \delta_b$. To be transformed into one, related to the subnuclear state, the packet should be compressed 137 times increasing thus its energy up to $137\delta \varepsilon_b$. This is the height of the energy barrier separating the subnuclear state from usual ones. The

system tunnels across this barrier to the subnuclear state. The tunneling time is $T \simeq (\hbar/\delta\varepsilon_b) \exp(A/\hbar)$. From a general estimate, the Euclidean action A is a product of the barrier height ($\sim 137\delta\varepsilon_b$) and the imaginary traversal time ($\sim \hbar/\delta\varepsilon_b$) [57] resulting in $A/\hbar \sim 137$. Thus the tunneling time is $T \sim 10^{40} s$. Whereas the tunneling time is physical, the traversal one is a formal auxiliary parameter.

As follows, a spontaneous creation of subnuclear states is impossible ("infinite" T). Analogously a spontaneous destruction of existing subnuclear state is also impossible.

We consider above the b-term. All conclusions relate also to the a-term.

VII. ANOMALOUS NEUTRON

In this section the subnuclear electron states are discussed for different nuclei.

The nuclear electrostatic potential satisfies the equation $-\nabla^2 \phi = 4\pi \rho$, where $\rho(r)$ is the nuclear charge density. The solution has the form

$$\phi(r) = \frac{4\pi}{r} \int_0^r r_1^2 \rho(r_1) dr_1 + 4\pi \int_r^\infty r_1 \rho(r_1) dr_1.$$
 (95)

The potential, acting on the electron, is $U(r) = -|e|\phi(r)$. When the nuclear charge density is homogeneously distributed within the sphere of the radius r_N (Sec. II), the potential U(r) has the form (1). When the nucleus is proton, the nuclear charge density $\rho(r)$ is linear at small r (Sec. II C). In this case on a short distance from the nucleus center, as follows from (95),

$$U(r) \simeq U(0) + \frac{\pi|e|}{3}\rho'(0)r^3,$$
 (96)

where

$$U(0) = -4\pi |e| \int_0^\infty r\rho(r)dr \sim -\frac{e^2}{r_N}.$$
 (97)

This equation is also valid for neutron, where $\rho(r)$ is similarly linear on short distance.

The Dirac spinor is $\Phi \sim 1/r^2$ as in the case (1). Thus the bare anomalous state is of the same type as in Sec. II B and the electron-photon interaction has the same features as in Sec. VI. In a free floating proton the true anomalous state is assisted by the heavy photon cloud. Spontaneous creation of this state is impossible.

But one can look from the different angle if the subnuclear state, associated with proton, to be already formed in the universe. This anomalous neutron is not an elementary particle but rather compound one.

Anomalous neutron is a stable and neutral Bose particle, of approximately neutron mass and size, carrying non-zero baryon and lepton numbers.

The mass of free neutron exceeds the proton mass by approximately 2.53 electron masses. Free neutron has the half-life of 14 minutes decaying to proton, electron,

and anti-neutrino. In the anomalous neutron the electron is not "amalgamated" with the proton by anti-neutrino emission. The anomalous neutron can be treated as an atom of $10^{-15}m$ size.

As pointed in Sec. II C, since the charge distribution in the middle of neutron resembles one for proton, neutron also can host the anomalous electron state. The resulting anomalous particle is negatively charged, of approximately neutron mass and size, and carrying non-zero baryon and lepton numbers. This anomalous particle can exist if the neutron, hosting the anomalous electron, is stable in contrast to free neutron. This is possible if the energy, associated with the anomalous state, dominates the energy ($\sim mc^2$) of the weak processes responsible for the neutron decay. Thus it is not clear at present whether the hosting neutron will be stable or not.

The usual nuclei (helium, carbon, etc.), hosting anomalous electron states, can be referred to as anomalous nuclei. It could be many anomalous electrons bound to one nucleus.

Nature allows anomalous neutrons and nuclei. If they exist in the universe, they could exhibit themselves in experiments. This way one can put a question on influence of atoms with anomalous nuclei on biological molecules.

VIII. DISCUSSIONS

Macroscopic mechanical perturbations in solids or liquids are of low energy and not expected to activate high energy processes typical for nuclear reactions. However those slow varying in time perturbations can trigger off electron transitions to anomalous states lying deep in the Dirac sea. These states are additional to the conventional Dirac sea levels and can exist under sufficiently large acceleration of nuclei. According to the preliminary evaluations in Sec. III C, this acceleration should exceed the certain fluctuation level.

Accompanying gamma radiation, in the range of $10\,MeV$, is connected to electron but not to nuclear processes. So it is not nuclear energy. The phenomenon corresponds to the different aspect of high energy physics.

In the electron transitions to the anomalous states the electron can also give up its energy to nuclear collective modes. A subsequent nucleus deformation, like in fission, can lead to neutron emission. This is the case, when a high energy electron process initiate nuclear reaction. This resembles neutron emission caused by high energy electrons colliding the nucleus.

Thus under macroscopic mechanical perturbations in condensed matter nuclear reactions are possible. These two process are of different types and a priory hardly expected to be connected. However the concept of anomalous states links these worlds.

Formation of anomalous electron states is expected, when atoms strongly accelerate (decelerate). The example of such process is an ion beam colliding a target in experiments with artificial ion beams, glow discharge, high voltage air discharge, etc.

The collision of a target by the low-energy $(E \sim 100\,eV)$ ions in a beam is expected to result in the high energy $(\omega \sim 10\,MeV)$ electromagnetic radiation. The energy ω depends on type of ions but not on E. This way $100\,eV$ ion produces $10\,MeV$ from "nothing". A neutron emission is also possible.

The experiments with high voltage discharge in air (lab lightning) [8, 9] revealed the high energy neutron and gamma radiation in the approximately $10\,MeV$ range. This radiation penetrated through the $10\,cm$ thick lead wall. The amount of $10\,MeV$ exceeded the energy directly acquired by each particle in the experiment. With this directly acquired energy nuclear reactions were impossible. In the paper [10] it was reasonably concluded that the known fundamental interactions could not allow prescribing the observed events to neutrons in [8, 9].

In spite of $10\,MeV$ quanta were not expected to appear, it was a small power station producing $100\,J/s$ in the form of those quanta and acting $10\,ns$, which is the duration of the emission within each discharge event. It is highly likely that this paradoxical radiation of the high energy quanta and neutrons (anomalous radiation) was caused by electron transitions to the anomalous levels.

That small power station is a prototype of real devices based on radiation of the anomalous energy. If, instead of separate discharges, to perform a steady process with an ion beam or something like this, when 10^{18} atoms (less than 1mg of matter) become in the anomalous state, this power station will produce $10^{15}J$ every second. Such energy is released under the explosion of one megaton of trotyl. For general comparison, the power of that station would exceed two orders of magnitude one of the biggest industrial power plant.

Besides fast ion experiments, acceleration of nuclei (resulting in anomalous states and thus in a high energy emission) is possible under a strong mechanical action on solids. In this case lattice sites jump to new positions. For example, it could be under dislocation motion in solids. The neutron emission under the mechanical crash of solids was reported in [13, 14].

In the phenomenon of sonoluminescence the surface of the collapsing bubble collides atoms of the gas inside it. The acceleration of these atoms is expected to lead to the creation of the anomalous states located now on nuclei of the gas atoms.

This provides another (anomalous) mechanism of sonoluminescence, which is not underlain by a mechanical energy transfer from the moving bubble surface to the gas inside. Thus the conventional heating of the gas in the bubble is expected to be accompanied by gamma radiation in the $10\,MeV$ range.

The singular anomalous state can be converted into physical one without a dynamic macroscopic perturbation. This occurs due to the electron-photon interaction resulting in "vibration" in space of the singularity position. Such process results in smearing of the singularity on the certain radius, less that the nucleus radius, and

thus the state becomes physical.

It is unusual that an electron based state arises inside an atomic nucleus by formation of a heavy cloud of virtual photons. The binding energy of this subnuclear state is in the range of tens of MeV. The spontaneous creation of this state is impossible since it is separated by a non-transparent energy barrier from usual states.

One can look from the different angle. Suppose the subnuclear state, associated with proton, to be already formed in the past. The resulting anomalous neutron is not an elementary particle but rather compound one.

The anomalous neutron is a stable and neutral Bose particle, of approximately neutron mass and size, carrying non-zero baryon and lepton numbers. The anomalous neutron can be referred to as anomalous particle. The electron, inside it, is not "amalgamated" with the proton by anti-neutrino emission. The anomalous neutron can be treated as an atom of $10^{-15}m$ size.

Since the charge distribution in the middle of neutron resembles one for proton, the neutron also can host the anomalous electron state. The resulting anomalous particle is negatively charged, of approximately neutron mass and size, and carrying non-zero baryon and lepton numbers. This anomalous particle can exist if the neutron, hosting the anomalous electron, is stable in contrast to the free neutron. This is possible if the energy, associated with the anomalous state, dominates the energy ($\sim mc^2$) of the weak processes responsible for the neutron decay. Thus it is not clear at present whether the hosting neutron will be stable or not.

The usual nuclei (helium, carbon, etc.), hosting anomalous electron states, can be referred to as anomalous nuclei.

Nature allows anomalous neutrons and nuclei. If they exist in the universe, they could exhibit themselves in experiments. This way one can put a question on influence of atoms with anomalous nuclei on biological molecules.

There is another aspect of the phenomenon proposed. Anomaly in quantum field theory corresponds to any phenomenon that arises, when a quantity that becomes zero, according to quantum mechanics, acquires a finite value, when quantum field theory is used. A non-trivial example is chiral anomaly in QED [58, 59] (see also [60–62]). In the Dirac massless quantum mechanics the chiral current $\bar{\psi}\gamma^5\gamma^\mu\psi$ conserves. When moving from the quantum mechanics to QED, this conservation violates. In our case the quantum mechanical state of the zero size becomes physical with a finite width by application of quantum fields. Therefore this phenomenon can be treated as anomaly.

IX. CONCLUSIONS

Macroscopic mechanical phenomena in condensed matter trigger off formation of anomalous electron states. Falling to the anomalous level electrons lead to gamma radiation in the $10\,MeV$ energy range. This is anomalous

but not nuclear energy. The phenomenon corresponds to the different aspect of high energy physics. Associated excitation of nuclear collective modes results in neutron emission. Thus anomalous electron states link usual macroscopic phenomena in condensed matter and high energy processes typical for nuclear reactions. Paradoxical experimental results on gamma and neutron radiation in high voltage discharge, providing energy from "nothing", are in agreement with the concept of anomalous states.

Nature allows anomalous neutron, which is a stable and neutral Bose particle, of approximately neutron mass and size, carrying non-zero baryon and lepton numbers.

Acknowledgments

I am grateful to J. Engelfried and A. M. Loske for stimulating discussions. This work was supported by CONA-CYT through grant 237439.

Appendix A: CUT OFF SINGULARITY

Suppose the nuclear displacement has the z-component ξ only. Eqs. (54) and (55) with $\varepsilon - \varepsilon_b = \Delta \varepsilon$ and the notation $\mathbf{R} = (\boldsymbol{\rho}, z)$ take the forms at $R < r_N$ ($\hbar = c = 1$)

$$\left(\Delta\varepsilon - \lambda R^2 - i\dot{\xi}\frac{\partial}{\partial z}\right)\Phi' = -i\left(\sigma_z\frac{\partial}{\partial z} + \boldsymbol{\sigma}\cdot\frac{\partial}{\partial\boldsymbol{\rho}}\right)\Theta',$$
(A1)

$$2m\Theta' = -i\left(\sigma_z \frac{\partial}{\partial z} + \boldsymbol{\sigma} \cdot \frac{\partial}{\partial \boldsymbol{\rho}}\right) \Phi'$$
 (A2)

The solution of Eqs. (A1) is

$$\Phi'(\boldsymbol{\rho}, z) = \int^{z} \frac{dz_{1}}{\dot{\xi}} A(\rho, z, z_{1}) \left(\boldsymbol{\sigma} \cdot \frac{\partial}{\partial \boldsymbol{\rho}} + \sigma_{z} \frac{\partial}{\partial z_{1}} \right) \Theta'(\boldsymbol{\rho}, z_{1}),$$
(A3)

where

$$A(\rho, z, z_1) = \exp\left[\frac{i(z^3 - z_1^3)}{3l^3} + \frac{i(z - z_1)}{l^3} \left(\rho^2 - l^2\right)\right].$$
(A4)

The parameters l and $\Delta \varepsilon$ are defined by (56) and (57). The substitution of (A3) into (A2) leads to the equation for Θ'

$$\left[2m\dot{\xi} + i\left(\sigma_{z}\boldsymbol{\sigma}\cdot\frac{\partial}{\partial\boldsymbol{\rho}} + \frac{\partial}{\partial z}\right)\right]\Theta'(\boldsymbol{\rho},z)$$

$$= \int_{z}^{\infty} dz_{1}A(\boldsymbol{\rho},z,z_{1})\left[\left(\frac{2}{3l} - \frac{\boldsymbol{\rho}^{2} + z^{2}}{l^{3}}\right)\sigma_{z} + i\boldsymbol{\sigma}\cdot\frac{\partial}{\partial\boldsymbol{\rho}}\right] - \frac{2(z-z_{1})}{l^{3}}\boldsymbol{\sigma}\cdot\boldsymbol{\rho}\right]\left(\boldsymbol{\sigma}\cdot\frac{\partial}{\partial\boldsymbol{\rho}} + \sigma_{z}\frac{\partial}{\partial z_{1}}\right)\Theta'(\boldsymbol{\rho},z_{1}).$$
(A5)

At R > l the typical $(z - z_1)$ in the exponent (A4) l^3/R^2 is small resulting in locality on z. Thus the term

 $\dot{\xi}\partial/\partial z$ in (A1) can be dropped and the forms $\Phi' \sim 1/R^2$ and $\Theta' \sim R$ are restored.

In (A5) one can start with $\rho, z \lesssim l$ and a non-singular $\Theta'(\boldsymbol{\rho}, z)$. Under increase of R, at R > l, $\Theta'(\boldsymbol{\rho}, z)$ will be a superposition of forms (39) and (40). Playing with ρ -dependence of $\Theta'(\boldsymbol{\rho}, z)$ at $\rho, z \lesssim l$, one can obtain a necessary anomalous form (40) at R > l. Consequently, it follows from (A3) that $\Phi'(0,0)$ is finite. In other words, the term $\dot{\xi}\partial/\partial z$ in (A1) results in cut off the singularity as accounted in (58).

The equation for the positron (charge conjugate [2]) wave function, with $\varepsilon = |\varepsilon_b|$, contains the combination $\lambda R^2 - i\dot{\xi}\partial/\partial z$ that differs from (A1). Thus the charge conjugate wave function essentially differs from one given by (A1) and (A2). For this reason, the dynamic anomalous state, strictly speaking, is not of positron type.

Appendix B: PROBABILITY OF PHOTON EMISSION

The anomalous state b is described by the wave function (60). This anomalous state can be occupied by a transition (with gamma radiation) from the usual atomic state A. This process is analogous to pair annihilation. The corresponding transition rate is (in physical units) [22]

$$\frac{1}{\tau_A} = \frac{e^2 c}{4\pi} \int \frac{d^3 k}{k} \langle A | \gamma^{\mu} \exp(i \mathbf{k} \cdot \mathbf{R}) | b \rangle
\langle b | \gamma^{\mu} \exp(-i \mathbf{k} \cdot \mathbf{R}) | A \rangle \delta(mc^2 - \varepsilon_b - \hbar ck).$$
(B1)

One estimates

$$\int \frac{d^3k}{k} \delta(mc^2 - \varepsilon_b - \hbar ck) \sim \frac{\varepsilon_b}{(\hbar c)^2}.$$
 (B2)

The proper wave function in a heavy atom is of the type $\psi_A(R) \sim \exp(-R^2/a_0^2)/a_0^{3/2}$. Here $a_0 \sim a_B/Z^{1/3}$ [1], where a_B is the Bohr radius. From here it follows that $1/R \sim k \sim q \sim (Ze^2/\hbar c)1/r_N$. One should put $|b\rangle \sim 1/R\sqrt{L}$ (60). The nucleus radius is $r_N = r_0 Z^{1/3}$, where $r_0 \sim 10^{-15} m$.

With the above estimates

$$\frac{1}{\tau_A} \sim \frac{c}{ZL} \left(\frac{\hbar c}{e^2}\right)^2 \left(\frac{r_0}{a_B}\right)^3 \tag{B3}$$

is the transition rate to the anomalous state of the atomic electron from the state A. The gamma quantum of the energy $|\varepsilon_b|$ is emitted. The probability of the transition to the anomalous state in the atom with Z electrons, $w_A \sim Z(L/c)(1/\tau_G)$, is proportional to the time $(t-t_0) \sim L/c \sim 10^{-19} s$ in (60), when the emitted wave packet overlaps the nucleus. Thus the probability of gamma radiation by one atom during the time interval $1/\Delta\varepsilon$ is

$$w_A \sim \left(\frac{\hbar c}{e^2}\right)^2 \left(\frac{r_0}{a_B}\right)^3 \sim 10^{-10}.$$
 (B4)

After leaving of the gamma quantum and anomalous electron the anomalous state becomes non-occupied again. Thus the emission process repeats every time in-

terval $1/\Delta\varepsilon$ until the anomalous state is supported by the external perturbation. This way one atom emits gamma quanta with the rate $\sim 10^{-10}/10^{-19}s = 10^91/s$.

- [1] L. D. Landau and E. M. Lifshitz, *Quantum Mechanics* (Pergamon, New York, 1977).
- [2] V. B. Berestetskii, E. M. Lifshitz, and L. P. Pitaevskii, Quantum Electrodynamics (Addison-Wesley, 2000).
- [3] L. Schiff, H. Snyder, and J. Weinberg, Phys. Rev. 57, 315 (1940).
- [4] V. Alonso, S. Vincenzo, and L. Mondino, Eur. J. Phys., 18, 315 (1997).
- G. Esposito, J. Phys. A: General Physics 32, 5643 (1999).
- [6] H. Akcay, Phys. Lett. A 373, 616 (2009).
- [7] K. J. Weeks and P. G. O'Shea, Med. Phys. 25, 488 (1998).
- [8] A. V. Agafonov, A. V. Bagulya, O. D. Dalkarov, M. A. Negodaev, A. V. Oginov, A. S. Rusetskiy, V. A. Ryabov, and K. V. Shpakov, Phys. Rev. Lett. 111, 115003 (2013).
- [9] A. V. Agafonov, V. A. Bogachenkov, A. P. Chubenko, A. V. Oginov, A. A. Rodionov, A. S. Rusetskiy, V. A. Ryabov, A. L. Shepetov, and K. V. Shpakov, J. Phys. D: Appl. Phys. 50, 165202 (2017).
- [10] L. P. Babich, Phys. Rev. C **92**, 044602 (2015).
- [11] L. I. Urutskoev, V. I. Liksonov, and V. G. Tsinoev, Ann. Fond. L. de Broglie 27, 701 (2002).
- [12] D. Priem, G. Racineux, G. Lochak, C. Daviau, D. Far-gue, M. Karatchencheff, and H. Lehn, Ann. Fond. L. de Broglie 33, 120 (2008).
- [13] B. V. Derjaguin, A. G. Lipson, V. A. Kluev, D. M. Salov, and Yu. P. Toporov, Nature 341, 492 (1989).
- [14] F. Cardone, A. Carpinteri, and G. Lacidogna, Phys. Lett. A 373, 4158 (2009).
- [15] A. Spallone, O. M. Calamai, and P. Tripodi, Phys. Lett. A 374, 3957 (2010).
- [16] G. Ericsson, S. Pomp, H. Sjöstrand, and E. Traneus, Phys. Lett. A 374, 750 (2010).
- [17] S. J. Putterman and K. R. Weninger, Annu. Rev. Fluid Mech. 32, 445 (2000).
- [18] M. P. Brenner, Rev. Mod. Phys. 74, 425 (2002).
- [19] F. R. Young, Sonoluminescence (CRC Press, 20005).
- [20] R. C. Barrett, Reports on Progr. in Phys. 37, 1 (2001).
- [21] F. Zachariasen, Phys. Rev. 102, 295 (1956).
- [22] A. I. Akhiezer and V. B. Berestetskii, "Quantum Electrodynamics" (Interscience, New York, 1965).
- [23] R. C. Tolman and T. D. Stewart, Phys. Rev. 8, 97 (1916).
- [24] E. Condon, Phys. Rev. **32**, 858 (1928).
- [25] R. MacKenzie, A. Morin-Duchesne, H. Paquette, and J. Pinel, Phys. Rev. A 76, 044102 (2007).
- [26] S. L. Glashow, Nucl. Phys. **22**, 579 (1961).
- [27] F. Englert and R. Brout, Phys. Rev. Lett. 13, 321 (1964).
- [28] P. Higgs, Phys. Lett. **12**, 132 (1964).
- [29] A. A. Abrikosov, Fundamentals of the Theory of Metals (North Holland, 1988).
- [30] W. Bothe and W. Gentner, Z. Phys. 106, 236 (1937).
- [31] A. B. Migdal, J. Phys. USSR, 8, 331 (1947).
- [32] G. C. Baldwin and G. S. Klaiber, Phys. Rev. **71**, 3 (1947).

- [33] W. C. Barber and W. D. George, Phys. Rev. 116, 1551 (1959).
- [34] G. Ben-Dor, T. Elperin, O. Igra, and A. Lifshitz, Handbook of Shock Waves (Academic, San Diego, San Francisco, New York, Boston, 2001).
- [35] I. V. Ostrovskii, O. A. Korotchenkov, T. Goto, H. G. Grimmeiss, Phys. Reports 311, 1 (1999).
- [36] F. Fernandez, A. M. Loske, and B. I. Ivlev, arXiv:1804.00530.
- [37] R. P. Taleyarkhan, C. D. West, J. S. Cho, R. T. Lahey Jr., R. I. Nigmatulin, and R. C. Block, Science 295, 1868 (2002).
- [38] C. G. Camara, S. D. Hopkins, K. S. Suslick, and S. J. Putterman, Phys. Rev. Lett. 98, 064301 (2007).
- [39] W. G. Hoover, Phys. Rev. Lett. 42, 1531 (1979).
- [40] C. G. Camara, J. V. Escobar, J. R. Hird, and S. J. Putterman, Nature 455, 1089 (2008).
- [41] D. Shapira, Revista Mexicana de Fisica S 57, 60 (2011).
- [42] H. A. Bethe, Phys. Rev. **72**, 339 (1947).
- [43] T. A. Welton, Phys. Rev. 74, 1157 (1948).
- [44] A. B. Migdal, Qualitative Methods in Quantum Theory (Addison-Wesley, 2000).
- [45] E. B. Kolomeisky, arXiv:1203.1260.
- [46] A. Larkin and A. Varlamov, Theory of Fluctuations in Superconductors (Oxford, 2005).
- [47] J. M. Ziman, Principles of the theory of solids (Cambridge at the University Press, 1964).
- [48] C. Kittel, Quantum theory of solids (John Willey and Sons, 1963).
- [49] L. D. Landau, Phys. Zs. Sowjet. 3, 664 (1933).
- [50] S. I. Pekar, Research in Electron Theory of Crystals (US AEC Transl. AEC-tr-555, 1951).
- [51] H. Fröhlich, Adv. Phys. 3, 325 (1954).
- [52] R. P. Fevnman, Phys. Rev. **97**, 660 (1955).
- [53] E. I. Rashba, "Polarons", in Encyclopedia of Condensed Matter Physics (Elsevier, 2005).
- [54] A. O. Caldeira and A. J. Leggett, Annals of Phys. 149, 374 (1983).
- [55] J. T. Devreese, arXiv:cond-mat/0004497.
- [56] B. I. Ivlev, Can. J. Phys. 94, 1253 (2016). arXiv:1510.01279.
- [57] A. J. Leggett, Quantum tunneling of macroscopic variables, in *Quantum Tunneling in Condensed Media* (Elsevier, 1992).
- [58] S. L. Adler, Phys. Rev. **177**, 2426 (1969).
- [59] J. S. Bell and R. Jackiw, Nuovo Cimento 60, 47 (1969).
- [60] P. H. Frampton and T. W. Kephart, Phys. Rev. Lett. 50, 1343 (1983).
- [61] A. R. White, Phys. Rev. D 69, 096002 (2004).
- [62] K. Fujikawa and H. Suzuki, Path Integrals and Quantum Anomalies (Clarendon Press, 2004).