MODEL-BASED OFFLINE PLANNING

Arthur Argenson aarg@google.com Google Research Gabriel Dulac-Arnold dulacarnold@google.com Google Research

ABSTRACT

Offline learning is a key part of making reinforcement learning (RL) useable in real systems. Offline RL looks at scenarios where there is data from a system's operation, but no direct access to the system when learning a policy. Recent work on training RL policies from offline data has shown results both with model-free policies learned directly from the data, or with planning on top of learnt models of the data. Model-free policies tend to be more performant, but are more opaque, harder to command externally, and less easy to integrate into larger systems. We propose an offline learner that generates a model that can be used to control the system directly from data, without ever interacting with the system. We show the performance of our algorithm, Model-Based Offline Planning (MBOP) on a series of robotics-inspired tasks, and demonstrate its ability to leverage planning to respect environmental constraints. We are able to find near-optimal polices for certain simulated systems from as little as 50 seconds of real-time system interaction, and create zero-shot goal-conditioned policies on a series of environments.

1 INTRODUCTION

Learnt policies for robotic and industrial systems have the potential to both increase existing systems' efficiency & robustness, as well as open possibilities for systems previously considered too complex to control. Learnt policies also afford the possibility for non-experts to program controllers for systems that would currently require weeks of specialized work. Currently, however, most approaches for learning controllers require significant interactive time with a system to be able to converge to a performant policy. This is often either undesirable or impossible due to operating cost, safety issues, or system availability. Fortunately, many systems are designed to log sufficient data about their state and control choices to create a dataset of operator commands and resulting system states. In these cases, controllers could be learned offline, using algorithms that produce a good controller using only these logs, without ever interacting with the system. In this paper we propose such an algorithm, which we call Model-Based Offline Planning (MBOP), which is able to learn policies directly from logs of a semi-performant controller without interacting with the corresponding environment. It is able to leverage these logs to generate a more performant policy than the one used to generate the logs, which can subsequently be goal-conditioned or constrained dynamically during system operation.

Learning from logs of a system is often called 'Offline Reinforcement Learning' (Wu et al., 2019; Peng et al., 2019; Fujimoto et al., 2019; Wang et al., 2020) and both model-free (Wu et al., 2019; Wang et al., 2020; Fujimoto et al., 2019; Peng et al., 2019) and model-based (Yu et al., 2020; Kidambi et al., 2020) approaches have been proposed to learn policies in this setting. Current modelbased approaches, MOPO (Yu et al., 2020) and MoREL (Kidambi et al., 2020), learn a model to train a model-free policy in a Dyna-like (Sutton & Barto, 2018) manner. Our proposed approach, MBOP, is a model-based approach that leverages Model-Predictive Control (MPC) (Rault et al., 1978) and extends the MPPI (Williams et al., 2017b) trajectory optimizer to provide a goal or reward-conditioned policy using real-time planning. It combines three main elements: a learnt world model, a learnt behavior-cloning policy, and a learnt fixed-horizon value-function.

MBOP's key advantages are its data-efficiency and adaptability. MBOP is able to learn policies that perform better than the demonstration data from as little as 100 seconds of simulated system time (equivalent to 5000 steps). A single trained MBOP policy can be conditioned with a reward function,

a goal state, as well as state-based constraints, all of which can be non-stationary, allowing for easy control by a human operator or a hierarchical system. Given these two key advantages, we believe it to be a good candidate for real-world use in control systems with offline data.

We contextualize MBOP relative to existing work in Section 2, and describe MBOP in Section 3. In Section 4.2, we demonstrate MBOP's performance on standard benchmark performance tasks for offline RL, and in Section 4.3 we demonstrate MBOP's performance in zero-shot adaptation to varying task goals and constraints. In Section 4.4 we perform an ablation analysis and consider combined contributions of MBOP's various elements.

2 RELATED WORKS

Model-Based approaches with neural networks have shown promising results in recent years. Guided Policy Search (Levine & Koltun, 2013) leverages differential dynamic programming as a trajectory optimizer on locally linear models, and caches the resulting piece-wise policy in a neural network. Williams et al. (2017b) show that a simple model-based controller can quickly learn to drive a vehicle on a dirt track, the BADGR robot (Kahn et al., 2020) also uses Model-Predictive Path Integral (MPPI) (Williams et al., 2017a) with a learned model to learn to navigate to novel locations, Yang et al. (2020) show good results learning legged locomotion policies using MPC with learned models, and (Ebert et al., 2018) demonstrate flexible robot arm controllers leveraging learned models with image-based goals. Silver et al. (2016) have shown the power of additional explicit planning in various board games including Go. More recently planning-based algorithms such as PlaNet (Hafner et al., 2019b) have shown strong results in pixel-based continuous control tasks by leveraging latent variational RNNs. Simpler approaches such as PDDM (Nagabandi et al., 2020) or PETS (Chua et al., 2018) have shown good results using full state information both in simulation and on real robots. MBOP is strongly influenced by PDDM (Nagabandi et al., 2020) (itself an extension on PETS (Chua et al., 2018)), in particular with the use of ensembles and how they are leveraged during planning. PDDM was not designed for offline use, and MBOP adds a value function composition as well as a policy prior during planning to increase data efficiency and strengthen the set of priors for offline learning. It leverages the same trajectory re-weighting approach used in PDDM and takes advantage of its beta-mixture of the T trajectory buffer.

Both MoREL (Kidambi et al., 2020) and MOPO (Yu et al., 2020) leverage model-based approaches for offline learning. This is similar to approaches used in MBPO (Janner et al., 2019) and DREAMER (Hafner et al., 2019a), both of which leverage a learnt model to learn a model-free controller. MoREL and MOPO, however, due to their offline nature, train their model-free learner by using a surrogate MDP which penalizes for underlying model uncertainty. They do not use the models for direct planning on the problem, thus making the final policy task-specific. MOPO demonstrate the ability of their algorithm to alter the reward function and re-train a new policy according to this reward, but cannot leverage the final policy to dynamically adapt to an arbitrary goal or constrained objective. Matsushima et al. (2020) use a model-based policy for deployment efficient RL. Their use case is a mix between offline and online RL, where they consider that there is a limited number of deployments. They share a similarity in the sense that they also use a behavior-cloning policy π_{β} to guide trajectories in a learned ensemble model, but perform policy improvement steps on a parametrized policy initialized from π_{β} using a behavior-regularized objective function. Similarly to MoREL and MOPO their approach learns a parameterized policy for acting in the real system.

The use of a value function to extend the planning horizon of a planning-based policy has been previously proposed by Lowrey et al. (2018) with the POLO algorithm. POLO uses a ground-truth model (e.g. physics simulator) with MPPI/MPC for trajectory optimization. POLO additionally learns an approximate value-function through interaction with the environment which is then appended to optimized trajectories to improve return estimation. Aside from the fact that MBOP uses an entirely approximate & learned model, it uses a similar idea but with a fixed-horizon value function to avoid bootstrapping, and separate heads of the ensemble during trajectory optimization. BC-trained policies as sampling priors have been looked at by POPLIN (Wang & Ba, 2019). POPLIN does not use value bootstrapping, and re-samples an ensemble head at each timestep during rollouts, which likely provides less consistent variations in simulated plans. They show strong results relative to a series of model-based and model-free approaches, but do not manage to perform on the Gym Walker environment. Additionally, they are overall much less data efficient than MBOP and do not demonstrate performance in the offline setting.

Task-time adaptation using model-based approaches has been considered previously in the modelbased literature. Lu et al. (2019) look at mixing model-free and model-based approaches using notions of uncertainty to allow for adaptive controllers for non-stationary problems. Rajeswaran et al. (2020) use a game-theoretic framework to describe two adaptive learners that are both more sample efficient than common MBRL algorithms, as well as being more robust to non-stationary goals and system dynamics. MBOP is able to perform zero-shot adaptation to non-stationary goals and constraints, but does not provide a mechanism for dealing with non-stationary dynamics. If brought into the on-line settings, approaches from these algorithms such as concentrating on recent data, could however be leveraged to allow for this.

Previous approaches all look at various elements present in MBOP but none consider the full combination of a BC prior on the trajectory optimizer with a value-function initialization, especially in the case of full offline learning. Along with this high-level design, many implementation details such as consistent ensemble sampling during rollouts, or averaging returns over ensemble heads, appear to be important for a stable controller from our experience.

3 MODEL-BASED OFFLINE PLANNING

Our proposed algorithm, MBOP (Model-Based Offline Planning), is a model-based RL algorithm able to produce performant policies entirely from logs of a less-performant policy, without ever interacting with the actual environment. MBOP learns a world model and leverages a particle-based trajectory optimizer and model-predictive control (MPC) to produce a control action conditioned on the current state. It can be seen as an extension of PDDM (Nagabandi et al., 2020), with a behavior-cloned policy used as a prior on action sampling, and a fixed-horizon value function used to extend the planning horizon.

In this following sections, we introduce the Markov Decision Process (MDP) formalism, briefly explain planning-based approaches, discuss offline learning, and then introduce the elements of MBOP before describing the algorithm in full.

3.1 MARKOV DECISION PROCESS

Let us model our tasks as a Markov Decision Process (MDP), which can be defined as a tuple (S, A, p, r, γ) , where an agent is in a state $s_t \in S$ and takes an action $a_t \in A$ at timestep t. When in state s_t and taking an action a_t , an agent will arrive in a new state s_{t+1} with probability $p(s_{t+1}|s_t, a_t)$, and receive a reward $r(s_t, a_t, s_{t+1})$. The cumulative reward over a full episode is called the return R and can be truncated to a specific horizon as R_H . Generally reinforcement learning and control aim to provide an optimal policy function $\pi^s : S \to A$ which will provide an action a_t in state s_t which will lead to the highest long-term return: $\pi^*(s_t) = \arg \max_{a \in A} \sum_{t=1}^{\infty} \gamma^t r(s_t, \pi^*(s_t))$, where γ is a time-wise discounting factor that we fix to $\gamma = 1$, and therefore only consider finite-horizon returns.

3.2 PLANNING WITH LEARNED MODELS

A large body of the contemporary work with MDPs involves Reinforcement Learning (RL) Sutton & Barto (2018) with model-free policies Mnih et al. (2015); Lillicrap et al. (2015); Schulman et al. (2017); Abdolmaleki et al. (2018). These approaches learn some form of policy network which provides its approximation of the best action a_t for a given state s_t often as a single forward-pass of the network. MBOP and other model-based approaches Deisenroth & Rasmussen (2011); Chua et al. (2018); Williams et al. (2017b); Hafner et al. (2019b); Lowrey et al. (2018); Nagabandi et al. (2020) are very different. They learn an approximate model of their *environment* and then use a planning algorithm to find a high-return trajectory through this model, which is then applied to the environment ¹. This is interesting because the final policy can be more easily adapted to new

¹This approach is often called Model-Based Reinforcement Learning (MBRL) in the literature, but we chose to talk more generally about planning with learned models as the presence of a reward is not fundamentally necessary and the notion of *reinforcement* is much less present.

tasks, be made to respect constraints, or offer some level of explainability. When bringing learned controllers to industrial systems, many of these aspects are highly desireable, even to the expense of raw performance.

3.3 OFFLINE LEARNING

Most previous work in both reinforcement learning and planning with learned models has assumed repeated interactions with the target environment. This assumption allows the system to gather increased data along trajectories that are more likely, and more importantly to provides counterfactuals, able to contradict prediction errors in the learned policy, which is fundamental to policy improvement. In the case of offline learning, we consider that the environment is *not* available during the learning phase, but rather that we are given a dataset \mathcal{D} of interactions with the environment, representing a series of timestep tuples (s_t, a_t, r_t, s_{t+1}) . The goal is to provide a performant policy π given this particular dataset \mathcal{D} . Existing RL algorithms do not easily port over to the offline learning setup, for a varied set of reasons well-covered in Levine et al. (2020). In our work, we use the real environment to benchmark the performance of the produced policy. It is important to point out that oftentimes there is nevertheless a need to evaluate the performance of a given policy π without providing access to the final system, which is the concern of Off Policy Evaluation (OPE) Precup (2000); Nachum et al. (2019) and Offline Hyperparameter Selection(OHS) Paine et al. (2020) which are outside the scope of our contribution.

3.4 LEARNING DYNAMICS, ACTION PRIORS, AND VALUES

MBOP uses three parameterized function approximators for its planning algorithm. These are:

- 1. $f_m : S \times A \to S \times \mathbb{R}$, a single-timestep model of environment dynamics such that $(\hat{r}_t, \hat{s}_{t+1}) = f_m(s_t, a_t)$. This is the model used by the planning algorithm to roll out potential action trajectories. We will use $f_m(s_t, a_t)_s$ to denote the state prediction and $f_m(s_t, a_t)_r$ for the reward prediction.
- 2. $f_b : S \times A \to A$, a behavior-cloned policy network which produces $a_t = f_b(s_t, a_{t-1})$, and is used by the planning algorithm as a prior to guide trajectory sampling.
- 3. $f_R : S \times A \to \mathbb{R}$ is a truncated value function, which provides the expected return over a fixed horizon R_H of taking a specific action a in a state s, as $\hat{R}_H = f_R(s_t, a_{t-1})$.

Each one is a bootstrap ensemble (Lakshminarayanan et al., 2017) of K feed-forward neural networks, thus f_m is composed of $f_m^i \forall i \in [1, K]$, where each f_m^i is trained with a different weight initialization but from the same dataset \mathcal{D} . This approach has been shown to work well empirically to stabilize planning (Nagabandi et al., 2020; Chua et al., 2018). Each of the ensemble member networks is optimized to minimize the L_2 loss on the predicted values in the dataset \mathcal{D} in a standard supervised manner.

3.5 MBOP-POLICY

MBOP uses Model-Predictive Control (Rault et al., 1978) to provide actions for each new state as $a_t = \pi(s_t)$. MPC works by running a fixed-horizon planning algorithm at every timestep, which returns a trajectory T of length H. MPC selects the first action from this trajectory and returns it as a_t . This fixed-horizon planning algorithm is effectively a black box to MPC, although in our case we have the MPC loop carry around a global trajectory buffer T. A high-level view of the policy loop using MPC is provided in Algorithm 1.

The MBOP-Policy loop is straightforward, and only needs to keep around T at each timestep. MPC is well-known to be a surprisingly simple yet effective method for planning-based control. Finding a good trajectory is however more complicated, as we will see in the next section.

3.6 MBOP-TRAJOPT

MBOP-Trajopt extends ideas used by PDDM (Nagabandi et al., 2020) by adding a policy prior (provided by f_b) and value prediction (provided by f_R). The full algorithm is described in Algorithm

Algorithm 1 High-Level MBOP-Policy

1: Let \mathcal{D} be a dataset of E episodes 2: Train f_m, f_b, f_R on \mathcal{D} 3: Initialize planned trajectory: $T^0 = [0_0, \dots, 0_{H-1}].$ 4: for $t = 1..\infty$ do 5: Observe s_t 6: $T^t = \text{MBOP-Trajopt}(T^{t-1}, s_t, f_m, f_b, f_r)$ \triangleright Update planned trajectory T^t starting at T_0 . 7: $a_t = T_0^t$ 8: end for

 \triangleright Use first action T_0 as $\pi(s_t)$

Algorithm 2 MBOP-Trajopt

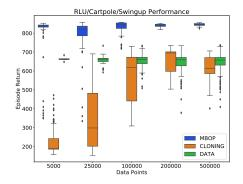
1: procedure MBOP-TRAJOPT $(s, T, f_m, f_b, f_R, H, N, \sigma^2, \beta, \kappa)$ 2: Set $\mathbf{R}_N = \vec{0}_N$ ▷ This holds our N trajectory returns. 3: Set $\mathbf{A}_{N,H} = \vec{0}_{N,H}$ ▷ This holds our N action trajectories of length H. 4: 5: for n = 1..N do \triangleright Sample N trajectories over horizon H. 6: $l=n \mod K$ ▷ Use consistent ensemble head throughout trajectory. 7: $s_1 = s, a_0 = T_0, R = 0$ 8: for t = 1..H do $\epsilon \sim \mathcal{N}(0, \sigma^2)$ 9: $a_t = f_b^{\hat{l}}(s_t, a_{t-1}) + \epsilon$ $\mathbf{A}_{n,t} = (1 - \beta)a_t + \beta T_{i=\min(t, H-1)}$ 10: \triangleright Sample current action using BC policy. 11: \triangleright Beta-mixture with previous trajectory T. $s_{t+1} = f_m^l(s_t, \mathbf{A}_{n,t})_s$ 12: ▷ Sample next state from environment model. $R = R + \frac{1}{K} \sum_{i=1}^{K} f_m^i(s_t, \mathbf{A}_{n,t})_r$ 13: ▷ Take average reward over all ensemble members. 14: end for $\mathbf{R}_{n} = R + \frac{1}{K} \sum_{i=1}^{K} f_{R}^{i}(s_{H+1}, \mathbf{A}_{n,H})$ 15: ▷ Append predicted return and store. 16: end for \mathbf{N} $\frac{\sum_{n=1}^{N} e^{\kappa \mathbf{R}_n} \mathbf{A}_{n,t+1}}{\sum_{n=1}^{N} e^{\kappa \mathbf{R}_n}}, \forall t \in [0, H-1]$ 17: ▷ Generate return-weighted average trajectory. 18: return 7 19: end procedure

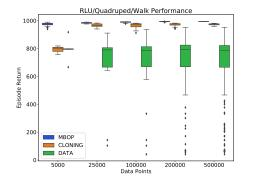
2. In essence, MBOP-Trajopt is an iterative guided-shooting trajectory optimizer with refinement. MBOP-Trajopt rolls out N trajectories of length H using f_m as an environment model. As f_m is actually an ensemble with K members, we denote the l^{th} ensemble member as f_m^l . Line 6 of Alg. 2 allows the *n*th trajectory to always use the same *l*th ensemble member for both the BC policy and model steps. This use of consistent ensemble members for trajectory rollouts is inspired by PDDM. We point out that f_m models return both state transitions and reward, and so we denote the state component as $f_m(s_t, a_t)_s$ and the reward component as $f_m(s_t, a_t)_r$.

The policy prior f_h^l is used to sample an action which is then averaged with the corresponding action from the previous trajectory generated by MBOP-Trajopt. By maintaining T from one MPC step to another we maintain a trajectory prior that allows us to amortize trajectory optimization over time. The β parameter can be interpreted as a form of learning rate defining how quickly the current optimal trajectory should change with new rollout information (Wagener et al., 2019). We did not find any empirical advantage to the time-correlated noise in Nagabandi et al. (2020), instead opting for i.i.d. noise.

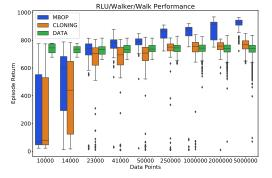
As opposed to the BC policy and environment model, reward model is calculated using the average over all ensemble members to calculate the expected return R_n for trajectory n. At the end of a trajectory, we append the predicted return for the final state and action by averaging over all members of f_R . The decision to take an average of returns vs using the ensemble heads was also inspired by the approach used in Nagabandi et al. (2020).

Once we have a set of trajectories and their associated return, we generate an average action for timestep t by re-weighting the actions of each trajectory according their exponentiated return, as in Nagabandi et al. (2020) and Williams et al. (2017b) (Alg 3, Line 17).

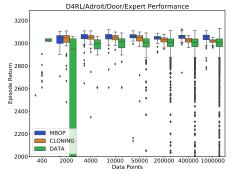




(a) Performance on RLU RWRL Cartpole Dataset



(b) Performance on RLU RWRL Quadruped Dataset



(c) Performance on RLU RWRL Walker Dataset



Figure 1: Performance of MBOP on various RLU and D4RL datasets. For each of the above tasks we have sub-sampled subsets of the original dataset to obtain the desired number of data points. The subsets are the same throughout the paper. The box plots describe the first quartile of the dataset, with the whiskers extending out to the full distribution, with outliers plotted individually, using the standard Seaborn (more info here).

Section 4 demonstrates how the combination of these elements makes our planning algorithm capable of generating improved trajectories over the behavior trajectories from \mathcal{D} , especially in low-data regimes. In higher-data regimes, variants of MBOP without the BC prior can also be used for goal & constraint-based control. Further work will consider the addition of goal-conditioned f_b and f_R to allow for more data-efficient goal and constraint-based control.

4 EXPERIMENTAL RESULTS

We look at two operating scenarios to demonstrate MBOP performance and flexibility. First we consider the standard offline settings where the evaluation environment and task are identical to the behavior policy's. We show that MBOP is able to perform well with very little data. We then look at MBOP's ability to provide controllers that can naturally transfer to novel tasks with the same system dynamics. We use both goal-conditioned tasks (that ignore the original reward function) and constrained tasks (that require optimising for the original reward under some state constraint) to demonstrate the MBOP's transfer abilities. Accompanying videos are available here: https://youtu.be/nxGGHdZOFts.

4.1 Methodology

We use standard datasets from the RL Unplugged (RLU) (Gulcehre et al., 2020) and D4RL (Fu et al., 2020) papers. For both RLU and D4RL, policies are trained from offline datasets and then evaluated on the corresponding environment. For datasets with high variance in performance, we discard episodes that are below a certain threshold for the training of f_b and f_R . This is only done on the Quadruped and Walker tasks from RLU, and only provides a slight performance boost – performance on unfiltered data for these two tasks can be found in the Appendix's 5.6. The unfiltered data is always used for training f_s . We perform a grid-search to find optimal parameters for each dataset, but for most tasks these parameters are mostly uniform. The full set of parameters for each experiment can be found in the Appendix Sec. 5.2. For experiments on RLU, we generated

Dataset type	Environment	BC (Ours)	MBOP (Ours)	МОРО	MBPO
random random random	halfcheetah hopper walker2d	$\begin{array}{c c} 0.0 \pm 0.0 \\ 9.0 \pm 0.2 \\ 0.1 \pm 0.0 \end{array}$	$\begin{array}{c} 6.3 \pm 4.0 \\ 10.8 \pm 0.3 \\ 8.1 \pm 5.5 \end{array}$	$\begin{array}{c} \textbf{31.9} \pm 2.8 \\ \textbf{13.3} \pm 1.6 \\ \textbf{13.0} \pm 2.6 \end{array}$	$\begin{array}{c} 30.7 \pm 3.9 \\ 4.5 \pm 6.0 \\ 8.6 \pm 8.1 \end{array}$
medium medium medium	halfcheetah hopper walker2d	$\begin{array}{c c} 35.0 \pm 2.5 \\ 48.1 \pm 26.2 \\ 15.4 \pm 24.7 \end{array}$	$\begin{array}{c} \textbf{44.6} \pm 0.8 \\ \textbf{48.8} \pm 26.8 \\ \textbf{41.0} \pm 29.4 \end{array}$	$\begin{array}{c} 40.2 \pm 2.7 \\ 26.5 \pm 3.7 \\ 14.0 \pm 10.1 \end{array}$	$\begin{array}{ } 28.3 \pm 22.7 \\ 4.9 \pm 3.3 \\ 12.7 \pm 7.6 \end{array}$
mixed mixed mixed	halfcheetah hopper walker2d	$\begin{array}{c} 0.0 \pm 0.0 \\ 9.5 \pm 6.9 \\ 11.5 \pm 7.3 \end{array}$	$\begin{array}{c} 42.3 \pm 0.9 \\ 12.4 \pm 5.8 \\ 9.7 \pm 5.3 \end{array}$	$54.0 \pm 2.6 \\92.5 \pm 6.3 \\42.7 \pm 8.3$	$\begin{array}{c} 47.3 \pm 12.6 \\ 49.8 \pm 30.4 \\ 22.2 \pm 12.7 \end{array}$
med-expert med-expert med-expert	halfcheetah hopper walker2d	$\begin{array}{c} 90.8 \pm 26.9 \\ 15 \pm 8.7 \\ 65.5 \pm 40.2 \end{array}$	$\begin{array}{c} \textbf{105.9} \pm 17.8 \\ 55.1 \pm 44.3 \\ \textbf{70.2} \pm 36.2 \end{array}$	$\begin{array}{c} 57.9 \pm 24.8 \\ 51.7 \pm 42.9 \\ 55.0 \pm 19.1 \end{array}$	9.7 ± 9.5 56.0 \pm 34.5 7.6 \pm 3.7

Table 1: Results for MBOP on D4RL tasks compare to MOPO (Yu et al., 2020) and MBPO (Janner et al., 2019), with values taken from the MOPO paper (Yu et al., 2020). As in Fu et al. (2020), we normalize the scores according to a converged SAC policy, reported in their appendix. Scores are reported averaged over 5 random seeds, with 20 episode runs per seed. \pm is one standard deviation and represents variance due to seed and episode. We have inserted our BC prior as the BC baseline, and have set performance to 0.0 when it is negative. We include the performance of behavior cloning (**BC**) from the batch data for comparison. We bold the highest mean.

additional smaller datasets to increase the difficulty of the problem. On all plots we also report the performance of the behavior policy used to generate the data (directly from the episode returns in the datasets) and label it as the DATA policy. All non-standard datasets will be available publicly.

For RLU the datasets are generated using a 70% performant MPO (Abdolmaleki et al., 2018) policy on the original task, and smaller versions of the datasets are a fixed set of randomly sampled contiguous episodes (Dulac-Arnold et al., 2020; Gulcehre et al., 2020). D4RL has 4 behavior policies, ranging from random behavior to expert demonstrations, and are fully described in Fu et al. (2020). On all datasets, training is performed on 90% of data and 10% is used for validation.

4.2 PERFORMANCE ON RL-UNPLUGGED & D4RL

For experiments on RLU we consider the unperturbed RWRL cartpole-swingup, walker and quadruped tasks (Tassa et al., 2018; Dulac-Arnold et al., 2020). For D4RL we consider the halfcheetah, hopper, walker2d and Adroit tasks (Brockman et al., 2016; Rajeswaran et al., 2017). Results for the RLU tasks as well as Adroit are presented in Figure 1. On the remaining D4RL tasks, results are compared to those presented by MOPO Yu et al. (2020) in Table 1 for four different data regimes (medium, medium-expert, medium-replay, random). For all experiments we report MBOP performance as well as the performance of a behavior cloning (BC) policy. The BC policy is simply the policy prior f_b , with the control action as the average ensemble output. We use this baseline to demonstrate the advantages brought about by planning beyond simple cloning.

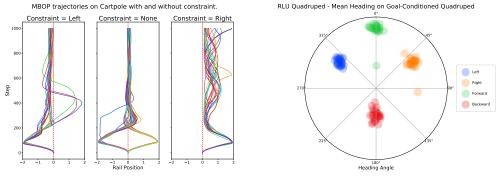
For the RLU datasets (Fig. 1), we observe that MBOP is able to find a near-optimal policy on most dataset sizes in Cartpole and Quadruped with as little as 5000 steps, which corresponds to 5 episodes, or approximately 50 seconds on Cartpole and 100 seconds on Quadruped. On the Walker datasets MBOP requires 23 episodes (approx. 10 minutes) before it finds a reasonable policy, and with sufficient data converges to a score of 900 which is near optimal. On most tasks, MBOP is able to generate a policy significantly better than the behavior data as well as the the BC prior.

For the Adroit task, we show that MBOP is able to outperform the behavior policy after training on a dataset of 50k data points generated by an expert policy (Fig. 1d). For other D4RL datasets, we compare to the performance of MOPO (Yu et al., 2020). We show that on the medium and medium-expert data regimes MBOP outperforms MOPO, sometimes significantly. However on higher-variance datasets such as random and mixed MBOP is not as performant. This is likely due to the reliance on policy-conditioned priors, which we hope to render more flexible in future work (for instance using multi-modal stochastic models). There are nevertheless many tasks where a human operator is running a systems in a relatively consistent yet sub-optimal manner, and one may want to either replicate or improve upon the operator's control policy. In such scenarios, MBOP would likely be able to not only replicate but improve upon the operator's control strategy.

4.3 ZERO-SHOT TASK ADAPTATION



(a) Visualized trajectories for constrained Cartpole.



(b) RLU Cartpole trajectories per constraint type



Figure 2: The above figures describe performance of MBOP on constrained & goal-conditioned tasks. Fig. 2a illustrates a sequences of frames from the RLU Cartpole task with constrained and unconstrained MBOP controllers. In the constrained cases MBOP prevents the cart from crossing the middle of the rail (dotted red line) and contains it to one side. Fig. 2b displays cart trajectories for constrained and unconstrained versions of the same controller. MBOP can maintain a performant policy (above 750) while respecting these constraints. Fig. 2c displays goal-conditioned performance on the RLU Quadruped. We ignore the original reward function and optimize directly for trajectories that maximize a particular velocity vector. Although influence from f_B and f_R biases the controller to maintain forward direction, we can still exert significant goal-directed influence on the policy.

One of the main advantages of using planning-based methods in the offline scenario is that they are easy to adapt to new objective functions. In the case of MBOP these would be novel objectives different from those optimized by the behavior policy that generates the offline data. We can easily take these new objectives into account by computing a secondary objective return as follows: $\mathbf{R'}_n = \sum_t f_{obj}(s_t)$ where f_{obj} is a user-provided function that computes a scalar objective reward given a state. We can then adapt the trajectory update rule to take into account the secondary objective:

$$T_t = \frac{\sum_{n=1}^{N} e^{\kappa \mathbf{R}_n + \kappa_{obj} \mathbf{R}'_n} \mathbf{A}_{n,t}}{\sum_{n=1}^{N} e^{\kappa \mathbf{R}_n + \kappa_{obj} \mathbf{R}'_n}}, \forall t \in [1, H].$$

To demonstrate this, we run MBOP on two types of modified objectives: goal-conditioned control, and constrained control. In goal-conditioned control, we ignore the original reward function ($\kappa = 0$) and define a new goal (such as a velocity vector) and optimize trajectories relative to that goal. In constrained operation, we add a state-based constraint which we penalize during planning, while maintaining the original objective and find a reasonable combination of κ and κ_{obj} .

We define three tasks: position-constrained Cartpole, where we penalize the cart's position to encourage it to stay either on the right or left side of the track; heading-conditioned Quadruped, where we provide a target heading to the policy (Forward, Backwards, Right & Left); and finally height-constrained Walker, where we penalize the policy for bringing the torso height above a certain threshold. Results on Cartpole & Quadruped are presented in Figure 2.

We show that MBOP successfully integrates constraints that were not initially in the dataset and is able to perform well on objectives that are different from the objective of the behavior policy. Walker performs similarly, obtaining nearly 80% constraint satisfaction while maintaining a reward of 730. More analysis is available in the Appendix Sec. 5.5.

4.4 Algorithmic Investigations

Ablations To better understand the benefits of MBOP's various elements, we perform three ablations: MBOP-NOPP which replaces f_b with a Gaussian prior, MBOP-NOVF which removes f_R 's estimated returns, and PDDM which removes both, thus recovering the PDDM controller. We show performance of these four ablations on the Walker dataset in Fig. 3a. A full set of ablations is available in the appendix Figures 4 & 5. Overall we see that the full combination of BC prior, value function and environment model are important for optimal performance. We also see that the PDDM approach is generally below either of the MBOP-NOPP and MBOP-NOVF ablations. Finally, we note that the BC prior when used alone can perform well on certain environments, but on others it stagnates at behavior policy's performance.

Execution Speed A frequent concern with planning-based methods is their slower response time prohibiting practical use. We calculate the average control frequency of MBOP on the RLU Walker task using a single Intel(R) Xeon(R) W-2135 CPU @ 3.70GHz core and a Nvidia 1080TI and find that MBOP can operate at frequencies ranging from 106 Hz for h = 4 to 40 Hz for a h = 40, with BC operating at 362 Hz. Additional values are presented in Appendix Sec. 5.4.

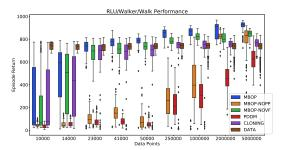
Hyperparameter Stability

We perform a grid sweep over the κ (trajectory re-weighting) and H (planning horizon) on the three RLU environments and visualize the effects on return in Fig. 3b. We observe that overall MBOP maintains consistent performance scores for wide ranges of hyperparameter values, only really degrading near extreme values. Additional analysis is present in the Appendix's Section 5.5.


5 CONCLUSION

Planning-based methods provide significantly more flexibility for external systems to interact with the learned controller. Bringing them into the offline data regime opens the door to their use on more real-world systems for which online training is not an option.

MBOP provides an easy to implement, dataefficient, stable, and flexible algorithm for pol-



(a) MBOP ablations' performance on RLU Walker Dataset. We observe that MBOP is consistently more performant than its ablations.



(b) MBOP sensitivity to Kappa (κ) and Horizon (H).

icy generation. It is easy to implement because the learning components are simple supervised learners, it is data-efficient thanks to its use of multiple complementary estimators, and it is flexible due to its use of on-line planning which allows it to dynamically react to changing goals, costs and environmental constraints.

We show that MBOP can perform competitively in various data regimes, and can provide easily adaptable policies for more complex goal-conditioned or constrained tasks, even if the original data does not provide prior experience. Although MBOP's performance is degraded when offline data is multi-modal or downright random, we believe there are a large number of scenarios where the current operating policy (be it human or automated) is reasonably consistent, but could benefit from being automated and improved upon. In these scenarios we believe that MBOP could be readily applicable. Future work intends to ameliorate performance by investigating the use of goal-conditioned policy priors and value estimates, as well as looking at effective ways to perform offline model selection and evaluation. We sincerely hope that MBOP can be useful as an out-of-the-box algorithm for learning stable and configurable control policies for real systems.

REFERENCES

- Abbas Abdolmaleki, Jost Tobias Springenberg, Yuval Tassa, Remi Munos, Nicolas Heess, and Martin Riedmiller. Maximum a posteriori policy optimisation. arXiv preprint arXiv:1806.06920, 2018.
- Greg Brockman, Vicki Cheung, Ludwig Pettersson, Jonas Schneider, John Schulman, Jie Tang, and Wojciech Zaremba. Openai gym, 2016.
- Kurtland Chua, Roberto Calandra, Rowan McAllister, and Sergey Levine. Deep reinforcement learning in a handful of trials using probabilistic dynamics models. In *Advances in Neural Information Processing Systems*, pp. 4754–4765, 2018.
- Marc Deisenroth and Carl E Rasmussen. Pilco: A model-based and data-efficient approach to policy search. In *Proceedings of the 28th International Conference on machine learning (ICML-11)*, pp. 465–472, 2011.
- Gabriel Dulac-Arnold, Nir Levine, Daniel J Mankowitz, Jerry Li, Cosmin Paduraru, Sven Gowal, and Todd Hester. An empirical investigation of the challenges of real-world reinforcement learning. arXiv preprint arXiv:2003.11881, 2020.
- Frederik Ebert, Chelsea Finn, Sudeep Dasari, Annie Xie, Alex Lee, and Sergey Levine. Visual foresight: Model-based deep reinforcement learning for vision-based robotic control. arXiv preprint arXiv:1812.00568, 2018.
- Justin Fu, Aviral Kumar, Ofir Nachum, George Tucker, and Sergey Levine. D4rl: Datasets for deep data-driven reinforcement learning. *arXiv preprint arXiv:2004.07219*, 2020.
- Scott Fujimoto, David Meger, and Doina Precup. Off-policy deep reinforcement learning without exploration. In *International Conference on Machine Learning*, pp. 2052–2062, 2019.
- Caglar Gulcehre, Ziyu Wang, Alexander Novikov, Tom Le Paine, Sergio Gómez Colmenarejo, Konrad Zolna, Rishabh Agarwal, Josh Merel, Daniel Mankowitz, Cosmin Paduraru, et al. Rl unplugged: Benchmarks for offline reinforcement learning. arXiv preprint arXiv:2006.13888, 2020.
- Danijar Hafner, Timothy Lillicrap, Jimmy Ba, and Mohammad Norouzi. Dream to control: Learning behaviors by latent imagination. arXiv preprint arXiv:1912.01603, 2019a.
- Danijar Hafner, Timothy Lillicrap, Ian Fischer, Ruben Villegas, David Ha, Honglak Lee, and James Davidson. Learning latent dynamics for planning from pixels. In *International Conference on Machine Learning*, pp. 2555–2565, 2019b.
- Michael Janner, Justin Fu, Marvin Zhang, and Sergey Levine. When to trust your model: Modelbased policy optimization. In Advances in Neural Information Processing Systems, pp. 12519– 12530, 2019.
- Gregory Kahn, Pieter Abbeel, and Sergey Levine. Badgr: An autonomous self-supervised learningbased navigation system. arXiv preprint arXiv:2002.05700, 2020.
- Rahul Kidambi, Aravind Rajeswaran, Praneeth Netrapalli, and Thorsten Joachims. Morel: Modelbased offline reinforcement learning. arXiv preprint arXiv:2005.05951, 2020.
- Balaji Lakshminarayanan, Alexander Pritzel, and Charles Blundell. Simple and scalable predictive uncertainty estimation using deep ensembles. In Advances in neural information processing systems, pp. 6402–6413, 2017.
- Sergey Levine and Vladlen Koltun. Guided policy search. In International Conference on Machine Learning, pp. 1–9, 2013.
- Sergey Levine, Aviral Kumar, George Tucker, and Justin Fu. Offline reinforcement learning: Tutorial, review, and perspectives on open problems. *arXiv preprint arXiv:2005.01643*, 2020.
- Timothy P Lillicrap, Jonathan J Hunt, Alexander Pritzel, Nicolas Heess, Tom Erez, Yuval Tassa, David Silver, and Daan Wierstra. Continuous control with deep reinforcement learning. *arXiv* preprint arXiv:1509.02971, 2015.

- Kendall Lowrey, Aravind Rajeswaran, Sham Kakade, Emanuel Todorov, and Igor Mordatch. Plan online, learn offline: Efficient learning and exploration via model-based control. arXiv preprint arXiv:1811.01848, 2018.
- Kevin Lu, Igor Mordatch, and Pieter Abbeel. Adaptive online planning for continual lifelong learning. arXiv preprint arXiv:1912.01188, 2019.
- Tatsuya Matsushima, Hiroki Furuta, Yutaka Matsuo, Ofir Nachum, and Shixiang Gu. Deploymentefficient reinforcement learning via model-based offline optimization. *arXiv preprint arXiv:2006.03647*, 2020.
- Volodymyr Mnih, Koray Kavukcuoglu, David Silver, Andrei A Rusu, Joel Veness, Marc G Bellemare, Alex Graves, Martin Riedmiller, Andreas K Fidjeland, Georg Ostrovski, et al. Human-level control through deep reinforcement learning. *nature*, 518(7540):529–533, 2015.
- Ofir Nachum, Yinlam Chow, Bo Dai, and Lihong Li. Dualdice: Behavior-agnostic estimation of discounted stationary distribution corrections. In *Advances in Neural Information Processing Systems*, pp. 2318–2328, 2019.
- Anusha Nagabandi, Kurt Konolige, Sergey Levine, and Vikash Kumar. Deep dynamics models for learning dexterous manipulation. In *Conference on Robot Learning*, pp. 1101–1112, 2020.
- Tom Le Paine, Cosmin Paduraru, Andrea Michi, Caglar Gulcehre, Konrad Zolna, Alexander Novikov, Ziyu Wang, and Nando de Freitas. Hyperparameter selection for offline reinforcement learning. *arXiv preprint arXiv:2007.09055*, 2020.
- Xue Bin Peng, Aviral Kumar, Grace Zhang, and Sergey Levine. Advantage-weighted regression: Simple and scalable off-policy reinforcement learning. *arXiv preprint arXiv:1910.00177*, 2019.
- Doina Precup. Eligibility traces for off-policy policy evaluation. *Computer Science Department Faculty Publication Series*, pp. 80, 2000.
- Aravind Rajeswaran, Vikash Kumar, Abhishek Gupta, Giulia Vezzani, John Schulman, Emanuel Todorov, and Sergey Levine. Learning complex dexterous manipulation with deep reinforcement learning and demonstrations. *arXiv preprint arXiv:1709.10087*, 2017.
- Aravind Rajeswaran, Igor Mordatch, and Vikash Kumar. A game theoretic framework for model based reinforcement learning. *arXiv preprint arXiv:2004.07804*, 2020.
- J Rault, A Richalet, JL Testud, and J Papon. Model predictive heuristic control: application to industrial processes. *Automatica*, 14(5):413–428, 1978.
- John Schulman, Filip Wolski, Prafulla Dhariwal, Alec Radford, and Oleg Klimov. Proximal policy optimization algorithms. *arXiv preprint arXiv:1707.06347*, 2017.
- David Silver, Aja Huang, Chris J Maddison, Arthur Guez, Laurent Sifre, George Van Den Driessche, Julian Schrittwieser, Ioannis Antonoglou, Veda Panneershelvam, Marc Lanctot, et al. Mastering the game of go with deep neural networks and tree search. *nature*, 529(7587):484–489, 2016.

Richard S Sutton and Andrew G Barto. Reinforcement learning: An introduction. MIT press, 2018.

- Yuval Tassa, Yotam Doron, Alistair Muldal, Tom Erez, Yazhe Li, Diego de Las Casas, David Budden, Abbas Abdolmaleki, Josh Merel, Andrew Lefrancq, et al. Deepmind control suite. arXiv preprint arXiv:1801.00690, 2018.
- Nolan Wagener, Ching-An Cheng, Jacob Sacks, and Byron Boots. An online learning approach to model predictive control. *arXiv preprint arXiv:1902.08967*, 2019.
- Tingwu Wang and Jimmy Ba. Exploring model-based planning with policy networks. *arXiv preprint* arXiv:1906.08649, 2019.
- Ziyu Wang, Alexander Novikov, Konrad Zolna, Josh S Merel, Jost Tobias Springenberg, Scott E Reed, Bobak Shahriari, Noah Siegel, Caglar Gulcehre, Nicolas Heess, et al. Critic regularized regression. *Advances in Neural Information Processing Systems*, 33, 2020.

- Grady Williams, Andrew Aldrich, and Evangelos Theodorou. Model predictive path integral control using covariance variable importance sampling. *arXiv preprint arXiv:1509.01149*, 2015.
- Grady Williams, Andrew Aldrich, and Evangelos A Theodorou. Model predictive path integral control: From theory to parallel computation. *Journal of Guidance, Control, and Dynamics*, 40 (2):344–357, 2017a.
- Grady Williams, Nolan Wagener, Brian Goldfain, Paul Drews, James M Rehg, Byron Boots, and Evangelos A Theodorou. Information theoretic mpc for model-based reinforcement learning. In 2017 IEEE International Conference on Robotics and Automation (ICRA), pp. 1714–1721. IEEE, 2017b.
- Yifan Wu, George Tucker, and Ofir Nachum. Behavior regularized offline reinforcement learning. *CoRR*, abs/1911.11361, 2019. URL http://arxiv.org/abs/1911.11361.
- Yuxiang Yang, Ken Caluwaerts, Atil Iscen, Tingnan Zhang, Jie Tan, and Vikas Sindhwani. Data efficient reinforcement learning for legged robots. In *Conference on Robot Learning*, pp. 1–10, 2020.
- Tianhe Yu, Garrett Thomas, Lantao Yu, Stefano Ermon, James Zou, Sergey Levine, Chelsea Finn, and Tengyu Ma. Mopo: Model-based offline policy optimization. *arXiv preprint arXiv:2005.13239*, 2020.

APPENDIX

5.1 MBOP PERTINENCE TO ROBOTICS

MBOP provides a general model-based approach for offline learning. We have considered only physics-bound tasks in this paper as the underlying methods (MPC, MPPI) are known to work well on real systems (Nagabandi et al., 2020; Williams et al., 2015; Kahn et al., 2020). Although this paper does not implement MBOP on actual robots, this is upcoming work, and we believe that by having shown MBOP's performance over 6 different environments (cartpole, walker, quadruped, Adroit, halfcheetah, hopper) involving under-actuated control, locomotion, and manipulation, MBOP's potential for applicability on a real systems is promising. More specifically, we believe MBOP provides a couple key contributions specifically interesting to the robotics community:

- Ability to learn entirely offline without a simulator.
- Ability to constrain policy operation.
- Ability to completely rephrase the policy's goal according to an arbitrary cost function.

These aspects make MBOP a unique contribution that potentially opens a series of interesting research questions around zero-shot adaptation, leveraging behavior priors, using sub-optimal models, leveraging uncertainty, and more generally exploring the additional control opportunities provided by model-based methods that are much more difficult with model-free learnt controllers.

As mentioned above it is our intent to quickly try out MBOP on various robotic systems. If results are available by the time of CoRL 2020 they will be presented as well.

5.2 PERFORMANCE OF MBOP ABLATIONS AND ASSOCIATED HYPERPARAMETERS

We present mean evaluation performance and associated hyper parameters for runs of MBOP and its ablations in a set of tables. For RLU: Table 2 for Cartpole, 3 for Quadruped, 4 for Walker. For D4RL:

# Points	Policy	Horizon	# Samples	Kappa	Sigma	Beta	Mean	1-STD
5000	CLONING	-	-	-	-	-	229.2	71.7
5000	MBOP	64	100	2.34	0.8	0.2	803.1	117.7
5000	MBOP-NOPP	128	100	0.23	0.8	0.2	605.8	223.6
5000	MBOP-NOVF	128	100	1.17	0.8	0.2	715.2	183.7
5000	PDDM	128	100	0.7	0.8	0.2	726.6	131.8
25000	CLONING	-	-	-	-	-	350.7	168.2
25000	MBOP	64	100	0.5	0.8	0.2	792.0	90.4
25000	MBOP-NOPP	64	100	2.3	0.1	0.2	463.6	284.0
25000	MBOP-NOVF	128	100	0.7	0.8	0.2	776.5	128.7
25000	PDDM	128	100	0.7	0.4	0.2	720.2	69.3
100000	CLONING	-	-	-	-	-	567.4	123.6
100000	MBOP	64	100	2.3	0.8	0.2	834.4	28.6
100000	MBOP-NOPP	64	100	1.4	0.2	0.2	832.1	51.1
100000	MBOP-NOVF	128	100	1.2	1.6	0.2	733.6	150.3
100000	PDDM	128	100	1.2	0.2	0.2	723.5	124.8
200000	CLONING	-	-	-	-	-	644.3	78.9
200000	MBOP	64	100	0.5	1.6	0.2	840.7	7.5
200000	MBOP-NOPP	64	100	2.3	0.2	0.2	840.6	12.4
200000	MBOP-NOVF	128	100	1.2	1.6	0.2	767.0	83.6
200000	PDDM	128	100	1.2	0.2	0.2	797.6	47.1
500000	CLONING	-	-	-	-	-	612.0	63.9
500000	MBOP	64	100	1.4	1.6	0.2	845.7	6.7
500000	MBOP-NOPP	64	100	2.3	0.2	0.2	840.6	13.7
500000	MBOP-NOVF	128	100	1.2	1.6	0.2	823.2	44.2
500000	PDDM	128	100	1.2	0.2	0.2	781.9	96.6

Table 2: RLU Cartpole Performance

# Points	Policy	Horizon	# Samples	Kappa	Sigma	Beta	Mean	1-STD
5000	CLONING	-	-	-	-	-	796.0	17.0
5000	MBOP	8	1000	3.8	0.8	0.2	974.1	9.9
5000	MBOP-NOPP	16	1000	1.9	1.6	0.2	561.6	233.2
5000	MBOP-NOVF	16	1000	1.9	0.8	0.2	959.5	15.1
5000	PDDM	32	1000	0.9	1.6	0.2	569.8	26.9
25000	CLONING	-	-	-	-	-	966.5	10.9
25000	MBOP	8	1000	3.8	0.8	0.2	983.8	3.6
25000	MBOP-NOPP	16	1000	1.9	1.6	0.2	866.6	87.4
25000	MBOP-NOVF	16	1000	1.9	0.8	0.2	983.0	1.6
25000	PDDM	32	1000	0.9	1.6	0.2	728.1	120.7
100000	CLONING	-	-	-	-	-	966.5	15.1
100000	MBOP	8	1000	3.8	0.8	0.2	989.4	3.2
100000	MBOP-NOPP	16	1000	1.9	1.6	0.2	935.3	35.2
100000	MBOP-NOVF	16	1000	1.9	0.8	0.2	983.8	2.2
100000	PDDM	32	1000	0.9	1.6	0.2	967.1	12.5
200000	CLONING	-	-	-	-	-	972.9	8.6
200000	MBOP	8	1000	3.8	0.8	0.2	993.3	1.3
200000	MBOP-NOPP	16	1000	1.9	1.6	0.2	984.5	12.1
200000	MBOP-NOVF	16	1000	1.9	0.8	0.2	986.6	1.3
200000	PDDM	32	1000	0.9	1.6	0.2	946.4	29.7
500000	CLONING	-	-	-	-	-	973.1	5.6
500000	MBOP	8	1000	3.8	0.8	0.2	994.8	0.4
500000	MBOP-NOPP	16	1000	1.9	1.6	0.2	994.0	3.5
500000	MBOP-NOVF	16	1000	1.9	0.8	0.2	984.2	2.2
500000	PDDM	32	1000	0.9	1.6	0.2	965.0	12.0

Table 3: RLU-Quadruped Performance

# Points	Policy	Horizon	# Samples	Kappa	Sigma	Beta	Mean	1-STD
10000	CLONING	-	-	-	-	-	244.5	284.6
10000	MBOP	8	100	3.8	0.2	0.2	251.2	280.4
10000	MBOP-NOPP	32	100	4.7	1.6	0.2	45.7	16.6
10000	MBOP-NOVF	4	100	7.5	0.1	0.2	225.3	275.8
10000	PDDM	8	100	18.8	0.8	0.2	37.0	16.8
14000	CLONING	-	-	-	-	-	402.4	263.0
14000	MBOP	4	100	37.5	0.1	0.2	489.7	250.3
14000	MBOP-NOPP	32	100	2.8	1.6	0.2	53.1	24.0
14000	MBOP-NOVF	4	100	37.5	0.1	0.2	424.3	266.2
14000	PDDM	32	100	4.7	1.6	0.2	57.4	23.2
23000	CLONING	-	-	-	-	-	616.7	224.4
23000	MBOP	16	100	1.9	0.2	0.2	679.0	200.2
23000	MBOP-NOPP	8	100	18.8	0.8	0.2	103.0	56.2
23000	MBOP-NOVF	8	100	18.8	0.1	0.2	617.7	220.8
23000	PDDM	32	100	4.7	1.6	0.2	77.6	40.4
41000	CLONING	-	-	-	-	- 1	638.0	200.2
41000	MBOP	8	100	3.8	0.2	0.2	752.0	118.0
41000	MBOP-NOPP	8	100	11.3	1.6	0.2	160.9	80.5
41000	MBOP-NOVF	32	100	2.8	0.1	0.2	700.6	97.7
41000	PDDM	32	100	4.7	0.8	0.2	79.5	32.9
50000	CLONING			I -	I -		615.7	240.6
50000	MBOP	4	100	7.5	0.4	0.2	775.0	87.1
50000	MBOP-NOPP	4	100	22.5	1.6	0.2	87.4	78.2
50000	MBOP-NOVF	16	100	9.4	0.2	0.2	723.2	103.1
50000	PDDM	32	100	2.8	1.6	0.2	59.4	33.6
250000	CLONING			-	-	-	686.8	205.4
250000	MBOP	4	100	7.5	0.4	0.2	844.7	48.4
250000	MBOP-NOPP	4	100	22.5	1.6	0.2	269.1	155.9
250000	MBOP-NOVF	16	100	9.4	0.2	0.2	770.4	115.1
250000	PDDM	32	100	2.8	1.6	0.2	231.3	112.2
1000000	CLONING				I –	I .	701.5	190.9
1000000	MBOP	4	100	7.5	0.4	0.2	797.3	229.5
1000000	MBOP-NOPP	4	100	22.5	1.6	0.2	411.2	183.5
1000000	MBOP-NOVF	16	100	9.4	0.2	0.2	814.3	88.4
1000000	PDDM	32	100	2.8	1.6	0.2	308.2	140.3
2000000	CLONING				I .		743.6	85.6
2000000	MBOP	4	100	7.5	0.4	0.2	872.4	70.2
2000000	MBOP-NOPP	4	100	22.5	1.6	0.2	872.4	35.5
2000000	MBOP-NOVF	16	100	9.4	0.2	0.2	807.8	44.2
2000000	PDDM	32	100	2.8	1.6	0.2	460.3	117.6
5000000	CLONING			I	I .		759.9	48.2
5000000	MBOP	4	100	7.5	0.4	0.2	908.8	54.3
5000000	MBOP-NOPP	4	100	22.5	1.6	0.2	784.0	140.8
5000000 5000000 5000000	MBOP-NOVF PDDM	16 32	100 100 100	9.4 2.8	0.2 1.6	0.2 0.2 0.2	833.5 620.1	140.8 100.7 98.7

Table 4: RLU-Walker Performance

# Points	Policy	Horizon	# Samples	Kappa	Sigma	Beta	Mean	1-STI
400	CLONING	-	-	-	-	-	352.2	942.3
400	MBOP	32	100	0.03	0.05	0	22.7	348.
400	MBOP-NOPP	16	200	0.01	0.05	0	-54.6	1.
400	MBOP-NOVF	4	500	0.01	0.05	0	202.3	779.
400	PDDM	4	500	0.01	0.05	0.2	-52.9	0.
2000	CLONING	-	-	-	-	-	2889.5	579.
2000	MBOP	8	100	0.03	0.05	0	2944.8	398.
2000	MBOP-NOPP	8	200	0.01	0.05	0	-54.1	0.
2000	MBOP-NOVF	16	1000	0.03	0.1	0	2903.7	537.
2000	PDDM	4	500	0.01	0.05	0.2	-53.0	0.
4000	CLONING	-	-	-	-	-	3019.1	180.
4000	MBOP	16	200	0.01	0.05	0	3043.4	64.
4000	MBOP-NOPP	64	200	0.03	0.4	0	-61.1	2.
4000	MBOP-NOVF	64	200	0.03	0.05	0	2991.9	302.
4000	PDDM	4	500	0.03	0.05	0.2	-52.8	0.
10000	CLONING	-	-	-	-	-	2980.3	335
10000	MBOP	4	100	0.3	0.05	0	3026.1	180
10000	MBOP-NOPP	8	500	0.01	0.05	0	-53.5	0
10000	MBOP-NOVF	16	100	0.03	0.05	0	2973.6	351
10000	PDDM	4	100	0.01	0.05	0.2	-53.1	0.
50000	CLONING	-	-	-	-	-	2984.5	313
50000	MBOP	4	1000	0.03	0.2	0	3028.2	197.
50000	MBOP-NOPP	4	100	0.01	0.05	0	-53.4	0.
50000	MBOP-NOVF	64	100	0.3	0.05	0	3052.2	28
50000	PDDM	4	500	0.01	0.1	0.2	-53.0	0
200000	CLONING	-	-	-	-	-	3028.0	26
200000	MBOP	8	1000	0.03	0.2	0	2967.0	355
200000	MBOP-NOPP	4	500	0.01	0.05	0	-52.9	0
200000	MBOP-NOVF	32	500	0.3	0.1	0	3024.2	198
200000	PDDM	64	500	0.3	0.2	0.2	-59.7	2
400000	CLONING	-	-	-	-	- 1	3025.1	21
400000	MBOP	16	100	0.3	0.1	0	3000.3	388
400000	MBOP-NOPP	64	100	0.03	0.4	0	-61.4	2
400000	MBOP-NOVF	16	200	0.3	0.1	0	3019.5	128
400000	PDDM	4	1000	0.01	0.1	0.2	-52.9	0
1000000	CLONING	-	-	- 1	-	-	3004.3	142
1000000	MBOP	16	100	0.1	0.2	0	2910.2	579
1000000	MBOP-NOPP	64	1000	0.01	0.4	Ő	-60.7	2
1000000	MBOP-NOVF	32	200	0.3	0.1	0	3015.6	241
1000000	PDDM	16	100	0.01	0.4	0.2	-54.6	1

Table 5: D4RL Door Performance

Dataset	Policy	Horizon	# Samples	Kappa	Sigma	Beta	Mean	1-STD
med-expert	CLONING	-	-	-	-	-	11012.8	3259.7
med-expert	MBOP	2	100	1	0.2	0	12850.7	2160.7
med-expert	MBOP-NOPP	2	100	1	0.2	0	-334.1	92.2
med-expert	MBOP-NOVF	40	100	1	0.2	0	7220.3	3450.9
med-expert	PDDM	2	100	1	0.2	0	-165.2	35.8
mixed	CLONING	-	- 1	-	-	-	-6.0	1.6
mixed	MBOP	4	100	3	0.2	0	5135.1	107.9
mixed	MBOP-NOPP	4	100	3	0.2	0	-415.7	43.3
mixed	MBOP-NOVF	20	100	3	0.2	0	4724.6	542.8
mixed	PDDM	20	100	3	0.2	0	-275.6	58.9
medium	CLONING	-	-	-	-	-	4242.4	304.5
medium	MBOP	2	100	3	0.2	0	5406.5	96.6
medium	MBOP-NOPP	2	100	3	0.2	0	-427.0	79.9
medium	MBOP-NOVF	20	100	3	0.2	0	4959.8	85.5
medium	PDDM	20	100	3	0.2	0	-331.9	30.1
random	CLONING	-	-	-	-	-	-1.0	1.1
random	MBOP	4	100	3	0.8	0	768.4	491.2
random	MBOP-NOPP	4	100	3	0.8	0	254.0	567.8
random	MBOP-NOVF	40	100	3	0.8	0	495.6	534.7
random	PDDM	40	100	3	0.8	0	-156.7	110.1

Table 6: D4RL HalfCheetah Performance

Dataset	Policy	Horizon	# Samples	Kappa	Sigma	Beta	Mean	1-STD
med-expert	CLONING	-	-	-	-	-	486.6	282.4
med-expert	MBOP	10	100.0	3	0.01	0.0	1781.7	1433.8
med-expert	MBOP-NOPP	10	100.0	3	0.01	0.0	151.9	30.1
med-expert	MBOP-NOVF	80	100.0	3	0.01	0.0	1055.7	1300.4
med-expert	PDDM	80	100.0	3	0.01	0.0	123.5	36.3
medium	CLONING	-	- 1	-	-	-	1556.4	846.7
medium	MBOP	4	100.0	0.3	0.01	0.0	1576.7	866.1
medium	MBOP-NOPP	4	100.0	0.3	0.01	0.0	124.8	65.2
medium	MBOP-NOVF	40	100.0	0.3	0.01	0.0	1479.4	770.0
medium	PDDM	40	100.0	0.3	0.01	0.0	104.7	7.8
mixed	CLONING	-	-	-	-	-	308.2	223.2
mixed	MBOP	4	100.0	0.3	0.02	0.0	400.5	189.1
mixed	MBOP-NOPP	4	100.0	0.3	0.02	0.0	141.1	46.4
mixed	MBOP-NOVF	150	100.0	0.3	0.02	0.0	347.7	163.0
mixed	PDDM	150	100.0	0.3	0.02	0.0	101.6	36.5
random	CLONING	-	-	-	-	-	289.5	6.0
random	MBOP	4	100.0	10	0.4	0.0	350.1	9.5
random	MBOP-NOPP	4	100.0	10	0.4	0.0	81.8	42.3
random	MBOP-NOVF	15	100.0	10	0.4	0.0	334.4	21.1
random	PDDM	15	100.0	10	0.4	0.0	44.2	12.0

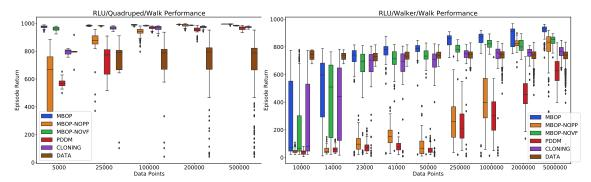
Table 7: D4RL Hopper Performance

Dataset	Policy	Horizon	# Samples	Kappa	Sigma	Beta	Mean	1-STD
med-expert	CLONING	-	-	-	-	-	3006.0	1844.8
med-expert	MBOP	2	1000	1	0.05	0	3222.8	1660.7
med-expert	MBOP-NOPP	2	1000	1	0.05	0	-6.0	0.6
med-expert	MBOP-NOVF	15	1000	1	0.05	0	2302.7	1981.2
med-expert	PDDM	15	1000	1	0.05	0.2	209.4	113.1
mixed	CLONING	-	-	-	-	-	528.7	335.0
mixed	MBOP	8	1000	3	0.02	0	447.1	243.8
mixed	MBOP-NOPP	8	1000	3	0.02	0	239.3	51.5
mixed	MBOP-NOVF	10	1000	3	0.02	0	530.0	228.8
mixed	PDDM	10	1000	3	0.02	0	246.0	5.6
medium	CLONING	-	-	- 1	-	-	706.8	1134.5
medium	MBOP	2	1000	0.1	0.2	0	1881.9	1350.7
medium	MBOP-NOPP	2	1000	0.1	0.2	0	-9.9	12.8
medium	MBOP-NOVF	150	1000	0.1	0.2	0	341.7	504.6
medium	PDDM	150	1000	0.1	0.2	0	-2.7	10.3
random	CLONING	-	-	-	-	-	2.7	0.6
random	MBOP	8	1000	0.3	0.4	0	371.1	252.3
random	MBOP-NOPP	8	1000	0.3	0.4	0	484.5	268.9
random	MBOP-NOVF	15	1000	0.3	0.4	0	220.4	124.7
random	PDDM	15	1000	0.3	0.4	0	498.9	463.0

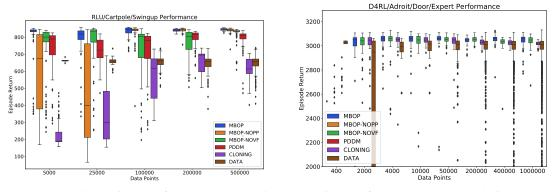
Table 8: D4RL Walker2d Performance

5.3 MBOP Ablations

Full results for the various ablations of MBOP are visualized in Figures 4 and 5.

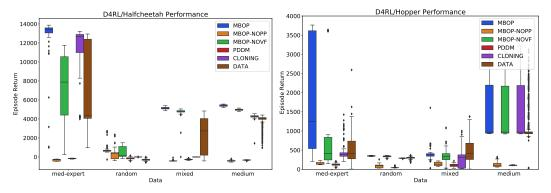


(a) MBOP variants performance on RL-(b) MBOP variants performance on RL-Unplugged RWRL Walker Unplugged RWRL Quadruped Dataset Dataset

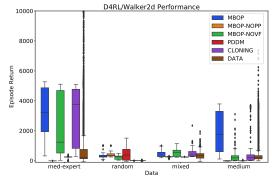


(c) MBOP variants performance on RL- (d) MBOP variants performance on D4RL - Adroit - door-expert-Unplugged RWRL Cartpole Dataset v0 Dataset

Figure 4: Ablation results on multi-sized datasets form RLU and D4RL.



(a) MBOP variants performance on D4RL - HalfChee- (b) MBOP variants performance on D4RL - Hopper tah tasks



(c) MBOP variants performance on D4RL - Walker tasks

Figure 5	Performance on	D4RL tasks	from MBOP
I Iguit J.	I Ulformunee on	D IND MORD	nom mbor.

5.4 EXECUTION SPEED

Policy	Horizon	Frequency (Hz)
BC	N/A	362
MBOP	4	106
MBOP	8	71
MBOP	16	40

Table 9: MBOP maximum control frequencies (steps/second) including simulator time on an Tesla P100 using a single core of a Xeon 2200 MHz equivalent processor.

Execution speeds on the RLU Walker task in represented in Table 9. We see that we can easily achieve control frequencies below 10Hz, but cannot currently attain 100Hz with longer horizons. For lower level control policies for which high-frequency is important, we would suggest distilling the controller into a task-specific policy similar to MoREL (Kidambi et al., 2020) or MOPO (Yu et al., 2020).

5.5 MBOP PARAMETERS

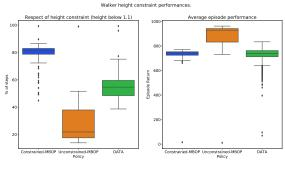
All parameters were set as follows except for the D4RL Walker task where we use 15 ensemble networks.

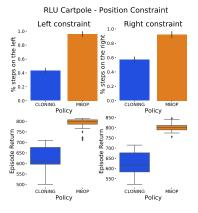
- # FC Layers:2
- Size FC Layers: 500

- # Ensemble Networks:3
- Learning Rate: 0.001
- Batch Size: 512
- # Epochs: 40

CONTINUED ANALYSIS OF CONSTRAINED TASKS

We can see the height-constrained Walker performance in Figure 6a. MBOP is able to satisfy the height constraint 80% of the episode while maintaining reasonable performance. Over the various ablations we have found that MBOP is better able to maintain base task performance for similar constraint satisfaction rates.





(a) This figure describes the performance of MBOP on RLU Walker when constrained to stay below a height threshold. We see that MBOP is able to increase the rate of respect of the constraint com-

pared to the behavior policy while maintaining similar episode re- (b) Cartpole task constrained to right or left turns. half of the track. We can see that MBOP is

(b) Cartpole task constrained to right or left half of the track. We can see that MBOP is able to respect the constraint while maintaining performance on both tasks.

Figure 6: Effects of constraints on MBOP performance.

HYPERPARAMETER STABILITY

Figure 7 shows the sensitivity of MBOP and associated ablations to the Beta and Horizon parameters. Figure 8 shows the effects of Sigma to MBOP and ablations on the RLU datasets. Figure 6b shows sensitivity to Horizon and Kappa in synchrony.

5.6 IMPACT OF FILTERING POOR EPISODES

As mentioned in the above part of the paper, for RLU / Quadruped and RLU / Walker we exclude the episodes with lowest returns before training the behavior cloning and value function models. In this section we report the performances on these environment with various filtering thresholds.

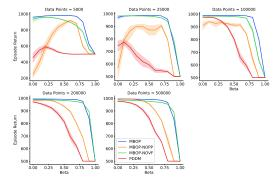
For each of these two environments, and each of the dataset sizes we keep a subset of the initial dataset by filtering on the top episodes. We experiments with filters varying from the top-1% to the top-100% (i.e. the entire raw dataset).

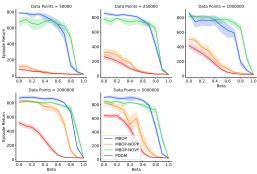
Initial # datapoints	Filtered Top Percent	Mean	1-STD
5000	1	902	92
5000	5	908	64
5000	10	897	108
5000	20	916	13
5000	40	961	30
5000	60	951	53
5000	80	955	94
5000	90	966	12
5000	100	960	43
25000	1	809	268
25000	5	850	229
25000	10	973	49
25000	20	965	16
25000	40	744	329
25000	60	365	289
25000	80	320	262
25000	90	221	178
25000	100	115	69
100000	1	976	67
100000	5	986	4
100000	10	987	4
100000	20	989	3
100000	40	985	23
100000	60	876	230
100000	80	896	221
100000	90	921	177
100000	100	547	353
200000	1	989	2
200000	5	990	2
200000	10	993	2
200000	20	994	1
200000	40	991	2
200000	60	990	4
200000	80	878	254
200000	90	889	259
200000	100	876	252
500000	1	991	1
500000	5	992	1
500000	10	995	1
500000	20	994	1
500000	40	991	2
500000	60	992	2
500000	80	986	50
500000	90	991	3
500000	100	991	2

Table 10: MBOP performance on RLU / Quadruped with various filtering thresholds for top episodes

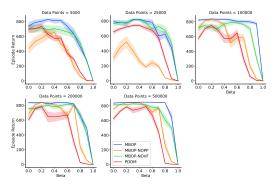
Initial # datapoints	Filtered Top Percent	Mean	1-STD
50000	1	49	63
50000	5	86	112
50000	10	195	252
50000	20	243	293
50000	40	636	269
50000	60	750	182
50000	80	772	119
50000	90	719	201
50000	100	770	124
250000	1	111	113
250000	5	397	397
250000	10	410	406
250000	20	810	171
250000	40	848	42
250000	60	842	45
250000	80	836	46
250000	90	848	45
250000	100	838	43
1000000	1	154	201
1000000	5	670	348
1000000	10	870	88
1000000	20	858	101
1000000	40	858	63
1000000	60	859	97
1000000	80	851	47
1000000	90	847	53
1000000	100	855	46
2000000	1	618	386
2000000	5	741	348
2000000	10	859	194
2000000	20	876	111
2000000	40	867	62
2000000	60	860	59
2000000	80	888	55
2000000	90	873	60
2000000	100	858	61
5000000	1	639	404
5000000	5	875	179
5000000	10	909	37
5000000	20	907	49
5000000	40	892	60
5000000	60	892	58
5000000	80	853	54
5000000	90	875	63
5000000	100	863	65

Table 11: MBOP performance on RLU / Walker with various filtering thresholds for top episodes

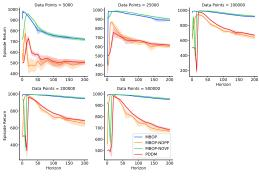




(a) Sensitivity to Beta parameter on RLU / Quadruped.

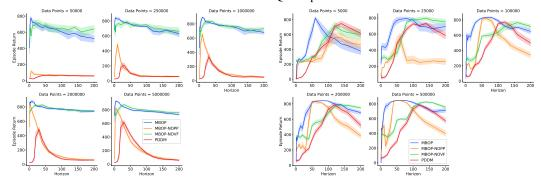


(b) Sensitivity to Beta parameter on RLU / Walker.



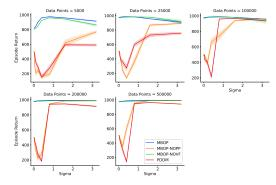
(c) Sensitivity to Beta parameter on RLU / Cartpole.

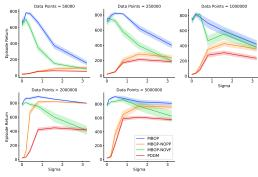
(d) Sensitivity to Horizon parameter on RLU / Quadruped.



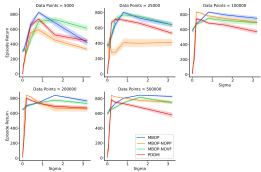
(e) Sensitivity to Horizon parameter on RLU / Walker. (f) Sensitivity to Horizon parameter on RLU / Cartpole.

Figure 7: MBOP sensitivity to Beta & Horizon on RLU datasets.





(a) Sensitivity to Sigma parameter on RLU $^{\prime}$ (b) Sensitivity to Sigma parameter on RLU $^{\prime}$ Walker.



(c) Sensitivity to Sigma parameter on RLU / Cartpole.

Figure 8: MBOP sensitivity to Sigma on RLU datasets.

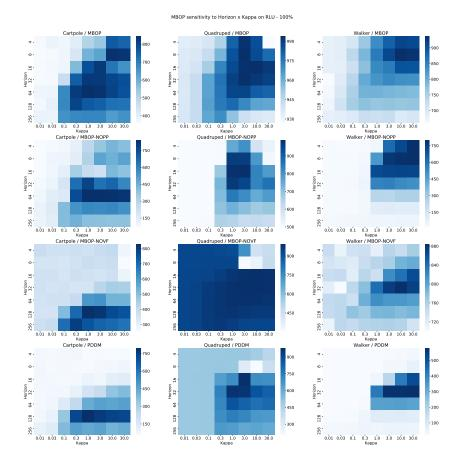


Figure 9: Sensitivity to Horizon x Kappa on RLU environments (full datasets). Legend represents average episode return.