Adaptive Learning of Tensor Network Structures

Meraj Hashemizadeh Mila & DIRO Université de Montréal

Michelle Liu Mila & DIRO Université de Montréal Jacob Miller Mila & DIRO Université de Montréal

Guillaume Rabusseau CCAI chair - Mila & DIRO Université de Montréal

Abstract

Tensor Networks (TN) offer a powerful framework to efficiently represent very high-dimensional objects. TN have recently shown their potential for machine learning applications and offer a unifying view of common tensor decomposition models such as Tucker, tensor train (TT) and tensor ring (TR). However, identifying the best tensor network structure from data for a given task is challenging. In this work, we leverage the TN formalism to develop a generic and efficient adaptive algorithm to jointly learn the structure and the parameters of a TN from data. Our method is based on a simple greedy approach starting from a rank one tensor and successively identifying the most promising tensor network edges for small rank increments. Our algorithm can adaptively identify TN structures with small number of parameters that effectively optimize any differentiable objective function. Experiments on tensor decomposition, tensor completion and model compression tasks demonstrate the effectiveness of the proposed algorithm. In particular, our method outperforms the state-of-the-art evolutionary topology search introduced in [18] for tensor decomposition of images (while being orders of magnitude faster) and finds efficient structures to compress neural networks outperforming popular TT based approaches [22].

1 Introduction

Matrix factorization is ubiquitous in machine learning and data science and forms the backbone of many algorithms. Tensor decomposition techniques emerged as a powerful generalization of matrix factorization. They are particularly suited to handle high-dimensional multi-modal data and have been successfully applied in neuroimaging [43], signal processing [3, 32], spatio-temporal analysis [1, 30] and computer vision [19]. Common tensor learning tasks include tensor decomposition (finding a low-rank approximation of a given tensor), tensor regression (which extends linear regression to the multi-linear setting), and tensor completion (inferring a tensor from a subset of observed entries).

Akin to matrix factorization, tensor methods rely on factorizing a high-order tensor into small factors. However, in contrast with matrices, there are many different ways of decomposing a tensor, each one giving rise to a different notion of rank, including CP, Tucker, Tensor Train (TT) and Tensor Ring (TR). For most tensor learning problems, there is no clear way of choosing which decomposition model to use, and the cost of model mis-specification can be high. It may even be the case that none of the commonly used models is suited for the task, and new decomposition models would achieve better tradeoffs between minimizing the number of parameters and minimizing a given loss function.

We propose an adaptive tensor learning algorithm which is agnostic to decomposition models. Our approach relies on the *tensor network* formalism, which has shown great success in the many-body

physics community [27, 7, 6] and has recently demonstrated its potential in machine learning for compressing models [22, 38, 8, 23, 13, 40], developing new insights into the expressiveness of deep neural networks [4, 14], and designing novel approaches to supervised [34, 9] and unsupervised [33, 11, 21] learning. Tensor networks offer a unifying view of tensor decomposition models, allowing one to reason about tensor factorization in a general manner, without focusing on a particular model.

In this work, we design a greedy algorithm to efficiently search the space of tensor network structures for common tensor problems, including decomposition, completion and model compression. We start by considering the novel tensor optimization problem of minimizing a loss over arbitrary tensor network structures under a constraint on the number of parameters. To the best of our knowledge, this is the first time that this problem is considered. The resulting problem is a bi-level optimization problem where the upper level is a discrete optimization over tensor network structures, and the lower level is a continuous optimization of a given loss function. We propose a greedy approach to optimize the upper-level problem, which is combined with continuous optimization techniques to optimize the lower-level problem. Starting from a rank one initialization, the greedy algorithm successively identifies the most promising edge of a tensor network for a rank increment, making it possible to adaptively identify from data the tensor network structure which is best suited for the task at hand.

The greedy algorithm we propose is conceptually simple, and experiments on tensor decomposition, completion and model compression tasks showcase its effectiveness. Our algorithm significantly outperforms a recent evolutionary algorithm [18] for tensor network decomposition on an image compression task by discovering structures that require less parameters while simultaneously achieving lower recovery errors. The greedy algorithm also outperforms CP, Tucker, TT and TR algorithms on an image completion task and finds more efficient TN structures to compress fully connected layers in neural networks than the TT based method introduced in [22].

Related work Adaptive tensor learning algorithms have been previously proposed, but they only consider determining the rank(s) of a specific decomposition and are often tailored to a specific tensor learning task (e.g., decomposition or regression). In [1], a greedy algorithm is proposed to adaptively find the ranks of a Tucker decomposition for a spatio-temporal forecasting task, and in [37] an adaptive Tucker based algorithm is proposed for background subtraction. In [41], the authors present a Bayesian approach for automatically determining the rank of a CP decomposition. In [2] an adaptive algorithm for tensor decomposition in the hierarchical Tucker format is proposed. In [10] a stable rank-adaptive alternating least square algorithm is introduced for completion in the TT format. Exploring other decomposition relying on the tensor network formalism has been sporadically explored. The work which is the most closely related to our contribution is [18] where evolutionary algorithms are used to approximate the best tensor network structure to exactly decompose a given target tensor. However, the method proposed in [18] only searches for TN structures with uniform ranks and is limited to the problem of tensor decomposition. In contrast, our method jointly explores the space of structures and (non-uniform) ranks to minimize an arbitrary loss function over the space of tensor parameters. Lastly, [12] proposes to explore the space of tensor network structures for compressing neural networks, a rounding algorithm for general tensor networks is proposed in [20] and the notions of rank induced by arbitrary tensor networks are studied in [39].

2 Preliminaries

In this section, we present notions of tensor algebra and tensor networks. We first introduce notations. For any integer k, [k] denotes the set of integers from 1 to k. We use lower case bold letters for vectors (e.g. $\mathbf{v} \in \mathbb{R}^{d_1}$), upper case bold letters for matrices (e.g. $\mathbf{M} \in \mathbb{R}^{d_1 \times d_2}$) and bold calligraphic letters for higher order tensors (e.g. $\mathcal{T} \in \mathbb{R}^{d_1 \times d_2 \times d_3}$). The ith row (resp. column) of a matrix \mathbf{M} will be denoted by $\mathbf{M}_{i,:}$ (resp. $\mathbf{M}_{:,i}$). This notation is extended to slices of a tensor in the obvious way.

Tensors and tensor networks We first recall basic definitions of tensor algebra; more details can be found in [16]. A tensor $\mathcal{T} \in \mathbb{R}^{d_1 \times \cdots \times d_p}$ can simply be seen as a multidimensional array $(\mathcal{T}_{i_1, \cdots, i_p} : i_n \in [d_n], n \in [p])$. The inner product of two tensors is defined by $\langle \mathcal{S}, \mathcal{T} \rangle = \sum_{i_1, \cdots, i_p} \mathcal{S}_{i_1 \cdots i_p} \mathcal{T}_{i_1 \cdots i_p}$ and the Frobenius norm of a tensor is defined by $\|\mathcal{T}\|_F^2 = \langle \mathcal{T}, \mathcal{T} \rangle$. The mode-n matrix product of a tensor \mathcal{T} and a matrix $\mathbf{X} \in \mathbb{R}^{m \times d_n}$ is a tensor denoted by $\mathcal{T} \times_n \mathbf{X}$. It is of size $d_1 \times \cdots \times d_{n-1} \times m \times d_{n+1} \times \cdots \times d_p$ and is obtained by contracting the *n*th mode of \mathcal{T} with the second mode of \mathbf{X} , e.g. for a 3rd order tensor \mathcal{T} , we have $(\mathcal{T} \times_2 \mathbf{X})_{i_1 i_2 i_3} = \sum_j \mathcal{T}_{i_1 j i_3} \mathbf{X}_{i_2 j}$. The



Figure 1: Tensor network representation of a vector $\mathbf{v} \in \mathbb{R}^d$, a matrix $\mathbf{M} \in \mathbb{R}^{m \times n}$ and a tensor $\mathcal{T} \in \mathbb{R}^{d_1 \times d_2 \times d_3}$.



Figure 2: Tensor network representation of common operation on matrices and tensors.

nth mode matricization of \mathcal{T} is denoted by $\mathcal{T}_{(n)} \in \mathbb{R}^{d_n \times \prod_{i \neq n} d_i}$. Tensor network diagrams allow one to represent complex operations on tensors in a graphical and intuitive way. A tensor network (TN) is simply a graph where nodes represent tensors, and edges represent contractions between tensor modes, i.e. a summation over an index shared by two tensors. In a tensor network, the arity of a vertex (i.e. the number of legs of a node) corresponds to the order of the tensor (see Figure 1). Connecting two legs in a tensor network represents a contraction over the corresponding indices. Consider the following simple tensor network with two nodes: $\frac{m}{\mathbf{A}} = \frac{n}{\mathbf{X}}$. The first node represents a matrix $\mathbf{A} \in \mathbb{R}^{m \times n}$ and the second one a vector $\mathbf{x} \in \mathbb{R}^n$. Since this tensor network has one dangling leg (i.e. an edge which is not connected to any other node), it represents a first order tensor, i.e., a vector. The edge between the second leg of A and the leg of x corresponds to a contraction between the second mode of A and the first mode of x. Hence, the resulting tensor network represents the classical matrix-vector product, which can be seen by calculating the ith component of this tensor network: $i - \mathbf{A} - \mathbf{x} = \sum_{i} \mathbf{A}_{ij} \mathbf{x}_{j} = (\mathbf{A}\mathbf{x})_{i}$. Other examples of tensor network representations of common operations on matrices and tensors can be found in Figure 2. Lastly, it is worth mentioning that disconnected tensor networks correspond to tensor products, e.g., $-(\mathbf{u})$ $(\mathbf{v}) = \mathbf{u} \mathbf{v}^{\top}$ is the outer product of **u** and **v** with components i—(**u**) (**v**)—j= $\mathbf{u}_i \mathbf{v}_j$. Consequently, an edge of dimension (or rank) 1 in a TN is equivalent to having no edge between the two nodes, e.g., if R=1we have $i - \mathbf{A}^{R} \mathbf{B} - j = \sum_{r=1}^{R} \mathbf{A}_{i,r} \mathbf{B}_{r,j} = \mathbf{A}_{i,1} \mathbf{B}_{1,j} = i - \mathbf{A}$ **B**-j.

Tensor decomposition and tensor rank We now briefly present the most common tensor decomposition models, omitting the CP decomposition which cannot be described using the TN formalism unless hyper-edges are allowed (which we do not consider in this work). For the sake of simplicity we consider a fourth order tensor $\mathcal{T} \in \mathbb{R}^{d_1 \times d_2 \times d_3 \times d_4}$, each decomposition can be straightforwardly extended to higher-order tensors. A Tucker decomposition [35] decomposes \mathcal{T} as the product of a core tensor $\mathcal{G} \in \mathbb{R}^{R_1 \times R_2 \times R_3 \times R_4}$ with four factor matrices $\mathbf{U}_i \in \mathbb{R}^{d_i \times R_i}$ for $i=1,\cdots,4$: $\mathcal{T} = \mathcal{G} \times_1 \mathbf{U}_1 \times_2 \mathbf{U}_2 \times_3 \mathbf{U}_3 \times_4 \mathbf{U}_4$. The Tucker rank, or multilinear rank, of \mathcal{T} is the smallest tuple (R_1, R_2, R_3, R_4) for which such a decomposition exists. The tensor ring (TR) decomposition [42, 24, 28] expresses each component of \mathcal{T} as the trace of a product of slices of four core tensors $\mathcal{G}^{(1)} \in \mathbb{R}^{R_0 \times d_1 \times R_1}$, $\mathcal{G}^{(2)} \in \mathbb{R}^{R_1 \times d_2 \times R_2}$, $\mathcal{G}^{(3)} \in \mathbb{R}^{R_2 \times d_3 \times R_3}$ and $\mathcal{G}^{(4)} \in \mathbb{R}^{R_4 \times d_4 \times R_0}$: $\mathcal{T}_{i_1,i_2,i_3,i_4} = \mathrm{Tr}(\mathcal{G}^{(1)}_{:,i_1},\mathcal{G}^{(2)}_{:,i_3},\mathcal{G}^{(3)}_{:,i_4,:})$. The tensor train (TT) decomposition [25] (also known as matrix product states in the physics community) is a particular case of the tensor ring decomposition where R_0 must be equal to 1 (R_0 is thus omitted when referring to the rank of a TT decomposition). Similarly to Tucker, the TT and TR decompositions naturally give rise to an associated notion of rank: the TR rank (resp. TT rank) is the smallest tuple (R_0, R_1, R_2, R_3) (resp. (R_1, R_2, R_3)) such

Tensor networks offer a unifying view of tensor decomposition models: Figure 3 shows the TN representation of common models. Each decomposition is naturally associated with the graph topology of the underlying TN. For example, the Tucker decomposition corresponds to star graphs, the TT decomposition corresponds to chain graphs, and the TR decomposition model corresponds to cyclic graphs. The relation between the rank of a decomposition and its number of parameters is different for each model. Letting p be the order of the tensor, d its largest dimension and R the rank of the decomposition (assuming uniform ranks), the number of parameters is in $\mathcal{O}\left(R^p + pdR\right)$ for

that a TR (resp. TT) decomposition exists.

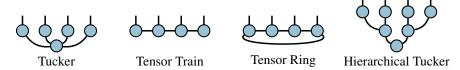


Figure 3: Tensor network representation of common decomposition models for a 4th order tensor.

Tucker, and $\mathcal{O}(pdR^2)$ for TT and TR. One can see that the Tucker decomposition is not well suited for tensors of very high order since the size of the core tensor grows exponentially with p.

3 A Greedy Algorithm for Tensor Network Structure Learning

3.1 Tensor Network Optimization

We consider the problem of minimizing a loss function $\mathcal{L}: \mathbb{R}^{d_1 \times \cdots \times d_p} \to \mathbb{R}_+$ w.r.t. a tensor \mathcal{W} efficiently parameterized as a tensor network (TN). We first introduce our notations for TN.

Without loss of generality, we consider TN having one factor per dimension of the parameter tensor $\mathcal{W} \in \mathbb{R}^{d_1 \times \cdots \times d_p}$, where each of the factors has one dangling leg corresponding to one of the dimensions d_i (we will discuss how this encompasses TN structures with internal nodes such as Tucker at the end of this section). In this case, a TN structure is summarized by a collection of ranks $(R_{i,j})_{1 \leq i < j \leq p}$ where each $R_{i,j} \geq 1$ is the dimension of the edge connecting the ith and jth nodes of the TN (for convenience, we assume $R_{i,j} = R_{j,i}$ if i > j). If there is no edge between nodes i and j in a TN, $R_{i,j}$ is thus equal to 1 (see Section 2). A TN decomposition of $\mathcal{W} \in \mathbb{R}^{d_1 \times \cdots \times d_p}$ is then given by a collection of core tensors $\mathcal{G}^{(1)}, \cdots, \mathcal{G}^{(p)}$ where each $\mathcal{G}^{(i)}$ is of size $R_{1,i} \times \cdots \times R_{i-1,i} \times d_i \times R_{i,i+1} \times \cdots \times R_{i,p}$. Each core tensor is of order p but some of its dimensions may be equal to one (representing the absence of edge between the two cores in the TN structure). We use $\mathrm{TN}(\mathcal{G}^{(1)}, \cdots, \mathcal{G}^{(p)})$ to denote the resulting tensor. Formally, for an order 4 tensor we have

$$\text{TN}(\boldsymbol{\mathcal{G}}^{(1)},\cdots,\boldsymbol{\mathcal{G}}^{(4)})_{i_1i_2i_3i_4} = \sum_{j_1^2=1}^{R_{1,2}} \sum_{j_3^3=1}^{R_{1,3}} \cdots \sum_{j_4^4=1}^{R_{3,4}} \boldsymbol{\mathcal{G}}^{(1)}_{i_1,j_1^2,j_1^3,j_1^4} \boldsymbol{\mathcal{G}}^{(2)}_{j_1^2,i_2,j_2^3,j_2^4} \boldsymbol{\mathcal{G}}^{(3)}_{j_1^3,j_2^3,i_3,j_3^4} \boldsymbol{\mathcal{G}}^{(4)}_{j_1^4,j_2^4,j_3^4,i_4}.$$

This definition is straightforwardly extended to TN representing tensors of arbitrary orders.

As an illustration, for a TT decomposition the ranks of the tensor network representation would be such that $R_{i,j} \neq 1$ if and only if j = i+1. The problem of finding a rank (r_1, r_2, r_3) TT decomposition of a target tensor $\mathcal{T} \in \mathbb{R}^{d_1 \times d_2 \times d_3 \times d_4}$ can thus be formalized as

$$\min_{\substack{\boldsymbol{\mathcal{G}}^{(1)} \in \mathbb{R}^{d_1 \times r_1 \times 1}, \boldsymbol{\mathcal{G}}^{(2)} \in \mathbb{R}^{r_1 \times d_2 \times r_2 \times 1}, \\ \boldsymbol{\mathcal{G}}^{(3)} \in \mathbb{R}^{1 \times r_2 \times d_3 \times r_3}, \boldsymbol{\mathcal{G}}^{(4)} \in \mathbb{R}^{1 \times 1 \times r_3 \times d_4}}} \mathcal{L}(\mathsf{TN}(\boldsymbol{\mathcal{G}}^{(1)}, \boldsymbol{\mathcal{G}}^{(2)}, \boldsymbol{\mathcal{G}}^{(3)}, \boldsymbol{\mathcal{G}}^{(4)}))$$
(1)

where $\mathcal{L}(\mathcal{W}) = \|\mathcal{T} - \mathcal{W}\|_F^2$. Other common tensor problems can be formalized in this manner. For example, the tensor train completion problem would be formalized similarly with the loss function being $\mathcal{L}(\mathcal{W}) = \frac{1}{|\Omega|} \sum_{(i_1, \cdots, i_p) \in \Omega} (\mathcal{W}_{i_1, \cdots, i_p} - \mathcal{T}_{i_1, \cdots, i_p})^2$ where $\Omega \subset [d_1] \times \cdots \times [d_p]$ is the set of observed entries of $\mathcal{T} \in \mathbb{R}^{d_1 \times \cdots \times d_p}$, and learning TT models for classification [34] and sequence modeling [11] also falls within this general formulation by using the cross-entropy or log-likelihood as a loss function.

We now explain how our formalism encompasses TN structure with internal nodes, such as the Tucker format. Since a rank one edge in a TN is equivalent to having no edge, internal cores can be represented as cores whose dangling leg have dimension 1. Consider for example the Tucker decomposition $\mathcal{T} = \mathcal{G} \times_1 U_1 \times_2 U_2 \times_3 U_3 \in \mathbb{R}^{d_1 \times d_2 \times d_3}$ of rank (r_1, r_2, r_3) . The tensor \mathcal{T} can naturally be seen as a fourth order tensor $\tilde{\mathcal{T}} \in \mathbb{R}^{1 \times d_1 \times d_2 \times d_3}$, \mathcal{G} as $\tilde{\mathcal{G}} \in \mathbb{R}^{1 \times r_1 \times r_2 \times r_3}$, U_1 as $\tilde{U}_1 \in \mathbb{R}^{r_1 \times d_1 \times 1 \times 1}$, U_2 as $\tilde{U}_2 \in \mathbb{R}^{r_2 \times 1 \times d_2 \times 1 \times 1}$ and U_3 as $\tilde{U}_3 \in \mathbb{R}^{r_3 \times 1 \times 1 \times d_3}$. With these definitions, one can check that $TN(\tilde{\mathcal{G}}, \tilde{U}_1, \tilde{U}_2, \tilde{U}_3) = \mathcal{G} \times_1 U_1 \times_2 U_2 \times_3 U_3 = \mathcal{T}$. More complex TN structure with internal nodes such as hierarchical Tucker can be represented using our formalism in a similar way. The assumption that each core tensor in a TN structure has one dangling leg

corresponding to each of the dimensions of the tensor \mathcal{T} is thus without loss of generality, since it suffices to augment \mathcal{T} with singleton dimensions to represent TN structures with internal nodes.

3.2 Problem Statement

A large class of TN learning problems consist in optimizing a loss function w.r.t. the core tensors of a *fixed* TN structure; this is, for example, the case of the TT completion problem: the rank of the decomposition may be selected using, e.g., cross-validation, but the *overall structure* of the TN is fixed *a priori*. In contrast, we propose to optimize the loss function simultaneously w.r.t. the core tensors of the TN *and the TN structure itself*. This joint optimization problem can be formalized as

$$\min_{\substack{R_{i,j},\\1\leq i< j\leq p}} \min_{\boldsymbol{\mathcal{G}}^{(1)},\cdots,\boldsymbol{\mathcal{G}}^{(p)}} \mathcal{L}(\mathsf{TN}(\boldsymbol{\mathcal{G}}^{(1)},\cdots,\boldsymbol{\mathcal{G}}^{(p)})) \quad \text{s.t. } \mathsf{size}(\boldsymbol{\mathcal{G}}^{(1)},\cdots,\boldsymbol{\mathcal{G}}^{(p)}) \leq C \tag{2}$$

where \mathcal{L} is a loss function, each core tensor $\mathcal{G}^{(i)}$ is in $\mathbb{R}^{R_{1,i} \times \cdots \times R_{i-1,i} \times d_i \times R_{i,i+1} \times \cdots \times R_{i,p}}$, C is a bound on the number of parameters, and $\mathtt{size}(\mathcal{G}^{(1)}, \cdots, \mathcal{G}^{(p)})$ is the number of parameters of the TN, which is equal to $\sum_{i=1}^p d_i R_{1,i} \cdots R_{i-1,i} R_{i,i+1} \cdots R_{i,p}$. Note that if K is the maximum arity of a node in a TN, its number of parameters is in $\mathcal{O}\left(pdR^K\right)$ where $d = \max_i d_i$ and $R = \max_{i,j} R_{i,j}$.

Problem 2 is a bi-level optimization problem where the upper level is a discrete optimization over TN structures, and the lower level is a continuous optimization problem (assuming the loss function is continuous). If it is possible to solve the lower level continuous optimization, an exact solution can be found by enumerating the search space of the upper level, i.e. enumerating all TN structures satisfying the constraint on the number of parameters, and selecting the one achieving the lower value of the objective. This approach is, of course, not realistic since the search space is combinatorial in nature, and its size will grow exponentially with p. Moreover, for most tensor learning problems, the lower-level continuous optimization problem is NP-hard. In the next section, we propose a general greedy approach to tackle this problem.

3.3 Greedy Algorithm

We propose a greedy algorithm which consists in first optimizing the loss function \mathcal{L} starting from a rank one initialization of the tensor network, i.e. $R_{i,j}$ is set to one for all i,j and each core tensor $\mathcal{G}^{(i)} \in \mathbb{R}^{R_{1,i} \times \cdots \times R_{i-1,i} \times d_i \times R_{i,i+1} \times \cdots \times R_{i,p}}$ is initialized randomly. At each iteration of the greedy algorithm, the most promising edge of the current TN structure is identified through some efficient heuristic, the corresponding rank is increased, and the loss function is optimized w.r.t. the core tensors of the new TN structure initialized through a weight transfer mechanism. In addition, at each iteration, the greedy algorithm identifies nodes that can be split to create internal nodes in the TN structure by analyzing the spectrum of matricizations of its core tensors.

The overall greedy algorithm, named Greedy-TN, is summarized in Algorithm 1. In the remaining of this section, we describe the continuous optimization, weight transfer, best edge identification and node splitting procedures. For Problem 2, a natural stopping criterion for the greedy algorithm is when the maximum number of parameters is reached, but more sophisticated stopping criteria can be used. For example, the greedy algorithm can be stopped once a given loss threshold is reached, which leads to an approximate solution to the problem of identifying the TN structure with the least number of parameters achieving a given loss threshold. For learning tasks (e.g., TN classifiers or tensor completion), the stopping criterion can be based on validation data (for example, using an early stopping scheme).

Continuous Optimization Assuming that the loss function \mathcal{L} is continuous and differentiable, standard gradient-based optimization algorithms can be used to solve the inner optimization problem (line 12 of Algo. 1). E.g., in our experiments on compressing neural network layers (see Section 4) we use Adam [15]. For particular losses, more efficient optimization methods can be used: in our experiments on tensor completion and tensor decomposition, we use the Alternating Least-Squares (ALS) [16, 5] algorithm which consists in alternatively solving the minimization problem w.r.t. one of the core tensors while keeping the other ones fixed until convergence.

Weight Transfer A key idea of our approach is to restart the continuous optimization process where it left off at the previous iteration of the greedy algorithm. This is achieved by initializing the

Algorithm 1 Greedy-TN: Greedy algorithm for tensor network structure learning.

```
Input: Loss function \mathcal{L}: \mathbb{R}^{d_1 \times \cdots \times d_p} \to \mathbb{R}, splitting node threshold \varepsilon.

1: // Initialize tensor network to a random rank one tensor and optimize loss function.

2: R_{i,j} \leftarrow 1 for 1 \leq i < j \leq p

3: Initialize core tensors \mathcal{G}^{(i)} \in \mathbb{R}^{\times R_{1,i} \times \cdots \times R_{i-1,i} \times d_i \times R_{i,i+1} \times \cdots \times R_{i,p}} randomly

4: (\mathcal{G}^{(1)}, \cdots, \mathcal{G}^{(p)}) \leftarrow \text{optimize } \mathcal{L}(\text{TN}(\mathcal{G}^{(1)}, \cdots, \mathcal{G}^{(p)})) w.r.t. \mathcal{G}^{(1)}, \cdots, \mathcal{G}^{(p)}

5: repeat

6: (i,j) \leftarrow \text{find-best-edge}(\mathcal{L}, (\mathcal{G}^{(1)}, \cdots, \mathcal{G}^{(p)}))

7: // Weight transfer

8: \hat{\mathcal{G}}^{(k)} \leftarrow \mathcal{G}^{(k)} for k \in [p] \setminus \{i,j\}; R_{i,j} \leftarrow R_{i,j} + 1

9: \hat{\mathcal{G}}^{(i)} \leftarrow \text{add-slice}(\mathcal{G}^{(i)}, j) // add new slice to the jth mode of \mathcal{G}^{(i)}

10: \hat{\mathcal{G}}^{(j)} \leftarrow \text{add-slice}(\mathcal{G}^{(j)}, i) // add new slice to the ith mode of \mathcal{G}^{(j)}

11: // Optimize new tensor network structure

12: (\mathcal{G}^{(1)}, \cdots, \mathcal{G}^{(p)}) \leftarrow \text{optimize } \mathcal{L}(\text{TN}(\mathcal{G}^{(1)}, \cdots, \mathcal{G}^{(p)})) from init. \hat{\mathcal{G}}^{(1)}, \cdots, \hat{\mathcal{G}}^{(p)}

13: // Add internal nodes if possible (number of cores p may be increased after this step)

14: (\mathcal{G}^{(1)}, \cdots, \mathcal{G}^{(p)}) \leftarrow \text{split-nodes}((\mathcal{G}^{(1)}, \cdots, \mathcal{G}^{(p)}), \varepsilon)

15: until Stopping criterion
```

new slices of the two core tensors connected by the incremented edge to values close to 0, while keeping all the other parameters of the TN unchanged (line 8-10 of Algo. 1). As an illustration, for a tensor network of order 4, increasing the rank of the edge (1,2) by 1 is done by adding a slice of size $d_1 \times R_{1,3} \times R_{1,4}$ (resp. $d_2 \times R_{2,3} \times R_{2,4}$) to the second mode of $\mathcal{G}^{(1)}$ (resp. first mode of $\mathcal{G}^{(2)}$). After this operation, the new shape of $\mathcal{G}^{(1)}$ will be $d_1 \times (R_{1,2}+1) \times R_{1,3} \times R_{1,4}$ and the one of $\mathcal{G}^{(2)}$ will be $(R_{1,2}+1) \times d_2 \times R_{2,3} \times R_{2,4}$. The following proposition shows that if these slices were initialized exactly to 0, the resulting TN would represent exactly the same tensor as the original one. However, it is important to initialize the slices randomly with small values to break symmetries that could constrain the continuous optimization process.

Proposition 1. Let $\mathcal{G}^{(k)} \in \mathbb{R}^{R_{1,k} \times \cdots \times R_{k-1,k} \times d_k \times R_{k,k+1} \times \cdots \times R_{k,p}}$ for $k \in [p]$ be the core tensors of a tensor network and let $1 \leq i < j \leq p$. Let $\tilde{R}_{i'j'} = R_{i',j'} + 1$ if (i',j') = (i,j) and $R_{i',j'}$ otherwise, and define the core tensors $\tilde{\mathcal{G}}^{(k)} \in \mathbb{R}^{\tilde{R}_{1,k} \times \cdots \times \tilde{R}_{k-1,k} \times d_k \times \tilde{R}_{k,k+1} \times \cdots \times \tilde{R}_{k,p}}$ for $k \in [p]$ by

$$(\tilde{\boldsymbol{\mathcal{G}}}^{(i)})_{(j)} = \begin{bmatrix} (\boldsymbol{\mathcal{G}}^{(i)})_{(j)} \\ -\mathbf{0} \end{bmatrix}, \ (\tilde{\boldsymbol{\mathcal{G}}}^{(j)})_{(i)} = \begin{bmatrix} (\boldsymbol{\mathcal{G}}^{(j)})_{(i)} \\ -\mathbf{0} \end{bmatrix} \ \ \text{and} \ \ \tilde{\boldsymbol{\mathcal{G}}}^{(k)} = \boldsymbol{\mathcal{G}}^{(k)} \ \text{for} \ k \in [p] \setminus \{i,j\}$$

where **0** denotes a row vector of zeros of the appropriate size in each block matrix.

Then, the core tensors $\tilde{\mathcal{G}}^{(k)}$ correspond to the same tensor network as the core tensors $\mathcal{G}^{(k)}$, i.e., $TN(\tilde{\mathcal{G}}^{(1)}, \dots, \tilde{\mathcal{G}}^{(p)}) = TN(\mathcal{G}^{(1)}, \dots, \mathcal{G}^{(p)}).$

The proof of the proposition can be found in Appendix A. The weight transfer mechanism leads to a more efficient and robust continuous optimization by transferring the knowledge from each greedy iteration to the next and avoiding re-optimizing the loss function from a random initialization at each iteration. An ablation study showing the benefits of weight transfer is provided in Appendix B.2.

Best Edge Selection As mentioned previously, we propose to optimize the inner minimization problem in Eq. 2 using iterative algorithms, namely gradient based algorithms or ALS depending on the loss function \mathcal{L} . In order to identify the most promising edge to increase the rank by 1 (line 6 of Algo. 1), a reasonable heuristic consists in optimizing the loss for a few epochs/iterations for each possible edge and select the edge which led to the steepest decrease in the loss. One drawback of this approach is its computational complexity: e.g., for ALS, each iteration requires solving p least-squares problem with $d_i \prod_{k \neq i} R_{i,k}$ unknowns for $i \in [p]$. We propose to reduce the complexity of the exploratory optimization in the best edge identification heuristic by only optimizing $\mathcal L$ w.r.t. the new slices of the core tensors. Thus, at each iteration of the greedy algorithm, for each possible edge to increase, we transfer the weights from the previous greedy iteration, optimize only w.r.t. the

new slices for a small number of iteration, and choose the edge which led to the steepest decrease of the loss. For ALS, this reduces the complexity of each iteration to the one of solving 2 least-squares problems with $d_i \prod_{k \in [p] \setminus \{i,j\}} R_{i,k}$ and $d_j \prod_{k \in [p] \setminus \{i,j\}} R_{i,k}$ unknowns, respectively, where (i,j) is the edge being considered in the search. When using gradient-based optimization algorithms, the same approach is used where the gradient is only computed for (and back-propagated through) the new slices. It is worth mentioning that the greedy algorithm can seamlessly incorporate structural constraints by restricting the set of edges considered when identifying the best edge for a rank increment. For example, it can be used to adaptively select the ranks of a TT or TR decomposition.

Internal Nodes Lastly, we design a simple approach for the greedy algorithm to add internal nodes to the TN structure relying on a common technique used in TN methods to split a node into two new nodes using truncated SVD (see, e.g., Fig. 7.b in [34]). To illustrate this technique, let $\mathcal{M} \in \mathbb{R}^{m_1 \times m_2 \times n_1 \times n_2}$ be the core tensor associated with a node in a TN we want to split into two new nodes $\mathcal{A} \in \mathbb{R}^{m_1 \times m_2 \times r}$ and $\mathcal{B} \in \mathbb{R}^{n_1 \times n_2 \times r}$: the first two legs of \mathcal{A} (resp. \mathcal{B}) will be connected to the core tensors that were connected to \mathcal{M} by its first two legs (resp. last two legs), and the third leg of \mathcal{A} and \mathcal{B} will be connected together. This is achieved by taking the rank r truncated SVD of $(\mathcal{M})_{(1,2)} \simeq \mathbf{UDV}^{\top} \in \mathbb{R}^{m_1 m_2 \times n_1 n_2}$ (the matricization of \mathcal{M} having modes 1 and 2 as rows and modes 3 and 4 as columns), and letting $\mathcal{A}_{(3)} = \mathbf{U}^{\top} \in \mathbb{R}^{r \times m_1 m_2}$ and $\mathcal{B}_{(3)} = \mathbf{DV}^{\top} \in \mathbb{R}^{r \times n_1 n_2}$. If the truncated SVD is exact, the resulting TN will represent exactly the same tensor as the one before splitting the core \mathcal{M} . This node splitting procedure is illustrated in the following TN diagram.

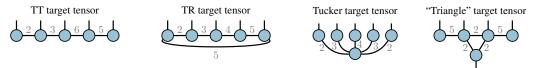
$$\frac{m_1}{m_2} \underbrace{n_1}_{n_2} \simeq \frac{m_1}{m_2} \underbrace{r}_{n_2} \underbrace{r}_{n_2} \underbrace{n_1}_{n_2} = \frac{m_1}{m_2} \underbrace{r}_{n_2} \underbrace{n_1}_{n_2}$$

In order to allow the greedy algorithm to learn TN structures with internal nodes, at the end of each greedy iteration, we perform an SVD of each matricization of $\mathcal{G}^{(k)}$ for $k \in [p]$ (line 14 of Algo. 1). For each matricization, we split the corresponding node only if there are enough singular values below a given threshold ε in order for the new TN structure to have less parameters than the initial one. While this approach may seem computationally heavy, the cost of these SVDs is negligible w.r.t. the continuous optimization step which dominates the overall complexity of the greedy algorithm.

4 Experiments

In this section we evaluate Greedy-TN on tensor decomposition and completion, as well as model compression tasks.

Tensor decomposition We first consider a tensor decomposition task. We randomly generate four target tensors of size $7 \times 7 \times 7 \times 7 \times 7$ with the following TN structures:



We run Greedy-TN until it recovers an almost exact decomposition (stopping criterion is achieved when the relative reconstruction error falls below 10^{-6}). We compare Greedy-TN with CP, Tucker and TT decomposition (using the implementations from the TensorLy python package [17]) of increasing rank as baselines (we use uniform ranks for Tucker and TT). We also include a simple random walk baseline based on Greedy-TN, where the edge for the rank increment is chosen at random at each iteration. Reconstruction errors averaged over 100 runs of this experiment are reported in Figure 4, where we see that the greedy algorithm outperforms all baselines for the the four target tensors. Notably, Greedy-TN outperforms TT/Tucker even on the TT/Tucker targets. This is due to the fact that the rank of the TT and Tucker targets are not uniform and Greedy-TN is able to adaptively set different ranks to achieve the best compression ratio. Furthermore, Greedy-TN is able to recover the exact TN structure of the triangle target tensor on almost every run. Lastly, we observe that the internal node search of Greedy-TN is only beneficial on the Tucker target tensor, which is expected due to the absence of internal nodes in the other target TN structures. As an illustration of the running time, for the TR target, one iteration of Greedy-TN takes approximately 0.91 second on average without the internal node search and 1.18 seconds with the search. This experiment showcases the potential cost of model mis-specification: both CP and Tucker struggle to efficiently

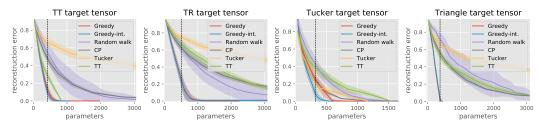


Figure 4: Comparison of Greedy-TN with classical algorithms on the tensor decomposition problem. Curves represent the reconstruction error averaged over 100 runs, shaded areas correspond to standard deviations and the vertical line represents the number of parameters of the target TN. Greedy corresponds to Greedy-TN without the search for internal nodes (line 14 of Algo. 1) while Greedy-int. includes this search.




Figure 5: Image completion with 10% of the entries randomly observed. (left) Relative reconstruction error. (right) Best recovered images for CP, Tucker, TT and TR, and 6 recovered images at different iteration of greedy (image title: RSE% [number of parameters]).

approximate most target tensors. Interestingly, even the random walk baseline outperforms CP and Tucker on the TR target tensor.

Tensor completion We compare Greedy-TN with the TT and TR alternating least square algorithms proposed in [36] and the CP and Tucker decomposition algorithms from Tensorly [17] on an image completion task. We consider an experiment presented in [36]: the completion of an RGB image of Albert Einstein reshaped into a $6 \times 10 \times 10 \times 6 \times 10 \times 3$ tensor (see [36] for details) where 10% of entries are randomly observed. The ranks of methods other than Greedy-TN are successively increased by one until the number of parameters gets larger than 25,000 (we use uniform ranks for TT, TR and Tucker*). The relative errors as a function of number of parameters are reported in Figure 5 (left) where we see that Greedy-TN outperforms all methods. The best recovered images for all methods are shown in Figure 5 (right) along with the original image and observed pixels. The best recovery error (9.45%) is achieved by Greedy-TN at iteration 42 with 21,375 parameters. The second best recovery error (10.83%) is obtained by TR-ALS at rank 18 with 17,820 parameters. At iteration 31, Greedy-TN already recovers an image with an error of 10.60% with 10,096 parameters, which is better than the best result of TR-ALS both in terms of parameters and relative error. The images recovered at each iteration of Greedy-TN are shown in Appendix B.1. In this experiment, the total running time of Greedy-TN is comparable to the one of TR-ALS (on the order of hours), which is larger than the one of the other three methods.

Image compression In this experiment, we compare Greedy-TN with the genetic algorithm for TN decomposition recently introduced in [18], denoted by GA(rank=6) and GA(rank=7) where the rank is a hyper-parameter controlling the trade-off between accuracy and compression ratio. Following [18], we select 10 images of size 256×256 from the LIVE dataset [31], tensorize each

^{*}For Tucker, the completion is performed on the original image rather than the tensor reshaping since the number of parameters of Tucker grows exponentially with the tensor order, leading to very poor results on the tensorized image.

Image	Log compression ratio $CR\uparrow$ and $(RSE\downarrow)$ ±std		
	Greedy	GA(rank=6)	GA(rank=7)
0	$0.715(0.105)\pm0.152(0.005)$	0.901(0.137)	0.660(0.115)
1	$2.313(0.150)\pm0.189(0.005)$	1.352(0.158)	1.159(0.155)
2	$2.139(0.167)\pm0.127(0.004)$	1.452(0.176)	1.268(0.171)
3	$3.009(0.185)\pm0.088(0.002)$	1.649(0.193)	1.476(0.189)
4	$0.874(0.111)\pm0.129(0.005)$	0.859(0.152)	0.621(0.121)
5	$3.668(0.080)\pm0.103(0.001)$	1.726(0.087)	1.548(0.083)
6	$2.205(0.097)$ $\pm 0.171(0.004)$	1.332(0.110)	1.141(0.104)
7	$2.132(0.115)\pm0.202(0.002)$	1.573(0.126)	1.406(0.120)
8	$3.634(0.080)\pm0.142(0.001)$	1.679(0.085)	1.505(0.081)
9	$1.669(0.174)\pm0.202(0.002)$	1.164(0.194)	0.966(0.185)

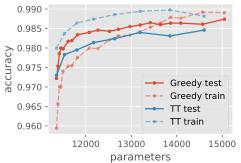


Table 1: Log compression ratio and RSE for 10 different images selected from the LIVE dataset.

Figure 6: Train and test accuracies on the MNIST dataset for different model sizes.

image to an order-8 tensor of size 4^8 and run Greedy-TN to decompose each tensor using a squared error loss. Greedy-TN is stopped when the lowest RSE reported in [18] is reached. In Table 1, we report the log compression ratio and root square error averaged over 50 random seeds. For all images, our method results in a higher compression ratio compared to GA(rank=7). Moreover, for images 1 to 9 our method even outperforms GA(rank=6) by achieving both higher compression ratios and significantly lower RSE. For image 0, setting the greedy stopping criterion to the RSE of GA(rank=6), Greedy-TN also achieves a higher compression ratio than GA(rank=6): 1.085(0.128). Our method is also orders of magnitude faster—few minutes compared to several hours for GA.

Compressing neural networks Following [22], we apply our algorithm to compress a neural network with one hidden layer on the MNIST dataset. The hidden layer is of size 1024×1024 which we represent as a fifth-order tensor of size $16 \times \cdots \times 16$. We use Greedy-TN to train the core tensors representing the hidden layer weight matrix alongside the output layer end-to-end. We select the best edge for the rank increment using the validation performance on a separate random split of the train dataset with 5,000 images.

In Figure 6, we report the train and test accuracies of the TT based method introduced in [22] for uniform ranks 1 to 8 and Greedy-TL (it is worth noting that we use our own implementation of the TT method and achieve higher accuracies than the ones reported in [22]). For every model size, our method reaches higher accuracy. The best test accuracy of Greedy-TN is 98.74% with 15,050 parameters, while TT reaches its best accuracy of 98.46% with 14,602 parameters. At iteration 10, Greedy-TN already achieves an accuracy of 98.46% with only 12,266 parameters. The running time of each iteration of Greedy-TN is comparable with training one tensorized neural network with TT.

Implementation details We use PyTorch [26] and the NCON function [29] to implement Greedy-TL. For the continuous optimization step, we use the Adam [15] optimizer with a learning rate of 10^{-3} and a batch size of 256 for 50 epochs for compressing neural network, and we use ALS for the other three experiments (ALS is stopped when convergence is reached). The number of iterations/epochs for the best edge identification is set to 2 for tensor decomposition, 5 for image compression and 10 for image completion and compressing neural networks. The singular values threshold for the internal node search is set to $\varepsilon = 10^{-5}$. In all experiments except the tensor decomposition on the Tucker target, the internal node search did not lead to any improvement of the results. All experiments were performed on a single 32GB V100 GPU.

5 Conclusion

We introduced a greedy algorithm to jointly optimize an arbitrary loss function and efficiently search the space of TN structures and ranks to adaptively find parameter efficient TN structures from data. Our experimental results show that Greedy-TN outperforms common methods tailored for specific decomposition models on model compression and tensor decomposition and completion tasks. Even though Greedy-TN is orders of magnitude faster than the genetic algorithm introduced in [18], its computational complexity can still be limiting in some scenarios. In addition, the greedy algorithm may converge to locally optimal TN structures. Future work includes exploring more efficient discrete

optimization techniques to solve the upper-level discrete optimization problem and scaling up the method to discover TN structures suited for efficient compression of larger neural network models.

Acknowledgements

This research is supported by the Canadian Institute for Advanced Research (CIFAR AI chair program) and the Natural Sciences and Engineering Research Council of Canada (Discovery program, RGPIN-2019-05949).

References

- [1] Mohammad Taha Bahadori, Qi Rose Yu, and Yan Liu. Fast multivariate spatio-temporal analysis via low rank tensor learning. In *Advances in Neural Information Processing Systems*, pages 3491–3499, 2014.
- [2] Jonas Ballani and Lars Grasedyck. Tree adaptive approximation in the hierarchical tensor format. *SIAM journal on scientific computing*, 36(4):A1415–A1431, 2014.
- [3] A. Cichocki, R. Zdunek, A.H. Phan, and S.I. Amari. *Nonnegative Matrix and Tensor Factorizations*. Applications to Exploratory Multi-way Data Analysis and Blind Source Separation. Wiley, 2009.
- [4] Nadav Cohen, Or Sharir, and Amnon Shashua. On the expressive power of deep learning: A tensor analysis. In *Conference on Learning Theory*, pages 698–728, 2016.
- [5] Pierre Comon, Xavier Luciani, and André LF De Almeida. Tensor decompositions, alternating least squares and other tales. *Journal of Chemometrics: A Journal of the Chemometrics Society*, 23(7-8):393–405, 2009.
- [6] David Elieser Deutsch. Quantum computational networks. Proc. R. Soc. Lond. A, 425(1868):73–90, 1989.
- [7] Richard P Feynman. Quantum mechanical computers. *Foundations of physics*, 16(6):507–531, 1986.
- [8] Timur Garipov, Dmitry Podoprikhin, Alexander Novikov, and Dmitry Vetrov. Ultimate tensorization: compressing convolutional and fc layers alike. *arXiv preprint arXiv:1611.03214*, 2016.
- [9] Ivan Glasser, Nicola Pancotti, and J Ignacio Cirac. Supervised learning with generalized tensor networks. *arXiv preprint arXiv:1806.05964*, 2018.
- [10] Lars Grasedyck and Sebastian Krämer. Stable als approximation in the tt-format for rank-adaptive tensor completion. *Numerische Mathematik*, 143(4):855–904, 2019.
- [11] Zhao-Yu Han, Jun Wang, Heng Fan, Lei Wang, and Pan Zhang. Unsupervised generative modeling using matrix product states. *Physical Review X*, 8(3):031012, 2018.
- [12] Kohei Hayashi, Taiki Yamaguchi, Yohei Sugawara, and Shin-ichi Maeda. Einconv: Exploring unexplored tensor decompositions for convolutional neural networks. In *Advances in Neural Information Processing Systems*, 2019.
- [13] Pavel Izmailov, Alexander Novikov, and Dmitry Kropotov. Scalable gaussian processes with billions of inducing inputs via tensor train decomposition. In *International Conference on Artificial Intelligence and Statistics*, pages 726–735, 2018.
- [14] Valentin Khrulkov, Alexander Novikov, and Ivan Oseledets. Expressive power of recurrent neural networks. In *International Conference on Learning Representations*, 2018.
- [15] Diederik P. Kingma and Jimmy Ba. Adam: A method for stochastic optimization. In 3rd International Conference on Learning Representations, ICLR, 2015.
- [16] Tamara G Kolda and Brett W Bader. Tensor decompositions and applications. *SIAM review*, 51(3):455–500, 2009.
- [17] Jean Kossaifi, Yannis Panagakis, Anima Anandkumar, and Maja Pantic. Tensorly: Tensor learning in python. *The Journal of Machine Learning Research*, 20(1):925–930, 2019.
- [18] Chao Li and Sun Sun. Evolutionary topology search for tensor network decomposition. In *International Conference on Machine Learning*, 2020.
- [19] H. Lu, K.N. Plataniotis, and A. Venetsanopoulos. *Multilinear Subspace Learning: Dimensionality Reduction of Multidimensional Data*. CRC Press, 2013.
- [20] Oscar Mickelin and Sertac Karaman. Tensor ring decomposition. arXiv preprint arXiv:1807.02513, 2018.
- [21] Jacob Miller, Guillaume Rabusseau, and John Terilla. Tensor networks for language modeling. *arXiv preprint arXiv:2003.01039*, 2020.
- [22] Alexander Novikov, Dmitrii Podoprikhin, Anton Osokin, and Dmitry P. Vetrov. Tensorizing neural networks. In Advances in Neural Information Processing Systems, pages 442–450, 2015.

- [23] Alexander Novikov, Anton Rodomanov, Anton Osokin, and Dmitry Vetrov. Putting MRFs on a tensor train. In *International Conference on Machine Learning*, pages 811–819, 2014.
- [24] Román Orús. A practical introduction to tensor networks: Matrix product states and projected entangled pair states. *Annals of Physics*, 349:117–158, 2014.
- [25] Ivan V. Oseledets. Tensor-train decomposition. *SIAM Journal on Scientific Computing*, 33(5):2295–2317, 2011.
- [26] Adam Paszke, Sam Gross, Francisco Massa, Adam Lerer, James Bradbury, Gregory Chanan, Trevor Killeen, Zeming Lin, Natalia Gimelshein, Luca Antiga, Alban Desmaison, Andreas Kopf, Edward Yang, Zachary DeVito, Martin Raison, Alykhan Tejani, Sasank Chilamkurthy, Benoit Steiner, Lu Fang, Junjie Bai, and Soumith Chintala. Pytorch: An imperative style, high-performance deep learning library. In *Advances in Neural Information Processing Systems* 32, pages 8024–8035. Curran Associates, Inc., 2019.
- [27] Roger Penrose. Applications of negative dimensional tensors. *Combinatorial mathematics and its applications*, 1:221–244, 1971.
- [28] David Perez-García, Frank Verstraete, Michael M Wolf, and J Ignacio Cirac. Matrix product state representations. *Quantum Information and Computation*, 7(5-6):401–430, 2007.
- [29] Robert NC Pfeifer, Glen Evenbly, Sukhwinder Singh, and Guifre Vidal. Ncon: A tensor network contractor for matlab. *arXiv preprint arXiv:1402.0939*, 2014.
- [30] Guillaume Rabusseau and Hachem Kadri. Low-rank regression with tensor responses. In *Advances in Neural Information Processing Systems*, pages 1867–1875, 2016.
- [31] H.R. Sheikh, M.F. Sabir, and A.C. Bovik. A statistical evaluation of recent full reference image quality assessment algorithms. *IEEE Transactions on Image Processing*, 15(11):3440–3451, 2006.
- [32] Nicholas D Sidiropoulos, Lieven De Lathauwer, Xiao Fu, Kejun Huang, Evangelos E Papalexakis, and Christos Faloutsos. Tensor decomposition for signal processing and machine learning. *IEEE Transactions on Signal Processing*, 65(13):3551–3582, 2017.
- [33] E. Miles Stoudenmire. Learning relevant features of data with multi-scale tensor networks. *Quantum Science and Technology*, 3(3):034003, 2018.
- [34] Edwin Stoudenmire and David J. Schwab. Supervised learning with tensor networks. In *Advances in Neural Information Processing Systems*, pages 4799–4807, 2016.
- [35] Ledyard R Tucker. Some mathematical notes on three-mode factor analysis. *Psychometrika*, 31(3):279–311, 1966.
- [36] Wenqi Wang, Vaneet Aggarwal, and Shuchin Aeron. Efficient low rank tensor ring completion. In *Proceedings of the IEEE International Conference on Computer Vision*, pages 5697–5705, 2017.
- [37] Senlin Xia, Huaijiang Sun, and Beijia Chen. A regularized tensor decomposition method with adaptive rank adjustment for compressed-sensed-domain background subtraction. *Signal Processing: Image Communication*, 62:149–163, 2018.
- [38] Yinchong Yang, Denis Krompass, and Volker Tresp. Tensor-train recurrent neural networks for video classification. *arXiv* preprint arXiv:1707.01786, 2017.
- [39] Ke Ye and Lek-Heng Lim. Tensor network ranks. arXiv preprint arXiv:1801.02662, 2018.
- [40] Rose Yu, Guangyu Li, and Yan Liu. Tensor regression meets gaussian processes. In *International Conference on Artificial Intelligence and Statistics*, pages 482–490, 2018.
- [41] Qibin Zhao, Liqing Zhang, and Andrzej Cichocki. Bayesian cp factorization of incomplete tensors with automatic rank determination. *IEEE transactions on pattern analysis and machine intelligence*, 37(9):1751–1763, 2015.
- [42] Qibin Zhao, Guoxu Zhou, Shengli Xie, Liqing Zhang, and Andrzej Cichocki. Tensor ring decomposition. *arXiv preprint arXiv:1606.05535*, 2016.
- [43] H. Zhou, L. Li, and H. Zhu. Tensor regression with applications in neuroimaging data analysis. *Journal of the American Statistical Association*, 108(502):540–552, 2013.

Adaptive Learning of Tensor Network Structures (Supplementary Material)

A Proof of Proposition 1

Proposition. Let $\mathcal{G}^{(k)} \in \mathbb{R}^{R_{1,k} \times \cdots \times R_{k-1,k} \times d_k \times R_{k,k+1} \times \cdots \times R_{k,p}}$ for $k \in [p]$ be the core tensors of a tensor network and let $1 \leq i < j \leq p$. Let $\tilde{R}_{i'j'} = R_{i',j'} + 1$ if (i',j') = (i,j) and $R_{i',j'}$ otherwise, and define the core tensors $\tilde{\mathcal{G}}^{(k)} \in \mathbb{R}^{\tilde{R}_{1,k} \times \cdots \times \tilde{R}_{k-1,k} \times d_k \times \tilde{R}_{k,k+1} \times \cdots \times \tilde{R}_{k,p}}$ for $k \in [p]$ by

$$(\tilde{\boldsymbol{\mathcal{G}}}^{(i)})_{(j)} = \begin{bmatrix} (\boldsymbol{\mathcal{G}}^{(i)})_{(j)} \\ -\mathbf{0} - \end{bmatrix}, \ (\tilde{\boldsymbol{\mathcal{G}}}^{(j)})_{(i)} = \begin{bmatrix} (\boldsymbol{\mathcal{G}}^{(j)})_{(i)} \\ -\mathbf{0} - \end{bmatrix} \ \ \text{and} \ \ \tilde{\boldsymbol{\mathcal{G}}}^{(k)} = \boldsymbol{\mathcal{G}}^{(k)} \ \text{for} \ k \in [p] \setminus \{i,j\}$$

where **0** denotes a row vector of zeros of the appropriate size in each block matrix.

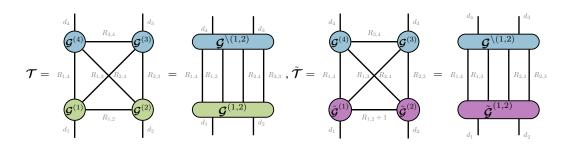
Then, the core tensors $\tilde{\mathcal{G}}^{(k)}$ correspond to the same tensor network as the core tensors $\mathcal{G}^{(k)}$, i.e., $TN(\tilde{\mathcal{G}}^{(1)}, \dots, \tilde{\mathcal{G}}^{(p)}) = TN(\mathcal{G}^{(1)}, \dots, \mathcal{G}^{(p)})$.

Proof. Let $\mathcal{T} = \text{TN}(\mathcal{G}^{(1)}, \cdots, \mathcal{G}^{(p)})$ and $\tilde{\mathcal{T}} = \text{TN}(\tilde{\mathcal{G}}^{(1)}, \cdots, \tilde{\mathcal{G}}^{(p)})$. We first split the TN \mathcal{T} and $\tilde{\mathcal{T}}$ in two parts by isolating the ith and jth nodes from the other nodes of the TN:

- let $\mathcal{G}^{\setminus (i,j)} \in \mathbb{R}^{\prod_{k \neq i,j} d_k \times \prod_{k \neq j} R_{i,k} \times \prod_{k \neq i} R_{j,k}}$ be the tensor obtained by contracting all the core tensors of \mathcal{T} except for the ith and jth cores,
- let $\mathcal{G}^{(i,j)} \in \mathbb{R}^{d_i \times d_j \times \prod_{k \neq j} R_{i,k} \times \prod_{k \neq i} R_{j,k}}$ be the tensor obtained by contracting $\mathcal{G}^{(i)}$ and $\mathcal{G}^{(j)}$ along their shared index (i.e., the jth mode of the ith core is contracted with the jth mode of the ith core),
- let $\tilde{\boldsymbol{\mathcal{G}}}^{(i,j)} \in \mathbb{R}^{d_i \times d_j \times \prod_{k \neq j} R_{i,k} \times \prod_{k \neq i} R_{j,k}}$ be the tensor obtained by contracting $\tilde{\boldsymbol{\mathcal{G}}}^{(i)}$ and $\tilde{\boldsymbol{\mathcal{G}}}^{(j)}$ along their shared index.

One can check that the contraction between the last two modes of $\mathcal{G}^{\setminus (i,j)}$ and the last two modes of $\mathcal{G}^{(i,j)}$ is a reshaping of \mathcal{T} . Similarly, since $\tilde{\mathcal{G}}^{(k)} = \mathcal{G}^{(k)}$ for any k distinct from i and j, the contraction over the last two modes of $\mathcal{G}^{\setminus (i,j)}$ and $\tilde{\mathcal{G}}^{(i,j)}$ gives rise to the same reshaping of $\tilde{\mathcal{T}}$. Therefore to prove $\mathcal{T} = \tilde{\mathcal{T}}$, it suffices to show that $\mathcal{G}^{(i,j)} = \tilde{\mathcal{G}}^{(i,j)}$.

This argument is illustrated in the tensor network diagrams below for the particular case $p=4,\,i=1,\,j=2.$

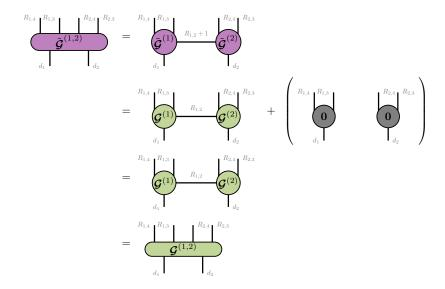


Let $(\mathcal{G}^{(i,j)})_{[1,3]}$ (resp. $(\tilde{\mathcal{G}}^{(i,j)})_{[1,3]}$) be the matricization of $\mathcal{G}^{(i,j)}$ (resp. $\tilde{\mathcal{G}}^{(i,j)}$) with mode 1 and 3 as the rows and modes 2 and 4 as the columns. We have

$$(\tilde{\boldsymbol{\mathcal{G}}}^{(i,j)})_{[1,3]} = \tilde{\boldsymbol{\mathcal{G}}}_{\langle j \rangle}^{(i)\top} \tilde{\boldsymbol{\mathcal{G}}}_{\langle i \rangle}^{(j)} = \boldsymbol{\mathcal{G}}_{\langle j \rangle}^{(i)\top} \boldsymbol{\mathcal{G}}_{\langle i \rangle}^{(j)} + \mathbf{00}^{\top} = (\boldsymbol{\mathcal{G}}^{(i,j)})_{[1,3]},$$

where the notation $\mathcal{A}^{(m)}_{\langle n \rangle}$ denotes the matrix obtained by transposing the mth mode of $\mathcal{A}^{(m)}$ to the first mode and matricizing the resulting tensor along the nth mode if m < n and along the (n+1)th mode if $m > n^{\dagger}$. It then follows that $\mathcal{G}^{(i,j)} = \tilde{\mathcal{G}}^{(i,j)}$, hence $\mathcal{T} = \tilde{\mathcal{T}}$.

Continuing with the particular case p=4, i=1, j=2, the second part of the proof can be illustrated by the following tensor network diagrams.



B Additional Experimental Results

B.1 Image Completion

The images recovered at each iteration of Greedy-TN on the Einstein image completion task, along with the relative test error and number of parameters for each step, are shown in Figures 7 and 8.

B.2 Ablation study

Here, we study if transferring the weights at each step would lead to better results. We randomly generate 50 target tensors of size $7 \times 7 \times 7 \times 7 \times 7$ with a TT structure of rank 6,3,6,5. We run Greedy-TN with and without weight transfer until convergence.

The results are shown in Figure 9, where we see that using the weight transfer mechanism results in a lower loss with the same number of parameters, compared to using a random initialization at each greedy step. This shows that transferring the knowledge from the previous greedy iterations leads to a better initialization for the continuous optimization.

[†]For example, if $\mathcal{A}^{(2)} \in \mathbb{R}^{n_1 \times d \times n_3 \times n_4}$, $\mathcal{A}^{(2)}_{\langle 3 \rangle} \in \mathbb{R}^{n_3 \times d n_1 n_4}$ is obtained by transposing $\mathcal{A}^{(2)}$ in a tensor of size $d \times n_1 \times n_3 \times n_4$ and matricizing the resulting tensor along the 3rd mode. Similarly, $\mathcal{A}^{(2)}_{\langle 1 \rangle} \in \mathbb{R}^{n_1 \times d n_3 n_4}$ is obtained by transposing $\mathcal{A}^{(2)}$ in a tensor of size $d \times n_1 \times n_3 \times n_4$ and matricizing the resulting tensor along the 2nd mode. Note that $\mathcal{A}^{(m)}_{\langle n \rangle}$ is always a column-wise permutation of the classical matricization $\mathcal{A}^{(m)}_{\langle n \rangle}$.



Figure 7: Solutions found by Greedy-ALS for the Einstein image completion experiments, labeled by number of parameters and relative test error w.r.t. the full image. [continued on next page]



Figure 8: Solutions found by Greedy-ALS for the Einstein image completion experiments, labeled by number of parameters and relative test error w.r.t. the full image. [continued from previous page]

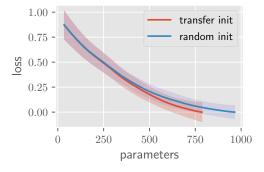


Figure 9: Comparison of Greedy-TN with and without weight transfer on a TT structure decomposition task. Curves represent the reconstruction error averaged over 50 runs, and shaded areas correspond to standard deviations.