Boosting Data Reduction for the Maximum Weight Independent Set Problem Using Increasing Transformations*

Alexander Gellner[†], Sebastian Lamm[†], Christian Schulz[‡], Darren Strash[§], Bogdán Zaválnij[¶]

Abstract

Given a vertex-weighted graph, the maximum weight independent set problem asks for a pair-wise nonadjacent set of vertices such that the sum of their weights is maximum. The branch-and-reduce paradigm is the de facto standard approach to solve the problem to optimality in practice. In this paradigm, data reduction rules are applied to *decrease* the problem size. These data reduction rules ensure that given an optimum solution on the new (smaller) input, one can quickly construct an optimum solution on the original input.

We introduce new generalized data reduction and transformation rules for the problem. A key feature of our work is that some transformation rules can increase the size of the input. Surprisingly, these socalled *increasing transformations* can simplify the problem and also open up the reduction space to yield even smaller irreducible graphs later throughout the algorithm. In experiments, our algorithm computes significantly smaller irreducible graphs on all except one instance, solves more instances to optimality than previously possible, is up to two orders of magnitude faster than the best state-of-the-art solver, and finds higherquality solutions than heuristic solvers DynWVC and HILS on many instances. While the *increasing* transformations are only efficient enough for preprocessing at this time, we see this as a critical initial step towards a new branch-and-transform paradigm.

1 Introduction

Given a graph G = (V, E) and a weight function $w : V \to \mathbb{R}^+$ that assigns positive weights to vertices, the goal of the maximum weight independent set (MWIS) problem is to compute a set of pairwise nonadjacent vertices $I \subseteq V$, whose total weight is maximum. The problem is \mathcal{NP} -hard [17], and has a widerange of practical applications in areas such as map labeling [8, 18], coding theory [9, 35], combinatorial auctions [48], alignment of biological networks [5], workload scheduling for energy-efficient scheduling of disks [14], computer vision [32], wireless communication [50], and protein structure prediction [33].

In practice, graphs with hundreds of vertices can be solved with traditional branch-and-bound methods [6, 7, 10, 45]. However, until recently, even for medium-sized synthetic instances, the maximum weight independent set problem remained largely infeasible. In stark contrast, the unweighted variants can be quickly solved on large real-world instances—even with millions of vertices—in practice, by using kernelization [13, 21, 42] or the *branch-and-reduce* paradigm [2]. Kernelization iteratively applies *reduction rules*, thereby reducing the size of the input graph until an irreducible graph is obtained. This irreducible graph is usually called a kernel if it has size bounded by a function of a specified input parameter. A solution is then calculated on this irreducible graph and extended to a solution of the original instance by undoing the reduction rules. Branch-andreduce takes this process to the extreme: reduction rules are exhaustively applied before branching in a branchand-bound algorithm. Branching then changes the remaining instance, opening up the reduction space, allowing further reduction rules to be applied before the next branching step. For those instances that can't be solved exactly, high-quality (and often exact) solutions can be found by combining kernelization with either local search [13, 15] or evolutionary algorithms [24].

Recently, Lamm et al. [25] discovered new reduction rules for the weighted problem that, in practice, are often able to calculate very small irreducible graphs on a wide number of instances. Surprisingly, the branchand-reduce algorithm is able to solve a large number

^{*}Partially supported by DFG grants SA 933/10-2 and by National Research, Development and Innovation Office NKFIH Fund No. SNN-135643.

[†]Institute for Theoretical Informatics, Karlsruhe Institute of Technology, Karlsruhe, Germany.

 $^{^{\}ddagger}\mbox{Faculty}$ of Computer Science, University of Vienna, Vienna, Austria.

 $^{^{\$}}$ Department of Computer Science, Hamilton College, Clinton, NY, USA.

[¶]Department of Combinatorics and Discrete Mathematics, Alfréd Rényi Institute of Mathematics, Budapest, Hungary.

of instances up to two orders of magnitude faster than existing (inexact) local search algorithms. However, the algorithm still fails to compute small reduced graphs on some instances [25]. This is mainly due to their very specialized nature that searches the graph for specific subgraphs that can be removed.

Our Results. Unlike narrowly-defined data reduction rules, we engineer new generalized data reduction and transformation rules. The transformation rules, in contrast to data reduction rules, can also *increase* the size of the input. Surprisingly, this can simplify the problem and also open up the reduction space to yield even smaller irreducible graphs later throughout the algorithm [3].

More precisely, we engineer practically efficient variants of the stability number data reduction rule (called struction). To the best of our knowledge, these are the first practical implementations of the weighted struction rule that are able to handle a large variety of realworld instances. Our algorithm exploits the full potential of the struction rule by also allowing the application of structions that may increase the number of vertices. These new rules are integrated in the state-of-theart branch-and-reduce algorithm by Lamm et al. [25] with and without the property that a data transformation rule can increase the size of the input. Extensive experiments indicate that our algorithm calculates significantly smaller irreducible graphs than current stateof-the-art approach and, preprocessing with our transformations enables branch-and-reduce to solve many instances that were previously infeasible to solve to optimality.

2 Related Work

In the following we will first give a short overview of existing work on both exact and heuristic procedures, especially outlining how kernelization and preprocessing methods are used in state-of-the-art algorithms. Furthermore, we present a detailed overview of the struction, as this transformation is the focus of this work.

2.1 Exact Methods. Exact algorithms usually compute optimal solutions by systematically exploring the solution space. A frequently used paradigm in exact algorithms for combinatorial optimization problems is called *branch-and-bound* [36, 45]. In case of the MWIS problem, these types of algorithms compute optimal solutions by case distinctions in which vertices are either included into the current solution or excluded from it, branching into two or more subproblems and resulting in a search tree. Over the years, branch-and-bound methods have been improved by new branching schemes or better pruning methods using upper and lower bounds

to exclude specific subtrees [6, 7, 27]. In particular, Warren and Hicks [45] proposed three branch-and-bound algorithms that combine the use of weighted clique covers and a branching scheme first introduced by Balas and Yu [7]. Their first approach extends the algorithm by Babel [6] by using a more intricate data structures to improve its performance. The second one is an adaptation of the algorithm of Balas and Yu, which uses a weighted clique heuristic that yields structurally similar results to the heuristic of Balas and Yu. The last algorithm is a hybrid version that combines both algorithms and is able to compute optimal solutions on graphs with hundreds of vertices.

In recent years, reduction rules have frequently been added to branch-and-bound methods yielding so-called *branch-and-reduce* algorithms [2]. These algorithms are able to improve the worst-case runtime of branch-andbound algorithms by applications of reduction rules to the current graph before each branching step. For the unweighted case, a large number of branch-and-reduce algorithms have been developed in the past. The currently best exact solver [22], which won the PACE challenge 2019 [22, 39, 43], uses a portfolio of branch-andreduce/bound solvers for the complementary problems. However, for a long time, virtually no weighted reduction rules were known, which is why hardly any branchand-reduce algorithms exist for the MWIS problem.

To the best of our knowledge, the first and only branch-and-reduce algorithm for the weighted case was recently presented by Lamm et al. [25]. The authors first introduce two meta-reductions called neighborhood removal and neighborhood folding, from which they derive a new set of weighted reduction rules. On this foundation a branch-and-reduce algorithm is developed using pruning with weighted clique covers similar to the approach by Warren and Hicks [45] for upper bounds and an adapted version of the ARW local search [4] for lower bounds. The experimental evaluation shows that their algorithm can solve a large set of real-world instances and outperform state-of-the-art algorithms.

Finally, there are exact procedures which are either based on other extension of the branch-and-bound paradigm, e.g. [40, 46, 47], or on the reformulation into other \mathcal{NP} -complete problems, for which a variety of solvers already exist. For instance, Xu et al. [49] recently developed an algorithm called SBMS, which calculates an optimal solution for a given MWVC instance by solving a series of SAT instances.

2.2 Heuristic Methods. A widely used heuristic approach is local search, which usually computes an initial solution and then tries to improve it by simple insertion, removal or swap operations. Although in

theory local search generally offers no guarantees for the solution's quality, in practice they find high quality solutions significantly faster than exact procedures.

For unweighted graphs, the iterated local search (ARW) by Andrade et al. [4], is a very successful heuristic. It is based on so-called (1, 2)-swaps which remove one vertex from the solution and add two new vertices to it, thus improving the current solution by one. Their algorithm uses special data structures which find such a (1, 2)-swap in linear time in the number of edges or prove that none exists. Their algorithm is able to find (near-)optimal solutions for small to medium-sized instances in milliseconds, but struggles on massive instances with millions of vertices and edges.

The hybrid iterated local search (HILS) by Nogueira et al. [34] adapts the ARW algorithm for weighted graphs. In addition to weighted (1, 2)-swaps, it also uses (ω , 1)-swaps that add one vertex v into the current solution and exclude its ω neighbors. These two types of neighborhoods are explored separately using variable neighborhood descent (VND). In practice, their algorithm finds all known optimal solutions on wellknown benchmark instances within milliseconds and outperforms other state-of-the-art local searches.

Two other local searches, DynWVC1 and Dyn-WVC2, for the equivalent minimum weight vertex cover problem are presented by Cai et al. [12]. Their algorithms extend the existing FastWVC heuristic [29] by dynamic selection strategies for vertices to be removed from the current solution. In practice, DynWVC1 outperforms previous MWVC heuristics on map labeling instances and large scale networks, and DynWVC2 provides further improvements on large scale networks but performs worse on map labeling instances.

Recently, Li et al. [28] presented a local search algorithm for the minimum weight vertex cover (MWVC) problem, which is complementary to the MWIS problem. Their algorithm applies reduction rules during the construction phase of the initial solution. Furthermore, they adapt the configuration checking approach [11] to the MWVC problem which is used to reduce cycling, i.e. returning to a solution that has been visited recently. Finally, they develop a technique called self-adaptivevertex-removing, which dynamically adjusts the number of removed vertices per iteration. Experiments show that algorithm outperforms state-of-the-art approaches on both graphs of up to millions of nodes and real-world instances.

2.3 Struction. Originally the struction (STability number RedUCTION) was introduced by Ebenegger et al. [16] and was later improved by Alexe et al. [3]. This method is a graph transformation for unweighted

graphs, that can be applied to an arbitrary vertex and reduces the stability number by exactly one. Thus, by successive application of the struction, the independence number of a graph can be determined. Ebenegger et al. also show that there is an equivalence between finding a maximum weight independent set and maximizing a pseudo Boolean function, i.e. a real-valued function with Boolean variables, which allows to derive the struction as a special case. Finally, the authors present a generalization of the struction to weighted graphs.

On this basis, theoretical algorithms with polynomial time complexity for special graph classes have been developed [3, 19, 20]. These algorithms use additional reduction rules and a careful selection of vertices on which the struction is applied.

Hoke and Troyon [23] developed another form of the weighted struction, using the same equivalence found by Ebenegger et al. [16]. In particular, they derive the *revised weighted struction*. However, this type of struction can only be applied to claw-free graphs: graphs without an induced three-leaf star. This transformation also removes a vertex v and its neighborhood, but is able to create fewer new vertices, since these are only created for pairs of non-adjacent neighbors whose combined weight is greater than the weight of v.

As far as we are aware, prior to this work, only few experiments with struction variants exist and are limited to only small instances: Ebenegger et al. and Alexe et al. evaluated the struction only on small graphs with less than a hundred vertices for the unweighted case [3, 16]. Furthermore, for the weighted case, none of the previously proposed struction variants has been evaluated so far [3, 16, 23].

3 Preliminaries

A graph G = (V, E) consists of a vertex set V and an edge set $E \subset V \times V$. It is called undirected if for each edge $(u, v) \in E$ the edge set also contains (v, u). We only consider undirected graphs without self loops, i.e. $(v, v) \notin E$, and therefore we denote edges by sets $\{u, v\}$. In addition, a graph is (vertex-)weighted if a positive scalar weight w(v) is assigned to each vertex $v \in V$. The weight of a vertex set $X \subset V$ is defined as $w(X) = \sum_{v \in X} w(x)$.

as $w(X) = \sum_{v \in X} w(x)$. A graph G' = (V', E') is a subgraph of G = (V, E)if $V' \subset V$ and $E' \subset E \cap (V' \times V')$ holds. Given a vertex set $U \subset V$ the induced subgraph of U is the graph G' = (U, E') with $E' = E \cap (U \times U)$ and is denoted by G[U]. Two vertices u, v are called adjacent if $\{u, v\} \in E$. The neighborhood N(v) of a vertex v is the set of all vertices adjacent to v. $N[v] = N(v) \cup \{v\}$ is called the closed neighborhood and $\overline{N}(v) = V \setminus N[v]$ the non-neighborhood of v. Finally, we denote the degree of a vertex v is $\delta(v) = |N(v)|$.

For a given graph G = (V, E), a vertex set $I \subset V$ is an independent set if all vertices $v \in I$ are pairwise not adjacent. An independent set is called maximal if it is not a subset of another independent set and maximum if no other independent set has greater cardinality. The independence number $\alpha(G) = |I|$, sometimes also called stability number, of a graph G is the cardinality of a maximum independent set I. Likewise, for a weighted graph G an independent set I has maximum weight, if there is no independent set I' with a weight w(I')greater than w(I). The weighted independence number $\alpha_w(G) = w(I)$ of a weighted graph G is defined as the weight of a maximum weight independent set I. For a given weighted graph G, the maximum weight independent set problem (MWIS) seeks a maximum weight independent set.

3.1 Original Weighted Struction. We now present the original weighted struction introduced by Ebenegger et al. [16], on which we base our struction variants. In general, we apply a struction to a *center vertex* v and denote its neighborhood by $N(v) = \{1, 2, ..., p\}$. All variants we use remove v from the graph G, producing a new graph G', and reduce the weighted independence number of the graph G by its weight, i.e. $\alpha_w(G) = \alpha_w(G') + w(v)$.

For ease of presentation, we first introduce a method called *layering*. Layering describes the partitioning of a given set M that contains vertices $v_{x,y}$, that are indexed by two parameters $x \in X, y \in Y$. The sets X, Yeither contain vertices or vertex sets. For $k \in X$ a layer L_k contains all vertices having k as first parameter, i.e. $L_k = \{v_{x,y} \in M : x = k\}$. Conversely, the *layer* of a vertex $v_{x,y}$ is $L(v_{x,y}) = k$.

In order to apply the original struction by Ebenegger et al. [16], the center vertex v must have minimum weight among its closed neighborhood. The struction is then applied by removing v and creating new vertices for each pair i, j of non-adjacent vertices in N(v). To guarantee that we can obtain an MWIS I of G using an MWIS I' of G' with w(I) = w(I') + w(v), we also insert edges between the new and original vertices. An example of this type of struction is given in Figure 1(b).

In the following, we provide a formal definition of the original struction:

REDUCTION 1. (ORIGINAL STRUCTION) Let $v \in V$ be a vertex with minimum weight w(v) among its closed neighborhood. Transform the graph as follows:

• Remove v, lower weight of each neighbor by w(v)

- For each pair of non-adjacent neighbors x < y, create a new vertex v_{x,y} with weight w(v_{x,y}) := w(v)
- Insert edges between v_{q,x}, v_{r,y} if either x and y are adjacent or L_q ≠ L_r
- Each vertex $v_{x,y}$ is also connected to vertex $w \in V \setminus \{v\}$ adjacent to either x or y

For a MWIS I' of G' we obtain a MWIS I of G as follows: If $I' \cap N(v) = \emptyset$ applies, we have $I = I' \cup \{v\}$, otherwise we remove the new vertices, i.e. $I = I' \cap V$. Furthermore we have $\alpha_w(G) = \alpha_w(G') + w(v)$.

4 New Weighted Struction Variants

We now introduce three new struction variants: First, we deal with the fact that using the original weighted struction, an MWIS in the transformed graph might consist of more vertices than in the original graph. We do so by using different weight assignments for the new vertices and inserting additional edges. Second, we present a generalization of the revised weighted struction that can be applied to vertices of general graphs without the need to fulfill specific weight constraints. However, this variant creates new vertices for independent sets in the neighborhood of a vertex v whose weight is greater than w(v). Finally, we alleviate this issue by creating new vertices only for a specific subset of these independent sets in the third variant.

4.1 Modified Weighted Struction. One caveat of the original struction is that the number of vertices that are part of an MWIS in the transformed graph is generally larger than in the original graph. The modified struction tries to alleviate this issue by ensuring that the number of vertices of an MWIS stays the same in both graphs. This is done by using a different weight assignment and inserting additional edges. In particular, the newly created vertex for each pair of non-adjacent neighbors $x, y \in N(v)$ with x < y is now assigned weight $w(v_{x,y}) = w(y)$ (instead of w(v)). Furthermore, in addition to the edges created in the original struction, each neighbor $k \in N(v)$ is connected to each vertex $v_{x,y}$ belonging to a different layer than k. Finally, N(v)is extended to a clique by adding edges between vertices $x, y \in N(v)$. For an MWIS I' of G' we now obtain an MWIS I of G as follows: If $I' \cap N(v) = \emptyset$ applies, we have $I = I' \cup \{v\}$, otherwise we obtain I by replacing each new vertex $v_{x,y} \in I'$ with the original vertex v_y , i.e. $I = (I' \cap V) \cup \{v_y \mid v_{x,y} \in I' \setminus V\}$. As for the original struction, we have $\alpha_w(G) = \alpha_w(G') + w(v)$. An example of the modified struction is given in Figure 1(c). A proof of correctness can be found in Appendix B.

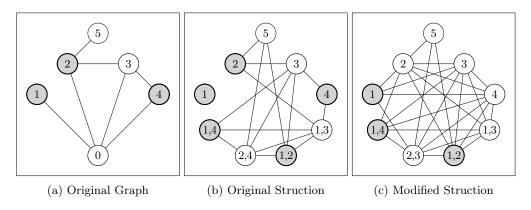


Figure 1: Application of original struction and modified struction. Vertices representing the same independent set in the different graphs are highlighted in gray.

4.2 Extended Weighted Struction. The extended struction removes the weight restriction for the vertex v in the former variants. Unlike the previous two structions, this variant considers independent sets of arbitrary size in the neighborhood N(v). In fact, we create new vertices for each independent set in G[N(v)] if its weight is greater than v. Note that this can result in up to $\mathcal{O}(2^{\delta(v)})$ new vertices. An example application of the extended struction can be found in Figure 2(b).

REDUCTION 2. (EXTENDED WEIGHTED STRUCTION) Let $v \in V$ be an arbitrary vertex and C the set of all independent sets c in G[N(v)] with w(c) > w(v). We derive the transformed graph G' as follows: First, remove v together with its neighborhood and create a new vertex v_c with weight $w(v_c) = w(c) - w(v)$ for each independent set $c \in C$. Each vertex v_c is then connected to each non-neighbor $w \in \overline{N}(v)$ adjacent to at least one vertex in c. Finally, the vertices v_c are connected with each other, forming a clique. For an MWIS I' of G' we obtain an MWIS I of G as follows: If $I' \setminus V = \{v_c\}$ replace v_c with the vertices of the corresponding independent set c, *i.e.* $I = (I' \cap V) \cup c$, otherwise $I = I' \cup \{v\}$. Furthermore we have $\alpha_w(G) = \alpha_w(G') + w(v)$.

A proof of correctness is in Appendix B.

4.3 Extended Reduced Weighted Struction. The extended reduced struction is a variant of the extended struction, which can potentially reduce the number of newly created vertices. For this purpose, only independent sets with weight "just" greater than w(v) are considered. In particular, this type of struction considers independent sets that have weight greater than w(v), where each subset of this independent set has weight less than w(v). For this purpose, let C be the set of all independent sets in G[N(v)] and $C' \subseteq C$

be the subset of independent sets for which there is no independent set in C that has a weight greater than w(v) and is a proper superset of C'. We then use the same construction as for the extended struction, but only create new vertices for the set C'. The resulting set of vertices is denoted by V_C . However, since this construction might not be valid anymore, we also add additional vertices that are connected to each other by using layering. To be more specific, for each pair of an independent set $c \in C'$ and a vertex $y \in N(v)$ we create a vertex $v_{c,y}$ with weight $w(v_{c,y}) = w(y)$, if c can be extended by y, i.e. y is not adjacent to any vertex $v' \in c$. We denote this set of vertices $v_{c,u}$ by V_E . We then insert edges between two vertices $v_{c,y}, v_{c',y'}$ if they either belong to different layers or y and y' have been adjacent. Moreover, each vertex $v_{c,y}$ is connected to each non-neighbor $w \in \overline{N}(v)$, if w has been connected to either y or a vertex $x \in c$. Finally, we connect each vertex v_c to each vertex $v_{c',y}$ belonging to a different layer than c. For an MWIS I' of G' we obtain an MWIS I of G as follows: If $I' \cap V_C = \emptyset$ applies, we set $I = I' \cup \{v\}$. Otherwise, there is a single vertex $v_c \in I' \cap V_C$ that we replace with the vertices of its independent set c. Moreover, we replace each vertex $v_{c,y} \in I' \cap V_E$ with the vertex v_y . Altogether we have $I = (I' \cap V) \cup c \cup \{v_y \mid v_{c,y} \in I' \cap V_E\}$. Furthermore we have $\alpha_w(G) = \alpha_w(G') + w(v)$. An example application of the extended struction can be found in Figure 2(c).

5 Practically Efficient Structions

We now propose our two novel preprocessing algorithms for the MWIS problems based on the struction variants presented in the previous section. Furthermore, we present how we integrate the different structions into the framework of Lamm et al. [25], both as a preprocessing step and as a reduce step in branch-and-reduce, to

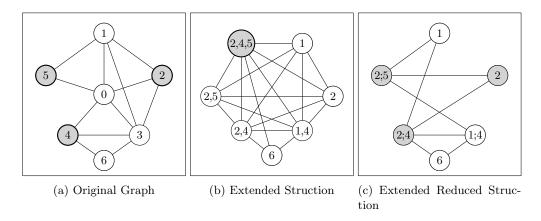


Figure 2: Application of extended struction and extended reduced struction. Vertices representing the same independent set in the different graphs are highlighted in gray. We assume some weight constraints in the original graph for the construction in b) and c): w(1) > w(0), w(2) > w(0) and $w(3) + w(4) + w(5) \le w(0)$.

Algorithm 1 Branch-and-Reduce Algorithm for MWIS **input** graph G = (V, E), current solution weight c (initially zero), best solution weight \mathcal{W} (initially zero) procedure Solve(G, c, W) $(G, c) \leftarrow \text{Reduce}(G, c)$ if $\mathcal{W} = 0$ then $\mathcal{W} \leftarrow c + \mathrm{ILS}(G)$ if c + UpperBound(G) < W then return Wif G is empty then return $\max\{\mathcal{W}, c\}$ if G is not connected then for all $G_i \in \text{Components}(G)$ do $c \leftarrow c + \text{Solve}(G_i, 0, 0)$ **return** $\max(\mathcal{W}, c)$ $(G_1, c_1), (G_2, c_2) \leftarrow \operatorname{Branch}(G, c)$ {Run 1st case, update currently best solution} $\mathcal{W} \leftarrow \text{Solve}(G_1, c_1, \mathcal{W})$ {Use updated \mathcal{W} to shrink the search space} $\mathcal{W} \leftarrow \text{Solve}(G_2, c_2, \mathcal{W})$ return \mathcal{W}

more quickly compute optimal solutions. This takes an initial step towards a more general *branch-andtransform* framework.

Since the different forms of the weighted struction do not necessarily reduce the number of vertices, we divide them (and existing reduction rules) into three different classes that are used throughout this paper: For *decreasing transformations* (reductions) the transformed graph G' has less vertices than the original graph G. Note that all reduction rules used in the original framework of Lamm et al. [25] belong in this class. Furthermore, we derive special cases of the structions, which also belong to this type. Transformations where the number of vertices in the original graph stays the same – but reduce the size and weight of MWIS - in the transformed graph are called *plateau trans*formations. While plateau transformations cannot reduce the size of the graph, they can potentially produce new subgraphs which can then be reduced by other (decreasing) transformations. Finally, *increasing trans*formations are transformations whose resulting graph has more vertices than the original graph. Similar to plateau transformations, the idea is to reduce the resulting graph by further reduction rules and transformations. However, since increasing structions can lead to a larger transformed graph, it is difficult to integrate them into algorithms that only apply non-increasing transformations.

5.1 Non-Increasing Reduction Algorithm. In this section we show how to obtain decreasing and plateau transformations from the four different forms of structions presented in Section 3.1. Based on these, an incremental preprocessing algorithm is proposed.

In general, when applying any form of struction, the number of vertices of the transformed graph G'depends on the number of removed and newly created vertices. However, it is difficult to estimate the number of resulting vertices in advance, since it varies depending on the number of possible independent sets present in the neighborhood of the center vertex. Thus, when applying a struction variant, we generally keep track of the number of vertices that will be created. If this number exceeds a given maximum value n_{max} , we discard the corresponding struction to ensure that not too many vertices are created.

We begin by taking a closer look at the structurally similar original weighted struction and modified weighted struction. These variants reduce the number of vertices by at most one, since they only remove the center vertex v. Therefore, decreasing or plateau structions can be obtained by setting $n_{max} = 0$ or $n_{max} = 1$. However, note that this type of decreasing struction is already covered by the isolated weight transfer proposed by Lamm et al. [25].

Looking at the two remaining struction variants, we see that they not only remove the center vertex v but also its neighborhood N(v). Thus, the size of the graph can be reduced by up to $\delta(v) + 1$. Decreasing or plateau structions can be obtained by using the corresponding struction variant with $n_{max} = \delta(v)$ or $n_{max} = \delta(v)+1$.

The resulting rules can then easily be integrated into the kernelization algorithm used by Lamm et al. [25]. However, since all struction variants are very general reduction rules, they tend to be expensive in terms of running time. We therefore apply them after the faster localized reduction rules, but before the even more expensive critical set reduction. To be specific, we use the following reduction rule order: R= NEIGHBORHOOD RE-MOVAL, DEGREE TWO FOLD, CLIQUE REDUCTION, DOMINATION, TWIN, CLIQUE NEIGHBORHOOD RE-MOVAL, GENERALIZED FOLD, DECREASING STRUC-TION, PLATEAU STRUCTION, CRITICAL WEIGHTED IN-DEPENDENT SET].

5.2 Cyclic Blow-Up Algorithm. Next, we extend the previous algorithm to also make use of increasing structions. The main idea is to alternate between computing an irreducible graph using the previous (non-increasing) algorithm and then applying increasing structions while ensuring that the graph size does not increase too much. The reasoning for this is that even though the graph size might increase, this can generate new and potentially reducible subgraphs, thus leading to an overall decrease in the graph size.

In the following, we say that a graph K is better than a graph K' if it has fewer vertices. However, our algorithm can easily be adapted to match other quality criteria. Pseudocode for our algorithm is given in Algorithm 2.

Our algorithms maintains two graphs K and K^* . K^* is the best graph found so far, i.e. the graph with the least number of vertices. K is the current graph, which we try to reduce to get a better graph K^* . Both graphs, K and K^* are initialized with the graph obtained by applying the non-increasing reduction algorithm of the previous section. The algorithm then alternates between two phases, a blow-up phase (Section 5.2.1) and a reduction phase. During the blow-up phase a set of increasing structions is applied to K, resulting in a new graph K'. K' is then reduced using the nonincreasing algorithm, resulting in a graph K''. Next, Algorithm 2 Cyclic Blow-Up Algorithm

input graph G = (V, E), unsuccessful iteration threshold $X \in [1, \infty)$ **procedure** CyclicBlowUp(G, X) $K \leftarrow \text{Reduce}(G)$ $K^* \leftarrow K$ count $\leftarrow 0$ **while** $|V(K)| < \alpha \cdot |V(K^*)|$ **and** count < X **do** $K' \leftarrow \text{BlowUp}(K)$ **if** K' = K **then return** K^* $K'' \leftarrow \text{Reduce}(K')$ $K \leftarrow \text{Accept}(K'', K)$ **if** $K < K^*$ **then** $K^* \leftarrow K$ **return** K^*

we have to decide whether or not to use K'' or K for the next iteration. Note, that it can be advantageous to accept a graph K'' even if it has more vertices than Kto avoid local minima. Nonetheless, we decided to only keep K'' if it is less vertices than K as this strategy provided better results during preliminary experiments. Finally, since we might not completely reduce the graph, we use a termination criterion, which will be discussed in Section 5.3.

5.2.1 Blow-Up Phase. The starting point of the blow-up phase is an irreducible graph, where no more reductions (including decreasing structions) can be applied. Next, we select a vertex v from a candidate set C. This candidate set consists of all vertices in the current graph which have not been explicitly excluded for selection during the algorithm. Vertex selection is a crucial part of our algorithm. Depending on the selected vertex the struction might create a large number of new vertices and the size of the transformed graph can increase drastically. Thus, we discuss possible selection strategies in the next section.

Next, we apply a struction to the selected vertex v. As for our previous algorithm, we keep track of the number of newly created and deleted vertices during this step. In particular, if the struction would result in more than n_{max} vertices, it is aborted. In this case, the vertex v is excluded from the candidate set. The vertex v will become viable again as soon as the corresponding struction would create another transformed graph, i.e. its neighborhood N(v) changed.

After having applied a struction, we then proceed with the subsequent reduction phase. It might also be possible to apply more than one struction during a blowup phase. However, one has to be careful to not let the size of the graph grow too large.

Vertex Selection Strategies. The goal of the vertex selection procedure is to find an increasing struction that results in a new graph, which can then be reduced to an overall smaller graph. In general, it is very difficult to estimate in advance to what extent the transformed graph can be reduced without actually performing the reduction phase. Most of the following strategies therefore aim at increasing the size of the graph by only a few vertices. The number of newly created vertices is determined by the number of independent sets in the neighborhood of v having a total greater weight than v. In general, determining this number is \mathcal{NP} complete [38] and thus often infeasible to compute in practice. In contrast, a much simpler selection strategy would be to choose vertices uniformly at random. However, this can lead to structions that significantly increase the graph size.

Thus, in order to limit the size increase of a struction, we decided to use an approximation of the exact number of independent sets in the neighborhood of v. In particular, we only consider independent sets up to a size of two. This results in a lower bound Lfor the number of independent sets [37] which can be computed in $\mathcal{O}(\Delta^2)$ time. Since the lower bound L can be far smaller than the actual number of newly created vertices, we use an additional *tightness-check*: This check is passed if less than $L' = [\beta \cdot L]$ new vertices with $\beta \in (1,\infty)$ are created by the corresponding struction. Our strategy then works as follows: We select a vertex v with a minimal increase and perform the tightness-check. If it fails, we know that at least L'new vertices are created by the corresponding struction. Therefore L' forms a tighter bound for the number of new vertices, and we reinsert v to C using the bound L'. We then repeat this process until we find a vertex that passes the tightness-check.

5.3 Termination criteria. In general, the size of K can decrease very slowly or even exhibit oscillatory behavior. This can cause the algorithm to take a long time to improve K^* or even not improve it at all. For this purpose, one needs an appropriate termination criterion. First, we want to avoid that the size of the current graph K distances too much from that of the best graph K^* . Therefore we abort the algorithm as soon as the size of the current graph exceeds the size of the best graph by a factor $\alpha \in [1,\infty)$, that is if $|V(K)| \geq \alpha \cdot V(K^*)$. Additionally, we also count the number of unsuccessful iterations, i.e. iterations in which the new graph has been rejected. Our second criterion aborts the algorithm if this value exceeds some constant $X \in [1,\infty)$.

6 Experimental Evaluation

We now evaluate the impact and performance our preprocessing methods: First, we compare the performance of our algorithms with the two configurations used in the branch-and-reduce framework of Lamm et al. [25]. For this purpose, we examine the sizes of the reduced graphs, the number of instances solved, as well as the time required to do so. Second, we perform a broader comparison with other state-of-the-art algorithms, including heuristic approaches.

6.1 Methodology and Setup. We ran all the experiments on a machine with four Octa-Core Intel Xeon E5-4640 processors running at 2.4 GHz, 512 GB of main memory, 420 MB L3-Cache and 48256 KB L2-Cache. The machine runs Ubuntu 18.04.4 and Linux kernel version 4.15.0-96. All algorithms were implemented in C++11 and compiled with g++ version 7.5.0 with optimization flag -O3. All algorithms were executed sequentially with a time limit of 1 000 seconds. The experiments for heuristic methods were performed with five different random seeds. Furthermore, we present cactus plots types of plots, which show the number of instances solved over time.

6.1.1Algorithm Configuration. For our evaluation, we use both the non-increasing algorithm, as well as the cyclic blow-up algorithm. In particular, we use two different configurations of the cyclic blow-up algorithm: The first configuration, called C_{strong} , aims to achieve small reduced graphs. For this purpose, we set the number of unsuccessful blow-up phases to X = 64, the number of vertices that a struction is allowed to create to $n_{max} = 2048$ and the maximum struction degree (the degree up to which we can apply structions) $d_{max} = 512$. In our preliminary experiments, this configuration was always able to compute the smallest reduced graphs. The second configuration, called C_{fast} , aims to achieve a good trade-off between the reduced graph size and the time required to compute an optimal solution. Thus we set X = 25, $n_{max} = 512$ and $d_{max} = 64$. Finally, all our algorithms use $\beta = 2$ for the tightness-check during vertex selection, as well as the the extended weighted struction, as this struction variant achieved the best performance during preliminary experiments.

To measure the impact of our preprocessing methods on existing solvers, we add each configuration to the branch-and-reduce framework by Lamm et al. [25]. This results in three solvers, which we call CYCLIC-FAST, CYCLIC-STRONG and NONINCREASING in the following. Note that each solver uses the corresponding configuration only for its initial preprocessing, whereas subsequent graph reductions only use decreasing transformations. Finally, we have replaced the ILS local search used in the original framework to compute lower bounds with the hybrid iterated local search (HILS) of Nogueira et al. [34]. This resulted in slightly better runtimes during preliminary experiments, but had no impact on the number of instances that were solved.

6.1.2 Instances. We test all algorithms on a large corpus of sparse graphs, which mainly consists of instances found in previous works on the maximum (weight) independent set problem [4, 12, 25]. In particular, this corpus consists of real-world conflict graphs that were derived from OpenStreetMap (OSM) [1, 8, 12], as well as a collection of large social networks from the Stanford Large Network Dataset Repository (SNAP) [26]. One caveat of this corpus is that most its instances are unweighted. Following the example of previous work [12, 25, 29], we alleviate this issue by assigning each vertex a random weight that is uniformly distributed in the interval [1, 200]. Furthermore, we extend this set of benchmark instances by also considering instances stemming from dual graphs of well-known triangle meshes (mesh) [41], 3d meshes derived from simulations using the finite element method (FE), as well as instances for the maximum weight clique problem [44]. However, the complements of the maximum weight clique instances are only somewhat sparse-and most are irreducible by our techniques. This behavior has already been observed by Akiba and Iwata [2] on similar instances. Therefore, we will omit these instances from our experiments. An overview of all instances considered is given in Appendix A.

6.2 Comparison with Branch-and-Reduce. We begin by comparing our three solvers presented in Section 6.1.1 with the two configurations, called BASIC-SPARSE and BASIC-DENSE of the branch-and-reduce framework outlined by Lamm et al. [25]. Our comparison is divided into two parts: First, we consider the sizes of the irreducible graphs after the initial reduction phase. Second, we compare the number of solved instances and the time required to solve them. A complete overview of the reduced graph sizes and running times for each algorithm is given in Appendix C.

Table 1 shows the sizes of the irreducible graphs after the initial reduction phase. Note that we omit BASIC-DENSE as it always calculates equally sized or larger graphs than BASIC-SPARSE.

First, we note that with the exception of fe_ocean, CYCLIC-STRONG always produces the smallest reduced graphs. For this particular instance, the usage of the struction limits the efficiency of the critical set reduction, resulting in a larger reduced graphs. Furthermore, the greatest improvement can be found on the mesh instances, which are all completely reduced using CYCLIC-STRONG. In comparison, BASIC-SPARSE is not able to obtain an empty graph on a single of these instances and ends up with reduced graphs consisting of up to thousands of vertices. Overall, CYCLIC-STRONG is able to achieve an empty reduced graph on 60 of the 87 instances tested – an additional 48 instances compared to the 22 empty reduced graphs computed by BASIC-SPARSE.

If we compare the reduced graphs of CYCLIC-STRONG and CYCLIC-FAST we see that they always have the same size on the mesh instances. However, the size of the reduced instances computed by CYCLIC-FAST on the other instance families is up to a few thousand vertices larger. On the OSM instances for example, CYCLIC-FAST calculates a reduced graph that has the same size as the one computed by CYCLIC-STRONG on only 16 out of 34 instances with the largest difference being 2 216 vertices.

Next, we examine the number of solved instances and the time required to solve them. For this purpose, Figure 3 shows cactus plots for the number of solved instances over time. First, we can see that CYCLIC-STRONG was able to solve the most instances overall (68 out of 87 instances). To be more specific, CYCLIC-STRONG was able to solve an additional 11 instances compared to BASIC-SPARSE and BASIC-DENSE. Of these newly solved instances six are from the OSM family, three from the SNAP family and one additional instance from the FE family.

Comparing the time that our algorithms require to solve the instances with BASIC-SPARSE and BASIC-DENSE, we can see improvements on almost all instances. Our CYCLIC-FAST algorithm is able to find solutions up to an order of magnitude faster than BASIC-SPARSE and BASIC-DENSE on five mesh instances, 13 OSM instances and three SNAP instances. On the two OSM instances pennsylvania-AM3 and utah-AM3 as well as the SNAP instance roadNet-CA, we are up to two orders of magnitude faster. We attribute this increase in performance to the much smaller reduced graph size, as often a smaller graph size tends to result in finding a solution faster. Furthermore, the generalized fold reduction that is used in BASIC-SPARSE and BASIC-DENSE tends to increase the running time. Thus, we omitted this reduction rule from our algorithm.

6.3 Comparison with Heuristic Approaches. In the following we provide a comparison of our algorithms with heuristic state-of-the-art approaches. For this purpose, we also include the two local searches DYN-

Graph	n	t_r	n	t_r	n	t_r	n	t_r	n	t_r
OSM instances	BASIC-	Dense	BASIC-	Sparse	NonInch	REASING	Cyclic	-Fast	Cyclic-S	Strong
alabama-AM2	173	0.06	173	0.07	0	0.01	0	0.01	0	0.01
district-of-columbia-AM2	6 360	11.86	6 360	14.39	5606	0.85	1855	2.51	1 484	84.91
florida-AM3	1069	31.52	1 0 6 9	35.20	814	0.13	661	0.44	267	42.26
georgia-AM3	861	8.99	861	10.14	796	0.08	587	0.69	425	12.84
greenland-AM3	3 9 4 2	3.81	3 942	24.77	3953	3.94	3339	10.27	3 339	54.44
new-hampshire-AM3	247	4.99	247	5.69	164	0.02	0	0.07	0	0.09
rhode-island-AM2	1 103	0.55	1 103	0.68	845	0.17	0	0.53	0	4.57
utah-AM3	568	8.21	568	8.97	396	0.03	0	0.09	0	0.40
Empty graphs	0%	5 (0/34)	0%	$_{0}^{\prime}~(0/34)$	11.8%	(4/34)	41.2% (14/34)	50%	(17/34)
SNAP instances	BASIC-	Dense	BASIC-	Sparse	NonInch	REASING	Cyclic	-Fast	Cyclic-S	Strong
as-skitter	26584	25.82	8 585	36.69	3 4 2 6	4.75	2782	5.50	2 3 4 3	6.80
ca-AstroPh	0	0.02	0	0.02	0	0.02	0	0.03	0	0.03
email-EuAll	0	0.08	0	0.09	0	0.06	0	0.09	0	0.07
p2p-Gnutella06	0	0.01	0	0.01	0	0.01	0	0.01	0	0.01
roadNet-PA	133814	2.43	35442	7.73	300	1.05	0	1.19	0	1.14
soc-LiveJournal1	60 0 4 1	236.88	29 508	213.74	4 319	22.27	3530	24.13	1 314	37.77
web-Google	2810	1.57	1 254	2.42	361	1.75	46	1.88	46	7.97
wiki-Vote	477	0.03	0	0.02	0	0.02	0	0.02	0	0.02
Empty graphs	58.1%	(18/31)	67.7%	(21/31)	67.7%	(21/34)	80.6% (25/31)	80.6%	(25/31)
mesh instances	BASIC-	Dense	BASIC-	Sparse	NonInch	REASING	Cyclic	-Fast	Cyclic-S	Strong
buddha	380 315	5.56	107265	26.19	86	1.83	0	1.87	0	1.91
dragon	51885	0.89	12893	1.34	0	0.18	0	0.19	0	0.21
ecat	239787	4.07	26270	10.09	274	2.12	0	2.12	0	2.14
Empty graphs	0%	$5 \ (0/15)$	0%	$6 \ (0/15)$	66.7%	(10/15)	100% (15/15)	100%	(15/15)
FE instances	BASIC-	Dense	BASIC-	Sparse	NonInch	REASING	Cyclic-Fast		Cyclic-S	STRONG
fe_ocean	141283	1.05	0	5.94	138 338	8.90	138134	9.61	138049	10.78
fe_sphere	15269	0.21	15269	1.47	2 961	0.34	147	0.62	0	0.75
Empty graphs	0	% (0/7)	14.3	% (1/7)	00	% (0/7)	28.6%	5(2/7)	42.9%	% (3/7)

Table 1: Smallest irreducible graph found by each algorithm and time (in seconds) required to compute it. Rows are highlighted in gray if one of our algorithms is able to obtain an empty graph.

Graph	t_{max}	w_{max}	t_{max}	w_{max}	t_{max}	w_{max}	t_{max}	w_{max}	
OSM instances	Dy	nWVC2	I	HILS	Cy	clic-Fast	Cyc	clic-Strong	
alabama-AM2	0.24	174269	0.03	174309	0.01	174309	0.01	174309	
district-of-columbia-AM2	915.18	208977	400.69	209132	4.21	209132	84.21	209131	
florida-AM3	862.04	237120	3.98	237333	1.57	237333	40.97	237333	
georgia-AM3	1.31	222 652	0.04	222652	0.98	222652	12.97	$\mathbf{222652}$	
greenland-AM3	640.46	14010	1.18	14011	10.95	14011	58.24	14008	
new-hampshire-AM3	1.63	116060	0.03	116060	0.05	116060	0.08	116060	
rhode-island-AM2	13.90	184576	0.24	184596	0.41	184596	4.37	184596	
utah-AM3	136.90	98847	0.07	98847	0.09	98847	0.27	98847	
Solved instances					63	1.8%~(21/34)		64.7%~(22/34)	
Optimal weight	68	3.2%~(15/22)	100	0.0%~(22/22)					
SNAP instances	Dy	nWVC2	I	HILS	Cy	clic-Fast	Cyc	lic-Strong	
as-skitter	383.97	123273938	999.32	122658804	346.69	124137148	354.71	124137365	
ca-AstroPh	125.05	797480	13.47	797510	0.02	797510	0.02	797510	
email-EuAll	132.62	25286322	338.14	25286322	0.07	25286322	0.07	25286322	
p2p-Gnutella06	186.97	548611	1.29	548612	0.01	548612	0.01	548612	
roadNet-PA	469.18	60990177	999.94	60037011	0.96	61731589	1.04	61731589	
soc-LiveJournal1	999.99	279231875	1 000.00	255079926	51.33	284036222	44.19	284036239	
web-Google	324.65	56206250	995.92	56008278	1.72	56326504	6.44	56326504	
wiki-Vote	0.32	500079	10.34	500079	0.02	500079	0.02	500079	
Solved instances					90	0.3%~(28/31)		90.3%~(28/31)	
Optimal weight	2	28.6%~(8/28)	57	7.1% (16/28)					
mesh instances	Dy	nWVC2	H	HILS	Cy	clic-Fast	Cyc	clic-Strong	
buddha	797.35	56757052	999.94	55490134	1.75	57555880	1.77	57555880	
dragon	981.51	7944042	996.01	7940422	0.21	7956530	0.22	7956530	
ecat	542.87	36129804	999.91	35512644	2.19	36650298	2.29	36650298	
Solved instances					100	0.0% (15/15)	1	00.0% (15/15)	
Optimal weight		0.0%~(0/15)		$0.0\% \ (0/15)$					
FE instances	Dy	nWVC1	H	HILS	Cy	clic-Fast	Cyc	clic-Strong	
fe_ocean	983.53	7222521	999.57	7069279	18.85	6591832	19.04	6591537	
fe_sphere	875.87	616978	843.67	616528	0.63	617816	0.67	617816	
Solved instances		a and (a /-)		a and (a (-)		42.9% (3/7)		42.9% (3/7)	
Optimal weight		$0.0\% \ (0/3)$		$0.0\% \ (0/3)$					

Table 2: Best solution found by each algorithm and time (in seconds) required to compute it. The global best solution is highlighted in bold. Rows are highlighted in gray if one of our exact solvers is able to solve the corresponding instances.

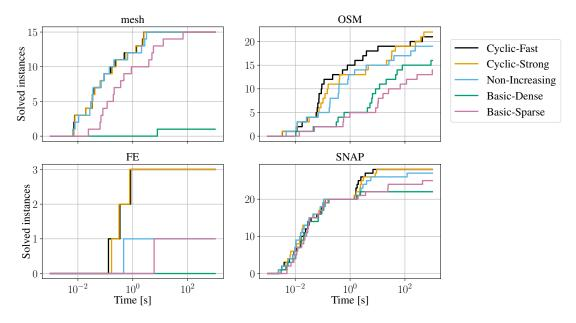


Figure 3: Cactus plots for the different instance families and evaluated solvers.

WVC and HILS in addition to the two branch-andreduce algorithms BASIC-SPARSE and BASIC-DENSE. For DYNWVC we use both configurations DYNWVC1 and DYNWVC2 described by Cai et al. [12]. For all algorithms we compare both the best achievable weighted independent set, as well as their convergence behavior regarding solution quality. An overview of the maximum weight and the minimum time required to obtain it is given in Table 2. Furthermore, for each exact algorithm the number of solved instances is shown, whereas for heuristic methods the number of instances on which they are also able to find an optimal solution is given. However, note that the heuristic methods tested are not able to verify the optimality of the solution they computed. For the individual instance families, we list either DYNWVC1 or DYNWVC2 depending on which of the two configurations provides better performance. Finally, we omit BASIC-SPARSE, BASIC-DENSE and NONINCREASING, as these are outperformed by either CYCLIC-FAST and CYCLIC-STRONG as presented in the previous section. A complete overview of the solution sizes and running times for each algorithm is given in Appendix D.

Considering the OSM family, we see that our algorithms are able to compute an optimal solution on 22 of the 34 instances tested. However, HILS was also able to calculate a solution of optimal size on all these instances. Considering the OSM family, we can see that HILS calculates optimal solutions on all 22 of the 34 instances that can be solved by our algorithm CYCLIC-STRONG. In contrast, DYNWVC is only able to do so on 15 of the 22 instances. Furthermore, on ten of the remaining 12 instances which our algorithms are not able to solve, HILS is able to calculate the best solution. Finally, when comparing the time required to compute the best solution, we find that HILS generally performs better than the other algorithms.

Looking at the SNAP instances, we have already seen that CYCLIC-FAST and CYCLIC-STRONG can solve 28 of the 31 instances optimally. In contrast, HILS can only calculate optimal solutions on 16 of these 28 instances. Furthermore, DYNWVC is able to obtain optimal solutions on eight of the solved instances. For the three unsolved instances, CYCLIC-STRONG computes the best solution on as-skitter and soc-LiveJournal1, while DYNWVC1 obtains it on soc-pokec-relationships. In terms of running time, we can see that both DYNWVC and HILS are often orders of magnitude slower than our algorithms in achieving their optimal solution.

On the mesh instances, we can observe a similar pattern as for the SNAP instances. Our algorithms CYCLIC-FAST and CYCLIC-STRONG are able to solve all instances optimally and always need less than three seconds to obtain them. On the other hand, none of the evaluated local searches is able to compute an optimal solution on a single instance and are slower than our algorithms by orders of magnitude.

Finally, on the FE family, neither DYNWVC nor HILS are able to obtain a solution of equal weight on any of the three instances solved by our algorithms. However, considering the unsolved instances, our algorithms are only able to compute the best solution on fe_body. On all remaining instances, one of the two DYNWVC configurations calculates the best solution.

7 Conclusion and Future Work

In this work, we engineered two new algorithms for finding maximum weight independent sets. Our algorithms use novel transformations that make heavy use of the struction method. In general, the struction method can be classified as a transformation that reduces the independence number of a graph. One caveat of the struction method is that it does not guarantee the size of the graph reduces in tandem with its independence number, from which we derive so-called increasing transformations. We introduced three different types of structions that aim to reduce the number of newly constructed vertices. We then derived special cases of these struction variants that can be efficiently applied in practice. Our experimental evaluation indicates that our techniques outperform existing algorithms on a wide variety of instances. In particular, with the exception of a single instance, our transformations produce the smallest-known reduced graphs and, when performed before branch-and-reduce, solve more instances than existing exact algorithms—at times even solving instances faster than heuristic approaches. Of particular interest for future work is engineering increasing transformations that are efficient enough to be used throughout recursion—a more general branch-and-transform technique. Further work includes evaluating the conic reduction [31] or clique reduction [30], which are similar to struction.

References

- [1] OpenStreetMap. URL https://www. openstreetmap.org.
- [2] T. Akiba and Y. Iwata. Branch-and-reduce exponential/FPT algorithms in practice: A case study of vertex cover. *Theoretical Computer Science*, 609, Part 1:211–225, 2016. doi:10.1016/j.tcs.2015.09.023.
- [3] G. Alexe, P. L. Hammer, V. V. Lozin, and D. de Werra. Struction revisited. *Discrete applied mathematics*, 132(1-3):27–46, 2003. doi:10.1016/S0166-218X(03)00388-3.
- [4] D. V. Andrade, M. G. Resende, and R. F. Werneck. Fast local search for the maximum independent set problem. *Journal of Heuristics*, 18(4):525–547, 2012. doi:10.1007/s10732-012-9196-4.
- [5] F. Ay, M. Kellis, and T. Kahveci. Submap: aligning metabolic pathways with subnetwork mappings.

Journal of computational biology, 18(3):219–235, 2011. doi:10.1089/cmb.2010.0280.

- [6] L. Babel. A fast algorithm for the maximum weight clique problem. Computing, 52(1):31–38, 1994. doi:10.1007/BF02243394.
- [7] E. Balas and C. S. Yu. Finding a maximum clique in an arbitrary graph. SIAM Journal on Computing, 15(4):1054–1068, 1986. doi:10.1137/0215075.
- [8] L. Barth, B. Niedermann, M. Nöllenburg, and D. Strash. Temporal map labeling: A new unified framework with experiments. In *Proceedings* of the 24th ACM SIGSPATIAL International Conference on Advances in Geographic Information Systems, GIS '16, pages 23:1–23:10. ACM, 2016. doi:10.1145/2996913.2996957.
- [9] A. E. Brouwer, J. B. Shearer, N. J. A. Sloane, and W. D. Smith. A new table of constant weight codes. *IEEE Transactions on Information Theory*, 36(6): 1334–1380, 1990. doi:10.1109/18.59932.
- [10] S. Butenko and S. Trukhanov. Using critical sets to solve the maximum independent set problem. *Operations Research Letters*, 35(4):519–524, 2007. doi:10.1016/j.orl.2006.07.004.
- [11] S. Cai, K. Su, and A. Sattar. Local search with edge weighting and configuration checking heuristics for minimum vertex cover. Artificial Intelligence, 175(9-10):1672–1696, 2011. doi:10.1016/j.artint.2011.03.003.
- [12] S. Cai, W. Hou, J. Lin, and Y. Li. Improving local search for minimum weight vertex cover by dynamic strategies. In *Proceedings of the Twenty-Seventh International Joint Conference on Artificial Intelligence (IJCAI 2018)*, pages 1412–1418, 2018. doi:10.24963/ijcai.2018/196.
- [13] L. Chang, W. Li, and W. Zhang. Computing a near-maximum independent set in linear time by reducing-peeling. Proceedings of the 2017 ACM International Conference on Management of Data (SIGMOD '17), pages 1181–1196, 2017. doi:10.1145/3035918.3035939.
- [14] J. Chou, J. Kim, and D. Rotem. Energyaware scheduling in disk storage systems. In 2011 31st International Conference on Distributed Computing Systems, pages 423–433. IEEE, 2011. doi:10.1109/ICDCS.2011.40.
- [15] J. Dahlum, S. Lamm, P. Sanders, C. Schulz, D. Strash, and R. F. Werneck. Accelerating local search for the maximum independent set problem. In A. V. Goldberg and A. S. Kulikov, editors, *Experimental Algorithms (SEA 2016)*, volume 9685 of *LNCS*, pages 118–133. Springer, 2016. doi:10.1007/978-3-319-38851-9 9.

- [16] C. Ebenegger, P. Hammer, and D. De Werra. Pseudo-boolean functions and stability of graphs. In North-Holland mathematics studies, volume 95, pages 83–97. Elsevier, 1984. doi:10.1016/S0304-0208(08)72955-4.
- [17] M. R. Garey, D. S. Johnson, and L. Stockmeyer. Some Simplified NP-Complete Problems. In Proceedings of the 6th ACM Symposium on Theory of Computing, STOC '74, pages 47–63. ACM, 1974. doi:10.1145/800119.803884.
- [18] A. Gemsa, M. Nöllenburg, and I. Rutter. Evaluation of labeling strategies for rotating maps. In *Experimental Algorithms (SEA'14)*, volume 8504 of *LNCS*, pages 235–246. Springer, 2014. doi:10.1007/978-3-319-07959-2 20.
- [19] P. L. Hammer, N. V. Mahadev, and D. de Werra. Stability in can-free graphs. *Journal of Com*binatorial Theory, Series B, 38(1):23–30, 1985. doi:10.1016/0095-8956(85)90089-9.
- [20] P. L. Hammer, N. V. R. Mahadev, and D. de Werra. The struction of a graph: Application to cnfree graphs. *Combinatorica*, 5(2):141–147, 1985. doi:10.1007/BF02579377.
- [21] D. Hespe, C. Schulz, and D. Strash. Scalable kernelization for maximum independent sets. In 2018 Proceedings of the Twentieth Workshop on Algorithm Engineering and Experiments (ALENEX), pages 223–237. SIAM, 2018. doi:10.1137/1.9781611975055.19.
- [22] D. Hespe, S. Lamm, C. Schulz, and D. Strash. WeGotYouCovered: The winning solver from the PACE 2019 challenge, vertex cover track. In 2020 Proceedings of the SIAM Workshop on Combinatorial Scientific Computing, pages 1–11. SIAM, 2020. doi:10.1137/1.9781611976229.1.
- [23] K. W. Hoke and M. Troyon. The struction algorithm for the maximum stable set problem revisited. *Discrete Mathematics*, 131(1-3):105–113, 1994. doi:10.1016/0012-365X(94)90377-8.
- [24] S. Lamm, P. Sanders, C. Schulz, D. Strash, and R. F. Werneck. Finding near-optimal independent sets at scale. *Journal of Heuristics*, 23(4):207–229, 2017. doi:10.1007/s10732-017-9337-x.
- [25] S. Lamm, C. Schulz, D. Strash, R. Williger, and H. Zhang. Exactly solving the maximum weight independent set problem on large real-world graphs. In 2019 Proceedings of the Twenty-First Workshop on Algorithm Engineering and Experiments (ALENEX), pages 144–158. SIAM, 2019. doi:10.1137/1.9781611975499.12.
- [26] J. Leskovec and A. Krevl. SNAP Datasets: Stanford large network dataset collection. URL http: //snap.stanford.edu/data, June 2014.

- [27] C.-M. Li, H. Jiang, and F. Manyà. On minimization of the number of branches in branch-andbound algorithms for the maximum clique problem. *Computers & Operations Research*, 84:1–15, 2017. doi:10.1016/j.cor.2017.02.017.
- [28] R. Li, S. Hu, S. Cai, J. Gao, Y. Wang, and M. Yin. Numwvc: A novel local search for minimum weighted vertex cover problem. *Journal of* the Operational Research Society, pages 1–12, 2019. doi:10.1080/01605682.2019.1621218.
- [29] Y. Li, S. Cai, and W. Hou. An efficient local search algorithm for minimum weighted vertex cover on massive graphs. In Asia-Pacific Conference on Simulated Evolution and Learning (SEAL 2017), volume 10593 of LNCS, pages 145–157. 2017. doi:10.1007/978-3-319-68759-9 13.
- [30] L. Lovász and M. D. Plummer. Matching theory, volume 121 of North-Holland Mathematics Studies, pages 471–482. North-Holland, 1986. doi:10.1016/S0304-0208(08)73648-X.
- [31] V. V. Lozin. Conic reduction of graphs for the stable set problem. *Discrete Mathematics*, 222(1-3): 199–211, 2000. doi:10.1016/S0012-365X(99)00408-2.
- [32] T. Ma and L. J. Latecki. Maximum weight cliques with mutex constraints for video object segmentation. In 2012 IEEE Conference on Computer Vision and Pattern Recognition, pages 670–677. IEEE, 2012. doi:10.1109/CVPR.2012.6247735.
- [33] F. Mascia, E. Cilia, M. Brunato, and A. Passerini. Predicting structural and functional sites in proteins by searching for maximum-weight cliques. In *Twenty-Fourth AAAI Conference on Artificial Intelligence*, 2010.
- [34] B. Nogueira, R. G. S. Pinheiro, and A. Subramanian. A hybrid iterated local search heuristic for the maximum weight independent set problem. *Optimization Letters*, 12(3):567–583, 2018. doi:10.1007/s11590-017-1128-7.
- [35] K. J. Nurmela, M. K. Kaikkonen, and P. Ostergard. New constant weight codes from linear permutation groups. *IEEE Transactions on Information The*ory, 43(5):1623–1630, 1997. doi:10.1109/18.623163.
- [36] P. R. Östergård. A fast algorithm for the maximum clique problem. Discrete Applied Mathematics, 120(1-3):197–207, 2002. doi:10.1016/S0166-218X(01)00290-6.
- [37] A. S. P. Pedersen, P. D. Vestergaard, et al. Bounds on the number of vertex independent sets in a graph. *Taiwanese Journal of Mathematics*, 10(6): 1575–1587, 2006. doi:10.11650/twjm/1500404576.

- [38] H. Prodinger and R. Tichy. Fibonacci numbers of graphs. *The Fibonacci Quarterly*, 20(1):16–21, 1982.
- [39] P. Prosser and J. Trimble. *Peaty: An exact solver for the vertex cover problem*, 2019.
- [40] S. Rebennack, M. Oswald, D. O. Theis, H. Seitz, G. Reinelt, and P. M. Pardalos. A branch and cut solver for the maximum stable set problem. *Journal* of combinatorial optimization, 21(4):434–457, 2011. doi:10.1007/s10878-009-9264-3.
- [41] P. V. Sander, D. Nehab, E. Chlamtac, and H. Hoppe. Efficient traversal of mesh edges using adjacency primitives. ACM Transactions on Graphics (TOG), 27(5):1–9, 2008. doi:10.1145/1409060.1409097.
- [42] D. Strash. On the power of simple reductions for the maximum independent set problem. In T. N. Dinh and M. T. Thai, editors, *Computing* and Combinatorics (COCOON'16), volume 9797 of LNCS, pages 345–356. 2016. doi:10.1007/978-3-319-42634-1_28.
- [43] S. Szabó and B. Zavalnij. Combining algorithms for vertex cover and clique search. In Proceedings of the 22nd International Multiconference INFOR-MATION SOCIETY – IS 2019, Volume I: Middle-European Conference on Applied Theoretical Computer Science, pages 71–74, 2019.
- [44] J. Trimble. Maximum weight clique instances. doi: 10.5281/zenodo.848647, Aug. 2017.
- [45] J. S. Warren and I. V. Hicks. Combinatorial branch-and-bound for the maximum weight independent set problem. 2006. URL https://www. caam.rice.edu/~ivhicks/jeff.rev.pdf.
- [46] D. Warrier. A branch, price, and cut approach to solving the maximum weighted independent set problem. PhD thesis, Texas A&M University, 2007.
- [47] D. Warrier, W. E. Wilhelm, J. S. Warren, and I. V. Hicks. A branch-and-price approach for the maximum weight independent set problem. *Networks: An International Journal*, 46(4):198– 209, 2005. doi:10.1002/net.20088.
- [48] Q. Wu and J.-K. Hao. Solving the winner determination problem via a weighted maximum clique heuristic. *Expert Systems with Applications*, 42(1): 355–365, 2015. doi:10.1016/j.eswa.2014.07.027.
- [49] H. Xu, T. S. Kumar, and S. Koenig. A new solver for the minimum weighted vertex cover problem. In International Conference on AI and OR Techniques in Constriant Programming for Combinatorial Optimization Problems, pages 392–405. Springer, 2016. doi:10.1007/978-3-319-33954-2 28.

[50] X. Xu, S. Tang, and P.-J. Wan. Maximum weighted independent set of links under physical interference model. In *International Conference on Wireless Algorithms, Systems, and Applications*, pages 68– 74. Springer, 2010. doi:10.1007/978-3-642-14654-1 8.

A Graph Properties

Graph	$ V $	E
fe_4elt2	11 143	65636
fe_body	45087	327468
fe_ocean	143437	819186
fe_pwt	36519	289588
fe_rotor	99617	1324862
fe_sphere	16386	98304
fe_tooth	78 1 36	905182

	Table 3:	Properties	of FE	instances
--	----------	------------	-------	-----------

Graph	V	E
beethoven	4 4 1 9	12 982
blob	16068	48 204
buddha	1087716	3263148
bunny	68790	206 034
COW	5036	14732
dragon	150000	450 000
dragonsub	600 000	1 800 000
ecat	684496	2053488
face	22871	68 108
fandisk	8 6 3 4	25 636
feline	41 262	123 786
gameguy	42623	127 700
gargoyle	20000	60 000
turtle	267534	802 356
venus	5672	17 016

Table 4: Properties of mesh instances

Graph	V	E
as-skitter	1696415	22190596
ca-AstroPh	18772	396100
ca-CondMat	23 1 33	186878
ca-GrQc	5242	28968
ca-HepPh	12008	236978
ca-HepTh	9877	51946
email-Enron	36692	367662
email-EuAll	265214	728962
p2p-Gnutella04	10876	79988
p2p-Gnutella05	8 8 4 6	63678
p2p-Gnutella06	8717	63050
p2p-Gnutella08	6 301	41554
p2p-Gnutella09	8 1 1 4	52026
p2p-Gnutella24	26518	130738
p2p-Gnutella25	22687	109410
p2p-Gnutella30	36682	176656
p2p-Gnutella31	62586	295784
roadNet-CA	1965206	5533214
roadNet-PA	1088092	3083796
roadNet-TX	1379917	3843320
soc-Epinions1	75879	811480
soc-LiveJournal1	4847571	85702474
soc-Slashdot0811	77360	938360
soc-Slashdot0902	82168	1008460
soc-pokec-relationships	1632803	44603928
web-BerkStan	685230	13298940
web-Google	875713	8644102
web-NotreDame	325729	2180216
web-Stanford	281903	3985272
wiki-Talk	2394385	9319130
wiki-Vote	7115	201524

Table 5: Properties of SNAP instances

Graph	V	$ \mathbf{E} $
alabama-AM2	1 1 6 4	38 772
alabama-AM3	3504	619328
district-of-columbia-AM1	2500	49302
district-of-columbia-AM2	13597	3219590
district-of-columbia-AM3	46221	55458274
florida-AM2	1254	33872
florida-AM3	2985	308086
georgia-AM3	1 6 8 0	148252
greenland-AM3	4986	7304722
hawaii-AM2	2875	530316
hawaii-AM3	28006	98889842
idaho-AM3	4064	7848160
kansas-AM3	2732	1613824
kentucky-AM2	2453	1286856
kentucky-AM3	19095	119067260
louisiana-AM3	1162	74154
maryland-AM3	1018	190830
massachusetts-AM2	1339	70898
massachusetts-AM3	3703	1102982
mexico-AM3	1096	94262
new-hampshire-AM3	1107	36042
north-carolina-AM3	1557	473478
oregon-AM2	1325	115034
oregon-AM3	5588	5825402
pennsylvania-AM3	1 1 4 8	52928
rhode-island-AM2	2866	590976
rhode-island-AM3	15124	25244438
utah-AM3	1339	85744
vermont-AM3	3436	2272328
virginia-AM2	2279	120080
virginia-AM3	6185	1331806
washington-AM2	3025	304898
washington-AM3	10022	4692426
west-virginia-AM3	1185	251240

Table 6: Properties of OSM instances

B Proofs

LEMMA B.1. After using the modified weighted struction, the equality $\alpha_w(G) = \alpha_w(G') + w(v)$ holds.

Proof. Any maximal independent set in G must contain either v or some nodes from N(v). Let I be a maximum weight independent set in G, and $\alpha_w(G)$ its weight. If $v \in I$, then there is an independent set I' in G' with weight $\alpha_w(G) - w(v)$, namely $I' = I \setminus v$. If $v \notin I$, that is there are some nodes from N(v) in I, then there is an independent set I' in G' with weight $\alpha_w(G) - w(v)$. Let denote the nodes from I that are in N(v) by $\{x, y_1, y_2, \ldots, y_p\}, x < y_1 < y_2 < \cdots < y_p$. The independent set I' with weight $\alpha_w(G) - w(v)$ can be constructed, namely $I' = I \setminus \{x, y_1, y_2, \ldots, y_p\} \cup$ $\{x', v'_{x,y_1}, v'_{x,y_2}, \ldots, v'_{x,y_p}\}$. Let I' be a maximum weight independent set

Let I' be a maximum weight independent set in G' and $\alpha_w(G')$ its weight. If any new nodes $x', v'_{x,y_1}, v'_{x,y_2}, \ldots, v'_{x,y_p} \in I'$, then there is an independent set I in G with weight $\alpha_w(G') + w(v)$, namely $I = I' \setminus \{x', v'_{x,y_1}, v'_{x,y_2}, \ldots, v'_{x,y_p}\} \cup \{x, y_1, y_2, \ldots, y_p\}$. If there is no new node in I', then there is an independent set I in G with weight $\alpha_w(G') + w(v)$, namely $I = I' \cup \{v\}$.

LEMMA B.2. After using the extended weighted struction, the equality $\alpha_w(G) = \alpha_w(G') + w(v)$ holds.

Proof. Any maximal independent set in G must contain either v or some nodes from N(v). Let I be a maximum weight independent set in G, and $\alpha_w(G)$ its weight. If $v \in I$, then there is an independent set I' in G'with weight $\alpha_w(G) - w(v)$, namely $I' = I \setminus v$. If $v \notin I$, that is there are some nodes from N(v) in I, then there is an independent set I' in G' with weight $\alpha_w(G) - w(v)$. Let denote the nodes from I that are in N(v) by $\{u_1, u_2, \ldots, u_t\}$. The independent set I'with weight $\alpha_w(G) - w(v)$ can be constructed from I by deleting nodes $\{u_1, u_2, \ldots, u_t\}$ and adding the one new node that corresponds to the independent set containing these nodes.

Let I' be a maximum weight independent set in G'and $\alpha_w(G')$ its weight. If any new node $y \in I'$ (let nodes $\{u_1, u_2, \ldots, u_t\}$ from G be the nodes that correspond to the independent set that is represented by y), then there is an independent set I in G with weight $\alpha_w(G') + w(v)$, namely $I = I' \setminus y \cup \{u_1, u_2, \ldots, u_t\}$. If there is no new node in I', then there is an independent set I in G with weight $\alpha_w(G') + w(v)$, namely $I = I' \cup \{v\}$.

LEMMA B.3. After using the extended reduced weighted struction, the equality $\alpha_w(G) = \alpha_w(G') + w(v)$ holds.

Proof. Concludes from the proof for extended weighted struction and the modified weighted struction. \square

C Branch-and-Reduce Comparison

Graph	n	t_r	t_t	n	t_r	t_t	n	t_r	t_t	n	t_r	t_t	n	t_r	t_t
FE instances	BA	SIC-DEN	SE	B	ASIC-SPAR	SE	Nor	INCREAS	ING	C	YCLIC-FA	ST	CY	CLIC-STR	ONG
fe_4elt2	8 580	0.29	-	8 5 7 8	0.87	-	562	0.10	-	0	0.12	0.13	0	0.16	0.17
fe_body	16107	0.69	-	15992	3.40	-	1 162	0.16	-	625	0.44	-	553	0.94	-
fe_ocean	141283	1.05	-	0	5.94	5.99	138338	8.90	-	138 134	9.61	-	138 049	10.78	-
fe_pwt	34521	0.46	-	34521	2.70	-	25550	0.78	-	20 241	1.80	-	14107	5.65	-
fe_rotor	98271	9.80	-	98271	24.47	-	91946	4.80	-	91 634	4.82	-	89647	11.11	-
fe_sphere	15269	0.21	-	15269	1.47	-	2961	0.34	-	147	0.62	0.83	0	0.75	0.77
fe_tooth	10922	1.69	-	10801	3.79	-	15	0.41	0.46	0	0.30	0.34	0	0.28	0.32
OSM instances	BA	SIC-DEN			ASIC-SPAR	SE	Nor	INCREAS	ING	C	YCLIC-FA	ST	Cy	CLIC-STR	
alabama-AM2	173	0.06	0.31	173	0.07	0.55	0	0.01	0.01	0	0.01	0.01	0	0.01	0.01
alabama-AM3	1614	12.05	-	1614	14.37	-	1288	0.34	-	456	1.45	3.94	0	33.11	33.16
district-of-columbia-AM1	800	1.22	-	800	1.28	-	367	0.03	39.81	185	0.41	0.80	0	3.65	3.66
district-of-columbia-AM2	6360	11.86	-	6 360	14.39	-	5606	0.85	-	1 855	2.51	-	1 484	84.91	-
district-of-columbia-AM3	33367	63.23	-	33367	358.14	-	32 320	33.68	-	28 842	66.67	-	25 031	441.44	-
florida-AM2	41	0.01	0.01	41	0.01	0.01	0	0.00	0.00	0	0.00	0.00	0	0.00	0.00
florida-AM3	1069	31.52	45.81	1 0 6 9	35.20	-	814	0.13	3.85	661	0.44	2.93	267	42.26	45.05
georgia-AM3	861	8.99	892.17	861	10.14	-	796	0.08	25.97	587	0.69	10.35	425	12.84	32.53
greenland-AM3	3942	3.81	-	3 942	24.77	-	3 953	3.94	-	3 3 3 9	10.27	-	3 3 3 9	54.44	-
hawaii-AM2	428	2.08	4.27	428	2.15	10.22	262	0.07	0.18	0	0.09	0.09	0	0.10	0.10
hawaii-AM3	24436	70.38	-	24436	743.04	-	24 184	98.22	-	22 997	118.52	-	21 087	632.02	-
idaho-AM3	3208	3.17	-	3 208	29.91	-	3 204	6.96	-	3 1 60	8.74	-	2 909	33.77	-
kansas-AM3	1605	2.46	-	1 605	4.81	-	1 550	0.49	-	903	2.46	430.93	860	41.61	489.15
kentucky-AM2	442	2.05	11.85	442	2.19	67.28	183	0.20	0.39	0	0.22	0.23	0	0.41	0.42
kentucky-AM3	16871	109.47	-	16871	3344.67	-	16 807	237.86	-	15 947	298.49	-	15684	705.46	-
louisiana-AM3	382	4.56	6.55	382	5.04	25.22	349	0.03	0.82	0	0.07	0.07	0	0.16	0.16
maryland-AM3	187	7.59	8.49	187	8.65	10.73	335	0.03	0.19	0	0.11	0.11	0	0.15	0.15
massachusetts-AM2	196	0.04	0.36	196	0.04	0.58	193	0.02	0.07	0	0.06	0.06	0	0.07	0.07
massachusetts-AM3	2008	9.42	-	2 008	12.62	-	1 928	0.36	-	1 6 3 6	1.08	-	1 6 3 2	31.83	-
mexico-AM3	620	25.29	80.23	620	27.52	991.99	514	0.03	1.47	483	0.28	1.50	0	21.03	21.30
new-hampshire-AM3	247	4.99	6.19	247	5.69	15.89	164	0.02	0.17	0	0.07	0.07	0	0.09	0.09
north-carolina-AM3	1178	0.69	-	1178	1.22	-	1 1 4 6	0.25	-	1144	0.43	-	700	47.38	379.088
oregon-AM2	35	0.04	0.05	35	0.05	0.05	0	0.01	0.01	0	0.02	0.02	0	0.01	0.01
oregon-AM3	3670	9.95	-	3 6 7 0	34.95	-	3 584	3.92	-	3 4 17	6.21	-	2 7 2 1	38.72	-
pennsylvania-AM3	315	16.69	20.71	315	19.39	113.87	317	0.03	0.39	0	0.07	0.07	0	0.12	0.12
rhode-island-AM2	1103	0.55	-	1 1 0 3	0.68	-	845	0.17	163.07	0	0.53	0.53	0	4.57	4.58
rhode-island-AM3	13031	7.75	-	13 0 3 1	193.76	-	12934	26.54	-	12653	29.75	-	12653	59.69	-
utah-AM3	568	8.21	51.91	568	8.97	276.27	396	0.03	0.87	0	0.09	0.09	0	0.40	0.41
vermont-AM3	2630	4.79	-	2 6 3 0	9.82	-	2 289	0.97	-	2 0 6 9	1.37	-	2 0 4 5	55.28	-
virginia-AM2	237	0.13	0.61	237	0.12	0.99	0	0.03	0.03	0	0.03	0.03	0	0.03	0.03
virginia-AM3	3867	34.13	-	3867	39.74	-	3 738	0.40	-	2 827	1.28	-	2547	81.67	-
washington-AM2	382	0.24	5.31	382	0.18	8.58	171	0.05	0.37	0	0.06	0.06	0	0.07	0.07
washington-AM3	8 0 3 0	50.21	-	8 0 3 0	67.00	-	7649	2.19	-	6895	3.12	-	6 1 5 9	73.52	-
west-virginia-AM3	991	10.69	-	991	12.13	-	970	0.08	238.39	890	0.33	155.49	881	38.73	241.68

Table 7: Obtained irreducible graph sizes n, time t_r (in seconds) needed to obtain them and total solving time t_t (in seconds) on FE and OSM instances. The global best solving time t_t is highlighted in bold. Rows are highlighted in gray if one of our algorithms is able to obtain an empty graph.

Graph	n	t_r	t_t	n	t_r	t_t	n	t_r	t_t	n	t_r	t_t	n	t_r	t_t
mesh instances	BAS	sic-Dens	Е	B.	ASIC-SPARS	ΈE	Nor	INCREAS	SING	Cy	clic-Fas	Г	Cyci	IC-Stro	NG
beethoven	1 254	0.02	7.86	427	0.02	0.08	0	0.01	0.01	0	0.01	0.01	0	0.01	0.01
blob	5 746	0.08	-	1464	0.06	0.20	0	0.03	0.03	0	0.03	0.04	0	0.03	0.03
buddha	380 315	5.56	-	107265	26.19	67.85	86	1.83	2.74	0	1.87	2.26	0	1.91	2.39
bunny	24580	0.34	-	3 2 9 0	0.56	0.89	0	0.12	0.14	0	0.13	0.16	0	0.15	0.18
COW	1 916	0.02	-	513	0.02	0.06	0	0.01	0.01	0	0.01	0.01	0	0.01	0.01
dragon	51885	0.89	-	12893	1.34	3.83	0	0.18	0.21	0	0.19	0.23	0	0.21	0.25
dragonsub	218779	2.60	-	19470	4.15	5.66	506	1.03	2.08	0	1.13	1.36	0	1.07	1.28
ecat	239787	4.07	-	26270	10.09	12.93	274	2.12	3.16	0	2.12	2.51	0	2.14	2.56
face	7588	0.09	-	1 540	0.10	0.21	0	0.03	0.04	0	0.03	0.03	0	0.03	0.04
fandisk	2851	0.05	-	336	0.03	0.07	51	0.02	0.03	0	0.02	0.02	0	0.02	0.02
feline	14817	0.20	-	2 743	0.25	0.47	0	0.08	0.09	0	0.08	0.09	0	0.08	0.09
gameguy	13959	0.17	-	312	0.10	0.12	0	0.06	0.07	0	0.06	0.07	0	0.06	0.07
gargoyle	6 512	0.15	-	1 819	0.14	0.36	0	0.03	0.03	0	0.03	0.03	0	0.03	0.03
turtle	91624	1.17	-	16095	1.92	4.98	186	0.42	0.65	0	0.41	0.49	0	0.47	0.56
venus	1 898	0.02	-	175	0.01	0.02	0	0.01	0.01	0	0.01	0.01	0	0.01	0.01
SNAP instances	Bas	SIC-DENS	Е	B.	ASIC-SPARS	E	Nor	INCREAS	SING	Сү	CLIC-FAS	Г	Cyci	IC-Stro	NG
as-skitter	26584	25.82	-	8 585	36.69	-	3 4 2 6	4.75	-	2 782	5.50	-	2 343	6.80	-
ca-AstroPh	0	0.02	0.03	0	0.02	0.03	0	0.02	0.03	0	0.03	0.04	0	0.03	0.03
ca-CondMat	0	0.02	0.03	0	0.01	0.02	0	0.01	0.02	0	0.03	0.03	0	0.01	0.02
ca-GrQc	0	0.00	0.00	0	0.00	0.00	0	0.00	0.00	0	0.00	0.00	0	0.00	0.00
ca-HepPh	0	0.01	0.02	0	0.01	0.02	0	0.01	0.01	0	0.01	0.02	0	0.01	0.01
ca-HepTh	0	0.01	0.01	0	0.00	0.01	0	0.01	0.01	0	0.01	0.01	0	0.00	0.00
email-Enron	0	0.02	0.03	0	0.02	0.03	0	0.04	0.04	0	0.03	0.03	0	0.03	0.03
email-EuAll	0	0.08	0.17	0	0.09	0.16	0	0.06	0.08	0	0.09	0.13	0	0.07	0.10
p2p-Gnutella04	0	0.01	0.01	0	0.01	0.01	0	0.01	0.01	0	0.01	0.01	0	0.01	0.01
p2p-Gnutella05	0	0.01	0.01	0	0.01	0.01	0	0.01	0.01	0	0.01	0.01	0	0.01	0.01
p2p-Gnutella06	0	0.01	0.01	0	0.01	0.01	0	0.01	0.01	0	0.01	0.01	0	0.01	0.01
p2p-Gnutella08	0	0.00	0.00	0	0.00	0.01	0	0.00	0.00	0	0.00	0.00	0	0.00	0.00
p2p-Gnutella09	0	0.00	0.01	0	0.01	0.01	0	0.00	0.01	0	0.00	0.00	0	0.00	0.01
p2p-Gnutella24	0	0.01	0.02	0	0.02	0.03	0	0.01	0.01	0	0.01	0.02	0	0.01	0.01
p2p-Gnutella25	10	0.01	0.02	0	0.01	0.02	0	0.01	0.01	0	0.01	0.02	0	0.02	0.02
p2p-Gnutella30	0	0.01	0.02	0	0.02	0.03	0	0.02	0.02	0	0.02	0.02	0	0.01	0.02
p2p-Gnutella31	0	0.04	0.07	0	0.04	0.07	0	0.03	0.03	0	0.05	0.06	0	0.04	0.05
roadNet-CA	234433	3.96	-	66406	20.51	437.62	478	2.14	5.70	0	2.42	3.57	0	2.59	3.07
roadNet-PA	133814	2.43	-	35442	7.73	23.86	300	1.05	2.24	0	1.19	1.44	0	1.14	1.40
roadNet-TX	153985	2.65	-	40350	10.49	24.30	882	1.23	3.98	0	1.32	1.64	0	1.34	1.65
soc-Epinions1	7	0.05	0.07	0	0.06	0.08	0	0.08	0.10	0	0.07	0.08	0	0.07	0.08
soc-LiveJournal1	60 041	236.88	-	29508	213.74	-	4 3 19	22.27	-	3 530	24.13	-	1 314	37.77	-
soc-Slashdot0811	0	0.08	0.11	0	0.08	0.11	0	0.07	0.08	0	0.07	0.09	0	0.06	0.07
soc-Slashdot0902	0	0.07	0.09	0	0.07	0.10	0	0.09	0.11	0	0.08	0.10	0	0.10	0.12
soc-pokec-relationships	926 346	299.11	-	898 779	1013.39	-	808 542	188.57	-	807 412	217.83		807 395	388.57	-
web-BerkStan	36 637	6.58		16 661	8.70	-	1 999	6.86	120.05	151	6.46	6.83	151	7.89	8.25
web-Google	2 810	1.57	2.40	1 254	2.42	3.66	361	1.75	2.95	46	1.88	2.47	46	7.97	9.24
web-NotreDame	13 464	1.03	-	6 0 5 2	2.03	-	2 460	0.40	-	2 061	0.56	1.60	117	2.44	2.57
web-Stanford	14 153	1.81	-	3 325	2.45	-	112	2.25	2.50	0	1.80	1.99	0	2.17	2.38
wiki-Talk	0	1.00	1.71	0	1.32	1.96	0	1.26	1.84	0	1.24	1.80	0	1.67	2.28
wiki-Vote	477	0.03	0.12	0	0.02	0.03	0	0.02	0.02	0	0.02	0.02	0	0.02	0.02

Table 8: Obtained irreducible graph sizes n, time t_r (in seconds) needed to obtain them and total solving time t_t (in seconds) on mesh and SNAP instances. The global best solving time t_t is highlighted in bold. Rows are highlighted in gray if one of our algorithms is able to obtain an empty graph.

D State-of-the-Art Comparison

Graph	t _{max}	w_{max}	t_{max}	w_{max}	t_{max}	w_{max}	t _{max}	w_{max}	t _{max}	w_{max}	t_{max}	w_{max}
FE instances	Dyr	iWVC1	Dyı	hWVC2	H	IILS	Cyc	lic-Fast	Cycl	ic-Strong	Non-I	ncreasing
fe_4elt2	961.12	427755	974.87	427755	759.23	427646	0.11	428029	0.11	428029	0.18	428016
fe_body	504.31	1678616	499.03	1678496	806.46	1678708	0.51	1680182	0.86	1680117	0.27	1680133
fe_ocean	983.53	7222521	379.75	7220128	999.57	7069279	18.85	6591832	19.04	6591537	18.85	6597698
fe_pwt	814.23	1176721	320.05	1176784	932.43	1175754	3.03	1162232	5.45	888959	1.57	1151777
fe_rotor	961.76	2659653	874.68	2659473	973.92	2650132	13.95	2531152	20.55	2538117	13.56	2532168
fe_sphere	875.87	616978	872.36	616978	843.67	616528	0.63	617816	0.67	617816	0.46	617585
fe_tooth	353.21	3031269	619.96	3031385	994.97	3032819	0.26	3033298	0.26	3033298	0.27	3033298
OSM instances	Dyr	hWVC1	Dyı	hWVC2	H	IILS	Cyc	lic-Fast	Cycl	ic-Strong	Non-I	ncreasing
alabama-AM2	0.18	174252	0.24	174269	0.03	174309	0.01	174309	0.01	174309	0.01	174309
alabama-AM3	725.34	185518	199.94	185655	0.58	185744	1.76	185744	32.42	185744	0.60	185744
district-of-columbia-AM1	23.96	196475	28.42	196475	0.14	196475	0.32	196475	3.52	196475	0.06	196475
district-of-columbia-AM2	159.08	208989	915.18	208977	400.69	209132	4.21	209132	84.21	209131	686.26	174114
district-of-columbia-AM3	461.10	224760	313.17	223955	849.37	227613	904.91	142454	804.79	156967	168.55	120366
florida-AM2	0.18	230595	0.53	230595	0.04	230595	0.00	230595	0.00	230595	0.00	230595
florida-AM3	425.87	237229	862.04	237120	3.98	237333	1.57	237333	40.97	237333	2.08	237333
georgia-AM3	0.42	$\mathbf{222652}$	1.31	222652	0.04	222652	0.98	222652	12.97	222652	14.56	222652
greenland-AM3	58.88	14007	640.46	14010	1.18	14011	10.95	14011	58.24	14008	5.06	14012
hawaii-AM2	1.89	125270	1.63	125270	0.20	125284	0.09	125284	0.10	125284	0.13	125284
hawaii-AM3	406.57	140656	887.44	140595	213.32	141035	152.38	116202	681.39	121222	155.21	107879
idaho-AM3	79.67	77145	58.83	77145	0.78	77145	11.95	77141	40.71	77144	8.89	77144
kansas-AM3	333.60	87976	276.26	87976	0.55	87976	2.25	87976	110.41	87976	337.83	87976
kentucky-AM2	3.23	97397	2.92	97397	0.26	97397	0.23	97397	0.44	97397	0.26	97397
kentucky-AM3	951.91	100476	96.83	100455	515.99	100507	354.45	100510	776.69	100510	305.01	100497
louisiana-AM3	8.63	60024	0.18	60002	0.01	60024	0.05	60024	0.11	60024	0.15	60024
maryland-AM3	0.79	45496	0.59	45496	0.01	45496	0.11	45496	0.15	45496	0.14	45496
massachusetts-AM2	0.25	140095	0.74	140095	0.01	140095	0.04	140095	0.05	140095	0.03	140095
massachusetts-AM3	980.11	145852	270.28	145862	0.77	145866	1.39	145866	31.04	145866	0.76	145866
mexico-AM3	0.71	97663	2.28	97663	0.02	97663	0.96	97663	21.19	97663	0.67	97663
new-hampshire-AM3	0.08	116060	1.63	116060	0.03	116060	0.05	116060	0.08	116060	0.06	116060
north-carolina-AM3	0.58	49694	114.45	49720	0.03	49720	0.74	49720	45.82	49720	0.47	49720
oregon-AM2	0.62	165047	0.37	165047	0.02	165047	0.01	165047	0.01	165047	0.01	165047
oregon-AM3	174.64	175059	511.10	175067	4.65	175078	9.50	175078	39.78	175077	21.29	175078
pennsylvania-AM3	0.06	143870	0.14	143870	0.02	143870	0.07	143870	0.12	143870	0.16	143870
rhode-island-AM2	7.75	184537	13.90	184576	0.24	184596	0.41	184596	4.37	184596	0.27	184596
rhode-island-AM3	230.53	201470	711.97	201359	30.15	201758	44.88	167162	82.02	167162	45.46	166103
utah-AM3	215.88	98802	136.90	98847	0.07	98847	0.09	98847	0.27	98847	0.44	98847
vermont-AM3	28.77	63234	768.43	63248	979.14	63310	145.39	63312	448.54	63312	217.67	63312
virginia-AM2	0.53	295758	20.50	295638	0.07	295867	0.02	295867	0.02	295867	0.02	295867
virginia-AM3	754.86	307782	809.24	307907	2.52	308305	34.42	308305	200.13	308305	49.42	308305
washington-AM2	1.24	305619	13.35	305619	0.25	305619	0.06	305619	0.07	305619	0.08	305619
washington-AM3	37.94	313689	383.62	313844	10.17	314288	3.60	284684	72.84	288116	4.56	282020
west-virginia-AM3	2.75	47927	2.84	47927	0.07	47927	2.88	47927	41.73	47927	2.60	47927

Table 9: Best solution found by each algorithm on FE and OSM instances and time (in seconds) required to compute it. The global best solution is highlighted in bold. Rows are highlighted in gray if one of our exact solvers is able to solve the corresponding instances.

Graph	t_{max}	w_{max}	t_{max}	w_{max}	t_{max}	w_{max}	$ t_{max} $	w_{max}	t_{max}	w_{max}	t_{max}	w_{max}
mesh instances	Dy	'nWVC1	Dy	nWVC2	1	HILS	Су	clic-Fast	Cyc	clic-Strong	Non	-Increasing
beethoven	8.86	238726	8.79	238726	462.31	238746	0.00	238794	0.00	238794	0.00	238794
blob	39.91	854843	40.00	854843	351.91	855004	0.02	855547	0.02	855547	0.02	855547
buddha	879.42	56757052	797.35	56757052	999.94	55490134	1.75	57555880	1.77	57555880	2.24	57555880
bunny	702.13	3683000	695.55	3683000	964.60	3681696	0.11	3686960	0.13	3686960	0.11	3686960
COW	62.04	269340	61.40	269340	935.58	269464	0.01	269543	0.01	269543	0.01	269543
dragon	970.34	7943911	981.51	7944042	996.01	7940422	0.21	7956530	0.22	7956530	0.22	7956530
dragonsub	323.07	31762035	379.11	31762035	999.54	31304363	1.10	32213898	1.11	32213898	1.88	32213898
ecat	565.03	36129804	542.87	36129804	999.91	35512644	2.19	36650298	2.29	36650298	2.44	36650298
face	87.05	1218510	86.38	1218510	228.77	1218565	0.03	1219418	0.03	1219418	0.03	1219418
fandisk	8.26	462950	8.42	462950	232.96	463090	0.01	463288	0.01	463288	0.01	463288
feline	730.80	2204925	734.34	2204925	640.98	2204911	0.09	2207219	0.08	2207219	0.09	2207219
gameguy	519.12	2323941	525.93	2323941	736.64	2322824	0.05	2325878	0.05	2325878	0.05	2325878
gargoyle	29.25	1058496	29.11	1058496	724.41	1058652	0.03	1059559	0.03	1059559	0.03	1059559
turtle	982.00	14215429	976.57	14213516	999.68	14151616	0.42	14263005	0.43	14263005	0.56	14263005
venus	559.29	305 571	556.38	305 571	130.83	305 724	0.01	305 749	0.01	305 749	0.01	305 749
SNAP instances		nWVC1		mWVC2		HILS		vclic-Fast		clic-Strong		-Increasing
as-skitter	989.05	123 613 404	383.97	123 273 938	999.32	122 658 804	346.69	124 137 148	354.71	124 137 365	431.90	124 136 621
ca-AstroPh	32.46	797 475	125.05	797 480	13.47	797 510	0.02	797 510	0.02	797 510	0.02	797 510
ca-CondMat	114.85	1 147 814	27.75	1147845	50.90	1147950	0.02	1147950	0.02	1147950	0.02	1147950
ca-GrQc	4.87	286 489	1.93	286 489	0.34	286 489	0.01	286 489	0.01	286 489	0.01	286 489
•	13.21	581 014	17.34		7.73	280 489 581 039	0.00	280 489 581 039	0.00	280 489 581 039	0.00	280 489 581 039
ca-HepPh	6.57	561014 561982	5.30	581028 561974	4.68	562004	0.01	562004	0.01	562004	0.01	562004
ca-HepTh												
email-Enron	454.49	2 464 887	594.93	2 464 890	71.07	2 464 922	0.02	2 464 935	0.03	2 464 935	0.02	2 464 935
email-EuAll	134.83	25 286 322	132.62	25 286 322	338.14	25 286 322	0.07	25 286 322	0.07	25 286 322	0.06	25 286 322
p2p-Gnutella04	1.46	679 105	2.34	679 111	94.12	679111	0.01	679 111	0.01	679 111	0.01	679 111
p2p-Gnutella05	1.15	554 926	3.55	554 931	135.17	554 943	0.01	554 943	0.01	554 943	0.01	554 943
p2p-Gnutella06	525.35	548 611	186.97	548 611	1.29	548 612	0.01	548 612	0.01	548 612	0.01	548 612
p2p-Gnutella08	0.15	434 575	0.18	434 577	0.12	434 577	0.00	434 577	0.00	434 577	0.00	434 577
p2p-Gnutella09	0.39	568439	0.28	568 439	0.09	568439	0.00	568439	0.00	568439	0.00	568 439
p2p-Gnutella24	8.01	1984567	5.51	1984567	3.17	1984567	0.01	1984567	0.01	1984567	0.01	1984567
p2p-Gnutella25	2.66	1701967	2.20	1701967	1.17	1701967	0.01	1701967	0.01	1701967	0.01	1 701 967
p2p-Gnutella30	8.83	2787903	132.71	2787899	15.14	2787907	0.01	2787907	0.01	2787907	0.02	2787907
p2p-Gnutella31	70.88	4776960	47.97	4776961	115.01	4776986	0.02	4776986	0.02	4776986	0.03	4776986
roadNet-CA	999.98	109586054	999.90	109582579	1 000.00	106584645	1.94	111360828	1.86	111360828	4.09	111360828
roadNet-PA	511.59	60990177	469.18	60990177	999.94	60037011	0.96	61731589	1.04	61731589	1.83	61731589
roadNet-TX	789.43	77672388	694.33	77672388	999.97	76347666	1.29	78599946	1.29	78599946	3.42	78599946
soc-Epinions1	290.84	5690651	272.56	5690773	253.10	5690874	0.08	5690970	0.08	5690970	0.08	5690970
soc-LiveJournal1	999.99	279150686	999.99	279231875	1 000.00	255079926	51.33	284036222	44.19	284036239	39.36	283970295
soc-Slashdot0811	238.18	5660385	880.68	5660555	446.95	5660787	0.09	5660899	0.08	5660899	0.08	5660899
soc-Slashdot0902	270.85	5971308	435.90	5971476	604.07	5971664	0.11	5971849	0.11	5971849	0.12	5971849
soc-pokec-relationships	999.85	83223668	999.13	83155217	1 000.00	82021946	254.59	76075111	488.31	76075700	228.07	76063476
web-BerkStan	194.20	43640833	164.10	43637382	998.73	43424373	6.74	43907482	8.05	43907482	16.01	43907482
web-Google	349.08	56209005	324.65	56206250	995.92	56008278	1.72	56326504	6.44	56326504	2.17	56326504
web-NotreDame	949.84	26010791	905.72	26009287	997.00	26002793	1.60	26016941	2.74	26016941	1.36	26016941
web-Stanford	943.85	17748798	671.32	17741043	999.50	17709827	1.68	17792930	1.86	17792930	1.71	17792930
	054 54	005 000 005	070.02	235836913	999.69	235818823	1.29	235837346	1.29	235837346	1.31	235837346
wiki-Talk	951.51	235836837	972.93	233 830 913	999.09	233 818 823	1.29	200 001 040	1.29	200 001 040	1.51	200 001 040

Table 10: Best solution found by each algorithm on mesh and SNAP instances and time (in seconds) required to compute it. The global best solution is highlighted in bold. Rows are highlighted in gray if one of our exact solvers is able to solve the corresponding instances.