Riemannian stochastic recursive momentum method for non-convex optimization

Andi Han and Junbin Gao University of Sydney

{andi.han, junbin.gao}@sydney.edu.au

Abstract

We propose a stochastic recursive momentum method for Riemannian non-convex optimization that achieves a nearoptimal complexity of $\tilde{O}(\epsilon^{-3})$ to find ϵ -approximate solution with one sample. That is, our method requires O(1) gradient evaluations per iteration and does not require restarting with a large batch gradient, which is commonly used to obtain the faster rate. Extensive experiment results demonstrate the superiority of our proposed algorithm.

1 Introduction

We consider the problem of expectation (online) minimization over Riemannian manifold \mathcal{M} , defined as

$$\min_{x \in \mathcal{M}} F(x) := \mathbb{E}_{\omega}[f(x,\omega)], \tag{1}$$

where $F : \mathcal{M} \to \mathbb{R}$, is a sufficiently smooth and potentially non-convex function. When ω can be finitely sampled from its support Ω , problem (1) reduces to empirical risk (finite-sum) minimization, $\min_{x \in \mathcal{M}} F(x) := \frac{1}{n} \sum_{i=1}^{n} f_i(x)$, where *n* is the number of component functions.

In this paper, we focus on the case where full gradient of F(x) is inaccessible as in online setting or when n is extremely large under finite-sum setting. We specifically consider optimization on Riemannian manifold, which includes Euclidean space as a special case. The Riemannian framework is ubiquitous in a variety of contexts. For example, in machine learning and statistics, principal component analysis (PCA) and matrix completion can be formulated on Grassmann manifold (Zhang, Reddi, and Sra 2016; Boumal and Absil 2011). In image processing, the tasks of diffusion tensor imaging segmentation and clustering can be cast on symmetric positive definite (SPD) manifold (Cheng, Salehian, and Vemuri 2012). Joint diagonalization for independent component analysis (ICA) is a problem over Stiefel manifold, which is useful for image separation (Farid and Adelson 1999).

Riemannian geometry provides the minimal ingredients that allow unconstrained optimization methods to be properly defined. A fundamental choice to solve problem (1) is Riemannian stochastic gradient descent (RSGD) (Bonnabel 2013), which generalizes SGD on Euclidean space (Robbins and Monro 1951). Recently, SGD with coordinate-wise adaptive learning rates have become predominately popular within Deep Learning community. This includes Adagrad (Duchi, Hazan, and Singer 2011), RMSProp (Tieleman and Hinton 2012) and Adam (Kingma and Ba 2014), just to name a few. The main feature of these methods is to scale gradient adaptively so that each parameter has different learning rate. This has been proved to improve robustness and escape saddle points faster compared to standard SGD (Staib et al. 2019). For Riemannian optimization of problem (1), the lack of a canonical coordinate system and the highly nonlinear geometry make it difficult to extend such adaptation effectively. Regardless, Roy, Mhammedi, and Harandi (2018) proposed constrained SGD with momentum (cSGD-M) and constrained RMSProp (cRMSProp) that adapt learning rates by coordinate-wise operations on matrix manifolds. However unlike Euclidean space, parallel transporting past gradients will likely distort gradient features, such as sparsity. Also, they fail to provide convergence guarantee. Bécigneul and Ganea (2018) generalized Adam-like adaptation and momentum to a product of Riemannian manifolds (referred to as RADAM and RAMS-GRAD) where adaptation is implemented across component manifolds. Li, Fuxin, and Todorovic (2020) introduced Cayley Adam tailored for Stiefel manifold, exploiting its unique geometry. The only work that proves non-convex convergence on matrix manifolds is (Kasai, Jawanpuria, and Mishra 2019), where they propose RASA that adapts row and column subspaces of underlying manifold, ensuring a convergence rate of $\mathcal{O}(1/\sqrt{T})$. This matches that of RSGD up to a logarithmic factor.

Although SGD-based methods enjoy low sampling cost, i.e. O(1) per iteration (one-sample), the main bottleneck of this method, similar to its Euclidean counterpart, is the unvanished gradient variance. This largely slows down its convergence. For this problem, variance reduction (VR) techniques are gaining increasing attentions. Many methods, including Riemannian stochastic variance reduced gradient (RSVRG) (Zhang, Reddi, and Sra 2016; Sato, Kasai, and Mishra 2019), stochastic recursive gradient (RSRG) (Kasai, Sato, and Mishra 2018), stochastic path-integrated differential estimator (RSPIDER) (Zhou et al. 2019; Zhang, Zhang, and Sra 2018) are generalized from their Euclidean

Preprint.

Table 1: Comparison of methods for Riemannian online non-convex optimization

	Complexity	Large Batch	Small Batch	Restarting	Manifold types
RSRG/RSPIDER (Han and Gao 2020; Zhou et al. 2019)	$\mathcal{O}(\epsilon^{-3})$	$\mathcal{O}(\epsilon^{-2})$	$\mathcal{O}(\epsilon^{-1})$	Yes	General
RSGD (Hosseini and Sra 2017)	$\mathcal{O}(\epsilon^{-4})$	_	$\mathcal{O}(1)$	No	General
RASA (Kasai, Jawanpuria, and Mishra 2019)	$\tilde{\mathcal{O}}(\epsilon^{-4})$	_	$\mathcal{O}(1)$	No	Matrix manifolds
RSRM (this work)	$\tilde{\mathcal{O}}(\epsilon^{-3})$	$\mathcal{O}(1)$	$\mathcal{O}(1)$	No	General

versions. The main idea is to correct for stochastic gradient deviation by periodically computing a large batch gradient. As a result, gradient variance decreases as training progresses, which leads to a linear convergence. However, VR methods are originally designed for finite-sum optimization where full gradient access is possible. Some recent studies have extended Riemannian VR to online setting (Zhou et al. 2019; Han and Gao 2020). Specifically, RSVRG requires $O(\epsilon^{-10/3})$ stochastic gradient oracles to achieve ϵ -approximate solution (see Definition 1), which improves on $O(\epsilon^{-4})$ of RSGD. Also, RSRG and RSPIDER require an even lower complexity of $O(\epsilon^{-3})$. This rate has been proved to be optimal under one additional mean-squared smoothness assumption on Euclidean space (Arjevani et al. 2019).

Nevertheless, these online VR methods still require computing a large batch gradient, i.e. $\mathcal{O}(\epsilon^{-2})$ for each epoch and the mini-batch size for each inner iteration should also be at least $\mathcal{O}(\epsilon^{-1})$. To address this issue, we introduce a novel online variance reduction method, inspired by a recently proposed recursive momentum estimator (Cutkosky and Orabona 2019). Our main **contributions** are summarized below.

- We propose a Riemannian stochastic recursive momentum (RSRM) method that achieves a gradient complexity of $\tilde{\mathcal{O}}(\epsilon^{-3})$ for online non-convex optimization, matching the lower bound up to a logarithmic factor.
- RSRM requires only $\mathcal{O}(1)$ gradient computations per iteration and does not need restarting with a large batch gradient. Thus, our method preserves the efficiency of SGD while achieving fast convergence as VR methods.
- Our convergence result holds for general manifolds while other online adaptive methods apply to restricted manifold types, such as matrix manifolds (Roy, Mhammedi, and Harandi 2018; Kasai, Jawanpuria, and Mishra 2019), product manifolds (Bécigneul and Ganea 2018) and Stiefel manifold (Li, Fuxin, and Todorovic 2020).
- Our extensive experiments prove that our method significantly outperforms other one-sample methods.

The rest of this paper is organized as follows. Section 2 introduces some useful definitions and notations as well as assumptions used for convergence analysis. Section 3 describes our proposed algorithms and highlights its relationships with RSGD, variance reduction and stochastic momentum. Section 4 presents convergence analysis for RSRM and Section 5 evaluates the proposed method on a variety of tasks and manifolds.

2 Preliminaries

Riemannian manifold is a manifold with a smooth inner product $\langle \cdot, \cdot \rangle_x : T_x \mathcal{M} \times T_x \mathcal{M} \to \mathbb{R}$ defined on tangent space $T_x\mathcal{M}$ for every $x \in \mathcal{M}$. It induces a norm on $T_x\mathcal{M}$: $||u||_x := \sqrt{\langle u, u \rangle_x}$. Retraction $R_x : T_x \mathcal{M} \to \mathcal{M}$ maps a tangent vector to manifold surface satisfying some local conditions. That is, $R_x(0) = x$ and $DR_x(0)[u] = u$. The retraction curve is defined as $c(t) := R_x(t\xi)$ for $\xi \in T_x \mathcal{M}$. Denote $y = R_x(\xi)$. Then vector transport \mathcal{T}_x^y (or equivalently \mathcal{T}_{ξ}) with respect to retraction R maps $u \in T_x \mathcal{M}$ to $\mathcal{T}_{r}^{y}u \in T_{x}\mathcal{M}$ along the defined retraction curve c(t). Note that exponential map Exp_r is a special instance of retraction by restricting retraction curve to be a geodesic. Similarly, as a special case of vector transport, parallel transport P_x^y maps a tangent vector in 'parallel' along a curve while preserving its norm and direction. In this paper, we consider the more general and computationally efficient retraction and vector transport. Therefore our results can be trivially applied to exponential map and parallel transport. Implicitly, we consider only isometric vector transport \mathcal{T}_{r}^{y} , which satisfies $\langle u, v \rangle_x = \langle \mathcal{T}_x^y u, \mathcal{T}_x^y v \rangle_y$ for all $u, v \in T_x \mathcal{M}$.

Notations. For the discussion that follows, we omit the subscript for norm and inner product, which should be clear from the context. We define a sampling set $S = \{\omega_1, ..., \omega_{|S|}\}$ with cardinality |S|. Each $\omega_{(\cdot)}$ is sampled independently from Ω . We thus denote the Riemannian stochastic gradient $\operatorname{grad} f_S(x) := \frac{1}{|S|} \sum_{\omega \in S} \operatorname{grad} f(x, \omega) \in T_x \mathcal{M}$. We denote $g(t) = \mathcal{O}(h(t))$ if there exists a positive constant M and t_0 such that $g(t) \leq Mh(t)$ for all $t \geq t_0$. We use $\tilde{\mathcal{O}}(\cdot)$ to hide poly-logarithmic factors. We generally refer to $\|\cdot\|$ as the induced norm on tangent space of Riemannian manifold and use $\|\cdot\|_F$ to represent matrix Frobenius norm. Now we are ready to make some assumptions as follows.

Assumption 1. Iterates generated by RSRM stay continuously in a neighbourhood $\mathcal{X} \subseteq \mathcal{M}$ that contains an optimal point x^* . The objective F is continuously differentiable and has bounded initial suboptimality. That is, for all $x \in \mathcal{X}$, $F(x_1) - F(x^*) \leq \Delta$.

Assumption 2. Stochastic gradient grad $f(x, \omega)$ is unbiased with bounded variance. That is, for all $x \in \mathcal{X}, \omega \in \Omega$, it

satisfies that

$$\begin{split} \mathbb{E}_{\omega} \mathrm{grad} f(x,\omega) &= \mathrm{grad} F(x), \\ \mathbb{E}_{\omega} \| \mathrm{grad} f(x,\omega) - \mathrm{grad} F(x) \|^2 \leq \sigma^2, \end{split}$$

for some $\sigma > 0$.

Assumption 3. The objective F is retraction L smooth with respect to retraction R. That is, there exists a positive constant L such that for all $x, y = R_x(\xi) \in \mathcal{X}$, we have

$$F(y) \le F(x) + \langle \operatorname{grad} F(x), \xi \rangle + \frac{L}{2} \|\xi\|^2.$$

These three assumptions are standard in Riemannian stochastic gradient methods (Hosseini and Sra 2017; Kasai, Sato, and Mishra 2018). Note that the assumption of bounded iterates in neighbourhood \mathcal{X} can be made with respect to the entire manifold \mathcal{M} , which results in stricter conditions on the retraction and vector transport in the following assumptions. To ensure retraction L smoothness as in Assumption 3, we require an upper-bounded Hessian property on the pullback function $f \circ R : T_x \mathcal{M} \to \mathbb{R}$. That is, for all $x \in \mathcal{X}$ and $u \in T_x \mathcal{M}$ with unit norm, $\frac{d^2 f(R_x(tu))}{dt^2} \leq$ L. In the work of RASA (Kasai, Jawanpuria, and Mishra 2019), the variance bound in Assumption 2 is replaced by G-gradient Lipschitz, which is $\|\operatorname{grad} f(x,\omega)\| \leq G$. This however, amounts to a stronger assumption.

According to (Arjevani et al. 2019), under the first three assumptions, SGD is minimax optimal. To obtain faster convergence, one further assumption of mean-squared retraction Lipschitz is required. This assumption is a straightforward generalization of mean-squared Lipschitz on Euclidean space, which is the minimal additional requirement to achieve the complexity lower bound.

Assumption 4. The objective f is mean-squared retraction L Lipschitz. That is, there exists a positive constant L such that for all $x, y = R_x(\xi) \in \mathcal{X}, \omega \in \Omega$,

$$\mathbb{E}_{\omega} \| \operatorname{grad} f(x, \omega) - \mathcal{T}_{y}^{x} \operatorname{grad} f(y, \omega) \|^{2} \leq \tilde{L}^{2} \| \xi \|^{2}$$

holds with vector transport \mathcal{T}_x^y along the retraction curve $c(t) := R_x(t\xi).$

It is aware that the standard assumption of retraction Lipschitzness is made with respect to parallel transport and one additional assumption that bounds the difference between vector transport and parallel transport is needed for Assumption 4 to hold. See Lemma 4 in (Han and Gao 2020). In this work, algorithm complexity is measured by the total number of stochastic first order oracles to achieve ϵ -approximate solution, defined as follows.

Definition 1 (ϵ -approximate solution and SFO). ϵ approximate solution by a stochastic algorithm is the output x with expected square norm of its gradient less than ϵ^2 , i.e. $\mathbb{E} \| \operatorname{grad} F(x) \|^2 \leq \epsilon^2$. One stochastic first-order oracle (SFO) outputs a stochastic gradient $grad f(x, \omega)$ given inputs x and ω drawn from Ω (Ghadimi and Lan 2013).

Algorithm 1 Riemannian SRM

- 1: **Input:** Step size η_t , recursive momentum parameter ρ_t , Initial point x_1 .
- 2: Compute $d_1 = \operatorname{grad} f_{\mathcal{S}_1}(x_1)$.
- 3: for t = 1, ..., T do
- 4:
- Update $x_{t+1} = R_{x_t}(-\eta_t d_t)$. Compute $d_{t+1} = \operatorname{grad} f_{\mathcal{S}_{t+1}}(x_{t+1}) + (1 \rho_{t+1})\mathcal{T}_{x_t}^{x_{t+1}}(d_t \operatorname{grad} f_{\mathcal{S}_{t+1}}(x_t))$. 5:

7: **Output:** \tilde{x} uniformly chosen at random from $\{x_t\}_{t=1}^T$.

Algorithms 3

RSGD, variance reduction and momentum

Riemannian stochastic gradient makes the following retraction update: $x_{t+1} = R_{x_t}(-\eta_t \operatorname{grad} f_{\mathcal{S}_t}(x_t))$. This allows updates to follow the negative gradient direction while staying on the manifold. Variance reduction techniques utilize past gradient information to construct a modified gradient estimator with decreasing variance. In particular, the recursive gradient estimator in RSRG/RSPIDER achieves the optimal rate of $\mathcal{O}(\epsilon^{-3})$. That is, for each outer loop, a large batch gradient is computed as $d_0 = \operatorname{grad} f_{\mathcal{S}_0}(x_0)$, where $|\mathcal{S}_0|$ is set to n under finite-sum setting and $\mathcal{O}(\epsilon^{-2})$ under online setting. Within each inner iteration, stochastic gradient is corrected recursively based on its previous iterate:

$$d_t = \operatorname{grad} f_{\mathcal{S}_t}(x_t) - \mathcal{T}_{x_{t-1}}^{x_t}(\operatorname{grad} f_{\mathcal{S}_t}(x_{t-1}) - d_{t-1}), \quad (2)$$

where vector transport $\mathcal{T}_{x_{t-1}}^{x_t}$ is necessary to relate gradients on disjoint tangent spaces. To achieve the optimal complexity, mini-batch size $|S_t|$ is set to be at least $\mathcal{O}(\epsilon^{-1})$. This choice of batch size can become very large, especially when we desire more accurate solutions.

On the other hand, stochastic gradient with momentum is not new on Euclidean space (Qian 1999), while the first paper that presents such an idea on Riemannian manifold is (Roy, Mhammedi, and Harandi 2018). They simply takes a combination of current stochastic gradient and transported momentum, given as

$$d_t = \rho_t \mathcal{T}_{x_{t-1}}^{x_t} d_{t-1} + (1 - \rho_t) \operatorname{grad} f_{\mathcal{S}_t}(x_t), \qquad (3)$$

where ρ_t is commonly set to be 0.9. However, no convergence analysis is provided. This idea has then been used in generalizing Adam and AMSGrad to Riemannian optimization (Bécigneul and Ganea 2018), where they only established convergence on a product of manifolds for geodesically convex functions. Even on Euclidean space, the effectiveness of stochastic momentum over vanilla SGD has remained an open question.

Proposed RSRM

Our proposed RSRM is presented in Algorithm 1 where we make use of the recursive momentum estimator, originally introduced in (Cutkosky and Orabona 2019; Tran-Dinh et al. 2019):

$$d_t = \rho_t \operatorname{grad} f_{\mathcal{S}_t}(x_t) + (1 - \rho_t) (\operatorname{grad} f_{\mathcal{S}_t}(x_t))$$

$$-\mathcal{T}_{x_{t-1}}^{x_t} (\operatorname{grad} f_{\mathcal{S}_t}(x_{t-1}) - d_{t-1})) \tag{4}$$

$$= \operatorname{grad} f_{\mathcal{S}_t}(x_t) + (1 - \rho_t) \mathcal{T}_{x_{t-1}}^{x_t} \big(d_{t-1} - \operatorname{grad} f_{\mathcal{S}_t}(x_{t-1}) \big),$$
(5)

which hybrids stochastic gradient $\operatorname{grad} f_{\mathcal{S}_t}(x_t)$ with the recursive gradient estimator in (2) for $\rho_t \in [0, 1]$. This can be also viewed as combining momentum estimator in (3) with a scaled difference of grad $f_{\mathcal{S}_t}(x_t) - \mathcal{T}_{x_{t-1}}^{x_t} \operatorname{grad} f_{\mathcal{S}_t}(x_{t-1})$. Note that we recover vanilla RSGD when $\rho_t = 0$ and the recursive estimator in (2) when $\rho_t = 1$. As we will demonstrate in Section 4, ρ_t should be decreasing rather than fixed, thereby enabling a smooth transition from RSGD to RSRG. As a result, we do not require restarting the algorithm to achieve the optimal convergence.

Compared with algorithm designs in Euclidean versions of SRM (Cutkosky and Orabona 2019; Tran-Dinh et al. 2019), our formulation and parameter settings are largely different. Specifically, Cutkosky and Orabona (2019) further adapts the recursive momentum parameter ρ_t to the learning rate η_t where the latter itself is adapted to the norm of stochastic gradient. This is claimed to relieve the parameter tuning process. However, they reintroduce three parameters, which are even less intuitive to be tuned (even though some are fixed to a default value). As shown in Section 4, we only require tuning the initial step size η_0 and initial momentum parameter ρ_0 (where the latter can be fixed to a good default value). Furthermore, the adaptive step size requires a uniform gradient Lipschitz condition, the same as in (Kasai, Jawanpuria, and Mishra 2019) and also a uniform smoothness assumption, which is stronger than mean-sqaured smoothness in our setting. On the other hand, Tran-Dinh et al. (2019) replaces $\operatorname{grad} f_{\mathcal{S}_t}(x_t)$ in (4) with $\operatorname{grad} f_{\mathcal{B}_t}(x_t)$ where \mathcal{B}_t is independent with \mathcal{S}_t . This increases sampling complexity per iteration and also complicates its convergence analysis. In addition, they still require a large initial batch size $|S_0| = O(\epsilon^{-1})$ while our $|S_0| = O(1)$.

Convergence results 4

In this section, we prove convergence of RSRM. Define an increasing sigma-algebra $\mathcal{F}_t := \{\mathcal{S}_1, ..., \mathcal{S}_{t-1}\}$. Hence by update rules in Algorithm 1, x_t and d_{t-1} are measurable in \mathcal{F}_t . We first present a Lemma that bounds the estimation error of the recursive momentum estimator.

Lemma 1 (Estimation error bound). Suppose Assumptions 1 to 4 hold and consider Algorithm 1. Then we can bound the expected estimation error of the estimator as

<u>\</u>119

$$\begin{aligned} & \mathbb{E} \|d_{t+1} - \operatorname{grad} F(x_{t+1})\|^2 \\ & \leq (1 - \rho_{t+1})^2 \left(1 + \frac{4\eta_t^2 \tilde{L}^2}{|\mathcal{S}_{t+1}|}\right) \mathbb{E} \|d_t - \operatorname{grad} F(x_t)\|^2 \\ & + \frac{4(1 - \rho_{t+1})^2 \eta_t^2 \tilde{L}^2}{|\mathcal{S}_{t+1}|} \mathbb{E} \|\operatorname{grad} F(x_t)\|^2 + \frac{2\rho_{t+1}^2 \sigma^2}{|\mathcal{S}_{t+1}|}. \end{aligned}$$
(6)

The proof of this Lemma can be found in Supplementary material where it follows an idea similar to the bound in RSRG/RSPIDER (Han and Gao 2020). The key difference is that we further use $\mathbb{E} \|d_t\|^2 \leq 2\mathbb{E} \|d_t - \operatorname{grad} F(x_t)\|^2 +$

 $2\mathbb{E}\|\operatorname{grad} F(x_t)\|^2$ to show dependence on the full gradient. Based on the claims in (Cutkosky and Orabona 2019), ent. Based on the claims in (Cutkosky and Orabona 2019), we consider $\rho_t = \mathcal{O}(t^{-2/3})$ and $\eta_t = \mathcal{O}(t^{-1/3})$, so that $\mathbb{E} \| d_{t+1} - \operatorname{grad} F(x_{t+1}) \|^2 = \mathcal{O}(t^{-2/3} + \| \operatorname{grad} F(x_t) \|^2)$. To see this, denote $s_{t+1} = d_{t+1} - \operatorname{grad} F(x_{t+1})$. Then by noting that $(1 - \rho_t)^2 \leq 1 - \rho_t \leq 1$ and $\eta_t^2 \leq \eta_t \leq 1$, Lemma 1 suggests that $\mathbb{E} \| s_{t+1} \|^2 \leq \mathcal{O}(1 - t^{-2/3}) \mathbb{E} \| s_t \|^2 + \mathcal{O}(t^{-2/3}) \mathbb{E} \| \operatorname{grad} F(x_t) \|^2 + \mathcal{O}(t^{-4/3})$. Sim-ply setting $\mathbb{E} \| s_{t+1} \|^2 = \mathbb{E} \| s_t \|^2$ yields the result. This im-plies that $\mathbb{E} \| \operatorname{grad} F(x_t) \|^2 - \mathcal{O}(T^{-2/3})$, which matches the plies that $\mathbb{E} \| \operatorname{grad} F(x_t) \|^2 = \mathcal{O}(T^{-2/3})$, which matches the optimal rate of convergence. This claim is stated formally in the following Theorem. For simplicity, we consider $|S_t| = b$ for all t.

Theorem 1 (Convergence and complexity of RSRM). Suppose Assumptions I to 4 hold and consider Algorithm I with $\eta_t = c_{\eta}(t+1)^{-1/3}$, $\rho_t = c_{\rho}t^{-2/3}$ where $c_{\eta} \leq \frac{1}{L}$ and $c_{
ho} = (rac{10\tilde{L}^2}{b} + rac{1}{3})c_{\eta}^2$. Then we have

$$\begin{split} \mathbb{E} \| \operatorname{grad} F(\tilde{x}) \|^2 &= \frac{1}{T} \sum_{t=1}^T \mathbb{E} \| \operatorname{grad} F(x_t) \|^2 \\ &\leq \mathcal{O}(\frac{M}{T^{2/3}}) = \tilde{\mathcal{O}}(\frac{1}{T^{2/3}}) \end{split}$$

where $M := (6\Delta + \frac{\sigma^2}{2\tilde{L}^2} + \frac{\sigma^2 \ln(T+1)}{\tilde{L}^2})/c_{\eta}$. To achieve ϵ -approximate solution, we require an SFO complexity of $\tilde{\mathcal{O}}(\epsilon^{-3}).$

Proof of Theorem 1 is included in Supplementary material. The proof idea is similar to (Cutkosky and Orabona 2019) where we construct a Lyapunov function $R_t := \mathbb{E}[F(x_t)] + \frac{C}{\eta_{t-1}} \mathbb{E} ||d_t - \operatorname{grad} F(x_t)||^2$ with $C = \frac{b}{12\tilde{L}^2}$. Theorem 1 claims that RSRM achieves a near-optimal complexity of $\tilde{\mathcal{O}}(\epsilon^{-3})$ with one-sample batch, i.e. $b = \mathcal{O}(1)$. And specifically under noiseless case where $\sigma^2 = 0$, we can further improve this result to the lower bound complexity $\mathcal{O}(\epsilon^{-3})$. One final remark can be made that our step size decays at a rate of $\mathcal{O}(t^{-1/3})$, which is slower compared to the SGD-based rate of $\mathcal{O}(t^{-1/2})$. This step size sequence is crucial for achieving the faster convergence, coupled with gradually reduced variance.

Experiments 5

In this section, we compare our proposed RSRM with other one-sample online methods, which are described as follows. The benchmark is the standard stochastic gradient method (RSGD) (Bonnabel 2013). We also consider cSGD-M and cRMSProp (Roy, Mhammedi, and Harandi 2018) where past gradients are transported by vector transport operator. For cRMSProp, we do not project and vector-transport its adaptation term, which is an element-wise square of stochastic gradient. Instead, we treat it as an element in the ambient Euclidean space and therefore we only project the resulting scaled gradient after applying this term. This modification turns out to yield significantly better convergence compared to its original design. Also we compare with RAMSGRAD (Bécigneul and Ganea 2018), which is proposed for a product of manifolds. We thus modify the gradient momentum

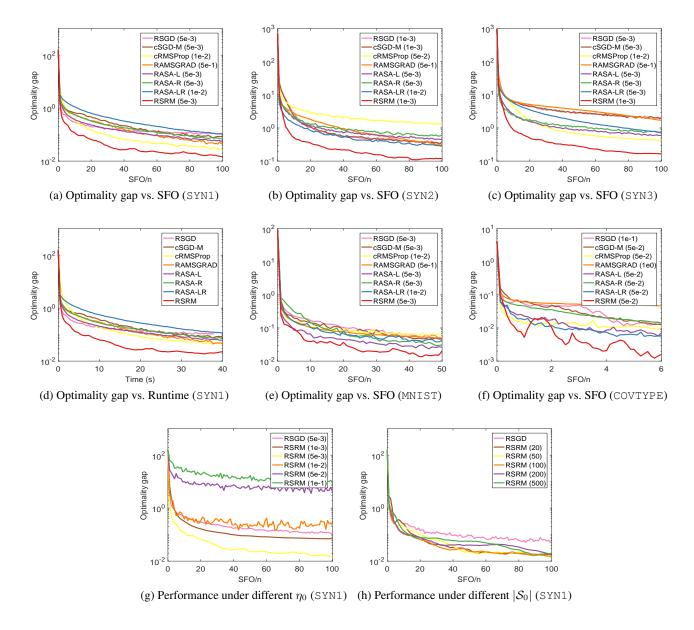
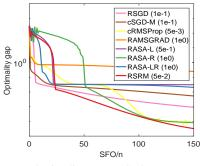


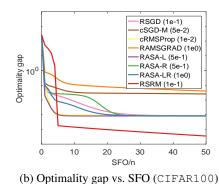
Figure 1: PCA problems on Grassmann manifold

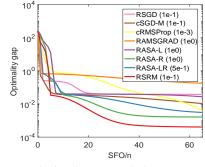
similar as in (Roy, Mhammedi, and Harandi 2018) while accumulating square norm of gradient instead of element-wise square. Hence, it only adapts the step size rather than the gradient. Finally, we consider RASA (Kasai, Jawanpuria, and Mishra 2019) that adapts column and row subspaces of matrix manifolds. We similarly label its variants as RASA-L, RASA-R and RASA-LR to respectively represent adapting row (left) subspace, column (right) subspace and both.

All methods start with the same initialization and are terminated when the maximum iteration number is reached. For competing methods, we consider a square-root decaying step size $\eta_t = \eta_0/\sqrt{t}$, which is suggested in (Kasai, Jawanpuria, and Mishra 2019). We set the parameters of RSRM according to the theory, which is $\eta_t = \eta_0/t^{1/3}$ and $\rho_t = \rho_0/t^{2/3}$. A default value of $\rho_0 = 0.1$ provides good empirical performance. For all methods, η_0 are selected from $\{1, 0.5, 0.1, ..., 0.005, 0.001\}$. The gradient momentum parameter in cSGD-M and RAMSGRAD is set to be 0.999 and the adaptation momentum parameter in cRM-SProp, RAMSGRAD and RASA is set to be 0.9. We choose a mini-batch size of 5 for RSRM and 10 for algorithms excluding RSRM. Hence, the per-iteration cost of gradient evaluation is identical across methods. The initial batch size for RSRM is fixed to be 100 (except for the problem of ICA where it is set to be 200). All algorithms are coded in Matlab compatible to ManOpt toolbox (Boumal et al. 2014) and



(a) Optimality gap vs. SFO (YALEB)





(c) Optimality gap vs. SFO (COIL100)

Figure 2: ICA problems on Stiefel manifold

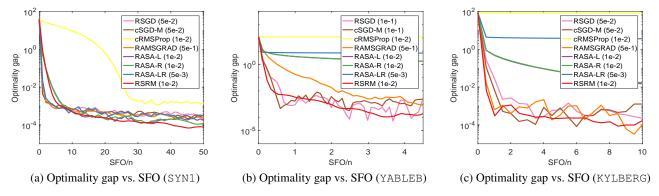


Figure 3: RC problems on SPD manifold

results are reported on a i5-8600 3.1GHz CPU processor.

We consider principal component analysis (PCA) on Grassmann manifold, joint diagonalization of independent component analysis (ICA) on Stiefel manifold and computing Riemannian centroid (RC) on SPD manifold. Stiefel manifold $St(r, d) = \{ \mathbf{X} \in \mathbb{R}^{d \times r} : \mathbf{X}^T \mathbf{X} = \mathbf{I}_r \}$ is defined as the set of $d \times r$ column orthonormal matrices, which is a natural embedded submanifold of $\mathbb{R}^{d \times r}$. Therefore orthogonal projection is a valid vector transport. Grassmann manifold $\mathcal{G}(r, d)$ is the set of r-dimensional subspaces in \mathbb{R}^d . One representation of Grassmann manifold is by a matrix $\mathbf{X} \in \mathbb{R}^{d \times r}$ with orthonormal columns that span the subspace. This representation is not unique. Indeed, any **XR** for $\mathbf{R} \in O(r)$ is equivalent to \mathbf{X} , where O(r) is the orthogonal group of dimension r. Hence, Grassmann manifold can be viewed as a quotient of Stiefel manifold, written as St(r, d)/O(r). Finally, SPD manifold S_{++}^d is the set of $d \times d$ symmetric positive definite matrices, which forms the interior of a convex cone embedded in $\mathbb{R}^{n(n+1)/2}$

PCA on Grassmann manifold

Consider a set of n samples, represented by $\mathbf{x}_i \in \mathbb{R}^d$, i = 1, ..., n. PCA aims to find a subspace where projection onto this subspace minimizes reconstruction error. This naturally defines a problem on Grassmann manifold, written

as $\min_{\mathbf{U}\in\mathcal{G}(r,d)} \frac{1}{n} \sum_{i=1}^{n} \|\mathbf{x}_i - \mathbf{U}\mathbf{U}^T\mathbf{x}_i\|^2$. This can be further simplified into $\min_{\mathbf{U}\in\mathcal{G}(r,d)} \frac{1}{n} \sum_{i=1}^{n} \mathbf{x}_{i}^{T} \mathbf{U} \mathbf{U}^{T} \mathbf{x}_{i}$. We first test RSRM on a baseline synthetic dataset (SYN1) with $(n, d, r) = (10^4, 10^2, 10)$. Then we increase dimension to d = 500 (SYN2) and consider a higher rank case with r = 20 (SYN3). In addition, we also consider two empirical datasets, MNIST (LeCun et al. 1998) with (n, d, r) =(60000, 784, 10) and COVTYPE from LibSVM (Chang and Lin 2011) with (n, d, r) = (581012, 54, 10). We measure the performance in optimality gap, which calculates the difference between current function value to the minimum, precalculated using Matlab function PCA. Convergence results and the best-tuned η_0 are shown in Figure 1. We find that RSRM consistently outperforms others on both synthetic datasets (Figure 1(a) to (c)) as well as on real datasets (Figure 1(e) and (f)). It is also observed that on 'easy' datasets, such as SYN1 and SYN2, adaptive methods perform similarly compared with well-tuned SGD. Figure 1(d) further illustrates the convergence behaviour against runtime where RSRM still maintains its superiority due to high per-iteration efficiency. Indeed, compared to SGD, RSRM only needs one extra vector transport operation, which can be as efficient as orthogonal projection for both Grassmann and Stiefel manifold. Other methods, such as cRMSProp, may further require

large matrix computations for adaptation. In addition, Figure 1(g) and (h) illustrates how convergence performance of RSRM varies under different choices of initial step size and batch size. It is noticed that RSRM with $\eta_0 = 0.005, 0.001$ outperforms best-tuned SGD. Also, RSRM seems to be insensitive to the initial batch size and surprisingly, larger batch size provides no benefit for its convergence under this problem.

ICA on Stiefel manifold

Independent component analysis (or blind source separation) aims to recover underlying components of observed multivariate data by assuming mutual independence of source signals. Joint diagonalization is a useful preprocessing step that searches for a pseudo-orthogonal matrix (i.e. Stiefel matrix) (Theis, Cason, and Absil 2009) by solving $\min_{\mathbf{U}\in St(r,d)} -\frac{1}{n}\sum_{i=1}^{n} \|\text{diag}(\mathbf{U}^T\mathbf{X}_i\mathbf{U})\|_F^2$ with $diag(\mathbf{A})$ returning diagonal elements of matrix \mathbf{A} . The symmetric matrices $\mathbf{X}_i \in \mathbb{R}^{d \times d}$ can be time-lagged covariance matrices (Belouchrani et al. 1997) or cumulant matrices (Cardoso 1999) constructed from the observed signals. We consider three image datasets described as follows. YALEB (Wright et al. 2008) collects n = 2414 face images taken from various lighting environments. CIFAR100 (Krizhevsky, Hinton, and others 2009) contains n = 60000images of 100 objects and COIL100 (Nene et al.) is made up of n = 7200 images from 100 classes. To construct covariance representations from these datasets, we first downsize each image to 32×32 before applying Gabor-based kernel to extract Gabor features. Then the feature information is fused in a region covariance descriptors of size 43×43 . We choose r = d = 43 for all problems and the results are presented in Figure 2. The optimal solution is obtained by running RSRM for sufficiently long. Similarly, we find that RSRM, although showing slow progress at the initial epochs, quickly converges to a lower value compared with others. This is mainly attributed to its variance reduction nature.

RC on SPD manifold

Computing Riemannian centroid on SPD manifold S_{++}^d are fundamental in many computer vision tasks, including object detection (Jayasumana et al. 2015), texture classification (Faraki, Harandi, and Porikli 2015) and particularly medical imaging (Cheng, Salehian, and Vemuri 2012). The problem concerns finding a mean representation of a set of SPD matrices, $\mathbf{X}_i \in \mathbb{R}^{d \times d}$. Among the many Riemannian metrics, Affine Invariant Riemannian Metric (AIRM) is most widely used to measure the closeness between SPD matrices. This induces a geodesic distance on SPD manifold, given by $d^2(\mathbf{X}_1, \mathbf{X}_2) = \|\log(\mathbf{X}_1^{-1/2}X_2\mathbf{X}_1^{-1/2})\|_F^2$ where $\log(\cdot)$ is the principal matrix logarithm. Riemannian centroid with respect to this distance is obtained by solving $\min_{\mathbf{C}\in S_{++}^d} \frac{1}{n} \sum_{i=1}^n d^2(\mathbf{C}, \mathbf{X}_i)$. We first consider a simulated dataset consisting of n = 5000 SPD matrices in $\mathbb{R}^{10\times 10}$, each with a condition number of 20. Then we test our methods on YALEB face dataset (Wright et al. 2008) and KYLBERG (Kylberg 2014) dataset that consists of n = 4480 texture images of 28 classes. For each pixel, we generate a 5-dimensional feature vector (d = 5), including pixel intensity, first- and second-order gradients. Subsequently, the covariance representation is similarly constructed for each image. Convergence results are shown in Figure 3 where the optimal solutions are calculated by Riemannian Barzilai-Borwein algorithm (Iannazzo and Porcelli 2018). By examining the figures, we also verify superiority of RSRM where it enjoys a more stable convergence due to variance reduction and sometimes converges to a lower objective value, as shown in Figure 3(a) and (b). For the two real datasets, cRMSProp and RASA fails to perform comparably.

6 Conclusion

In this paper, we develop a one-sample online method that achieves the state-of-the-art lower bound complexity up to a logarithmic factor. This improves on SGD-based adaptive methods by a factor of $\tilde{\mathcal{O}}(\epsilon^{-1})$. In particular, we use the stochastic recursive momentum estimator that only requires $\mathcal{O}(1)$ per-iteration gradient computation and achieves variance reduction without restarting the algorithm with a large batch gradient. Our experiment findings confirm the superiority of our proposed algorithm.

References

- [Arjevani et al. 2019] Arjevani, Y.; Carmon, Y.; Duchi, J. C.; Foster, D. J.; Srebro, N.; and Woodworth, B. 2019. Lower bounds for non-convex stochastic optimization. *arXiv preprint arXiv:1912.02365*.
- [Bécigneul and Ganea 2018] Bécigneul, G., and Ganea, O.-E. 2018. Riemannian adaptive optimization methods. *arXiv preprint arXiv:1810.00760*.
- [Belouchrani et al. 1997] Belouchrani, A.; Abed-Meraim, K.; Cardoso, J.-F.; and Moulines, E. 1997. A blind source separation technique using second-order statistics. *IEEE Transactions on Signal Processing* 45(2):434–444.
- [Bonnabel 2013] Bonnabel, S. 2013. Stochastic gradient descent on riemannian manifolds. *IEEE Transactions on Automatic Control* 58(9):2217–2229.
- [Boumal and Absil 2011] Boumal, N., and Absil, P.-a. 2011. RTRMC: A Riemannian trust-region method for low-rank matrix completion. In *Advances in neural information processing systems*, 406–414.
- [Boumal et al. 2014] Boumal, N.; Mishra, B.; Absil, P.-A.; and Sepulchre, R. 2014. Manopt, a Matlab toolbox for optimization on manifolds. *The Journal of Machine Learning Research* 15(1):1455–1459.
- [Cardoso 1999] Cardoso, J.-F. 1999. High-order contrasts for independent component analysis. *Neural Computation* 11(1):157–192.
- [Chang and Lin 2011] Chang, C.-C., and Lin, C.-J. 2011. LIBSVM: A library for support vector machines. *ACM Transactions on Intelligent Systems and Technology* 2(3):1– 27.
- [Cheng, Salehian, and Vemuri 2012] Cheng, G.; Salehian, H.; and Vemuri, B. C. 2012. Efficient recursive algorithms

for computing the mean diffusion tensor and applications to dti segmentation. In *European Conference on Computer Vision*, 390–401. Springer.

- [Cutkosky and Orabona 2019] Cutkosky, A., and Orabona, F. 2019. Momentum-based variance reduction in nonconvex sgd. In *Advances in Neural Information Processing Systems*, 15236–15245.
- [Duchi, Hazan, and Singer 2011] Duchi, J.; Hazan, E.; and Singer, Y. 2011. Adaptive subgradient methods for online learning and stochastic optimization. *Journal of machine learning research* 12(7).
- [Faraki, Harandi, and Porikli 2015] Faraki, M.; Harandi, M. T.; and Porikli, F. 2015. Material classification on symmetric positive definite manifolds. In *IEEE Winter Conference on Applications of Computer Vision*, 749–756. IEEE.
- [Farid and Adelson 1999] Farid, H., and Adelson, E. H. 1999. Separating reflections from images by use of independent component analysis. *JOSA A* 16(9):2136–2145.
- [Ghadimi and Lan 2013] Ghadimi, S., and Lan, G. 2013. Stochastic first-and zeroth-order methods for nonconvex stochastic programming. *SIAM Journal on Optimization* 23(4):2341–2368.
- [Han and Gao 2020] Han, A., and Gao, J. 2020. Variance reduction for riemannian non-convex optimization with batch size adaptation. *arXiv preprint arXiv:2007.01494*.
- [Hosseini and Sra 2017] Hosseini, R., and Sra, S. 2017. An alternative to em for Gaussian mixture models: Batch and stochastic Riemannian optimization. *arXiv preprint arXiv:1706.03267*.
- [Iannazzo and Porcelli 2018] Iannazzo, B., and Porcelli, M. 2018. The Riemannian Barzilai–Borwein method with non-monotone line search and the matrix geometric mean computation. *IMA Journal of Numerical Analysis* 38(1):495–517.
- [Jayasumana et al. 2015] Jayasumana, S.; Hartley, R.; Salzmann, M.; Li, H.; and Harandi, M. 2015. Kernel methods on Riemannian manifolds with Gaussian RBF kernels. *IEEE Transactions on Pattern Analysis and Machine Intelligence* 37(12):2464–2477.
- [Kasai, Jawanpuria, and Mishra 2019] Kasai, H.; Jawanpuria, P.; and Mishra, B. 2019. Riemannian adaptive stochastic gradient algorithms on matrix manifolds. *arXiv preprint arXiv:1902.01144*.
- [Kasai, Sato, and Mishra 2018] Kasai, H.; Sato, H.; and Mishra, B. 2018. Riemannian stochastic recursive gradient algorithm. In *International Conference on Machine Learning*, 2516–2524.
- [Kingma and Ba 2014] Kingma, D. P., and Ba, J. 2014. Adam: A method for stochastic optimization. *arXiv preprint arXiv:1412.6980*.
- [Krizhevsky, Hinton, and others 2009] Krizhevsky, A.; Hinton, G.; et al. 2009. Learning multiple layers of features from tiny images.
- [Kylberg 2014] Kylberg, G. 2014. The kylberg texture dataset v. 1.0. external report (blue series) 35, centre for

image analysis, swedish university of agricultural sciences and uppsala university, uppsala, sweden (2011). URL http://www.cb. uu. se/gustaf/texture.

- [LeCun et al. 1998] LeCun, Y.; Bottou, L.; Bengio, Y.; and Haffner, P. 1998. Gradient-based learning applied to document recognition. *Proceedings of the IEEE* 86(11):2278–2324.
- [Li, Fuxin, and Todorovic 2020] Li, J.; Fuxin, L.; and Todorovic, S. 2020. Efficient Riemannian optimization on the Stiefel manifold via the Cayley transform. *arXiv preprint arXiv:2002.01113*.
- [Nene et al.] Nene, S. A.; Nayar, S. K.; Murase, H.; et al. Columbia object image library (coil-100).
- [Qian 1999] Qian, N. 1999. On the momentum term in gradient descent learning algorithms. *Neural networks* 12(1):145–151.
- [Robbins and Monro 1951] Robbins, H., and Monro, S. 1951. A stochastic approximation method. *The Annals of Mathematical Statistics* 400–407.
- [Roy, Mhammedi, and Harandi 2018] Roy, S. K.; Mhammedi, Z.; and Harandi, M. 2018. Geometry aware constrained optimization techniques for deep learning. In *Proceedings of the IEEE Conference on Computer Vision and Pattern Recognition*, 4460–4469.
- [Sato, Kasai, and Mishra 2019] Sato, H.; Kasai, H.; and Mishra, B. 2019. Riemannian stochastic variance reduced gradient algorithm with retraction and vector transport. *SIAM Journal on Optimization* 29(2):1444–1472.
- [Staib et al. 2019] Staib, M.; Reddi, S. J.; Kale, S.; Kumar, S.; and Sra, S. 2019. Escaping saddle points with adaptive gradient methods. *arXiv preprint arXiv:1901.09149*.
- [Theis, Cason, and Absil 2009] Theis, F. J.; Cason, T. P.; and Absil, P.-A. 2009. Soft dimension reduction for ica by joint diagonalization on the stiefel manifold. In *International Conference on Independent Component Analysis and Signal Separation*, 354–361. Springer.
- [Tieleman and Hinton 2012] Tieleman, T., and Hinton, G. 2012. Lecture 6.5-rmsprop: Divide the gradient by a running average of its recent magnitude. *COURSERA: Neural networks for machine learning* 4(2):26–31.
- [Tran-Dinh et al. 2019] Tran-Dinh, Q.; Pham, N. H.; Phan, D. T.; and Nguyen, L. M. 2019. Hybrid stochastic gradient descent algorithms for stochastic nonconvex optimization. *arXiv preprint arXiv:1905.05920*.
- [Wright et al. 2008] Wright, J.; Yang, A. Y.; Ganesh, A.; Sastry, S. S.; and Ma, Y. 2008. Robust face recognition via sparse representation. *IEEE Transactions on Pattern Analysis and Machine Intelligence* 31(2):210–227.
- [Zhang, Reddi, and Sra 2016] Zhang, H.; Reddi, S. J.; and Sra, S. 2016. Riemannian SVRG: Fast stochastic optimization on Riemannian manifolds. In *Advances in Neural Information Processing Systems*, 4592–4600.
- [Zhang, Zhang, and Sra 2018] Zhang, J.; Zhang, H.; and Sra, S. 2018. R-spider: A fast riemannian stochastic optimization algorithm with curvature independent rate. *arXiv preprint arXiv:1811.04194*.

[Zhou et al. 2019] Zhou, P.; Yuan, X.; Yan, S.; and Feng, J. 2019. Faster first-order methods for stochastic non-convex optimization on Riemannian manifolds. *IEEE Transactions on Pattern Analysis and Machine Intelligence*.

A Proof of Lemma 1

Proof. By definition of \mathcal{F}_t , we have $\mathbb{E} \| d_t - \operatorname{grad} F(x_t) \|^2 = \mathbb{E} [\mathbb{E} [\| d_t - \operatorname{grad} F(x_t) \|^2 |\mathcal{F}_t]]$. Then

$$\begin{split} \mathbb{E}[\|d_{t} - \operatorname{grad}F(x_{t})\|^{2}|\mathcal{F}_{t}] \\ &= \mathbb{E}[\|(1 - \rho_{t})\mathcal{T}_{x_{t-1}}^{x_{t}}(d_{t-1} - \operatorname{grad}f_{S_{t}}(x_{t-1})) + \operatorname{grad}f_{S_{t}}(x_{t}) - \operatorname{grad}F(x_{t})\|^{2}|\mathcal{F}_{t}] \\ &= \mathbb{E}[\|(1 - \rho_{t})\mathcal{T}_{x_{t-1}}^{x_{t}}d_{t-1} + \operatorname{grad}f_{S_{t}}(x_{t}) - \mathcal{T}_{x_{t-1}}^{x_{t}}\operatorname{grad}f_{S_{t}}(x_{t-1})) + \rho_{t}\operatorname{grad}f_{S_{t}}(x_{t}) - \operatorname{grad}F(x_{t}))\|^{2}|\mathcal{F}_{t}] \\ &= \mathbb{E}[\|(1 - \rho_{t})\mathcal{T}_{x_{t-1}}^{x_{t-1}}d_{t-1} - \operatorname{grad}F(x_{t-1})) + \rho_{t}(\operatorname{grad}f_{S_{t}}(x_{t}) - \operatorname{grad}F(x_{t})) \\ &+ (1 - \rho_{t})(\operatorname{grad}f_{S_{t}}(x_{t}) - \mathcal{T}_{x_{t-1}}^{x_{t}}\operatorname{grad}f_{S_{t}}(x_{t-1}) + \mathcal{T}_{x_{t-1}}^{x_{t}}\operatorname{grad}F(x_{t-1}) - \operatorname{grad}F(x_{t}))\|^{2}|\mathcal{F}_{t}] \\ &= (1 - \rho_{t})^{2}\|d_{t-1} - \operatorname{grad}F(x_{t-1})\|^{2} + \mathbb{E}[\|\rho_{t}(\operatorname{grad}f_{S_{t}}(x_{t}) - \operatorname{grad}F(x_{t}))\|^{2}|\mathcal{F}_{t}] \\ &\leq (1 - \rho_{t})^{2}\|d_{t-1} - \operatorname{grad}F(x_{t-1})\|^{2} + 2\rho_{t}^{2}\mathbb{E}[\|\operatorname{grad}f_{S_{t}}(x_{t}) - \operatorname{grad}F(x_{t-1})|^{2}|\mathcal{F}_{t}] \\ &\leq (1 - \rho_{t})^{2}\|d_{t-1} - \operatorname{grad}F(x_{t-1})\|^{2} + 2\rho_{t}^{2}\mathbb{E}[\|\operatorname{grad}f_{S_{t}}(x_{t}) - \operatorname{grad}F(x_{t-1})|^{2}|\mathcal{F}_{t}] \\ &\leq (1 - \rho_{t})^{2}\|d_{t-1} - \operatorname{grad}F(x_{t-1})\|^{2} + 2\rho_{t}^{2}\mathbb{E}[\|\operatorname{grad}f_{S_{t}}(x_{t}) - \operatorname{grad}F(x_{t})\|^{2}|\mathcal{F}_{t}] \\ &= (1 - \rho_{t})^{2}\|d_{t-1} - \operatorname{grad}F(x_{t-1})\|^{2} + \frac{2\rho_{t}^{2}}{|\mathcal{S}_{t}|}\mathbb{E}_{\omega}\|\operatorname{grad}f(x_{t},\omega) - \operatorname{grad}F(x_{t})\|^{2}|\mathcal{F}_{t}] \\ &= (1 - \rho_{t})^{2}\|d_{t-1} - \operatorname{grad}F(x_{t-1})\|^{2} + \frac{2\rho_{t}^{2}}{|\mathcal{S}_{t}|}\mathbb{E}_{\omega}\|\operatorname{grad}f(x_{t},\omega) - \operatorname{grad}F(x_{t})\|^{2} + \frac{2(1 - \rho_{t})^{2}}{|\mathcal{S}_{t}|}\mathbb{E}_{\omega}\|\operatorname{grad}f(x_{t},\omega) \\ &- \mathcal{T}_{x_{t-1}}^{x_{t}}\operatorname{grad}f(x_{t-1},\omega)\|^{2} \\ &\leq (1 - \rho_{t})^{2}\|d_{t-1} - \operatorname{grad}F(x_{t-1})\|^{2} + \frac{2\rho_{t}^{2}}{|\mathcal{S}_{t}|}\mathbb{E}_{\omega}\|\operatorname{grad}f(x_{t},\omega) - \operatorname{grad}F(x_{t})\|^{2} + \frac{2(1 - \rho_{t})^{2}}{|\mathcal{S}_{t}|}\|d_{t-1}\|^{2} \\ &\leq (1 - \rho_{t})^{2}(1 + \frac{4\eta_{t-1}^{2}\tilde{L}}) \|d_{t-1} - \operatorname{grad}F(x_{t-1})\|^{2} + \frac{4(1 - \rho_{t})^{2}\eta_{t-1}^{2}\tilde{L}}{|\mathcal{S}_{t}|}\|\operatorname{grad}F(x_{t-1})\|^{2} + \frac{2\rho_{t}^{2}\sigma^{2}}{|\mathcal{S}_{t}|}. \end{split}$$

where the last equality uses isometry property of vector transport $\mathcal{T}_{x_{t-1}}^{x_t}$ and the fact that it is measurable in \mathcal{F}_t . Also, we use the unbiasedness of stochastic gradient $\operatorname{grad} f_{\mathcal{S}_t}(x_t)$. The first and last inequalities follow from $||a+b||^2 \leq 2||a||^2 + 2||b||^2$. The second inequality applies $\mathbb{E}||x-\mathbb{E}[x]||^2 \leq \mathbb{E}||x||^2$ for random variable x. The second last inequality follows from Assumptions 2 and 4. By taking full expectation, we obtain the desired result.

B Proof of Theorem 1

Proof. By retraction L smoothness of F, we have

$$F(x_{t+1}) \leq F(x_t) - \langle \operatorname{grad} F(x_t), \eta_t d_t \rangle + \frac{\eta_t^2 L}{2} \| d_t \|^2$$

$$= F(x_t) - \frac{\eta_t}{2} \| \operatorname{grad} F(x_t) \|^2 - \frac{\eta_t}{2} \| d_t \|^2 + \frac{\eta_t}{2} \| d_t - \operatorname{grad} F(x_t) \|^2 + \frac{L\eta_t^2}{2} \| d_t \|^2$$

$$= F(x_t) - \frac{\eta_t}{2} \| \operatorname{grad} F(x_t) \|^2 + \frac{\eta_t}{2} \| d_t - \operatorname{grad} F(x_t) \|^2 - (\frac{\eta_t}{2} - \frac{L\eta_t^2}{2}) \| d_t \|^2$$

$$\leq F(x_t) - \frac{\eta_t}{2} \| \operatorname{grad} F(x_t) \|^2 + \frac{\eta_t}{2} \| d_t - \operatorname{grad} F(x_t) \|^2, \qquad (8)$$

where for the last inequality we choose $\eta_t \leq \frac{1}{L}$. Given $\eta_t = c_\eta (t+1)^{-1/3}$, we can ensure this condition by requiring $c_\eta \leq \frac{1}{L}$. Given the choice that $\eta_t = c_\eta (t+1)^{-1/3}$, $\rho_t = c_\rho t^{-2/3}$, $|\mathcal{S}_t| = b$ for all t, we construct a Lyapunov function

$$R_t := \mathbb{E}[F(x_t)] + \frac{C}{\eta_{t-1}} \mathbb{E} \|d_t - \operatorname{grad} F(x_t)\|^2,$$
(9)

for some constant C > 0. Denote estimation error as $s_t = d_t - \operatorname{grad} F(x_t)$. Then we can bound the scaled difference between two consecutive estimation error as

$$\frac{\mathbb{E}\|s_{t+1}\|^{2}}{\eta_{t}} - \frac{\mathbb{E}\|s_{t}\|^{2}}{\eta_{t-1}} \leq \frac{(1-\rho_{t+1})^{2}\left(1+\frac{4\eta_{t}^{2}\tilde{L}^{2}}{b}\right)\mathbb{E}\|s_{t}\|^{2} + \frac{4(1-\rho_{t+1})^{2}\eta_{t}^{2}\tilde{L}^{2}}{b}\mathbb{E}\|\operatorname{grad}F(x_{t})\|^{2} + \frac{2\rho_{t+1}^{2}\sigma^{2}}{b} - \frac{\mathbb{E}\|s_{t}\|^{2}}{\eta_{t-1}}$$

$$= \left(\frac{1}{\eta_{t}}(1-\rho_{t+1})^{2}\left(1+\frac{4\eta_{t}^{2}\tilde{L}^{2}}{b}\right) - \frac{1}{\eta_{t-1}}\right)\mathbb{E}\|s_{t}\|^{2} + \frac{4(1-\rho_{t+1})^{2}\eta_{t}\tilde{L}^{2}}{b}\mathbb{E}\|\operatorname{grad}F(x_{t})\|^{2} + \frac{2\rho_{t+1}^{2}\sigma^{2}}{b\eta_{t}}$$

$$\leq \left(\frac{1}{\eta_{t}} - \frac{1}{\eta_{t-1}} + \frac{4\eta_{t}\tilde{L}^{2}}{b} - \frac{\rho_{t+1}}{\eta_{t}}\right)\mathbb{E}\|s_{t}\|^{2} + \frac{4\eta_{t}\tilde{L}^{2}}{b}\mathbb{E}\|\operatorname{grad}F(x_{t})\|^{2} + \frac{2\sigma^{2}}{b(t+1)},$$
(10)

where the second inequality uses the fact that $(1 - \rho_{t+1})^2 \le 1 - \rho_{t+1} \le 1$. Next we bound the first and third terms as follows. The third term $\sum_{t=1}^{T} \frac{2\sigma^2}{b(t+1)} \le \frac{2\sigma^2 \ln(T+1)}{b}$ from the bound on Harmonic series. Now we bound the first term. Consider the convex function $h(x) := x^{1/3}$. By first order characterization, $h(x+1) \le h(x) + h'(x) = x^{1/3} + \frac{1}{3}x^{-2/3}$. Therefore, we have $1/\eta_t - 1/\eta_{t-1} \le \frac{c_\eta}{3}t^{-2/3} \le \frac{c_\eta}{3}(t+1)^{-1/3} = \frac{\eta_t}{3}$, where we can easily verify that $t^{-2/3} \le (t+1)^{-1/3}$ for $t \ge 2$. Also given that $\frac{\rho_{t+1}}{\eta_t} = (\frac{10\tilde{L}^2}{b} + \frac{1}{3})c_\eta(t+1)^{-1/3} = (\frac{10\tilde{L}^2}{b} + \frac{1}{3})\eta_t$ by the choice that $c_\rho/c_\eta = (\frac{10\tilde{L}^2}{b} + \frac{1}{3})c_\eta$. Therefore,

$$\frac{1}{\eta_t} - \frac{1}{\eta_{t-1}} + \frac{4\eta_t \tilde{L}^2}{b} - \frac{\rho_{t+1}}{\eta_t} \le \frac{\eta_t}{3} + \frac{4\eta_t \tilde{L}^2}{b} - (\frac{10\tilde{L}^2}{b} + \frac{1}{3})\eta_t = -\frac{6\tilde{L}^2\eta_t}{b}.$$
(11)

Then substituting this results in (10) gives

$$\sum_{t=1}^{T} \left(\frac{\mathbb{E} \|s_{t+1}\|^2}{\eta_t} - \frac{\mathbb{E} \|s_t\|^2}{\eta_{t-1}} \right) \le -\frac{6\tilde{L}^2}{b} \sum_{t=1}^{T} \eta_t \mathbb{E} \|s_t\|^2 + \frac{4\tilde{L}^2}{b} \sum_{t=1}^{T} \eta_t \mathbb{E} \|\operatorname{grad} F(x_t)\|^2 + \frac{2\sigma^2 \ln(T+1)}{b}.$$
(12)

Now choose $C = \frac{b}{12\tilde{L}^2}$. Then we have

$$R_{t+1} - R_t = \mathbb{E}[F(x_{t+1}) - F(x_t)] + \mathbb{E}[\frac{b}{12\tilde{L}^2\eta_t}\mathbb{E}\|s_{t+1}\|^2 - \frac{b}{12\tilde{L}^2\eta_{t-1}}\mathbb{E}\|s_t\|^2]$$

$$\leq -\frac{\eta_t}{2}\mathbb{E}\|\operatorname{grad}F(x_t)\|^2 + \frac{\eta_t}{2}\mathbb{E}\|s_t\|^2 + \mathbb{E}[\frac{b}{12\tilde{L}^2\eta_t}\mathbb{E}\|s_{t+1}\|^2 - \frac{b}{12\tilde{L}^2\eta_{t-1}}\mathbb{E}\|s_t\|^2].$$
(13)

Telescoping this result from t = 1, ..., T gives

$$R_{T+1} - R_1 \leq -\sum_{t=1}^T \frac{\eta_t}{2} \mathbb{E} \| \operatorname{grad} F(x_t) \|^2 + \sum_{t=1}^T \frac{\eta_t}{2} \mathbb{E} \| s_t \|^2 - \sum_{t=1}^T \frac{\eta_t}{2} \mathbb{E} \| s_t \|^2 + \sum_{t=1}^T \frac{\eta_t}{3} \mathbb{E} \| \operatorname{grad} F(x_t) \|^2 + \frac{\sigma^2 \ln(T+1)}{6\tilde{L}^2} = -\sum_{t=1}^T \frac{\eta_t}{6} \mathbb{E} \| \operatorname{grad} F(x_t) \|^2 + \frac{\sigma^2 \ln(T+1)}{6\tilde{L}^2}.$$
(14)

Given η_t is a decreasing sequence, we have $\sum_{t=1}^T \frac{\eta_t}{6} \mathbb{E} \| \operatorname{grad} F(x_t) \|^2 \ge \frac{\eta_T}{6} \sum_{t=1}^T \mathbb{E} \| \operatorname{grad} F(x_t) \|^2$. Therefore, we obtain

$$\frac{1}{T} \sum_{t=1}^{T} \mathbb{E} \| \operatorname{grad} F(x_t) \|^2 \leq \frac{6(R_1 - R_{T+1}) + \frac{\sigma^2 \ln(T+1)}{\tilde{L}^2}}{\eta_T T} \leq \frac{6F(x_1) - 6\mathbb{E}[F(x_{T+1})] + \frac{b}{2\tilde{L}^2} \mathbb{E} \| d_1 - \operatorname{grad} F(x_t) \|^2 + \frac{\sigma^2 \ln(T+1)}{\tilde{L}^2}}{c_\eta (T+1)^{-1/3} T} \\
\leq \frac{6\Delta + \frac{\sigma^2}{2\tilde{L}^2} + \frac{\sigma^2 \ln(T+1)}{\tilde{L}^2}}{c_\eta T} (T+1)^{1/3} \\
\leq \frac{6\Delta + \frac{\sigma^2}{2\tilde{L}^2} + \frac{\sigma^2 \ln(T+1)}{\tilde{L}^2}}{c_\eta T} (T^{1/3} + 1) = \frac{M}{T^{2/3}} + \frac{M}{T} = \tilde{\mathcal{O}}(\frac{1}{T^{2/3}}),$$
(15)

where we use the fact that $(a+b)^{1/3} \leq a^{1/3} + b^{1/3}$ and $M := (6\Delta + \frac{\sigma^2}{2\tilde{L}^2} + \frac{\sigma^2 \ln(T+1)}{\tilde{L}^2})/c_\eta$. Hence to achieve ϵ -approximate solution, we require $\mathbb{E}\|\operatorname{grad} F(\tilde{x})\|^2 = \frac{1}{T}\sum_{t=1}^T \mathbb{E}\|\operatorname{grad} F(x_t)\|^2 \leq \epsilon^2$. Hence requiring $\frac{M}{T^{2/3}} \leq \epsilon^2$ is sufficient for this purpose, which gives $\tilde{\mathcal{O}}(\epsilon^{-3})$

C Additional experiment results

Optimality gap against runtime

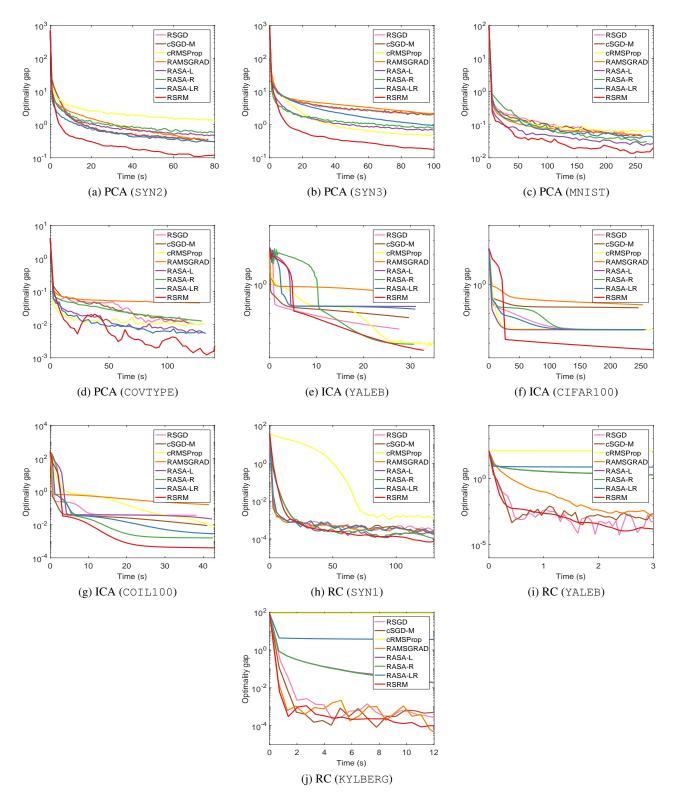


Figure 4: Optimality gap against runtime for all problems