Hierarchical Bi-Directional Feature Perception Network for Person Re-Identification

Zhipu Liu

School of Microelectronics and Communication Engineering, Chongqing University Chongqing, China zpliu@cqu.edu.cn Lei Zhang* School of Microelectronics and Communication Engineering, Chongqing University Chongqing, China leizhang@cqu.edu.cn

Yang Yang

School of Computer Science and Engineering, University of Electronic Science and Technology of China Chengdu, China dlyyang@gmail.com

ABSTRACT

Previous Person Re-Identification (Re-ID) models aim to focus on the most discriminative region of an image, while its performance may be compromised when that region is missing caused by camera viewpoint changes or occlusion. To solve this issue, we propose a novel model named Hierarchical Bi-directional Feature Perception Network (HBFP-Net) to correlate multi-level information and reinforce each other. First, the correlation maps of cross-level featurepairs are modeled via low-rank bilinear pooling. Then, based on the correlation maps, Bi-directional Feature Perception (BFP) module is employed to enrich the attention regions of high-level feature, and to learn abstract and specific information in low-level feature. And then, we propose a novel end-to-end hierarchical network which integrates multi-level augmented features and inputs the augmented low- and middle-level features to following layers to retrain a new powerful network. What's more, we propose a novel trainable generalized pooling, which can dynamically select any value of all locations in feature maps to be activated. Extensive experiments implemented on the mainstream evaluation datasets including Market-1501, CUHK03 and DukeMTMC-ReID show that our method outperforms the recent SOTA Re-ID models.

CCS CONCEPTS

• Computing methodologies \rightarrow Matching; Learning to rank; Supervised learning by classification.

KEYWORDS

Person re-identification; Bi-directional Feature Perception (BFP); Generalized pooling

ACM Reference Format:

Zhipu Liu, Lei Zhang, and Yang Yang. 2020. Hierarchical Bi-Directional Feature Perception Network for Person Re-Identification. In *Proceedings* of the 28th ACM International Conference on Multimedia (MM '20), October 12–16, 2020, Seattle, WA, USA. ACM, New York, NY, USA, 9 pages. https: //doi.org/10.1145/3394171.3413689

MM '20, October 12-16, 2020, Seattle, WA, USA

© 2020 Copyright held by the owner/author(s). Publication rights licensed to ACM. ACM ISBN 978-1-4503-7988-5/20/10...\$15.00 https://doi.org/10.1145/3394171.3413689

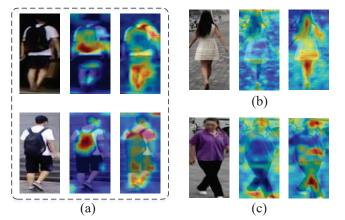


Figure 1: The visualization [50] of high- and low-level feature maps. In each example, from left to right are the original image, the visualization of original features and augmented features. (a) Images from two different identities and their visualization of high-level feature maps. (b)-(c) Two visual examples of original and augmented low-level feature maps.

1 INTRODUCTION

Person re-identification (Re-ID) aims to retrieve a query person from all the gallery images captured by different cameras without view overlap. With the explosion of Convolutional Neural Networks(CNN), lots of deep learning based methods [13, 29, 33, 36, 37, 39, 40, 51] have achieved significant breakthrough in person Re-ID task. However, due to various challenges such as misaligned, occlusion, background clutter and pose changes, this task remains an unsolved problem.

Due to the weak diversity of person Re-ID training datasets, the Re-ID models tend to focus only on the most discriminative regions of an image, while some local details and non-salient parts can be easily ignored during feature learning procedure, which may result in low-generalization of the learned features [5, 9, 10]. For example, the both images in Fig. 1 (a) carry the same style of backpack, which attract the most attention shown in the second column, while local details like shoes and trousers are ignored. The person Re-ID task suffers from many challenges such as view changes or occlusion, which may cause the attentive discriminative regions to disappear in the desired image. For example, the backpack

^{*}Corresponding author

Permission to make digital or hard copies of all or part of this work for personal or classroom use is granted without fee provided that copies are not made or distributed for profit or commercial advantage and that copies bear this notice and the full citation on the first page. Copyrights for components of this work owned by others than the author(s) must be honored. Abstracting with credit is permitted. To copy otherwise, or republish, to post on servers or to redistribute to lists, requires prior specific permission and/or a fee. Request permissions from permissions@acm.org.

appears in the back view in Fig. 1 (a), while it is missing when view changes to front. In this situation, non-salient parts and local details, such as shoes and trousers, become key factors to identify the desired image. What's more, when two pedestrian images of different identities contain same salient region, such as backpack in Fig. 1 (a), non-salient parts and local details can be essential information to discriminate difference between them. Therefore, the Re-ID model should focus on the overall feature patterns to learn more reliable features and make the model more robust to partial occlusion or camera viewpoint changes.

To solve this problem, part-based methods [9, 29, 38, 44] were proposed, which split the feature maps into several uniform strips to force each partition stripe to meet an individual ID-prediction loss for enriching salient regions. Dropout-based method is another effective way to enlarge attention parts by erasing or dropping some regions, which can force the network to focus on the remaining regions. However, the performance of part-based approaches heavily rely on the employed partition mechanism, which can be comprised when misalignment or occlusion arise. Dropout-based methods [5, 35, 49] in some way relieved this dilemma, but predefined erased regions are hard to confirm and vary in different datasets, which may not generalize well.

Many previous works [1, 34] directly employ loss function on low-level features to solve the problem that the supervision signal from high level loss is indirect and weak for low-level layers, the information of low-level features, however, is dispersive, which is unable to apply distinctive identity representation of a pedestrian, so lower layers are very easily misguided if low-level features are not augmented to obtain abstract information. For example, two visual examples of original low-level feature maps shown in the second column in Fig. 1 (b) and (c), it can be observed that the low-level feature maps without augmentation can't capture discriminative semantic regions and the high response areas scatter to full image. Considering that the features from shallow layers are prone to capture dispersive local details and those from deep layers tend to focus on the discriminative semantic regions, MDA [21] uses attention masks to correlate and augment each other, the masks, however, learned from lower layers are usually in poor quality [52]. Previous works neglect that the features extracted from different layers are mutually correlated and can reinforce each other.

Motivated by these observation, in this paper, we propose a novel Hierarchical Bi-directional Feature Perception Network (HBFP-Net), which exploits the relationship of multi-level feature maps via low-rank bilinear pooling and then Bi-directional Feature Perception(BFP) module is employed to correlate multi-level information. Through BFP, the deep layer features, augmented by shallow layer features, can enlarge the attention to non-salient and local regions, and in the same way, the lower features, augmented by higher features, can concentrate attention on discriminative semantic regions and learn more abstract and specific information that in turn benefit to the network. As illustrated in Fig. 1, the third column images of (a), (b) and (c) represent the augmented higher and lower level features. It can be observed that the augmented high-level features enlarge the attention to whole body and the information of augmented low-level features can be concentrated on the main parts of body. For further enriching the representation capability of final features, the reinforced features are input to the following

layers to retrain a more powerful network. Note that all of these manipulations are end-to-end process.

Max and average pooling are widely used in person Re-ID due to its super performance in capturing the most discriminative and global information, some sub-important information, however, is excluded from max pooling and suppressed in average pooling. Since the learned features augmented by BFP module enlarge the attention regions to whole body, non-salient parts and local details also attract much attention in learned feature maps, so how to preserve these gradual cues during pooling precess is very important for the final descriptor of a pedestrian image. To solve this problem, we propose a novel generalized pooling to capture not only the most discriminative parts but also some detailed gradual cues, which can dynamically select any value of all locations in feature maps to be activated rather than the largest response value or global information including background.

2 RELATED WORKS

With the development of deep learning methods, great progress have been achieved in person Re-ID task. Among all these methods, part and attention based methods [20, 28, 29, 38, 39, 44] are two main ways to learn discriminative features and improve the retrieval performance. Beside these two methods, fusion of multi-level information [1, 21, 34] and dropout based methods [5, 35, 49] also achieved superior performance.

To capture the most salient parts, attention mechanism is widely used to CNN and achieved promising performance. [43] proposed a part-aligned network, which can learn aligned discriminative parts automatically in an unsupervised manner. In [4], both channel and spatial attention were used and a regularization was introduced to learn both salient and non-salient parts. [2] proposed a highorder attention module to produce more powerful attention masks. The attention mechanism often enforce the features to capture the most discriminative parts, while some non-salient regions may be ignored [4]. To relieve this dilemma, many part and dropout based methods were proposed. The part based approaches force the network to learn local discriminative regions from each partition strip and dropout based methods focus on the remaining regions after random dropping a square area.

[29] proposed a typical part method and a strong baseline, which splits the last feature maps into several uniform strips to capture local details. Based on this work, lots of carefully designed part based models were proposed. In [44], pyramid based network was proposed to capture coarse-to-fine information through various partition scales. Another more intuitive approach is dropout based methods, which randomly drop a square area in feature maps or input images to force the network to focus on the remaining regions [5, 35, 49]. [5] proposed a Batch DropBlock (BDB) network, which randomly drops the same region of feature maps in a batch to force the attentive feature to focus on the remaining regions. Based on this work, [35] proposed a second-order non-local attention method to learn non-local attention masks through encoding location-tolocation feature level relationships.

To capture various semantic information, [34] trains multi-level semantic features individually and uses weighted sum to get final

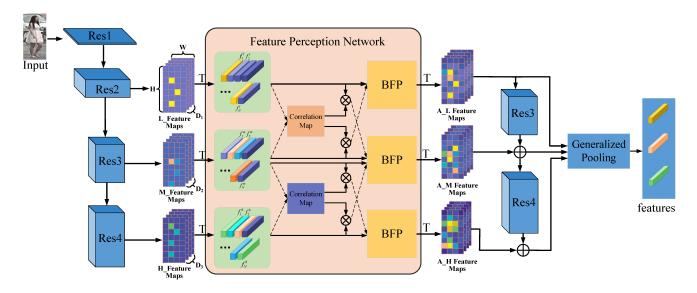


Figure 2: Structure of HBFP-Net. The input is the feature maps extracted from the res_conv4_1, res_conv4 and res_conv5 of ResNet-50 as low-, middle- and high-level features. 'T' and \otimes represent transpose operation and matrix multiplication. During training, triplet loss and Cross-Entropy loss are employed to each learned feature. During testing, these three features are concatenated as the final descriptor of a pedestrian image.

feature for retrieval. [1] proposed a Multi-Level Factorisation Network, which contains a set of factor modules and a factor selection module, and the factor selection module can dynamically select any factor module to be activated. [21] proposed a HydraPlus-Net (HP-net), which learns attention maps of multiple intermediate layers and multi-directionally feed these masks to different feature layers to enrich the final feature representation. [52] proposed a consistent attention regularizer to keep the learned attention masks similar from low-level, mid-level and high-level feature maps. These methods use attention masks to correlate multi-level information, the quality of masks deduced from low-level features, however, may be poor for that the information in low layer features is too dispersed and fail to concentrate attention on discriminative regions. Previous works neglect that various semantic features are mutually correlated and can reinforce each other. So we exploit the relationship of multi-level features by low-rank bilinear pooling [16] and reinforce each other through bi-directional feature perception module to enlarge the attention to non-salient and local regions of high-level features and learn more abstract and specific information in low-level features that in turn benefits the deep network.

3 PROPOSED METHOD

In this section, we will present the structure of HBFP-Net shown in Fig. 2. And details of the BFP and proposed generalize pooling are described in section 3.2 and 3.3.

3.1 Network Architecture Overview

The HBFP-Net can take any deep network, such as Google-Net [25], Densenet [14] and ResNet [11], as backbone. Our paper choose the ResNet-50 as backbone due to its powerful feature representation ability for person Re-ID [2, 9, 23, 41, 46]. To make the backbone more suitable for person Re-ID task, the last spatial down-sampling operation between res_conv4 and res_conv5 is removed to get larger size of feature maps [4, 5, 29, 42].

ResNet-50 contains four blocks and each block comprises of multiple convolutional layers. The feature maps extracted from the second, third and fourth block are used as low-, middle- and highlevel semantic features, which are expressed as L_Feature Maps, M_Feature Maps and H_Feature Maps. The structure of HBFP-Net is shown in Fig. 2. The three feature maps are 3-dimensional tensors with the size of $D \times H \times W$, which represent the number of channel, height and weight, respectively. Then the feature maps are reshaped to 2-dimensional tensors of size $D \times N$, where $N = H \times W$, which can be viewed as N local features and each local feature is a Ddimension vector. Based on each local feature-pair of different level feature maps, the correlation maps $C_{(L,M)}$ and $C_{(M,H)}$ are modeled via low-rank bilinear pooling, which represent the relationship of L_Features Maps & M_Features Maps and M_Features Maps & H Features Maps, respectively. And then multi-level feature maps correlate each other through information exchange. For example, the matrix multiplication of L_Feature Maps and $C_{(L,M)}$ will map the information of low-level feature to middle level, which can be expressed as $B(M, L \otimes C_{(L,M)})$, where L and M represent low- and middle-level feature maps. So the process of bi-directional feature perception of multi-level features can be expressed as $B(L, M \otimes$ $C_{(L,M)}$, $B(M, L \otimes C_{(L,M)})$, $B(M, H \otimes C_{(M,H)})$ and $B(H, M \otimes C_{(M,H)})$, where the B() represents BFP module. Note that the middle-level feature maps augmented by low- and high-level feature maps will be summed as the augmented feature. The details of correlation map and BFP module will be described in next section.

The output of BFP module, followed by transpose operation, are three augmented feature maps, represented as A_L Feature Maps,

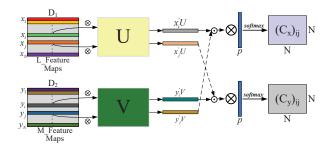


Figure 3: Process of learning correlation map of low- and middle-level feature maps. Softmax function is employed to each column of correlation map C_x and C_y , and C_y is the transpose of C_x .

A_M Feature Maps and A_H Feature Maps. We argue that the augmented features contain multi-level fusion information, which can offer more powerful representation. So we input A_L Feature Maps and A_M Feature Maps to following blocks to integrate multi-level information in network. Specifically, the A_L Feature Maps are fed into block3 and the sum of its output and A_M Feature Maps is input to block4 to learn an integration feature maps of I_Feature Maps and A_H Feature Maps as the fusion feature. In this way, three augmented feature maps with integrated information are learned, each of which contains not only multi-level semantic information but also global and local details. To fully exploit the rich information, these three features are followed by generalized pooling, which can not only obtain the most discriminative and global information, but also capture the detailed gradual cues between them.

3.2 Feature Perception Network

Let $X \in R^{D_1 \times H_1 \times W_1}$, $Y \in R^{D_2 \times H_2 \times W_2}$ and $Z \in R^{D_3 \times H_3 \times W_3}$ represent the feature maps extracted from the low-, middle- and highlevel layers. Note that to reduce the computation complexity, the low-level feature maps here are extracted from res_conv4_1 and since the last down-sampling operation between res_conv4 and res_conv5 is removed, so the X, Y and Z have same spatial size $(H = H_1 = H_2 = H_3, W = W_1 = W_2 = W_3)$. Essentially, the extracted feature maps can be divided into $H \times W$ local regions, and each local region is a 2-D array of D-dimensional $(D_1, D_2 \text{ or } D_3)$ local feature. Therefore, it can be viewed as $H \times W$ local features expressed as $X = \{x_i | i = 1, 2, \dots, N\}$, $Y = \{y_i | i = 1, 2, \dots, N\}$ and $Z = \{z_i | i = 1, 2, \dots, N\}$, where $N = H \times W$. For clarity, we use X and Y to describe the detailed process of BFP.

Before bi-directional feature perception manipulation, we first re-weight each location of spatial regions via simple self-awareness operation. For feature maps X and Y, a 1×1 convolutional layer is utilized to learn 2-dimensional masks M_x and M_y and then applied to the origin feature maps:

$$\begin{aligned} X' &= M_X \odot X \\ Y' &= M_Y \odot Y \end{aligned} \tag{1}$$

where \odot represents element-wise product.

Correlation maps. Correlation maps aim to represent the relationship between different level feature maps, which provide the representation of correlation distribution by considering each local feature-pair of feature maps, e.g. $C_{i,j}$ represents the relationship between the *i*-th and *j*-th local feature of X' and Y'. In this way, the correlation maps of different level features can be confirmed by considering all local feature-pairs.

The detailed process of correlation maps learning is shown in Fig. 3. We first rearrange the local features of feature maps X' and Y' into a matrix form by stacking each local representation x'_i and y'_j in row direction expressed as $X' = [x'_1, \dots, x'_i, \dots, x'_N] \in \mathbb{R}^{N \times D_1}$ and $Y' = [y'_1, \dots, y'_j, \dots, y'_N] \in \mathbb{R}^{N \times D_2}$, where $N = H \times W$. And the relationship of local feature x'_i and y'_j can be expressed as:

$$C_{i,j} = p^{T}(\sigma(x_{i}'U) \odot \sigma(y_{j}'V))$$
(2)

where \odot and σ represents Hadamard product (element-wise multiplication) and ReLU [24] non-linear activation function, respectively. U and V are two projection matrix, which aim to map the feature maps X' and Y' to pooling space, where $U \in \mathbb{R}^{D_1 \times L}$, $V \in \mathbb{R}^{D_2 \times L}$ and L is the projection dimension. p is the linear vector in low-rank bilinear pooling, where $p \in \mathbb{R}^L$. To obtain correlation map C, the above operations can be rewritten as a matrix form:

$$C_{\mathbf{x}} = ((\mathbf{I} \cdot p^T) \odot \sigma(X'U)) \cdot \sigma(V^T(Y')^T))$$
(3)

where $I \in \mathbb{R}^N$ and $C \in \mathbb{R}^{N \times N}$. \odot and \cdot represent element-wise multiplication and matrix multiplication. C_x represents the correlation distribution of X' when map the information of X' to Y'. In the same way, C_y represents the correlation distribution of Y' and C_y is the transpose of C_x . Then *softmax* function is applied to each columns of C_x and C_y . Both C_x and C_y are expressed as $C_{(L,M)}$ in section 3.1.

Bi-directional Feature Perception. Based on the correlation maps C_x and C_y , we correlate multi-level information via bi-directional feature perception manipulation, and the details are shown in Fig. 4. The low- and high-level feature maps X' and Y' are first mapped to pooling space by projection matrix U' and V'. And then the two feature maps on pooling space correlate and reinforce each other through corresponding correlation maps. The above operations can be written as:

$$\begin{aligned} & (X_y)_l = (\sigma(X'U')_l)^T \odot ((\sigma(Y'V')_l)^T \cdot C_y) \\ & (Y_x)_l = ((\sigma(X'U')_l)^T \cdot C_x) \odot (\sigma(Y'V')_l)^T \end{aligned}$$
(4)

where $U' \in \mathbb{R}^{D_1 \times L'}$ and $V' \in \mathbb{R}^{D_2 \times L'}$ are linear mappings. $(X'U')_l \in \mathbb{R}^N$ and $(Y'V')_l \in \mathbb{R}^N$. C_x and C_y are corresponding correlation maps learned from Eq. (3). $(X_y)_l \in \mathbb{R}^N$ and $(Y_x)_l \in \mathbb{R}^N$, which denote the *l*-th group elements of the augmented low- and middle-level feature maps X_y and Y_x . The subscript *l* is the index of column. $X_y \in \mathbb{R}^{L' \times N}$ represents the information of the middle-level feature maps Y' mapped to low-level feature maps X' via the corresponding correlation maps C_y and the augmented middle-level feature maps Y_x has the same way. Finally, the bi-directional perception features \tilde{X}_y and \tilde{Y}_x can be obtained:

$$\tilde{X}_y = (X_y)^T P_x
\tilde{Y}_x = (Y_x)^T P_y$$
(5)

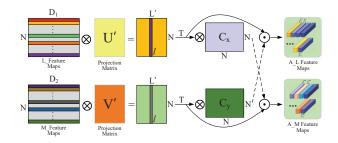


Figure 4: Structure of BFP module. The input is lowand middle-level feature maps. 'T' represents transpose operation. \otimes and \odot represent matrix multiplication and Hadamard product.

where $P_x \in \mathbb{R}^{L' \times D}$ and $P_y \in \mathbb{R}^{L' \times D}$, which are learnable projection matrix and *D* is the dimension of the final bi-directional perception features.

3.3 Generalized Pooling

Average and max pooling are widely used in person Re-Id for its strong ability to perceive the global spatial information and most discriminative regions, respectively. However, the global information perceived by the average pooling contains not only the whole-body appearance but also the background context. And the max pooling only preserves the largest response values of all spatial locations, while some weak but useful information is ignored. Thus, we use generalized pooling to capture the detailed gradual cues between them.

Specifically, the bi-directional perception feature maps \tilde{X}_y and \tilde{Y}_x are first normalized to between zero and one, expressed as N_x and N_y . For clarity, we just use \tilde{X}_y to describe the detailed process. A pre-set threshold λ is used to select those that are bigger than it, and the remaining values are set to zero, which can be written as:

$$(X_y)_G = \begin{cases} (\tilde{X}_y)_{i,j}, & (N_x)_{i,j} \ge \lambda \\ 0, & (N_x)_{i,j} < \lambda \end{cases}$$
(6)

where $(\bar{X}_y)_{i,j}$ and $(N_x)_{i,j}$ denote the element in the *i*-th row and *j*-column of \tilde{X}_y and N_x . Then just average those preserved values, which can not only excludes background noise but also learn more important information. Generalized pooling is crucial for our learned bi-directional perception feature maps for the reason that the augmented feature maps enlarge attention area to whole body rather than the most discriminative regions, so exploitation of detailed gradual cues can be effective to offer rich information. It can be observed that the average and max pooling are special cases of generalized pooling ($\lambda = 0$ and $\lambda = 1$). Thus, we can select any gradual cue by different setting of λ .

3.4 Loss Function

In our experiment, we use widely-used batch-hard triplet loss [13] and cross entropy loss [30] to train each learned augmented feature. Given a batch of images *X*, consisting of *P* individuals and *K* images

of each identity, and triplet loss is computed as:

$$\mathcal{L}_{triplet} = \sum_{p=1}^{P} \sum_{k=1}^{K} \left[d_{pos}^{p,k} - d_{neg}^{p,k} + m \right]_{+}$$
(7)

where $d_{pos}^{p,k}$ and $d_{neg}^{p,k}$ represent the Euclidean distance of hard positives and negative, respectively. $[\cdot]_+ = \max(0, \cdot)$ and *m* is a margin that controls the distance between positives and negatives.

Given an image, we denote y as truth ID label and p_i as ID prediction logit of class *i*. In our experiment, we adopt label-smoothed cross-entropy loss [12, 22] as ID loss function, which is computed as:

$$L_{ID} = \sum_{i=1}^{C} -q_i \log(p_i) \tag{8}$$

where *C* is the number of classes and q_i is computed as:

$$q_i = \begin{cases} 1 - \frac{C-1}{C}\varepsilon & i = y\\ \varepsilon/C & \text{otherwise} \end{cases}$$
(9)

where ε is a small constant to encourage the model to be less confident on the training set, which is set to be 0.3.

4 EXPERIMENT

In this section, we first introduce three public person Re-ID datasets and evaluation protocols. Then we describe the implementation details and compare the performance of HBFP-Net against existing state-of-the-art methods on the three large-scale datasets. Finally, we conduct ablation study and provide visualization results to illustrate how HBFP-Net achieved its effectiveness.

4.1 Datasets and Evaluation Metrics

Market1501 [45] were captured from 6 different cameras and contains 12,936 training images of 751 identities and 19,732 testing images of 750 identities. The pedestrians are automatically detected by DPM-detector [26]. During testing procedure, it contains singlequery model and multiple-query model. The single-query model only contains 1 query image of a person and has 3,368 query images. The multiple-query model use the average and max pooling features of multiple images.

CUHK03-NP CUHK03-NP is a new training-testing split protocol for CUHK03 [19], which contains 14,097 images of 1,467 persons and each identity is observed from two non-overlapping cameras. This dataset has both manually labeled bounding boxes and DPM-detected bounding boxes. We adopt the new training/testing protocol proposed by [48], in which 767 identities are used for training and 700 identities for testing. The labelled dataset includes 7,368 training, 1,400 query and 5,328 gallery images while detected dataset consists of 7,365 training, 1,400 query and 5,332 gallery images.

DukeMTMC-ReID [8] is a subset of DukeMTMC specifically collected for person re-identification. It consists of 36,411 images of 1,812 persons from 8 high-resolution cameras, which contains 16,522 training images of 702 identities and a testing set of the remaining identities. The testing set consists of 2,228 query images and 17,661 gallery images. In our experiments, we adopt the training/testing protocol by following [47].

Table 1: Comparison (%) of our method with state-of-the arts on Market-1501, DukeMTMC-ReID and CUHK03-NP (labeled and detected).

| Methods | Model | Market-1501 | | DukeMTMC-ReID | | CUHK03-NP | | | |
|--------------------------------|------------|-------------|------|---------------|------|-----------|------|----------|------|
| | | | | | | Labeled | | Detected | |
| | | Rank-1 | mAP | Rank-1 | mAP | Rank-1 | mAP | Rank-1 | mAP |
| HA-CNN [20] (CVPR2018) | HA-CNN | 91.2 | 75.7 | 80.5 | 63.8 | 44.4 | 41.0 | 41.7 | 38.6 |
| MLFN [1] (CVPR2018) | MLFN | 90.0 | 74.3 | 81.0 | 62.8 | 54.7 | 49.2 | 52.8 | 47.8 |
| Mancs [32] (ECCV2018) | ResNet-50 | 93.1 | 82.3 | 84.9 | 71.8 | 69.0 | 63.9 | 65.5 | 60.5 |
| AANet-152 [31] (CVPR2019) | ResNet-152 | 93.9 | 83.4 | 87.7 | 74.3 | - | - | - | - |
| MGCAM [27] (CVPR2018) | MSCAN [18] | 83.8 | 74.3 | - | - | 50.1 | 50.2 | 46.7 | 46.9 |
| SCAL [3] (ICCV2019) | ResNet-50 | 95.8 | 89.3 | 89.0 | 79.6 | 74.8 | 72.3 | 71.1 | 68.6 |
| PCB+RPP [29] (ECCV2018) | ResNet-50 | 93.8 | 81.6 | 83.3 | 69.2 | - | - | 63.7 | 57.5 |
| HPM [38] (AAAI2018) | ResNet-50 | 94.2 | 82.7 | 86.6 | 74.3 | - | - | 63.9 | 57.5 |
| MGN [9] (ACM MM2018) | ResNet-50 | 95.7 | 86.9 | 88.7 | 78.4 | 68.0 | 67.4 | 66.8 | 66.0 |
| Pyramid-Net [44] (CVPR2019) | ResNet-50 | 95.7 | 88.2 | 89.0 | 79.0 | 78.9 | 76.9 | 78.9 | 74.8 |
| ABD-Net [4] (ICCV2019) | ResNet-50 | 95.6 | 88.2 | 89.0 | 78.6 | - | - | - | - |
| DaRe [34] (CVPR2018) | ResNet-50 | 88.3 | 82.0 | 80.4 | 74.5 | 66.0 | 66.7 | 62.8 | 62.8 |
| Consistent-Net [52] (ICCV2019) | ResNet-50 | 96.1 | 84.7 | 86.3 | 73.1 | - | - | - | - |
| BDB+Cut [5] (ICCV2019) | ResNet-50 | 95.3 | 86.7 | 89.0 | 76.0 | 79.4 | 76.7 | 76.4 | 73.5 |
| MHN-6 (PCB) [2] (ICCV2019) | ResNet-50 | 95.1 | 85.0 | 89.1 | 77.2 | 77.2 | 72.4 | 71.7 | 71.7 |
| HBFP-Net | ResNet-50 | 95.8 | 89.8 | 89.5 | 80.2 | 81.3 | 79.4 | 80.0 | 77.5 |

Evaluation Metrics. In our experiments, we employ the standard cumulative matching characteristics (CMC) accuracy (Rank-1) and the mean average precision(mAP) on all datasets to compare the performance of our proposed method with other SOTA models.

4.2 Implementation Details

We choose ResNet-50 as our backbone and initialized from the ImageNet pre-trained model [6]. The training images are resized to a resolution of 384×128 and augmented by random horizontal flip, random erasing, normalization and cutout. The testing images are resized to 384×128 only with normalization. The spatial size (H, W) and channel number (D_1, D_2, D_3) of low-, middle- and high-level feature maps are (24, 8) and 1024, 1024 and 2048, respectively. The linear mapping (U, V, U', V', P_x, P_y) are all learnable matrix and regularized by Batch Normalization [15]. The projection dimension L and L' are set to 512 and 2048, respectively. For the triplet loss with hard batch mining [13], the margin and the batch size are set to 0.3 and 64 with P = 16 and K = 4 to train our model.

We use Adam optimizer [17] with a weight decay of 5×10^{-4} to train our model. We set the initial learning rate to 0.0002 and keep it to 200 epochs. Then, the learning rate decays to 0 at exponent rule after 500 epochs. Our model is implemented on Pytorch platform and trained in an end-to-end manner with two NVIDIA GTX-1080Ti GPUs.

4.3 Comparison with State-of-the-Art

We compare the proposed HBFP-Net against the state-of-the-art methods on three widely used large datasets Market-1501, CUHK03 and DukeMTMC-ReID shown in Table 1, which show that our method achieves superior performance over all comparing methods. We select 6 attention-based methods, 5 partition methods and dropout methods to evaluate the proposed HBFP-Net. Note that all reported results are obtained without any post-processing techniques such as re-ranking [48] or multi-query fusion [47].

Our method achieves 95.8% rank-1 accuracy and 89.8% mAP on Market-1501 datasets, which outperforms the typical partition based method PCB [29] 2% on rank-1 accuracy and 8.2% on mAP. Compared with Consistent-Net [52], which achieved the best result on rank-1 accuracy, our method can achieve close performance on rank-1 accuracy (95.8% VS 96.1%), but our method exceeds it 5.1% on mAP(89.8% VS 84.7%), which show that the retrieval results of our method are more reliable. SCAL [3] integrates channel and spatial attention methods and provides a supervised signal for learned attention mask, which achieved the state-of-the-art results of rank-1/mAP = 95.8%/89.3%. Our model achieves comparative performance with it on Market-1501 and DukeMTMC-ReID datasets. However, on CUHK03-labeled and CUHK03-detected datasets, our method shows superior performance (81.3% VS 74.8% of rank-1 and 79.4% VS 72.3% of mAP in the labeled version; 80.0% VS 71.1% of rank-1 and 77.5% VS 68.6% of mAP in the detected version).

We conduct experiments on both version of CUHK03-NP benchmark: manually labeled bounding boxes (labeled) and DPM-detected [26] bounding boxes (detected). For both version CUHK03-labeled and CUHK03-detected, the proposed HBFP-Net achieves superior performance (81.3% of rank-1 accuracy and 79.4% of mAP in the labeled version; 80.0% of rank-1 accuracy and 77.5% of mAP in the detected version). In this challenging datasets, our model makes large improvement, which outperforms the state-of-the-art method BDB [5] 1.9% of rank-1 accuracy and 2.7% mAP on CUHK03-label version and 3.6% of rank-1 accuracy and 4.0% mAP on CUHK03detected version. For DukeMTMC-ReID datasets, our proposed method HBFP-Net achieves 89.5% on rank-1 accuracy and 80.2% on mAP, which exceeds the BDB [5] 0.5% rank-1 accuracy and 4.2% mAP. What's more, our method surpasses the multi-level attention

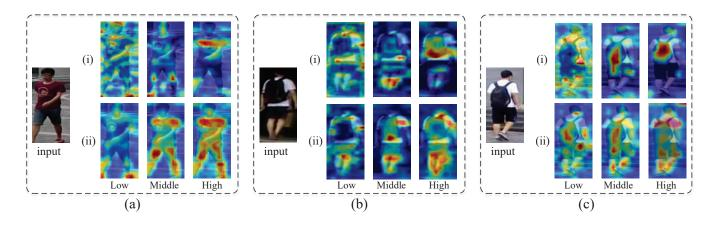


Figure 5: Examples of visualization results of low-, middle- and high-level feature maps with and without BFP. In each example, from left to right are the original image, the visualization of low-, middle- and high-level feature maps. The first row (i) of each example is the visualization of feature maps without BFP and the second row (ii) is the results of corresponding feature maps with BFP.

based method [52] 3.2% on rank-1 accuracy and 7.1% on mAP. Overall, the results on all three datasets endorse the superiority of the proposed HBFP-Net.

4.4 Visualizations

In Fig 5, we show three examples of different identities and their CAM [50] visualization of the low-, middle- and high-level feature maps with and without BFP. In each example, from left to right are the original image, the visualization of low-, middle- and high-level feature maps. The first row (i) in Fig 5 represents the original low-, middle- and high-level feature maps. It can be observed that the high-level feature maps without BFP mainly focus on pattern on clothes and backpack respectively, while the information of low-level feature maps is dispersed, which can't capture discriminative semantic regions. The second row (ii) in Fig 5 shows the augmented feature maps via BFP. It can be seen that the augmented high-level features enlarge attention regions to whole body including head, trousers, shoes and arm, and the information of augmented low-level features is more concentrated, which can capture some important parts like head, arm and leg.

From the visualization of original low-, middle- and high-level feature maps shown in the first row, we can know that the low-level information is too dispersed while the high-level representation is very abstract, so it is hard to directly formulate the relationship between them. We find that the middle-level feature maps is not only abstract but also dispersed, so both high- and low-level feature maps exploit the relationship with middle-level feature to correlate each other, which make the learned correlation maps more reliable.

4.5 Ablation Study

To evaluate the effectiveness of each component of the proposed method, we conduct several ablation experiments on Market-1501 dataset in the single query mode. The results are shown in Table 2 and Table 3, and the settings are the same as BFP implementation detailed in Section 4.2.

 Table 2: Ablation study of our method on Market-1501

 dataset. GeP represents generalized pooling.

| Method | mAP | Rank-1 | Rank-5 |
|----------------------|------|--------|--------|
| Baseline | 75.2 | 89.0 | 93.4 |
| Baseline(+LS) | 81.2 | 91.3 | 96.5 |
| Baseline(+LS+Cutout) | 83.0 | 92.8 | 97.2 |
| Middle+High(Res) | 85.2 | 93.1 | 98.2 |
| Low+Middle+High(Res) | 77.2 | 91.8 | 96.7 |
| BFP(Low&Middle)+High | 86.5 | 94.1 | 98.2 |
| BFP(Middle&High) | 87.2 | 94.2 | 98.3 |
| Low+BFP(Middle&High) | 84.2 | 93.1 | 97.0 |
| BFP(Low&Middle&High) | 88.0 | 94.8 | 98.5 |
| HBFP | 88.7 | 95.0 | 98.5 |
| HBFP+GeP | 89.8 | 95.8 | 98.9 |

Baseline. In Table 2, "Baseline" represents the ResNet-50 only trained with the ranking loss of batch-hard triplet loss [13]. To further exploit the identity information, we add an another label-smoothed cross-entropy loss[12], described as "Baseline(+LS)". It can be observed that the "Baseline" and "Baseline(+LS)" achieve 89.0% and 91.3% in Rank-1 accuracy. Cutout [7] is a simple and effect data augmentation technique, which randomly masks out square regions of input images during training procedure. When adding cutout technique in input images, the result can achieve 92.8% rank-1 accuracy and 83.0% of mAP, represented as "Baseline(+LS+Cutout)" in Table 2. Note that our following experiments are based on "Baseline(+LS+Cutout)" and regard it as our baseline.

The effect of BFP. To verify that the improvement comes from BFP, we conduct two comparison experiments which learn low-, middle- and high-level features with or without BFP module. First, we use an intuitional model to combine middle- and high-level information, which trains middle- and high-level features respectively without BFP moduel, represented as "Middle + High(Res)" in Table 2. It can be observed that its performance achieve improvements of

Table 3: Impact of the parameter λ of generalized pooling.

| GeP | mAP | Rank-1 | Rank-5 |
|-----------|------|--------|--------|
| λ=0 | 88.7 | 95.0 | 98.5 |
| + (λ=0.3) | 89.0 | 95.2 | 98.6 |
| + (λ=0.5) | 89.5 | 95.5 | 98.8 |
| + (λ=0.7) | 89.6 | 95.6 | 98.7 |
| + (λ=1.0) | 89.8 | 95.8 | 98.9 |

0.3% on rank-1 and 2.2% on mAP. However, when combination of low-level feature, represented as "Low + Middle + High(Res)", rank-1 accuracy and mAP decrease to 91.8% and 77.2%, which demonstrate that learning low-level feature individually plays a negative influence during retrieval process. After employing BFP module on middle- and high-level features, shown as "BFP(Middle & High)", its performance achieves 94.2% of rank-1 accuracy and 87.2% of mAP. And when combination of low-level feature without BFP, its result decrease to 93.1% of rank-1 accuracy and 84.2% of mAP, represented as "Low + BFP(Middle & High)". "BFP(Low & Middle) + High" in Table 2 represents the BFP module employed on low- and middle-level features and high-level feature learned individually, which achieves 94.1% of rank-1 accuracy and 86.5% of mAP. After employing BFP module on low-, middle- and high-level features, it can achieve 94.8% of rank-1 accuracy and 88.0% of mAP. What's more, when combination of generalized pooling, represented as "HBFP + GeP" in Table 2, it achieves the best result of 95.8% on rank-1 accuracy and 89.8% on mAP.

The effect of generalized pooling. Since the augmented features with BFP enlarge the attention regions to whole body, we employ generalized pooling to capture gradual cues by different setting of λ in Eq. (6), and the influence of different λ is shown in Table 3. It can be known that $\lambda = 0$ represents average pooling, which achieves 95.0% of rank-1 accuracy and 88.7% of mAP. To capture gradual cues, we set the interval of 0.2. When combination of λ =0.3 and λ =0.5, the results improve to 95.5% on rank-1 accuracy and 89.5% on mAP. To further capture salient cues, we combine λ =0.7 and λ =1.0, which achieves 95.8% of rank-1 accuracy and 89.8% of mAP. Actually, $\lambda = 1.0$ represents the max pooling. When λ is set to 0, it preserves all values even background and λ =1.0 will select the largest response values of all spatial locations. We combine $\lambda = 0.3$, λ =0.5 and λ =0.7 to capture the gradual cues. So in our model, we choose five gradual cues of λ =0, λ =0.3, λ =0.5, λ =0.7 and λ =1.0 to extract features and sum them as the final representation of an image.

5 CONCLUSION

In this paper, we propose a novel Hierarchical Bi-directional Feature Perception Network (HBFP-Net) to enrich the attention regions of high-level feature, and to learn abstract and specific information in low-level feature that in turn benefits the deep network. The correlation maps of cross-level features are modeled via low-rank bilinear pooling and used for correlate each other through our proposed Bi-directional Feature Perception module. To capture gradual cues of feature maps, a novel trainable generalized pooling is leveraged. Extensive experiments on three challenging datasets show that HBFP-Net achieves superior performance and outperforms the state-of-the arts.

REFERENCES

- Xiaobin Chang, Timothy M. Hospedales, and Tao Xiang. 2018. Multi-Level Factorisation Net for Person Re-Identification. In CVPR. 2109–2118.
- [2] Binghui Chen, Weihong Deng, and Jiani Hu. 2019. Mixed High-Order Attention Network for Person Re-Identification. In *ICCV*. 371–381.
- [3] Guangyi Chen, Chunze Lin, Liangliang Ren, Jiwen Lu, and Jie Zhou. 2019. Self-Critical Attention Learning for Person Re-Identification. In ICCV. 9637–9646.
- [4] Tianlong Chen, Shaojin Ding, Jingyi Xie, Ye Yuan, Wuyang Chen, Yang Yang, Zhou Ren, and Zhangyang Wang. 2019. ABD-Net: Attentive but Diverse Person Re-Identification. In *ICCV*. 8351–8361.
- [5] Zuozhuo Dai, Mingqiang Chen, Xiaodong Gu, Siyu Zhu, and Ping Tan. 2019. Batch DropBlock Network for Person Re-Identification and Beyond. In *ICCV*. 3691–3701.
- [6] J. Deng, W. Dong, R. Socher, L. Li, Kai Li, and Li Fei-Fei. 2009. ImageNet: A large-scale hierarchical image database. In CVPR. 248–255.
- [7] Terrance Devries and Graham W. Taylor. 2017. Improved Regularization of Convolutional Neural Networks with Cutout. CoRR abs/1708.04552 (2017). arXiv:1708.04552 http://arxiv.org/abs/1708.04552
- [8] Roger Zou Rita Cucchiara Ergys Ristani, Francesco Solera and Carlo Tomasi. 2016. Performance Measures and a Data Set for Multi-Target, Multi-CameraTracking. In ECCV. 17–35.
- [9] Xiong Chen Jiwei Li Guanshuo Wang, Yufeng Yuan and Xi Zhou. 2018. Learning Discriminative Features with Multiple Granularitiesfor Person Re-Identification. In 2018 ACM on MultimediaConference. 274–282.
- [10] Zexin Wang Licheng Jiao Haoran Wang, Yue Fan and Licheng Jiao. 2018. Parameter-Free Spatial Attention Network for Person Re-Identification. In CVPR.
- [11] Kaiming He, Xiangyu Zhang, Shaoqing Ren, and Jian Sun. 2016. Deep Residual Learning for Image Recognition. In CVPR. 770–778.
- [12] Tong He, Zhi Zhang, Hang Zhang, Zhongyue Zhang, Junyuan Xie, and Mu Li. 2019. Bag of Tricks for Image Classification with Convolutional Neural Networks. In CVPR, 558–567.
- [13] Alexander Hermans, Lucas Beyer, and Bastian Leibe. 2017. In Defense of the Triplet Loss for Person Re-Identification. CoRR abs/1703.07737 (2017). arXiv:1703.07737 http://arxiv.org/abs/1703.07737
- [14] Forrest N. Iandola, Matthew W. Moskewicz, Sergey Karayev, Ross B. Girshick, Trevor Darrell, and Kurt Keutzer. 2014. DenseNet: Implementing Efficient ConvNet Descriptor Pyramids. *CoRR* abs/1404.1869 (2014). arXiv:1404.1869 http://arxiv.org/abs/1404.1869
- [15] Sergey Ioffe and Christian Szegedy. 2015. Batch Normalization: Accelerating Deep Network Training by Reducing Internal Covariate Shift. *CoRR* abs/1502.03167 (2015). arXiv:1502.03167 http://arxiv.org/abs/1502.03167
- [16] Jin-Hwa Kim, Kyoung Woon On, Woosang Lim, Jeonghee Kim, JungWoo Ha, and Byoung-Tak Zhang. 2016. Hadamard Product for Low-rank Bilinear Pooling. *CoRR* abs/1610.04325 (2016). arXiv:1610.04325 http://arxiv.org/abs/1610.04325
- [17] Jimmy Ba Diederik Kingma. 2015. Adam: A method for stochasticoptimization. In *ICLR*.
- [18] Dangwei Li, Xiaotang Chen, Zhang Zhang, and Kaiqi Huang. 2017. Learning Deep Context-Aware Features Over Body and Latent Parts for Person Re-Identification. In CVPR. 384–393.
- [19] Wei Li, Rui Zhao, Tong Xiao, and Xiaogang Wang. 2014. DeepReID: Deep Filter Pairing Neural Network for Person Re-Identification. In CVPR. 152–159.
- [20] Wei Li, Xiatian Zhu, Gong, and Shaogang. 2018. Harmonious Attention Network for Person Re-Identification. In CVPR. 2285–2294.
- [21] Xihui Liu, Haiyu Zhao, Maoqing Tian, Lu Sheng, Jing Shao, Shuai Yi, Junjie Yan, and Xiaogang Wang. 2017. HydraPlus-Net: Attentive Deep Features for Pedestrian Analysis. In *ICCV*. 350–359.
- [22] Hao Luo, Youzhi Gu, Xingyu Liao, Shenqi Lai, and Wei Jiang. 2019. Bag of Tricks and A Strong Baseline for Deep Person Re-identification. *CoRR* abs/1903.07071 (2019). arXiv:1903.07071 http://arXiv.org/abs/1903.07071
- [23] H. Luo, W. Jiang, Y. Gu, F. Liu, X. Liao, S. Lai, and J. Gu. 2019. A Strong Baseline and Batch Normalization Neck for Deep Person Re-identification. *IEEE Transactions* on Multimedia (2019), 1–1. https://doi.org/10.1109/TMM.2019.2958756
- [24] Vinod Nair and Geoffrey E. Hinton. 2010. Going Deeper With Convolutions. In ICML. 807–814.
- [25] Vinod Nair and Geoffrey E. Hinton. 2015. Rectified linear unitsimprove restricted boltzmann machines. In CVPR. 1–9.
- [26] David McAllester Pedro Felzenszwalb and Deva Ramanan. 2008. A discriminatively trained, multiscale, deformable part model. In CVPR. 1–8.
- [27] Chunfeng Song, Yan Huang, Wanli Ouyang, and Liang Wang. 2018. Mask-Guided Contrastive Attention Model for Person Re-Identification. In CVPR. 1179–1188.
- [28] Yumin Suh, Jingdong Wang, Siyu Tang, Tao Mei, and Kyoung Mu Lee. 2018. Part-Aligned Bilinear Representations for Person Re-Identification. In ECCV. 402–419.

- [29] Yifan Sun, Liang Zheng, Yi Yang, Qi Tian, Wang, and Shengjin. 2018. Beyond Part Models: Person Retrieval with Refined Part Pooling (and A Strong Convolutional Baseline). In ECCV. 480–496.
- [30] Christian Szegedy, Vincent Vanhoucke, Sergey Ioffe, Jon Shlens, and Zbigniew Wojna. 2016. Rethinking the Inception Architecture for Computer Vision. In *CVPR*. 2818–2826.
- [31] Chiat-Pin Tay, Sharmili Roy, and Kim-Hui Yap. 2019. AANet: Attribute Attention Network for Person Re-Identifications. In CVPR. 7134–7143.
- [32] Cheng Wang, Qian Zhang, Chang Huang, Wenyu Liu, and Xinggang Wang. 2018. Mancs: A Multi-task Attentional Network with Curriculum Sampling for Person Re-identification. In ECCV. 365–381.
- [33] Shanshan Wang and Lei Zhang. 2020. Self-adaptive Re-weighted Adversarial Domain Adaptation. IJCAI (2020).
- [34] Yan Wang, Lequn Wang, Yurong You, Xu Zou, Vincent Chen, Serena Li, Gao Huang, Bharath Hariharan, and Kilian Q. Weinberger. 2018. Resource Aware Person Re-Identification Across Multiple Resolutions. In CVPR. 8042–8051.
- [35] Bryan (Ning) Xia, Yuan Gong, Yizhe Zhang, and Christian Poellabauer. 2019. Second-Order Non-Local Attention Networks for Person Re-Identification. In *ICCV*. 3760–3769.
- [36] Jing Xu, Rui Zhao, Feng Zhu, Huaming Wang, and Wanli Ouyang. 2018. Attention-Aware Compositional Network for Person Re-Identification. In CVPR. 2119–2128.
- [37] Xun Yang, Peicheng Zhou, and Meng Wang. 2018. Person reidentification via structural deep metric learning. IEEE Transactions on Neural Networks and Learning Systems 30, 10 (2018), 2987–2998.
- [38] Yuqian Zhou Yang Fu, Yunchao Wei and Honghui Shi. 2018. Horizontal Pyramid Matching for Person Re-identification. In AAAI. 8295–8302.
- [39] Yuqian Zhou1 Honghui Shi Yang Fu1, Yunchao Wei1âLÜ. 2018. Dual Attention Matching Network for Context-Aware Feature Sequence Based Person Re-Identification. In CVPR. 5363–5372.
- [40] H. Yao, S. Zhang, R. Hong, Y. Zhang, C. Xu, and Q. Tian. 2019. Deep Representation Learning With Part Loss for Person Re-Identification. *IEEE Transactions on Image Processing* 28, 6 (2019), 2860–2871.

- [41] Xuan Zhang, Hao Luo, Xing Fan, Weilai Xiang, Yixiao Sun, Qiqi Xiao, Wei Jiang, Chi Zhang, and Jian Sun. 2017. AlignedReID: Surpassing Human-Level Performance in Person Re-Identification. *CoRR* abs/1711.08184 (2017). arXiv:1711.08184 http://arxiv.org/abs/1711.08184
- [42] Zhizheng Zhang, Cuiling Lan, Wenjun Zeng, and Zhibo Chen. 2019. Densely Semantically Aligned Person Re-Identification. In CVPR. 667–676.
- [43] Liming Zhao, Xi Li, Yueting Zhuang, and Jingdong Wang. 2017. Deeply-Learned Part-Aligned Representations for Person Re-Identification. In *ICCV*. 3219–3228.
- [44] Feng Zheng, Cheng Deng, Xing Sun, Xinyang Jiang, Xiaowei Guo, Zongqiao Yu, Feiyue Huang, and Rongrong Ji. 2019. Pyramidal Person Re-IDentification via Multi-Loss Dynamic Training. In CVPR. 8514–8522.
 [45] Liang Zheng, Livue Shen, Lu Tian, Shengiin Wang, Iingdong Wang, and Oi Tian.
- [45] Liang Zheng, Liyue Shen, Lu Tian, Shengjin Wang, Jingdong Wang, and Qi Tian. 2015. Scalable Person Re-Identification: A Benchmark. In *ICCV*. 1116–1124.
- [46] Zhedong Zheng, Xiaodong Yang, Zhiding Yu, Liang Zheng, Yi Yang, and Jan Kautz. 2019. Joint Discriminative and Generative Learning for Person Re-Identification. In CVPR. 2138–2147.
- [47] Zhedong Zheng, Liang Zheng, and Yi Yang. 2017. Unlabeled Samples Generated by GAN Improve the Person Re-Identification Baseline in Vitro. In *ICCV*. 3754– 3762.
- [48] Zhun Zhong, Liang Zheng, Donglin Cao, and Shaozi Li. 2017. Re-Ranking Person Re-Identification With k-Reciprocal Encoding. In CVPR. 1318–1327.
- [49] Zhun Zhong, Liang Zheng, Guoliang Kang, Shaozi Li, and Yi Yang. 2017. Random Erasing Data Augmentation. CoRR abs/1708.04896 (2017). arXiv:1708.04896 http://arxiv.org/abs/1708.04896
- [50] Bolei Zhou, Aditya Khosla, Agata Lapedriza, Aude Oliva, and Antonio Torralba. 2016. Learning Deep Features for Discriminative Localization. In CVPR. 2921– 2929.
- [51] Kaiyang Zhou, Yongxin Yang, Andrea Cavallaro, and Tao Xiang. 2019. Omni-Scale Feature Learning for Person Re-Identification. In ICCV. 3702–3712.
- [52] Sanping Zhou, Fei Wang, Zeyi Huang, and Jinjun Wang. 2019. Discriminative Feature Learning With Consistent Attention Regularization for Person Re-Identification. In ICCV. 8040–8049.