Exchangeable Neural ODE for Set Modeling

Yang Li* Department of Computer Science UNC-Chapel Hill yangli95@cs.unc.edu

Christopher M. Bender Department of Computer Science UNC-Chapel Hill bender@cs.unc.edu Haidong Yi* Department of Computer Science UNC-Chapel Hill haidyi@cs.unc.edu

Siyuan Shan Department of Computer Science UNC-Chapel Hill siyuanshan@cs.unc.edu

Junier B. Oliva Department of Computer Science The University of North Carolina Chapel Hill, NC 27599 joliva@cs.unc.edu

Abstract

Reasoning over an instance composed of a set of vectors, like a point cloud, requires that one accounts for intra-set dependent features among elements. However, since such instances are unordered, the elements' features should remain unchanged when the input's order is permuted. This property, permutation equivariance, is a challenging constraint for most neural architectures. While recent work has proposed global pooling and attention-based solutions, these may be limited in the way that intradependencies are captured in practice. In this work we propose a more general formulation to achieve permutation equivariance through ordinary differential equations (ODE). Our proposed module, Exchangeable Neural ODE (ExNODE), can be seamlessly applied for both discriminative and generative tasks. We also extend set modeling in the temporal dimension and propose a VAE based model for temporal set modeling. Extensive experiments demonstrate the efficacy of our method over strong baselines.

1 Introduction

The vast majority of machine learning models operate on an independent and identically distributed (i.i.d.) vector, $x \in \mathbb{R}^d$. In some cases, however, the inputs may contain a set of instances, $\mathbf{x} = \{x_i\}_{i=1}^n$, which jointly determine the target. We note that instances within a set may interact with each other. For instance, the points inside a point cloud jointly determine the global structure. In this work, we build both discriminative and generative models on sets, which explore the intradependencies within a set to capture both global and local structures.

A set is a collection of data that does not possess any inherent ordering of its elements. In statistics, a set is described as an exchangeable sequence of random variables whose joint probability distribution does not change under any permutation π , i.e.,

$$p(x_1, \dots, x_n) = p(x_{\pi_1}, \dots, x_{\pi_n}).$$
 (1)

^{*}equal contribution, order determined alphabetically

Discriminative models that operate on a set must predict a target y that is invariant to all permutations. Applications for such models include population statistics estimation, point cloud classification, etc. A naive approach where training data are augmented with random permutations and treated as sequences has been empirically proven insufficient [1]. Previous works [2, 3] developed simple permutation invariant operations by processing each element independently and then aggregating them using a pooling operation (max, mean, etc). However, such an operation largely ignores the intradependencies between elements within the set. In this work, we introduce an inductive bias into the model to exploit said intradependencies across elements. Specifically, we introduce a permutation equivariant module to explicitly model the dependencies among set elements.

Set generative models with tractable, exchangeable likelihoods have recently been investigated (that is, likelihoods which are invariant to permutations) [3, 4, 5]. Simple approaches that estimate likelihood for each instance independently are insufficient since global structures cannot be inferred. To overcome this shortcoming, we construct a flow-based generative model for tractable likelihood estimation on sets.

The key for both discriminative and generative set models is a powerful equivariant transformation that captures set intradependencies. In order to compute the likelihood for a flow based generative model, the transformation additionally requires to be invertible. In this work, we propose an exchangeable, invertible flow transformation, ExNODE, based on Neural Ordinary Differential Equation (NODE) [6]. Invertibility is guaranteed via the NODE framework since integration backward in time is always possible. We implement ExNODE by parametrizing a differential equation with a permutation equivariant architecture.

In addition to modeling the sets in spatial dimensions, we extend ExNODE to the temporal dimension and propose a temporal set modeling task. Such a set model has many potential applications, including modeling the evolution of galaxies, pedestrian tracking, etc. Here, we utilize a VAE-based framework with our proposed set generative model as the decoder. The temporal evolution is captured by another ODE in the latent space. After training, our model can interpolate and extrapolate to generate sets at unseen (potentially fractional) time steps.

Our contributions are as follows: 1) We propose ExNODE, an exchangeable module for set modeling, which explicitly captures the intradependencies among set elements. 2) ExNODE represents a type of invertible flow transformation on which the invariant set likelihood can be achieved. 3) We propose a temporal set modeling task and a VAE-based model for time variant set modeling. The temporal VAE utilizes differential equations to transit hidden states in time. To the best of our knowledge, our model is the first one designed for temporal sets. 4) We achieve state-of-the-art performance for both point cloud classification and likelihood estimation.

2 Background and Related Works

2.1 Set Modeling

A set is a collection that does not impose ordering among its elements. Models over sets *must* preserve this property. We list the commonly used terminology for set modeling below. We denote a set as $\mathbf{x} = \{x_i\}_{i=1}^n \in \mathcal{X}^n$, where *n* is the cardinality of the set and the calligraphic letter \mathcal{X} represents the domain of each element x_i .

Definition 1. (*Permutation Equivariant*) Let $f : \mathcal{X}^n \to \mathcal{Y}^n$ be a function, then f is permutation equivariant iff for any permutation $\pi(\cdot)$, $f(\pi(\mathbf{x})) = \pi(f(\mathbf{x}))$.

Definition 2. (*Permutation Invariant*) Let $f : \mathcal{X}^n \to \mathcal{Y}$ be a function, then f is permutation invariant iff for any permutation $\pi(\cdot)$, $f(\pi(\mathbf{x})) = f(\mathbf{x})$.

A naive method to encourage permutation invariance is to augment the training data with randomly permuted sets and treat them as sequences. One could then train a neural network mapping the permuted inputs to the same output. Due to the universal approximation ability of neural network, the final model could be invariant to permutations given an infinite amount of training data and model capacity. However, this simple approach does not guarantee invariance for real-world finite datasets. As pointed out in [1], the order cannot be discarded for a sequence model.

DeepSet [2] proves that any permutation invariant function for a set with finite number of elements can be decomposed as $\rho(\sum_{x \in \mathcal{X}^n} \phi(x))$, where the summation is over the set elements. Based on this

decomposition, they propose using two neural networks for both ρ and ϕ to learn flexible permutation invariant functions. They also propose an equivariant model, where independent processing combined with a pooling operation is used to capture the intradependencies. The Set Transformer [7] proposes to use an attention mechanism over set elements to model the intradependencies between each pair of elements. Since the attention is a weighted sum over all set elements, this operation is naturally equivariant. They also propose an attention based pooling operation to achieve invariant representations.

Set likelihood estimation requires the likelihood to be invariant to permutations, i.e.

Definition 3. (Exchangeable Likelihood) Given any permutation π and finite random variables $x_i, i = 1, ..., n$, then the likelihood of $\{x_i\}_{i=1}^n$ is exchangeable iff

 $p(x_1,\ldots,x_n)=p(x_{\pi_1},\ldots,x_{\pi_n})$

A naive approach might be to estimate the likelihood independently for each element. Neural Statistician [3] utilizes a VAE-based model inspired by the de Finetti's theorem, where conditionally independent likelihoods are estimated for each element by conditioning on a permutation invariant latent code. PointFlow [8] extends the Neural Statistician by using normalizing flow for both the encoder and decoder. Both flow models operate independently on each element. BRUNO [4] employs an independent flow transformation for each element and an exchangeable student-t process for the invariant likelihood. FlowScan [5] transforms the set likelihood problem to the familiar sequence likelihood problem via a scan sorting operation. In this work, we extend a flow based generative model for exchangeable sets with a tractable invariant likelihood.

2.2 Neural ODE

Connection between neural networks and differential equations has been studied in [9, 10], where classic neural network architectures are interpreted as discretizations of differential equations. Built upon those works, [6] proposed the *Neural ODE*, which employs the adjoint method to optimize the model in a memory efficient way. Based on the connection between ResNet [11] and Euler discretized ODE solver, they propose to use other ODE solvers to implicitly build more advanced architectures. A basic formulation of Neural ODE is shown as:

$$\frac{dh(t)}{dt} = f_{\theta}(h(t), t), \quad h(t_0) = x, \tag{2}$$

where f_{θ} is parametrized as a neural network. Neural ODE blocks process input $h(t_0)$ using a black-box ODE solver so that

$$h(t_1) = h(t_0) + \int_{t_0}^{t_1} f_{\theta}(h(t), t) dt.$$
(3)

Neural ODE represents a type of continuous depth neural network. Comparing with discrete depth neural networks, Neural ODE has several advantages: 1) In theory, there could be infinite number of layers that share the same set of parameters. Hence, Neural ODE is more parameter efficient. 2) The gradients w.r.t. θ can be computed using adjoint method [6] that only requires O(1) memory usage, since the intermediate variables do not need to be stored during forward pass; they can be recovered during back propagation. 3) Neural ODE is naturally invertible if f_{θ} satisfies certain conditions, such as Lipschitz continuity.

2.3 Continuous Normalizing Flow (CNF)

Normalizing flows (NFs) [12, 13, 14] are a family of methods for modeling complex distributions in which both sampling and density evaluation can be efficient and exact. NFs use the change of variable theorem to calculate the likelihood of training data:

$$\log p_{\mathcal{X}}(x) = \log p_{\mathcal{Z}}(z) + \log \left| \det \frac{\partial q(x)}{\partial x} \right|, \tag{4}$$

where $p_{\mathcal{X}}(x)$ is the likelihood in input space, $p_{\mathcal{Z}}(z)$ is the likelihood evaluated on a base distribution, and z = q(x) is an invertible transformation which transforms inputs to latent space. The base distribution is typically chosen as a simple distribution such as isotropic Gaussian. To allow efficient likelihood evaluation, NFs typically employ transformations $q(\cdot)$ with a triangular Jacobian so that the determinants can be computed cheaply, although it reduces the flexibility and capacity of NFs.

[6] and [15] propose continuous normalizing flows (CNFs) and extend the change of variable theorem to continuous-time case:

$$\frac{d\log p(z(t))}{dt} = -\operatorname{Tr}\left(\frac{\partial f}{\partial z(t)}\right),\tag{5}$$

where $\frac{dz}{dt} = f(z(t), t)$ is a differential equation describing the dynamics of z(t) as in Eq. (2). Unlike in Eq. (4) where variables are transformed explicitly by q, CNF implicitly transforms the variables by integration, i.e.,

$$q(x) = z(t_1) = z(t_0) + \int_{t_0}^{t_1} f(z(t), t)dt, \quad x = z(t_0)$$
(6)

Eq. (5) requires only the trace of Jacobian matrix rather than the more expensive determinants in Eq. (4), which reduces the computation complexity dramatically. As a result, CNFs can afford using more flexible transformations implicitly implemented by integrating f. Equation (5) also indicates that the change of log density is determined by another ODE that can be solved with z(t) itself simultaneously using an ODE solver.

3 Method

In this section, we introduce the permutation equivariant module, ExNODE. We discuss how to apply ExNODE for different set modeling tasks. We consider both discriminative (set classification) and generative (set generation with flow models) tasks. Finally, we explore temporal set modeling.

3.1 Exchangeable Neural ODE

Our permutation equivariant module for exchangeable sets is based on differential equations. Specifically, we can prove the following theorem. The detailed proof is provided in Appendix A.

Theorem 1. (Permutation Equivariant ODE) Given an ODE $\dot{\mathbf{z}}(t) = f(\mathbf{z}(t), t), \mathbf{z}(t) \in \mathcal{X}^n$ defined in an interval $[t_1, t_2]$. If function $f(\mathbf{z}(t), t)$ is permutation equivariant w.r.t. $\mathbf{z}(t)$, then the solution of the ODE, i.e., $\mathbf{z}^*(t), t \in [t_1, t_2]$ is permutation equivariant w.r.t. the initial value $\mathbf{z}(t_1)$. We call the ODE with permutation equivariant properties ExODE.

Following Neural ODE [6], we parametrize $\dot{\mathbf{z}}(t)$ with a neural network. To ensure the integrated function $\mathbf{z}^*(t)$ is permutation equivariant, we build $\dot{\mathbf{z}}(t)$ in a permutation equivariant form. Specifically, f is implemented as a permutation equivariant neural network, such as the deepset equivariant layer or the attention based set transformer layer.

An additional benefit of our ExNODE is its invetibility. Since we can always integrate from t_2 to t_1 , it does not require any special design as in typical flow models to guarantee invertibility. Therefore, our ExNODE can be easily plugged into flow models as a transformation. According to Eq. (5), the likelihood can be similarly evaluated.

3.2 Set Classification

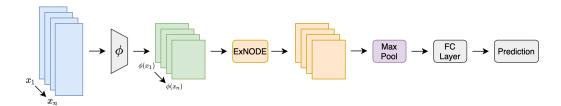


Figure 1: Illustration of the architecture of our set classification model. The function $\phi(\cdot)$ refers to independent operations that expand the dimension. The *ExNODE* may contain multiple ODE blocks. The max pooling is applied across set elements.

For the set classification task, a model must guarantee that the order of set elements does not affect the prediction results. Hence, given a set $\mathbf{x} = \{x_1, \dots, x_n\} \in \mathcal{X}^n$, our purpose is to learn a permutation invariant function $f(\cdot)$ that maps \mathbf{x} to its corresponding label y.

Notice that multiple equivariant layers stacked together are overall equivariant, we employ a permutation invariant architecture by stacking multiple equivariant layers and a pooling aggregating operation. Figure 1 illustrates the architecture of our set classification model. First, we use a linear mapping ϕ to expand the feature dimensions independently for each set element. Then, permutation equivariant ODEs serve as a dimension-preserving nonlinear mapping to capture the dependencies among set elements and learn the feature representations for x. When feature representations are available, we use a max pooling to aggregate the information across x_i . After max pooling, we get a permutation invariant vector representation that summarizes the set x. We denote the embedding vector as v,

$$v = \text{MaxPool}(\text{ExNODE Solve}(\phi(\mathbf{x}))).$$
(7)

Finally, we use fully connected (FC) layers and a softmax layer to predict labels y.

3.3 Continuous Normalizing Flow for Sets

We extend the continuous normalizing flow proposed in [6, 15] to model exchangeable sets $x \in \mathcal{X}^n$. Specifically, we have the following proposition from [5], repeated here for convenience:

Proposition 1. For a flow model with transformation $q(\cdot)$ and base likelihood $p_{\mathcal{Z}}(\cdot)$, the input likelihood $p_{\mathcal{X}}(\mathbf{x}) = p_{\mathcal{Z}}(q(\mathbf{x})) \left| \det \frac{dq}{d\mathbf{x}} \right|$ is exchangeable iff the transformation is permutation equivariant and the base likelihood is invariant.

Similar to Eq. 6, we parametrize transformation q implicitly as a differential equation, i.e.,

$$\dot{\mathbf{z}}(t) = f_{\theta}(\mathbf{z}(t), t), \quad \mathbf{z}(t_0) = \mathbf{x}, \tag{8}$$

where f_{θ} is a permutation equivariant neural network w.r.t. $\mathbf{z}(t)$. Using the instantaneous change of variables formula, the log likelihood of $\mathbf{z}(t_1)$ and $\mathbf{z}(t_0)$ satisfy the following equation:

$$\log p(\mathbf{z}(t_1)) = \log p(\mathbf{z}(t_0)) - \int_{t_1}^{t_0} \operatorname{Tr}\left(\frac{\partial f_\theta}{\partial \mathbf{z}(t)}\right) dt,$$
(9)

where $\mathbf{z}(t_0)$ and $\mathbf{z}(t_1)$ corresponds to x and z in Eq. (4) respectively. Since the trace operator $\text{Tr}(\cdot)$ in Eq. (9) preserves permutation invariance, the exchangeability of $\log p(\mathbf{z}(t))$ is maintained along the integral trajectory.

After transformation, we apply a permutation invariant base likelihood to the transformed sets z(t). For simplicity, we use an i.i.d. base likelihood

$$p_{\mathcal{Z}}(\mathbf{z}(t)) = \prod_{z_i \in \mathbf{z}(t)} p_{\mathcal{Z}}(z_i).$$
(10)

The generation process consists of the following steps: 1) Sampling n i.i.d. instances from the base distribution; 2) Inverting the transformations by integrating backwards in time. Although samples from base distribution are independent, the transformations will induce dependencies and transform them to encode global and local structures.

Training Like other normalizing flow based models, we train our model by maximizing the log likelihood log $p_{\mathcal{X}}(\mathbf{x})$ using Eqs. (9) and (10). We choose $p_{\mathcal{Z}}(\cdot)$ as $\mathcal{N}(0, I)$ in all our experiments. To reduce memory usage, the adjoint method is used to compute the gradient of a black-box ODE solver [6]. As in FFJORD [15], the trace of Jacobian matrix is estimated using Hutchinson's estimator [16].

3.4 Temporal Set Modeling

In this section, we present a continuous-time VAE model for temporal set modeling. Assume $X = [\mathbf{x}_{t_0}, \mathbf{x}_{t_1}, \dots, \mathbf{x}_{t_N}]$ is a time variant set, where each $\mathbf{x}_{t_i} \in \mathcal{X}^n$ is a set. Let $Z = [z_{t_0}, z_{t_1}, \dots, z_{t_N}]$ be the corresponding latent variables of X. We assume that the evolution of latent states can be modeled by an ODE. In other words, given an initial state z_{t_0} , other latent states can be inferred following the dynamics $\dot{z}(t)$. Unlike other methods, such as recurrent neural networks (RNNs), where the

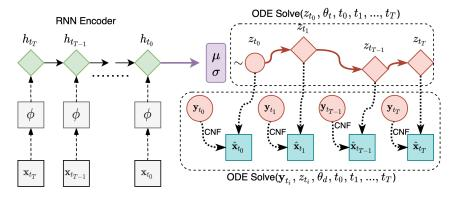


Figure 2: The illustration of encoder and decoder used in temporal set modeling task. The set encoder $\phi(\cdot)$ learns the fix-dimensional permutation invariant representation of a set. The decoder contains two independent ODEs to decode latent states \mathbf{z}_{t_i} and to reconstructed observations $\hat{\mathbf{x}}_{t_i}$, $i = 0, \dots, T$.

evaluations can only be performed at prefixed time points, the ODE based model can obtain both the latent states and observations at any time t.

Given the latent states z_{t_i} , i = 0, 1, ..., T, we propose to model the conditional distribution, $p(\mathbf{x}_{t_i} | z_{t_i})$ using a conditional set CNF. Specifically, the set \mathbf{x}_{t_i} is transformed to a simple base distribution using ExNODE transformations conditioned on the corresponding latent state z_{t_i} :

$$\mathbf{x}_{t_i}(s_1) = \mathbf{x}_{t_i}(s_0) + \int_{s_0}^{s_1} g_{\theta_d}(\mathbf{x}_{t_i}(s), z_{t_i}, s) ds, \quad \mathbf{x}_{t_i}(s_0) = \mathbf{x}_{t_i},$$

where $g_{\theta_d}(\cdot)$ defines the transformation dynamics of the CNF in $[s_0, s_1]$. $g_{\theta_d}(\cdot)$ is permutation equivariant w.r.t. $\mathbf{x}_{t_i}(s)$. The log likelihood of \mathbf{x}_{t_i} can be formulated similar to Eq. (9).

Traning Since computing the posterior distribution $p(z_{t_i} | \mathbf{x}_{t_i})$ is intractable, we cannot directly maximize the marginal log likelihood log $p_{\theta}(X)$. Therefore, we resort to the variational inference [17, 18] and optimize a lower bound. Following previous work [6, 19] for temporal VAEs, we utilize a recurrent encoder that produces an amortized proposal distribution $\hat{p}_{\psi}(z_{t_0} | X)$ conditioned on the entire time series X. The encoder first encodes each set into a permutation invariant representation independently and then uses a recurrent network to accumulate information from each time step. For our models, the encoder processes the time series backwards in time. We assume the prior for z_{t_0} comes from an isotropic Gaussian, $p(z_{t_0}) \sim \mathcal{N}(0, I)$. Latent codes for other time steps are constructed following the dynamics $\dot{z}(t)$. The final encoder-decoder model is illustrated in Fig. 2. We train the encoder and decoder jointly by maximizing the evidence lower bound (ELBO):

$$\text{ELBO}(\theta, \psi) = \mathbb{E}_{z_{t_0} \sim \hat{p}_{\psi}(z_{t_0}|X)} \left[\sum_{i=0}^{T} \log p_{\theta}(\mathbf{x}_{t_i}|z_{t_i}) \right] - \text{KL}(\hat{p}_{\psi}(z_{t_0}|X)||p(z_{t_0})).$$
(11)

Sampling After the model is trained, we can sample a set at any time t by first inferring the corresponding latent state z_t and then transforming a set of base samples y_t conditioned on z_t :

$$z_{t_0} \sim p(z_{t_0}), \quad z_t = \text{ODESolve}(z_{t_0}, \theta_t, t)$$
 (12)

$$\mathbf{y}_t = \{\mathbf{y}_t^j\}_{j=1}^n, \quad \mathbf{y}_t^j \sim \mathcal{N}(0, I), \quad \hat{\mathbf{x}}_t = \text{ODESolve}(\mathbf{y}_t, z_t, \theta_d, t), \tag{13}$$

where θ_t parametrize the dynamics in the latent-states transmission model and θ_d parametrize the dynamics of the decoder. Due to the continuous latent space, our model can learn the evolution of sets in time. We can sample sets at unseen time steps by interpolating or extrapolating the latent states.

4 Experiment

The experiments are divided into three parts. First, we evaluate ExNODE on point cloud classification (Sec. 4.2). Second, we conduct experiments to validate the efficacy of ExNODE for point cloud generation and likelihood estimation (Sec. 4.3). Finally, we explore the temporal set modeling task

Table 1: Test Accuracy for point cloud classification with 100 and 1000 points of ModelNet40 dataset.
Mean and standard deviation is reported from 5 runs.

Method	100pts	1000pts	# Params
DeepSets [2]	0.82 ± 0.02	0.87 ± 0.01	0.21 M
Set Transformer [7]	0.8454 ± 0.0144	0.8915 ± 0.0144	1.15 M
ExNODE (deepset block)	0.8597 ± 0.0027	0.8881 ± 0.0016	0.58 M
ExNODE (transformer block)	0.8569 ± 0.0015	0.8932 ± 0.004	0.52 M

(Sec. 4.4), where interpolated and extrapolated samples are generated to demonstrate the benifits of the continuous-time model. Our implementation of neural ODE utilizes the official implementation of the NODE [6].

4.1 Architecture

We consider two different exchangeable base architectures in constructing an ExNODE model: one based on DeepSets [2] and the other on Set Transformers [7].

DeepSets provides both necessary and sufficient conditions for implementing permutation equivariant functions. In practice, independent element-wise and pooling operations are used to preserve equivariance and capture dependencies, i.e. $f(\mathbf{x}) = \sigma(\lambda I \mathbf{x} + \gamma \text{ pool}(\mathbf{x}))$.

Recently, the attention-based *Transformer* has remarkably boosted performance in natural language processing since the transformer can encode pair-wise interactions between elements in sequential data [20]. Set Transformer extends the transformer architecture to sets by defining self-attention based operations over set elements. Using self-attention mechanism comes with several advantages: 1) pair-wise interactions are explicitly modeled; 2) stacking multiple blocks can capture higher-order interactions.

4.2 PointCloud Classification

In this section, we evaluate ExNODE on point cloud classification using ModelNet40 [21], which is composed of surface points from 40 different categories of 3D CAD models. We train our model with randomly sampled 100 and 1000 points, respectively. Since ExNODE can easily utilize different exchangeable blocks to learn set representations, we train our model using both DeepSets and Set Transformer blocks. The test classification accuracy of different models are shown in Table 1. We report the mean and standard deviation from 5 runs with different random seeds. For both small sets (100pts) and large sets (1000pts), ExNODE consistently outperforms the baselines. ExNODE additionally achieves better performance in terms of parameter efficiency, requiring approximately half the number of parameters compared to Set Transformer and still achieving superior performance.

4.3 Set Generation and Density Estimation

Next, we conduct experiments for set generative task using *SpatialMNIST* [3] and *ModelNet40* [3]. *SpatialMNIST* consists of 50 2d points sampled uniformly from active pixels of MNIST. *ModelNet40* are constructed by sampling 512 points uniformly from one category. Architectural details are provided in Appendix D. The per-point log likelihood (PPLL) from the trained ExNODE and other baselines can be found in Table 2. ExNODE outperforms other models in all three datasets. Figure 3 shows the generated samples from our model. Although our model is trained with only 512 points, it is capable of generating more points by sampling more points from the base distribution. Figure 4 shows some examples for *airplanes* and *chairs*.

Dataset	BRUNO [4]	NS [3]	FlowScan [5]	ExNODE
Chairs Airplanes	0.75 2.71	2.02 4.09	2.58 4.81	3.59 5.13
SpatialMNIST	-5.68	-5.37	-5.26	-5.21

Table 2: Per Point Log Likelihood (PPLL) on test set. Higher is better.

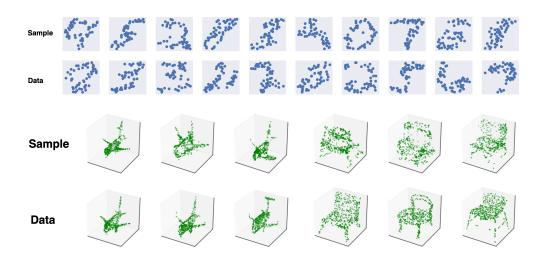


Figure 3: Generated samples and real data for SpatialMNIST (top) and ModelNet40 (bottom). SpatialMNIST consists of 50 points per set, and ModelNet40 contains 512 points.

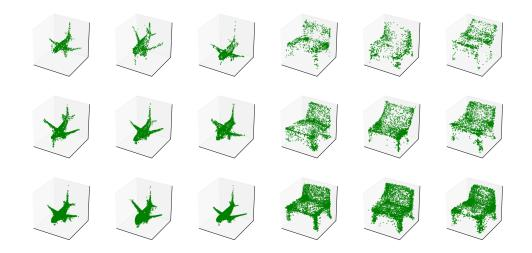


Figure 4: From top to bottom, we show sampled sets with 1024, 2048 and 4094 points, respectively. The model is trained with 512 point.

4.4 Temporal Set Modeling

For the set temporal generation task, we also use *SpatialMNIST*. To generate a temporal set series, we clockwise rotate the digits of MNIST dataset in a constant speed from t = 0 to t = 1 and sample 50 points from the active pixels at random. We train our model at five *fixed* time points, t = [0, 0.25, 0.5, 0.75, 1]. For details about the architectures, please refer to appendix D. Given the initial latent state, z_0 , ExNODE can generate latent state at any time and then generate corresponding samples conditioned on the latent state. As shown in Fig. 5, we can both interpolate and extrapolate to unseen time steps. The samples generated at interpolated time maintain the smoothness over time. See Appendix B for conditional samples where z_0 is encoded by a given series as a reconstruction. Interpolation on latent code z_0 suggests our model learns a meaningful latent space.

5 Conclusion

In this work, we extend neural ODEs to model exchangeable sets. We prove that the solution of an ODE $\dot{x}(t) = f(x(t), t)$ is permutation equivariant w.r.t. initial value through time as long as its

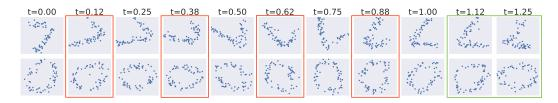


Figure 5: Samples form the temporal VAE. Red boxes indicate interpolated time steps, and green boxes indicate extrapolated time steps.

first order derivative f(x(t), t) is permutation equivariant w.r.t. x(t). Therefore, we parameterize f(x(t), t) as a permutation equivariant neural network and use black-box ODE solver to find the solution. Since the ODE block is naturally invertible, we can apply our ExNODE in a flow based generative model as an equivariant flow transformation. According to the CNF formulation, we can compute the likelihood by solving an ODE. We also propose to model the time variant sets using a continuous-time VAE model. We observe smooth transition along time at both interpolated and extrapolated time steps. In future works, we will evaluate on other applications, such as traffic tracking.

Broader Impact

Making assessment over sets instead of instances gives us opportunity to leverage the dependencies over set elements. However, like any other models, it might unintentionally exploit the bias within the dataset. With this known issue, we encourage practitioners to carefully design the training set or utilize other debiasing techniques. In this work, we evaluate on point clouds of shape objects, which should not pose detrimental societal impact even if the learned dependencies does not reflect the actual ones.

Set generative models have the ability to generate fake data, which may incur ethical or legal issues when used improperly. There is urgent need to establish regulations and techniques to avoid misuse of the generated data.

References

- Oriol Vinyals, Samy Bengio, and Manjunath Kudlur. Order matters: Sequence to sequence for sets. arXiv preprint arXiv:1511.06391, 2015.
- [2] Manzil Zaheer, Satwik Kottur, Siamak Ravanbakhsh, Barnabas Poczos, Russ R Salakhutdinov, and Alexander J Smola. Deep sets. In Advances in neural information processing systems, pages 3391–3401, 2017.
- [3] Harrison Edwards and Amos Storkey. Towards a neural statistician. In *International Conference* on *Learning Representations*, 2017.
- [4] Iryna Korshunova, Jonas Degrave, Ferenc Huszar, Yarin Gal, Arthur Gretton, and Joni Dambre. Bruno: A deep recurrent model for exchangeable data. In Advances in Neural Information Processing Systems, pages 7190–7198, 2018.
- [5] Christopher Bender, Kevin O'Connor, Yang Li, Juan Jose Garcia, Manzil Zaheer, and Junier B. Oliva. Exchangeable generative models with flow scans. In *Proceedings of the 34th AAAI Conference on Artificial Intelligence*, 2020.
- [6] Tian Qi Chen, Yulia Rubanova, Jesse Bettencourt, and David K Duvenaud. Neural ordinary differential equations. In Advances in neural information processing systems, pages 6571–6583, 2018.
- [7] Juho Lee, Yoonho Lee, Jungtaek Kim, Adam Kosiorek, Seungjin Choi, and Yee Whye Teh. Set transformer: A framework for attention-based permutation-invariant neural networks. In *Proceedings of the 36th International Conference on Machine Learning*, pages 3744–3753, 2019.

- [8] Guandao Yang, Xun Huang, Zekun Hao, Ming-Yu Liu, Serge Belongie, and Bharath Hariharan. Pointflow: 3d point cloud generation with continuous normalizing flows. In *Proceedings of the IEEE International Conference on Computer Vision*, pages 4541–4550, 2019.
- [9] E Weinan. A proposal on machine learning via dynamical systems. *Communications in Mathematics and Statistics*, 5(1):1–11, 2017.
- [10] Yiping Lu, Aoxiao Zhong, Quanzheng Li, and Bin Dong. Beyond finite layer neural networks: Bridging deep architectures and numerical differential equations. *arXiv preprint arXiv:1710.10121*, 2017.
- [11] Kaiming He, Xiangyu Zhang, Shaoqing Ren, and Jian Sun. Deep residual learning for image recognition. In *Proceedings of the IEEE conference on computer vision and pattern recognition*, pages 770–778, 2016.
- [12] Laurent Dinh, David Krueger, and Yoshua Bengio. Nice: Non-linear independent components estimation. *arXiv preprint arXiv:1410.8516*, 2014.
- [13] Laurent Dinh, Jascha Sohl-Dickstein, and Samy Bengio. Density estimation using real nvp. arXiv preprint arXiv:1605.08803, 2016.
- [14] Durk P Kingma and Prafulla Dhariwal. Glow: Generative flow with invertible 1x1 convolutions. In Advances in Neural Information Processing Systems, pages 10215–10224, 2018.
- [15] Will Grathwohl, Ricky T. Q. Chen, Jesse Bettencourt, and David Duvenaud. Scalable reversible generative models with free-form continuous dynamics. In *International Conference* on Learning Representations, 2019.
- [16] Michael F Hutchinson. A stochastic estimator of the trace of the influence matrix for laplacian smoothing splines. *Communications in Statistics-Simulation and Computation*, 19(2):433–450, 1990.
- [17] Diederik P. Kingma and Max Welling. Auto-encoding variational bayes. In *International Conference on Learning Representations (ICLR)*, 2014.
- [18] Danilo Jimenez Rezende, Shakir Mohamed, and Daan Wierstra. Stochastic backpropagation and approximate inference in deep generative models. In *Proceedings of the 31st International Conference on Machine Learning*, pages 1278–1286, 2014.
- [19] Yulia Rubanova, Tian Qi Chen, and David K Duvenaud. Latent ordinary differential equations for irregularly-sampled time series. In *Advances in Neural Information Processing Systems*, pages 5321–5331, 2019.
- [20] Ashish Vaswani, Noam Shazeer, Niki Parmar, Jakob Uszkoreit, Llion Jones, Aidan N Gomez, Łukasz Kaiser, and Illia Polosukhin. Attention is all you need. In *Advances in neural information* processing systems, pages 5998–6008, 2017.
- [21] Zhirong Wu, Shuran Song, Aditya Khosla, Fisher Yu, Linguang Zhang, Xiaoou Tang, and Jianxiong Xiao. 3d shapenets: A deep representation for volumetric shapes. In *Proceedings of* the IEEE conference on computer vision and pattern recognition, pages 1912–1920, 2015.

A Proofs

Theorem 1 (Permutation Equivariant ODE) Given an ODE $\dot{z}(t) = f(z(t), t), z(t) \in \mathcal{X}^n$ defined in an interval $[t_1, t_2]$. If function f(z(t), t) is permutation equivariant w.r.t. z(t), then the solution of the ODE, i.e., $z^*(t), t \in [t_1, t_2]$ is permutation equivariant w.r.t. the initial value $z(t_1)$. We call the ODE with permutation equivariant properties as ExODE.

Proof. For any permutation $\pi(\cdot)$, we have

 π

$$(z^{\star}(t)) \stackrel{(1)}{=} \pi(z(t_1)) + \pi(\int_{t_1}^t f(z(\tau), \tau) d\tau)$$
$$\stackrel{(2)}{=} \pi(z(t_1)) + \int_{t_1}^t \pi(f(z(\tau), \tau)) d\tau$$
$$\stackrel{(3)}{=} \pi(z(t_1)) + \int_{t_1}^t f(\pi(z(\tau)), \tau) d\tau$$
$$\stackrel{(4)}{=} g(\pi(z(t_1)), f, t)$$

B Temporal Set Modeling

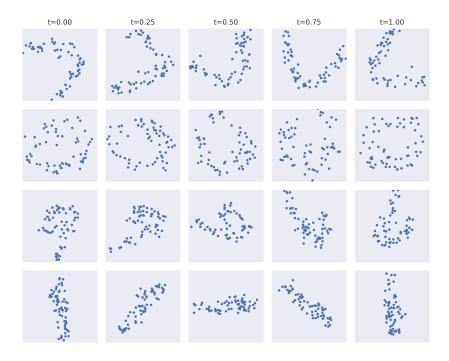


Figure 6: Additional samples from our temporal VAE.

C Training details

C.1 Point cloud classification

The details of network architecture we used are shown in Table 3. All the models are trained using Adam optimizer with $\beta_1 = 0.9$ and $\beta_2 = 0.999$. The learning rate and batch size are set to 1e-3 and 64 in all experiments. We use the fourth order Runge-Kutta solver to solve the ExNODE in our

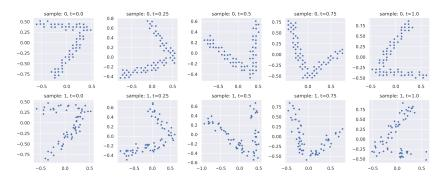


Figure 7: Conditional samples using the encoded z_0 of the first row.

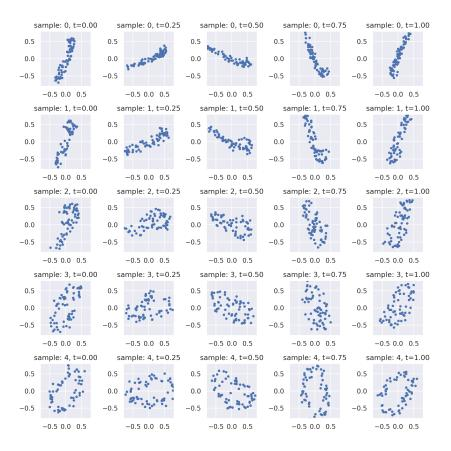


Figure 8: Interpolate z_0 from two different temporal sets (the first and the last row).

model, and the numeric tolerance is set to 1e-5 in all experiments. We train our model on a single NVIDIA Tesla V100 GPU. For generalization, we randomly rotate and scale each set during training with n = 1000 points.

C.2 Set generation

The details of network architecture are provided in Table 3. The batch is set to 128 in all experiments. We train our model using Adam optimizer with an initial learning rate of 1e-3 which we decay by a factor of 0.5 every 100 epochs. We use dopri5 solver to solve the ODE with numeric tolerance of 1e-5.

C.3 Set temporal model

The dimension of the latent state variable z_0 is set to 128. We randomly sample 64 points uniformly from active pixels of MNIST dataset as a set. We train our model using Adam optimizer with learn rate 1e-3, $\beta_1 = 0.9$ and $\beta_2 = 0.999$, respectively. The batch size is set to 128 in all experiments. We use dopri5 solver to solve the ODE used in our model, and the relative and absolute numeric tolerance are set to 1e-3 and 1e-4, respectively. All the models are trained on a single NVIDIA Tesla V100 GPU.

Decoder The decoder models the reconstruction likelihood $p(\mathbf{x}_{t_i}|z_{t_i})$. We share the same decoder at different time. The concatsquash-like linear layers are used in our CNF decoder:

$$CCS(\mathbf{x}, z, t) = (W_x \mathbf{x} + b_x) * \text{gate} + \text{bias},$$

where gate $= \sigma(W_{tt}t + W_{tz}z + b_t)$ and bias $= W_{bt}t + W_{bz}z + b_bt$. In our experiment, we stack four concatsquash linear layers to model the dynamics g_{θ_d} . We also use Tanh activation to connect the consecutive concatsquash linear layers. For more details of network architecture used in our model, see Table 3.

D Architecture

See next page.

Model	Dataset		Architecture
PointCloud Classification (deepset block)	ModelNet40	Input FE ExNODE Pooling Prediction	$64 \times 3 \times 100$ or 1000 Conv1d $64x1$ (stride 1) BN(64) Tanh Conv1d $256x1$ (stride 1) BN(256) Tanh FC (512) Tanh FC(512) FC(256) Max(1) Flatten FC(128) BN(128) Tanh FC(40)
PointCloud Classification (transformer block)	ModelNet40	Input FE ExNODE Pooling Prediction	64×3×100 or 1000 Conv1d 64x1(stride 1) BN(64) Tanh Conv1d 256x1(stride 1) BN(256) Tanh K: FC(256) Tanh FC(256) Q: FC(256) Tanh FC(256) V: FC(256) Tanh FC(256) FC(256) Max(1) Flatten FC(128) BN(128) Tanh FC(40)
Set Generation	SpatialMNIST	Input ExNODE ×12	128×50×2 K: FC(128) Tanh FC(128) Tanh FC(128) Q: FC(128) Tanh FC(128) Tanh FC(128) V: FC(128) Tanh FC(128) Tanh FC(128) FC(2)
Set Generation	ModelNet40	Input ExNODE ×12	128×512×2 K: FC(128) Tanh FC(128) Tanh FC(128) Q: FC(128) Tanh FC(128) Tanh FC(128) V: FC(128) Tanh FC(128) Tanh FC(128) FC(3)
Temporal Set Model	SpatialMNIST	Input Encoder(ϕ) RNN RNN_to_ z_0 Latent: z_0 ODE(z_t) ODE(\hat{x}_t)	$\begin{array}{l} 128 \times 64 \times 2 \\ \text{Conv1d } 128 \times 1(\text{stride } 1) \ \text{BN}(128) \ \text{ReLU} \\ \text{Conv1d } 128 \times 1(\text{stride } 1) \ \text{BN}(128) \ \text{ReLU} \\ \text{Conv1d } 256 \times 1(\text{stride } 1) \ \text{BN}(256) \ \text{ReLU} \\ \text{Conv1d } 512 \times 1(\text{stride } 1) \ \text{BN}(512) \ \text{Max} \\ \text{GRU}(513, 512) \ (\text{Concat } \Delta t \ \text{as Input}) \\ \text{mean: } FC(256) \ \text{BN}(256) \ \text{ReLU} \\ FC(128) \ \text{BN}(128) \ \text{ReLU} \ \text{FC}(128) \\ \text{std: } FC(256) \ \text{BN}(256) \ \text{ReLU} \\ FC(128) \ \text{BN}(128) \ \text{ReLU} \ \text{FC}(128) \\ \text{std: } FC(256) \ \text{BN}(256) \ \text{ReLU} \\ FC(128) \ \text{BN}(128) \ \text{ReLU} \ \text{FC}(128) \ \text{Exp} \\ 128 \\ FC(256) \ \text{Tanh} \ \text{FC}(256) \ \text{Tanh} \ \text{FC}(128) \\ \text{Concatsquash Linear } \times 4: \\ 1) \ \text{FC}(2, 512) \ \text{gate: } FC(129, 512, \text{bias}=F) \\ \text{bias: } FC(129, 512) \ (\text{Concat } t \ \text{and } z) \\ 2) \ \text{FC}(512, 512) \ \text{gate: } FC(129, 512, \text{bias}=F) \\ \text{bias: } FC(129, 512) \ (\text{Concat } t \ \text{and } z) \\ 3) \ \text{FC}(512, 512) \ \text{gate: } FC(129, 2, \text{bias}=F) \\ \text{bias: } FC(129, 2) \ \text{gate: } FC(129, 2, \text{bias}=F) \\ \text{bias: } FC(129, 2) \ \text{gate: } FC(129, 2, \text{bias}=F) \\ \text{bias: } FC(129, 2) \ \text{gate: } FC(129, 2, \text{bias}=F) \\ \text{bias: } FC(129, 2) \ \text{gate: } FC(129, 2, \text{bias}=F) \\ \text{bias: } FC(129, 2) \ \text{gate: } FC(129, 2, \text{bias}=F) \\ \text{bias: } FC(129, 2) \ \text{gate: } FC(129, 2, \text{bias}=F) \\ \ \text{bias: } FC(129, 2) \ \text{gate: } FC(129, 2, \text{bias}=F) \\ \ \text{bias: } FC(129, 2) \ \text{gate: } FC(129, 2, \text{bias}=F) \\ \ \text{bias: } FC(129, 2) \ \text{gate: } FC(129, 2, \text{bias}=F) \\ \ \text{bias: } FC(129, 2) \ \text{gate: } FC(129, 2, \text{bias}=F) \\ \ \text{bias: } FC(129, 2) \ (\text{Concat } t \ \text{and } z) \\ \ \text{fc}(512, 2) \ \text{gate: } FC(129, 2) \ (\text{concat } t \ \text{and } z) \\ \ \text{fc}(512, 2) \ \text{gate: } FC(129, 2) \ \text{fc}(512, 2)$

Table 3: Detailed network architecture used in our experiments for different tasks.
