On the modularity of 3-regular random graphs and random graphs with given degree sequences

Lyuben Lichev¹ and Dieter $Mitsche^{*2,3}$

¹Ecole Normale Supérieure de Lyon, Lyon, France ²Institut Camille Jordan, Univ. Lyon 1, Lyon, France ³Univ. Jean Monnet, Saint-Etienne, France

July 24, 2023

Abstract

The modularity of a graph is a parameter that measures its community structure; the higher its value (between 0 and 1), the more clustered the graph is.

In this paper we show that the modularity of a random 3-regular graph is at least 0.667026 asymptotically almost surely (a.a.s.), thereby proving a conjecture of McDiarmid and Skerman. We also improve the a.a.s. upper bound given therein to 0.789998.

For a uniformly chosen graph G_n over a given bounded degree sequence with average degree $d(G_n)$ and with $|CC(G_n)|$ many connected components, we distinguish two regimes with respect to the existence of a giant component. In the subcritical regime, we compute the second term of the modularity. In the supercritical regime, we prove that there is $\varepsilon > 0$, for which the modularity is a.a.s. at least

$$\frac{2\left(1-\mu\right)}{d(G_n)}+\varepsilon,$$

where μ is the asymptotically almost sure limit of $\frac{|CC(G_n)|}{n}$.

1 Introduction

Recent years have seen a fast increase of network data available and the need for detecting clusters disjoint groups of nodes with many connections between the elements within a single group and rather few connections between elements of different groups - has become more and more important. Identifying clusters helps to exploit a network more effectively: for example, having detected clusters in social networks allows for targeted advertisements, or having detected clusters in collaboration networks allows for identifying similar papers. Whereas traditional clustering approaches either fix the number of clusters and/or the sizes of the clusters, the concept of *modularity* allows for more flexibility here: whilst rewarding a partition for containing edges within its parts, it penalizes parts incident to too many edges. Introduced by Newman and Girvan in [25], it was first studied in physics (see [11, 19]) due to its connections to the Potts model in statistical physics presented in [29]. It was then analyzed in different applications including protein discovery and identifying connections between websites: see [10] and [27] for surveys on the use of modularity for community detection in networks. After this successful application in practice, modularity was then also studied from a mathematical point of view. We first give the definition and our results and then refer to related work in the mathematics literature.

^{*}Dieter Mitsche has been supported by grant GrHyDy ANR-20-CE40-0002 and by IDEXLYON of Université de Lyon (Programme Investissements d'Avenir ANR16-IDEX-0005).

For a subset A of vertices of G, we denote by e(A) the number of edges with two endvertices in A and by vol(A) the sum of the degrees of the vertices in A. The modularity of a partition $\mathcal{A} = \{A_1, A_2, \ldots, A_k\}$ of the vertices of a graph G with m edges is defined as

$$q(\mathcal{A}) = \frac{1}{m} \sum_{i=1}^{k} e(A_i) - \frac{1}{4m^2} \sum_{i=1}^{k} \operatorname{vol}(A_i)^2.$$
(1)

The first term corresponds to the proportion of edges of G that have both endvertices in the same part of \mathcal{A} ; this term ensures that the edge density within the communities is high. The second term stands for the expected proportion of edges within the given parts in a random graph with the same degree sequence as G (or also in a vertex-weighted random graph e.g. given by the Chung-Lu model). Its form suggests that it may be interpreted as a sort of "degree tax".

For a graph G = (V, E), the modularity $q^*(G)$ of G is defined as

$$\max_{\mathcal{A}\in\mathcal{P}(V)}q(\mathcal{A})$$

where $\mathcal{P}(V)$ stands for the set of partitions of the vertex set V of G. It is well known and easy to see that $0 \leq q^*(G) < 1$ for every graph G (for a graph G without edges, by convention, $q^*(G) = 0$). For every $d \geq 1$, we denote by $\mathcal{G}_d(n)$ the set of all d-regular graphs. Denote also by $G_d(n)$ (or simply G_d) the random d-regular graph with n vertices following the uniform distribution over the set $\mathcal{G}_d(n)$.

For a sequence of probability spaces $(\Omega_n, \mathcal{F}_n, \mathbb{P}_n)_{n \geq 1}$ and a sequence of events $(A_n)_{n \geq 1}$, where $A_n \in \mathcal{F}_n$ for every $n \geq 1$, we say that $(A_n)_{n \geq 1}$ happens asymptotically almost surely or a.a.s., if $\lim_{n \to +\infty} \mathbb{P}_n(A_n) = 1$. The sequence of events $(A_n)_{n \geq 1}$ itself is said to be asymptotically almost sure or again a.a.s. Our first result concerns $G_3(n)$: McDiarmid and Skerman conjectured in [21] that there exists $\delta > 0$ such that a.a.s. $q^*(G_3(n)) \geq \frac{2}{3} + \delta$. Our first theorem confirms this conjecture:

Theorem 1.1. Let $G_3 \in \mathcal{G}_3(n)$. Then a.a.s. $q^*(G_3) \ge 0.667026$.

As a complementary result, we also improve on the upper bound: to our knowledge the best results before this paper were $q^*(G_3) \leq 0.804$ (see [21] and [28]). We prove the following result:

Theorem 1.2. Let $G_3 \in \mathcal{G}_3(n)$. Then a.a.s. $q^*(G_3) \leq 0.789998$.

In fact, in the spirit of Theorem 1.1, we also obtain an improved lower bound for more general degree sequences $(D_n)_{n\geq 1}$. For a graph G, we denote by CC(G) the set of connected components of G. Denote by $\Delta(n)$ the maximum degree in D_n and, for every $i \geq 0$, denote by $d_i(n)$ the number of vertices in D_n of degree i. A sequence of degree sequences is *bounded* if there is $\Delta \in \mathbb{N}$ such that for every $n \geq 1$, $\Delta(n) \leq \Delta$. In this paper we assume that $d_0(n) = 0$ for all n. We say that the sequence of degree sequences $(D_n)_{n\geq 1}$ is *regular* if for every positive integer $i \geq 1$ there is $p_i \geq 0$, such that the proportion of vertices $\frac{d_i(n)}{n}$ of degree i in D_n tends to a limit p_i with n.

Theorem 1.3. Fix a sequence of bounded regular degree sequences $(D_n)_{n\geq 1}$ with limit vector $\mathbf{p} = (p_i)_{i\geq 1}$ and maximal degree Δ . Define

$$Q = Q(\mathbf{p}) := \sum_{i \ge 1} i(i-2)p_i \tag{2}$$

and

$$M = M(\mathbf{p}) := \sum_{i \ge 1} i p_i.$$

Then

1. If Q < 0, then a.a.s.

$$q^*(G(n)) = 1 - \frac{c}{Mn} + o\left(\frac{1}{n}\right),$$

where $c = c(\mathbf{p}, \Delta) > 0$ is given by the sum

$$4\sum_{t_2,\dots,t_{\Delta}\in\mathbb{N}}\frac{t_2+\dots+(\Delta-1)t_{\Delta}+1}{t_2+\dots+(\Delta-1)t_{\Delta}+2}\binom{t_2\dots+(\Delta-1)t_{\Delta}+2}{\sum(i-2)t_i+2,t_2,\dots,t_{\Delta}}\left(\frac{p_1}{M}\right)^2\prod_{2\leq i\leq\Delta}\left(\frac{ip_i}{M}\left(\frac{p_1}{M}\right)^{(i-2)}\right)^{t_i},$$

where $0^0 = 1$ by convention.

2. If Q > 0, there exists a constant $\varepsilon > 0$ so that a.a.s.

$$q^*(G_n) \ge \frac{2(1-\mu)}{M} + \varepsilon,$$

where $\mu = \mu(\mathbf{p})$ is the a.a.s. limit of $\frac{|CC(G(n))|}{n}$.

Remark 1.4. Point 2 of Theorem 1.3 proves on its own that the modularity of the random 3-regular graph $G_3(n)$ is a.a.s. at least $2/3 + \varepsilon$ for some $\varepsilon > 0$, but the value of ε is not given explicitly this time. Indeed, the random 3-regular graph is a.a.s. connected (so $\mu = 0$), and its average degree is always 3 (thus M = 3).

Remark 1.5. It is a natural question to ask if a closed formula for $c(\mathbf{p}, \Delta)$ may be given. Sadly, even for $\Delta = 3$, one may only reduce the expression for $c(\mathbf{p}, \Delta)$ to a single sum of terms given by (a little more than) hypergeometric terms. The answer to this question seems therefore to be negative for $\Delta \geq 3$. However, for $\Delta = 2$, the constant is not hard to calculate, it is equal to

$$4\sum_{t_2\geq 1}\frac{t_2+1}{t_2+2}\binom{t_2+2}{2}\left(\frac{p_1}{M}\right)^2\left(\frac{2p_2}{M}\right)^{t_2} = \frac{2(p_1+4p_2)}{p_1} - 2\left(\frac{p_1}{p_1+2p_2}\right)^2$$

Related work. After the introduction of the concept in the already mentioned paper by Newman and Girvan [25], due to its success in applications, modularity was analyzed for different graph classes: cycles were analyzed in [5], lattices in [20] and [12] respectively. The study of modularity in trees was initiated by Bagrow in [1], who showed that k-ary trees as well as Galton-Watson-trees have modularity tending to 1. Later De Montgolfier, Soto and Viennot proved in [24] that trees with maximum degree $\Delta = o(n^{1/5})$ have modularity tending to 1, which was then extended by McDiarmid and Skerman [21] to trees with maximum degree o(n) (and more generally to graphs that are 'treelike' in the sense of having low treewidth). More generally, Ostroumova, Prokhorenkova, Prałat, and Raigorodskii showed in [28] that all connected graphs G on n vertices with maximal degree $\Delta(n) = o(n)$ and average degree d(n)satisfy $q^*(G) \ge \frac{2}{d(n)} - 3\sqrt{\frac{\Delta(n)}{nd(n)}} - \frac{\Delta(n)}{nd(n)}$. Modularity was also studied for random graphs: the Erdős-Rényi model G(n,p) was studied by McDiarmid and Skerman in [22]: they showed that for $p \leq 1/n$, a.a.s. $q^*(G(n,p)) = 1 + o(1)$, whereas for $p \geq 1/n$ and p < 1, a.a.s. $q^*(G(n,p)) = \Theta(\frac{1}{\sqrt{np}})$. Their results transfer also to the G(n, M) model. For random regular graphs, besides the already mentioned bounds given in [21] and [28] of $\frac{2}{3} \leq q^*(G) \leq 0.804$ for $G \in \mathcal{G}_3(n)$, in [21] McDiarmid and Skerman gave also lower and upper bounds for d-regular graphs for other values of d, in particular they showed that $0.7631/\sqrt{d} \le q^*(G_d(n))$ for d sufficiently large, and $q^*(G_d(n)) \leq 2/\sqrt{d}$ for all $d \geq 3$. For random 2-regular graphs, they also proved $q^*(G_2(n)) = 1 - \frac{2}{\sqrt{n}} + o(\frac{\log^2 n}{n})$. Regarding other models of random graphs, in [28] it was proved that for a graph G chosen according to the preferential attachment model, when adding $m \ge 2$ edges at a time, $\max\{\frac{1}{m} - o(1), \Omega(\frac{1}{\sqrt{m}})\} \le q^*(G) < 0.94$, where the constant hidden in the asymptotic notation is such that for $m \ge 1000$ the second lower bound is better. In the same paper, they also showed that

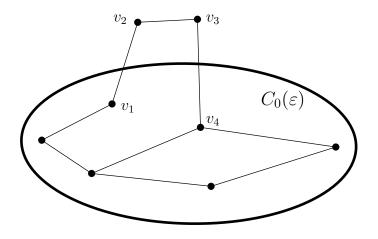


Figure 1: The path $v_1v_2v_3v_4$ with vertices v_1 and v_4 in $C_0(\varepsilon)$ and vertices v_2 and v_3 outside $C_0(\varepsilon)$ just before being added to $C_0(\varepsilon)$ entirely.

for the spatial preferential attachment model with certain conditions on the parameters the modularity is 1+o(1). From a computational point of view, finding the modularity of a graph was proved to be NP-hard and even approximation of the modularity within a constant multiplicative factor remains NP-hard, see [4] and [7]. The concept of modularity was recently extended to hypergraphs, see [18].

Overview of the proofs. In the proof of Theorem 1.1 we choose an arbitrary vertex v and start exploring its connected component C one half-edge at a time chosen arbitrarily among the ones incident to C until εn vertices have been processed. Call the explored set of vertices $C_0(\varepsilon)$. Then, start exploring one by one open half-edges sticking out of a processed vertex to grow little by little the set of processed vertices themselves, but without directly sending them in $C_0(\varepsilon)$ anymore. Throughout this process we add short paths to $C_0(\varepsilon)$ containing exactly two vertices in $C_0(\varepsilon)$ - the first and the last vertex of each path (see Figure 1). In this way one increases the modularity of $C_0(\varepsilon)$ at each step. By analysis of the first few steps of this procedure via the differential equation method and consequent optimization over ε , we deduce Theorem 1.1.

In the proof of Theorem 1.2, we first observe that for the modularity of $G_3(n)$ to be at least the given upper bound, there must be a part A_i in the optimal partition with

$$\frac{2e(A_i)}{3|A_i|} - \frac{|A_i|}{n} \ge 0.789998.$$

We first rule out the possibility that the order of A_i is smaller than $\varepsilon_0 n$ for some $\varepsilon_0 > 0$. The remainder of the proof is essentially an application of the first moment method.

The proof of Theorem 1.3 in the supercritical regime is similar in spirit to the one of Theorem 1.1, although there we are only interested in paths of length ℓ for some large enough ℓ . An additional difficulty appears: when reasoning about the giant component, a number of vertices of degree 1 may arise in general. These may cause problems in case they increase the size of $C_0(\varepsilon)$ by too much. Nevertheless, we show that this is indeed not the case with probability tending to 1 as $n \to +\infty$. The subcritical regime in Theorem 1.3 is based on an analysis of the orders of connected components in G_n .

Notation. For a graph G = (V, E) we call |V| the order of G and |E| the size of G. For a vertex v of G, we denote $\deg_G(v)$ or simply $\deg(v)$ the degree of the vertex v in G. We also call $(u, w, v) \in V^3$ a cherry with center w, if $uw, wv \in E$. For a path p, the length of p is the number of edges in p. For a set $S \subseteq V$, an S-chain or simply a chain is a path of vertices $u_0 = u, u_1, \ldots, u_k, u_{k+1} = v$, with $u, v \in S; u_1, \ldots, u_k \in V \setminus S$ and, for every $0 \le i \le k, u_i u_{i+1} \in E$. For example, in Figure 1 we see an $C_0(\varepsilon)$

chain of length 3. A *leaf* in G is a vertex of G of degree 1. For two subsets $A, B \subseteq V$, we also denote by e(A, B) the number of edges between A and B.

Organization of the paper. The paper is organized as follows: in Section 2 we introduce preliminary definitions and concepts. We then prove Theorem 1.1 in Section 3 and Theorem 1.2 in Section 4. Section 5 is devoted to the proof of Theorem 1.3. We conclude with further remarks in Section 6.

2 Preliminaries

In this section we collect concepts that will be used later on, both coming from graph theory as well as from probability theory.

Graph theoretic preliminaries

First, for a graph G(V, E) with |V| = n and |E| = m we define the relative modularity $q_r(A)$ of a set $A \subseteq V$:

$$q_r(A) := \frac{n}{|A|} \left(\frac{e(A)}{m} - \frac{\operatorname{vol}(A)^2}{4m^2} \right).$$

Denoting by d the average degree of the graph G, one may rewrite this formula as

$$q_r(A) := \frac{2e(A)}{d|A|} - \frac{\operatorname{vol}(A)^2}{d^2|A|n}.$$
(3)

The main motivation of this definition is that one may define the modularity of a partition $\mathcal{A} = (A_1, A_2, \ldots, A_k)$ of V as a weighted average of the relative modularities of its parts:

$$q(\mathcal{A}) = \sum_{1 \le i \le k} \frac{|A_i|}{n} q_r(A_i)$$

In particular, if the modularity of the partition \mathcal{A} is at least q, then there must exist a part A_i with relative modularity at least q. At the same time, the relative modularity of a part A_i depends only on A_i itself and not on the partition that contains it.

One may easily remark that the relative modularity of a set of vertices A in a d-regular graph can be rewritten as

$$q_r(A) = \frac{2e(A)}{d|A|} - \frac{|A|}{n}.$$

For the sake of completeness we include the proof of the following well-known result:

Lemma 2.1. Every tree T on $k \ge \lfloor \sqrt{n} \rfloor$ vertices with maximum degree Δ can be partitioned into subtrees of order between $\lfloor \sqrt{n} \rfloor$ and $\Delta \lfloor \sqrt{n} \rfloor$.

Proof. We argue by induction on k. If $k \leq \Delta \lceil \sqrt{n} \rceil$, then we already have a tree of the prescribed order. Suppose that the induction hypothesis is satisfied for some $k \geq \Delta \lceil \sqrt{n} \rceil$. Let T^{k+1} be a tree of order k+1 and maximum degree at most Δ . Then, write on every edge f of T^{k+1} the orders x_f, y_f of the two subtrees of T^{k+1} in $T^{k+1} \setminus f$.

We claim that there must be an edge in T^{k+1} , for which the minimal number of the two numbers written on it is at least $\lfloor \sqrt{n} \rfloor$. We argue by contradiction. Suppose that this is not the case. Let e = uvbe the edge, for which

$$x_e = |T_u^{k+1}| \le y_e = |T_v^{k+1}|$$
 and $x_e = \max_{f \in E(T^{k+1})} \min(x_f, y_f),$

where $T_u^{k+1} \cup T_v^{k+1} = T^{k+1} \setminus e$ and $u \in T_u^{k+1}$. Now, since $x_e \ge \min\{x_{e_i}, y_{e_i}\}$ for every edge $e_i \in E(T^{k+1})$, deleting any edge $e_i \ne e$ incident to v would yield that the smaller tree in $T^{k+1} \setminus e_i$ (which must be the

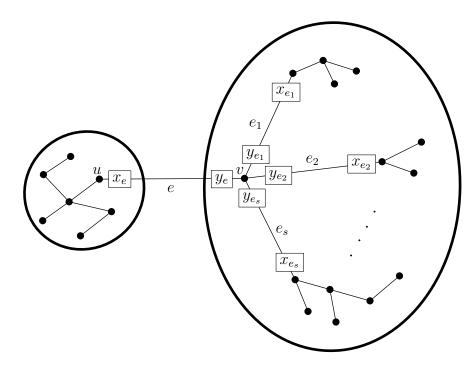


Figure 2: Illustration of the Proof of Lemma 2.1.

one not containing v, see Figure 2) of order x_{e_i} satisfies $x_{e_i} \leq x_e \leq \lceil \sqrt{n} \rceil - 1$. Thus T^{k+1} would contain at most $\Delta(\lfloor \sqrt{n} \rfloor - 1) + 1$ vertices, which is not the case since $k \geq \Delta \lceil \sqrt{n} \rceil$. This is a contradiction, which proves that $x_e \geq \lfloor \sqrt{n} \rfloor$.

Therefore, $T \setminus e$ consists of two trees of orders at least $\lfloor \sqrt{n} \rfloor$ and less than k + 1. The induction hypothesis thus applies to both of them. The lemma is proved.

The next lemma counts the number of graphs of given degree sequence. It can be found in a more general form in [3].

Lemma 2.2 ([3], Theorem 2.16). For a fixed number Δ and

$$2 \leq \deg(1) \leq \deg(2) \leq \cdots \leq \deg(n) \leq \Delta, \sum_{1 \leq i \leq n} \deg(i) = 2m,$$

the number of simple graphs on the vertex set [n] is equivalent, for $n \to +\infty$, to

$$\exp(-\lambda/2 - \lambda^2/4) \frac{(2m)!}{2^m m!} \prod_{1 \le j \le n} \frac{1}{\deg(j)!},$$

where

$$\lambda = \frac{1}{m} \sum_{1 \le i \le n} \binom{\deg(i)}{2}$$

Under the conditions of Lemma 2.2, Wormald proves in [33] that the probability that a random graph on a given bounded degree sequence contains for a given $\ell \in \mathbb{N}$, exactly c_i cycles of length *i* for every $i \in [\ell]$, is given by some function of c_1, c_2, \ldots, c_ℓ , and in particular it is bounded from below over the set of degree sequences given in Lemma 2.2 by a (universal) positive constant depending only on Δ . For $c_1 = c_2 = 0$ this implies that the configuration model over the sequence

$$2 \le \deg(1) \le \deg(2) \le \dots \le \deg(n) \le \Delta$$

produces a simple graph with probability that is bounded from below by a universal positive constant. From here we deduce the following corollary of Lemma 2.2.

Corollary 2.3. The number of (multi-)graphs on n vertices and m edges on the degree sequence

$$2 \le \deg(1) \le \deg(2) \le \dots \le \deg(n) \le \Delta, \sum_{1 \le i \le n} \deg(i) = 2m$$

is

$$\Theta\left(\frac{(2m)!}{2^m m!} \prod_{1 \le j \le n} \frac{1}{\deg(j)!}\right).$$

We continue with a simple general lower bound on the modularity:

Lemma 2.4. The modularity of a graph G on n vertices, with average degree d and maximal degree bounded from above by $\Delta \in \mathbb{N}$, is at least

$$\frac{2(n-|CC(G)|)}{dn} - O\left(\frac{1}{\sqrt{n}}\right).$$

In the proof of Lemma 2.4 we apply Lemma 2.1 to divide the graph into components of order at most $\Delta \lceil \sqrt{n} \rceil$.

Proof of Lemma 2.4. Let us call $C = (C_1, C_2, \ldots, C_r)$ the partition of the vertices of G into connected components. For every connected component C_i with more than $\Delta \lceil \sqrt{n} \rceil$ vertices, apply Lemma 2.1 to an arbitrary spanning tree of C_i . We deduce that C_i can be partitioned into connected subgraphs of order between $\lfloor \sqrt{n} \rfloor$ and $\Delta \lceil \sqrt{n} \rceil$. Let $\mathcal{A} = \{A_1, A_2, \ldots, A_k\}$ be the partition obtained from C after dividing the connected components of G of order more than $\Delta \lceil \sqrt{n} \rceil$.

By convexity of the function $x \in \mathbb{R} \mapsto x^2 \in \mathbb{R}$, the sum $\sum_{1 \leq i \leq k} |A_i|^2$ is maximal when all but at most one of the terms are either equal to $\Delta \sqrt{n}$ or to 0 for any fixed k. We have that

$$\sum_{1 \le i \le k} |A_i|^2$$

$$\leq \max_{1 \le i \le k} |A_i| \sum_{1 \le i \le k} |A_i|$$

$$\leq \Delta n \lceil \sqrt{n} \rceil.$$

Since in the end we have exactly k connected components induced by the vertex sets in \mathcal{A} , we obtain

$$q^*(G_n) \ge q(\mathcal{A}) = \frac{2}{nd} \sum_{i=1}^k e(A_i) - \frac{1}{n^2 d^2} \sum_{i=1}^k \operatorname{vol}(A_i)^2 \ge \frac{2(n-1-(r-1)-(k-r))}{nd} - \frac{\Delta^3 \lceil \sqrt{n} \rceil}{nd^2}.$$

It remains to observe that all parts in \mathcal{A} obtained from the division of connected components of G of order more than $\Delta \lceil \sqrt{n} \rceil$ have order at least $\lfloor \sqrt{n} \rfloor$ by definition, so $k - r \leq \frac{n}{\lfloor \sqrt{n} \rfloor} = O(\sqrt{n})$. This proves the lemma.

Probabilistic preliminaries

In this subsection we gather probabilistic concepts used throughout the paper. We first recall the following version of Chernoff's bound, see for example ([16], Corollary 2.3).

Lemma 2.5. Let $X \sim Bin(n,p)$ be a binomial random variable with $\mathbb{E}[X] = np = \mu$. For every $0 \le \delta \le 1$,

$$\mathbb{P}(|X - \mu| \ge \delta\mu) \le 2\exp\left(-\frac{\delta^2\mu}{3}\right).$$

Configuration model

The probability space of (multi-)graphs, with which we will be working until the end of this paper, is the configuration model introduced by Bender and Canfield in [2] and further developed by Bollobás in [3] and by Wormald in [32]. We describe it first for the case of d-regular graphs: we are given dn points (also called half-edges), with dn being even, indexed by $(P_{i,j})_{1 \leq i \leq d, 1 \leq j \leq n}$ and regrouped into n buckets according to their second index. The probability space we work with is the space of perfect matchings of these dn points equipped with the uniform probability. We call *configuration* a perfect matching of $(P_{i,j})_{1 \le i \le d, 1 \le j \le n}$. We now reconstruct the random d-regular graph model as follows: we identify the d-point buckets with the vertices of our random graph. By abuse of terminology, we use both buckets and vertices in the sequel to refer to the same objects by the above identification. An edge in the random regular graph between two (not necessarily different) vertices v and v' corresponds to an edge of the configuration between a point P in the bucket v and a point P' in the bucket v'. It is well known that this model is contiguous to the uniform distribution on random d-regular graphs for constant values of d, see [15]. This model can then be easily generalized for graphs with given degree sequences: given a sequence (d_1, \ldots, d_n) with d_i denoting the degree of the *i*-th vertex such that $\sum_{i=1}^{n} d_i = 2m$ for some $m \in \mathbb{N}$, identify the *i*-th vertex with a bucket having d_i points. As before, choose a perfect matching uniformly at random among all pairings and add an edge in the graph between the two vertices v_1 and v_2 for every pair of points (P_1, P_2) from the buckets v_1 and v_2 that participates in a common edge of the matching.

Differential equation method

The theory of differential equations used to describe the evolution of a discrete random process was introduced by Wormald (see [34, 35, 36]). Given a sequence of discrete random variables $(X_t)_{t\geq 0}$, the basic idea is to consider the expected change between times t and t+1. Regarding the trajectories $(X_t)_{t\geq 0}$ (properly rescaled) as continuous, one may write the ordinary differential equations suggested by the expected changes. Concentration results from martingale theory are then used to show that, as the size of the input grows large, under relatively mild conditions the trajectory $(X_t)_{t\geq 0}$ is highly concentrated around the value suggested by the solution of the differential equation for a wide range of t.

The precise formulation of the theorem given here is taken from [31]: we say that a function f is said to be *L*-Lipschitz on $D \subseteq R^{\ell}$, if $|f(x) - f(x')| \leq L \max_{1 \leq k \leq \ell} |x_k - x'_k|$ holds for all points $x = (x_1, \ldots, x_\ell)$ and $x' = (x'_1, \ldots, x'_\ell)$ in D, where $\max_{1 \leq k \leq \ell} |x_k - x'_k|$ is the ℓ^{∞} -distance between x and x'.

Theorem 2.6. [31] Given $a, n \ge 1$, a bounded domain $D \subseteq \mathbb{R}^{a+1}$, functions $(F_k)_{1\le k\le a}$ with $F_k : D \to \mathbb{R}$, and σ -algebras $\mathcal{F}_0 \subseteq \mathcal{F}_1 \subseteq \ldots$, suppose that the random variables $(Y_k(i))_{1\le k\le a}$ are \mathcal{F}_i -measurable for $i \ge 0$. Suppose also that for all $i \ge 0$ and all $1 \le k \le a$, the following holds whenever $(i/n, Y_1(i)/n, \ldots, Y_a(i)/n) \in D$:

- 1. $|\mathbb{E}(Y_k(i+1) Y_k(i) | \mathcal{F}_i) F_k(i/n, Y_1(i)/n, \dots, Y_a(i)/n)| \leq \delta$ for some $\delta \geq 0$, with F_k being L-Lipschitz for $L \in \mathbb{R}$.
- 2. $|Y_k(i+1) Y_k(i)| \le \beta$ for some $\beta > 0$,

3. $\max_{1 \le k \le a} |Y_k(0) - \hat{y}_k n| \le \lambda n \text{ for some } \lambda > 0, \text{ for some } (0, \hat{y}_1, \dots, \hat{y}_a) \in D.$

Then there are $R = R(D, (F_k)_{1 \le k \le a}, L) \in [1, \infty)$ and $T = T(D) \in (0, \infty)$ such that for $\lambda \ge \delta \min\{T, 1/L\} + R/n$, so that with probability at least $1 - 2a \exp\left(-\frac{n\lambda^2}{8T\beta^2}\right)$ we have

$$\max_{0 \le i \le \sigma n} \max_{1 \le k \le a} |Y_k(i) - y_k(i/n)n| \le 3 \exp(LT) \lambda n,$$

where $(y_k(t))_{1 \le k \le a}$ is the unique solution to the system of differential equations $y'_k(t) = F_k(t, y_1(t), \ldots, y_a(t))$ with $y_k(0) = \hat{y}_k$ for $1 \le k \le a$, and $\sigma = \sigma(\hat{y}_1, \ldots, \hat{y}_a) \in [0, T]$ is any choice of $\sigma \ge 0$ with the property that $(t, y_1(t), \ldots, y_A(t))$ has ℓ_{∞} -distance at least $3 \exp(LT)\lambda$ from the boundary of D for all $t \in [0, \sigma)$. **Remark 2.7.** In this paper we only work with differential equations of the type

$$x'(t) = F(x(t), t),$$

where F is a Lipschitz function on a domain D. Thus, every differential equation with given initial values will admit a unique solution.

Let a, b be two positive real numbers with b < a. Let $(U_i)_{1 \le i \le \lfloor an \rfloor}$ be urns, each of them with space for at most two balls, and $(B_j)_{1 \le j \le \lfloor 2bn \rfloor}$ be balls that are, one after the other, thrown uniformly into some urn, where the probability that a ball is thrown into an urn is proportional to the free space in this urn at the moment of throwing.

Lemma 2.8. A.a.s. at the end of the process there will be $\frac{b(2a-b)}{a}n + o(n)$ urns with at least 1 ball.

Proof. Denote by N_0 the number of urns containing no ball after 2bn steps. We have that

$$\mathbb{E}[N_0] = \frac{\binom{2an-2}{2bn}}{\binom{2an}{2bn}} an = (1+o(1))\frac{(a-b)^2}{a}n$$

and

$$\mathbb{E}[N_0(N_0-1)] = \frac{\binom{2an-4}{2bn}}{\binom{2an}{2bn}} an(an-1) = (1+o(1))\frac{(a-b)^4}{a^2}n^2.$$

One may conclude by the second moment method that the number of urns with at least 1 ball in the end of the process is a.a.s. $(1 + o(1)) \left(an - \frac{(a-b)^2}{a}n\right) = (1 + o(1)) \frac{b(2b-a)}{a}n$.

We finish this section with a direct consequence of Theorem 2.2 in [8].

Lemma 2.9 (see [8], Theorem 2.2). Given $\Delta \geq 2$, let $(D_n)_{n\geq 1}$ be a bounded sequence of degree sequences such that one has $d_i(n)$ vertices of degree *i* for every $1 \leq i \leq \Delta$ and $d_j(n) = 0$ for every $j \geq \Delta + 1$. Suppose that there is a constant c < 1 such that, for every n, $d_1(n) = 0$ and $d_2(n) \leq cn$. The probability that the random graph on the degree sequence D_n is connected is bounded from below by $(1 - cn/m)^{1/2} + o(1)$, and moreover its largest component $C_{\max}(n)$ contains a.a.s. all but at most log *n* vertices.

We remark that in the above theorem, $\log n$ may be replaced by any function $\omega(n)$ that tends to infinity with n.

3 Lower bound in the case of 3–regular graphs

In this section we prove Theorem 1.1, thereby improving Lemma 2.4, which only gives an a.a.s. lower bound of $\frac{2}{3} - O\left(\frac{1}{\sqrt{n}}\right)$ for the modularity of the random 3–regular graph. Indeed, since the random 3–regular graph is a.a.s. connected, see for example ([3], Section 7.6), $|CC(G_3(n))| = 1$.

We work in the configuration model defined above. Choose a random vertex v_0 and start an exploration process, which goes as follows. At every step, fix a uniformly chosen open half-edge at some explored vertex (if there is no such edge, stop the process - this does not happen a.a.s.). Once we have chosen this halfedge, look where it goes. If it adds a new vertex, add it to the already explored ones and go to the next step. If it goes back to an already explored vertex, construct it and continue. By abuse of notation we call the explored graph at time t the component at time t since a.a.s. it is connected. We stop the exploration process when at least εn vertices have been explored. Together with the explored edges they will form a graph $C_0 = C_0(\varepsilon)$. We first give an a.a.s. estimate of the number of edges that will be present in C_0 . Let X(t) be the number of vertices in the component at time t, and let \mathcal{F}_t be the complete history of explored vertices and edges up to time t. We have that

$$\mathbb{E}[X(t+1) \mid \mathcal{F}_t] = X(t) + \frac{3(n-X(t))}{3n-2t-1}.$$

Since the reasoning behind this formula is often used in the sequel, we explain it here. Fix one unmatched half-edge just after step t emanating from a vertex already in the component at time t. Then, there are in total 3n - 2t - 1 remaining unmatched half-edges, and exactly 3(n - X(t)) of them are sticking out of vertices not yet in the component. Hence, the probability that the fixed half-edge is paired with a half-edge incident to a vertex not yet in the component is $\frac{3(n-X(t))}{3n-2t-1}$. Note that we also have X(0) = 0. Our goal now is to apply Theorem 2.6: we first transform the difference equation corresponding to the expected change into a differential equation and justify this step afterwards:

$$x'(t) = \frac{3 - 3x(t)}{3 - 2t}$$
 with initial value $x(0) = 0$.

The solution is given by

$$x(t) = 1 - \left(1 - \frac{2t}{3}\right)^{3/2}.$$

Fix $t_0 = t_0(\varepsilon) := \frac{3(1-(1-\varepsilon)^{2/3})}{2}$. Then, there are exactly εn explored vertices in $t_0 n + o(n)$ steps both in expectation and a.a.s. (the proof of the corresponding a.a.s. statement is given in the next paragraph).

We now justify the passage to a differential equation: first, the expected difference between X(t+1) and X(t) differs from $\frac{3-3x(t)}{3-2t}$, for n sufficiently large, by at most some term $\delta = O(1/n)$ as long as the number of non-explored edges is still cn for some c > 0. Next, for every $t \ge 0$, the difference between X(t+1) and X(t) is at most 1, and the initial values of the differential equation and of the difference equation match. Hence the three conditions of Theorem 2.6 are satisfied (with a = 1). Choosing $\lambda = n^{-1/3}$ (in fact, every λ of the type $n^{-\delta}$ with $0 < \delta < 1/2$ would work as well) and $\sigma = t_0(\varepsilon)$, we have that, by Theorem 2.6, with probability at least $1 - \exp(-\Theta(n^{1/3}))$, $\max_{0 \le t \le \sigma n} |X(i) - nx(i/n)| = O(\lambda n) = O(n^{2/3})$. All subsequent transformations of difference equations to differential equations could be justified in an analogous way, and thus we omit them in the sequel.

Phase 1.

After having found εn vertices, we are now ready for the first phase. Recall that we explored a component C_0 , which is a.a.s. connected, but not necessarily an induced subgraph of $G_3(n)$. We thus explore the open half-edges going out of the vertices of C_0 in search for cherries, whose center is an unexplored vertex, but whose two leaves are in C_0 , and also for edges in the component that have not been seen in the 0-th phase of construction of C_0 (see Figure 3).

We order the half-edges in the component not yet matched and at any step we check where a half-edge goes. Translate time so that the first phase starts at t = 0 and not at $t = t_0(\varepsilon)$, as it should have since it comes right after the 0-th phase. We denote by $X_0^1(t)$ the number of vertices of degree 0 at time t (that is, the number of vertices outside C_0 at time t, for which none of the three incident half-edges has been exposed), by $X_{1,1}^1(t)$ the vertices of degree 1 outside C_0 at time t (one half-edge of such vertex has been exposed) and by $X_{2,3}^1(t)$ the vertices of degree 2 or 3 outside C_0 at time t (2 or 3 half-edges of such a vertex have been exposed). We underline that $X_{1,1}^1(t)$ and $X_{2,3}^1(t)$ count only vertices that have had degree 0 at the end of the 0-th phase. Thus, in the beginning, $X_0^1(0) = (1 - \varepsilon)n$ and $X_{1,1}^1(0) = X_{2,3}^1(0) = 0$. We also denote by $A^1(t)$ the number of edges constructed in the component up to time t that have not been there at the end of the 0-th phase and by $H^1(t)$ the number of half-edges remaining to be tested. We have the following initial conditions: $A^1(0) = 0, H^1(0) = (3\varepsilon - 2t_0(\varepsilon))n = 3(\varepsilon + (1 - \varepsilon)^{2/3} - 1)n$. Let \mathcal{F}_t denote the σ -algebra containing the complete history of explored half-edges up to time t. We have the following equations:

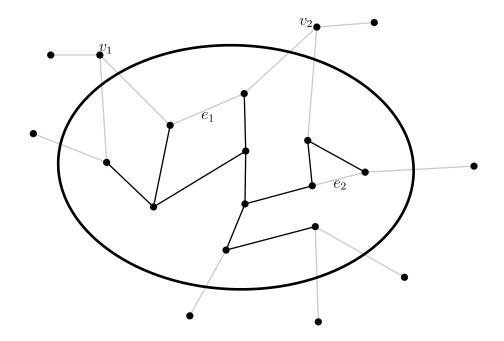


Figure 3: The black graph in the figure is C_0 . The solid black edges are the ones that have been explored during the 0-th phase, the opaque edges were not explored during the 0-th phase. The edges e_1 and e_2 are added to C_0 during the first phase since these are edges between two vertices explored during the 0-th phase. The vertices v_1 and v_2 are added to C_0 during the first phase since these are centers of cherries (u_i, v_i, w_i) with $u_i, w_i \in C_0$ for both i = 1, 2.

• The vertices of degree 0 can only disappear, and this happens exactly when one new vertex of degree 1 appears:

$$\mathbb{E}[X_0^1(t+1) \mid \mathcal{F}_t] = X_0^1(t) - \frac{3X_0^1(t)}{3n - 2t_0n - 2t - 1}.$$

In this case, the number of half-edges decreases by 1.

• The vertices of degree 1 disappear when a cherry is formed and appear when a vertex of degree 0 disappears:

$$\mathbb{E}[X_1^1(t+1) \mid \mathcal{F}_t] = X_1^1(t) + \frac{3X_0^1(t)}{3n - 2t_0n - 2t - 1} - \frac{2X_1^1(t)}{3n - 2t_0n - 2t - 1}$$

Here as well, the number of half-edges decreases by 1.

• The vertices of degree at least 2 counted by $X_{2,3}^1(t)$ appear exactly when a vertex of degree 1 disappears:

$$\mathbb{E}[X_{2,3}^{1}(t+1) \mid \mathcal{F}_{t}] = X_{2,3}^{1}(t) + \frac{2X_{1}^{1}(t)}{3n - 2t_{0}n - 2t - 1}$$

Moreover, at the creation of each vertex of degree 2, this vertex is immediately added to the explored component and its third half-edge, which stays unmatched up to this moment, is added to the ones to be tested. Thus, the number of half-edges does not change.

• The number of edges between vertices of the component can only increase at each step. The probability of this event depends on the number of half-edges yet to be tested:

$$\mathbb{E}[A^{1}(t+1) \mid \mathcal{F}_{t}] = A^{1}(t) + \frac{H^{1}(t) - 1}{3n - 2t_{0}n - 2t - 1}$$

At any step a new edge inside the explored component is constructed, and hence $H^1(t)$ decreases by 2.

• Finally, the equation for $H^1(t)$ is given by

$$\mathbb{E}[H^{1}(t+1) - H^{1}(t) \mid \mathcal{F}_{t}] = -1 + \mathbb{E}[X^{1}_{2,3}(t+1) - X^{1}_{2,3}(t) \mid \mathcal{F}_{t}] - \mathbb{E}[A^{1}(t+1) - A^{1}(t) \mid \mathcal{F}_{t}]$$

We remark that we continue until time $t_1(\varepsilon)$, which is the hitting time of $\varepsilon'n$ of the process $H^1(t)$ for some arbitrary $\varepsilon' > 0$, that is, the point, where the number of half-edges remaining to be tested is $\varepsilon'n$. In fact, for the purpose of Theorem 2.6 in this phase, one needs to choose ε' to be strictly positive so that σ can be set equal to $t_1(\varepsilon)$. However, ε' can be chosen as close to 0 as we wish. Since our work will come down to purely numerical computation in the end, we may assume that $\varepsilon' \approx 10^{-17}$, that is, smaller than the numerical error of our calculations. In the same way as before, it can be checked that the conditions for transforming the above equations of expected changes into differential equations are satisfied. Therefore, the use of differential equations as approximation of the random processes defined above is justified by Theorem 2.6. Rescaling the first process as $x_0(t) = X_0^1(\lfloor tn \rfloor)/n$ gives the following differential equation for the rescaled time parameter:

$$x'_0(t) = -\frac{3x_0(t)}{3 - 2t_0 - 2t}$$
 with $x_0(0) = 1 - \varepsilon$.

It has solution

$$x_0(t) = (1 - \varepsilon) \left(1 - \frac{2t}{3 - 2t_0} \right)^{3/2}.$$

Plugging in this solution into the second differential equation for $x_1(t) = X_1^1(\lfloor tn \rfloor)/n$ and after rescaling of the time parameter we get

$$x_1'(t) = \frac{3x_0(t)}{3 - 2t_0 - 2t} - \frac{2x_1(t)}{3 - 2t_0 - 2t}$$
 with $x_1(0) = 0$.

It has solution

$$x_1(t) = 3(1-\epsilon) \left(\left(1 - \frac{2t}{3-2t_0}\right) - \left(1 - \frac{2t}{3-2t_0}\right)^{3/2} \right)$$

Finally, the evolution of $x_2(t) = X_{2,3}^1(\lfloor tn \rfloor)/n$ is described by the equation

$$x'_{2}(t) = \frac{2x_{1}(t)}{3 - 2t_{0} - 2t}$$
 with $x_{2}(0) = 0$.

After integrating we get

$$x_2(t) = \frac{6(1-\varepsilon)}{3-2t_0}t + 2(1-\varepsilon)\left(\left(1-\frac{2t}{3-2t_0}\right)^{3/2} - 1\right).$$

Now, the same rescaling for $A^1(t)$ and $H^1(t)$ gives respectively

$$a'(t) = \frac{h(t)}{3 - 2t_0 - 2t}$$
 with $a(0) = 0$

and

$$h'(t) = -1 + x_2'(t) - a'(t) = -1 + x_2'(t) - \frac{h(t)}{3 - 2t_0 - 2t} \text{ with } h(0) = 3\varepsilon - 2t_0 = 3(\varepsilon + (1 - \varepsilon)^{2/3} - 1).$$

The solution of the second differential equation with this initial condition is given by

$$h(t) = (6\varepsilon - 3 - 2t_0) \left(1 - \frac{2t}{3 - 2t_0}\right) + 3(1 - \varepsilon) \left(1 - \frac{2t}{3 - 2t_0}\right)^{3/2}$$

Integrating the first equation to obtain a(t) and using the initial condition we obtained yields

$$a(t) = (2\varepsilon - 1/2 - t_0) - (3\varepsilon - 3/2 - t_0) \left(1 - \frac{2t}{3 - 2t_0}\right) - (1 - \varepsilon) \left(1 - \frac{2t}{3 - 2t_0}\right)^{3/2}$$

It remains to deduce the smallest time $t_1 = t_1(\varepsilon)$, for which $h(t_1) = 0$ and the first step terminates¹. This time is the minimal positive solution of

$$\left(6\varepsilon - 3 - 2t_0 + 3(1-\varepsilon)\sqrt{1 - \frac{2t}{3 - 2t_0}}\right)\left(1 - \frac{2t}{3 - 2t_0}\right) = 0.$$

The two solutions of this equation are

$$\tilde{t}(\varepsilon) = \frac{3-2t_0}{2} = \frac{3(1-\varepsilon)^{2/3}}{2}$$
 and $\tilde{\tilde{t}}(\varepsilon) = \frac{3}{2}(4(1-\varepsilon)^{1/3} - 3(1-\varepsilon)^{2/3} - 1).$

Moreover, $\tilde{\tilde{t}}(\varepsilon) < \tilde{t}(\varepsilon)$ for every ε such that

$$6\varepsilon - 3 - 2t_0(\varepsilon) < 0 \iff \varepsilon < \frac{7}{8}.$$

In the sequel we assume that $\varepsilon < 7/8$ and therefore $t_1 = t_1(\varepsilon) := \tilde{t}(\varepsilon)$. By choosing $\sigma = t_1(\varepsilon)$ and $\lambda = n^{-1/3}$ in Theorem 2.6 we deduce that with probability at least $1 - e^{-\Theta(n^{1/3})}$ one has

$$\begin{aligned} \max_{0 \le t \le \sigma n} |X_0^1(i) - nx_0(i/n)| &= O(\lambda n) = O(n^{2/3}), \\ \max_{0 \le t \le \sigma n} |X_1^1(i) - nx_1(i/n)| &= O(\lambda n) = O(n^{2/3}), \\ \max_{0 \le t \le \sigma n} |X_{2,3}^1(i) - nx_2(i/n)| &= O(\lambda n) = O(n^{2/3}), \\ \max_{0 \le t \le \sigma n} |A^1(i) - na(i/n)| &= O(\lambda n) = O(n^{2/3}) \text{ and} \\ \max_{0 \le t \le \sigma n} |H^1(i) - nh(i/n)| &= O(\lambda n) = O(n^{2/3}). \end{aligned}$$

Call the component that was built at the end of the first phase $C_1 = C_1(\varepsilon)$, and also call the component consisting of all explored vertices and edges by $\overline{C_1} = \overline{C_1}(\varepsilon)$. Clearly $C_0 \subseteq \overline{C_1} \subseteq \overline{C_1}$, see Figure 4.

Phase 2.

Now, having $2nx_1(t_1)$ open half-edges attached to the vertices of $\overline{C_1} \setminus C_1$, we start testing for chains of length 3, for which only the first and the fourth vertex are in C_1 and the rest are in $\overline{C_1} \setminus C_1$. In the beginning, we order the $2nx_1(t_1)$ half-edges given above and match them one by one to free half-edges in vertices of $G_3 \setminus C_1$. We underline that, for every half-edge that is matched to a vertex in $G_3 \setminus \overline{C_1}$, we reveal only the information that this half-edge is matched to an unexplored vertex and do not reveal to which one exactly. Once again, we do a translation of the time parameter t in order to start from 0 and not from $t_0 + t_1$. We define the random variable $Z_0(t)$ to be the number of edges leading to vertices in $G_3 \setminus \overline{C_1}$, and $Z_1(t)$ to be the number of edges formed between two vertices of $\overline{C_1} \setminus C_1$, see Figure 4.

¹Once again, formally we have to stop the process a little bit earlier in order to be able to apply Theorem 2.6 with σ being the corresponding boundary point. Here and in what follows, we ignore this fact due to numerical errors we commit anyway.

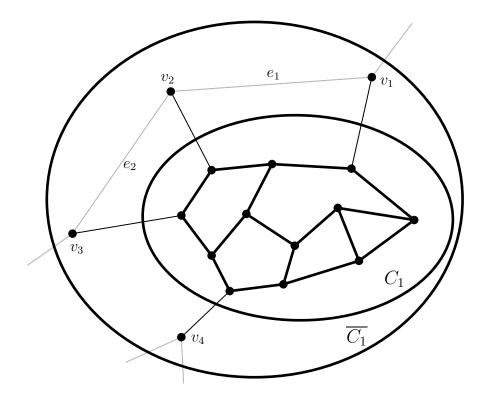


Figure 4: The figure describes the situation after the first phase. The thick black edges are the ones in C_1 , the thin black edges connect C_1 to explored vertices, which did not form cherries during the first phase and therefore are only present in $\overline{C_1}$, but not in C_1 . The grey edges are the ones explored during the second phase. The edges e_1 and e_2 and the vertices v_1, v_2, v_3 are added to the component after the first phase, since all of them participate in chains of length 3. For the remaining grey edges, we learn during the second phase that they are matched to unexplored vertices, and we therefore leave them outside C_2 . The vertex v_4 is also left outside C_2 since it does not participate in a chain of length 3.

We have $Z_0(t) + Z_1(t) = t$. Moreover, at time t (before scaling), one has $3X_0^1(t_1) - Z_0(t)$ open half-edges in vertices, unexplored after phase 1 - that is, in $G_3 \setminus \overline{C_1}$. On the other hand, the total amount of open half-edges up to time t is $3n - 2t_0n - 2t_1n - 2t - 1$. Thus clearly, for every half-edge matched to some vertex in $G_3 \setminus \overline{C_1}$, the number of open half-edges attached to unexplored vertices in $G_3 \setminus \overline{C_1}$ decreases by 1. We deduce that

$$\mathbb{E}[Z_0(t+1) \mid \mathcal{F}_t] = Z_0(t) + \frac{3X_0^1(t_1n) - Z_0(t)}{3n - 2t_0n - 2t_1n - 2t - 1}$$

We also have $Z_0(0) = 0$. As before, we rescale the time parameter t and transform the difference equation into a differential equation by setting $z_0(t) = Z_0(\lfloor tn \rfloor)/n$. We stop when $Z_0(t) + 2Z_1(t) = 2X_1^1(t_1n)$ or equivalently $Z_0(t) = 2t - 2X_1^1(t_1n)$: at this moment we know that all $2X_1^1(t_1)$ open half-edges in the vertices of $\overline{C_1} \setminus C_1$ have been processed during phase 2.

In other words, we will be looking for the smallest positive solution $t_2 = t_2(\varepsilon)$ of the corresponding equation for the rescaled time parameter

$$z_0(t) = 2t - 2x_1(t_1), (4)$$

where z_0 is given by the solution of the differential equation

$$z'_0(t) = \frac{3x_0(t_1) - z_0(t)}{3 - 2t_0 - 2t_1 - 2t} \text{ with } z_0(0) = 0.$$

One easily verifies that it is given by

$$z_0(t) = 3x_0(t_1) \left(1 - \sqrt{1 - \frac{2t}{3 - 2t_0 - 2t_1}} \right).$$

Solving (4) for the rescaled time parameter boils down to solving the quadratic equation

$$4t^{2} + \left(\frac{18x_{0}^{2}(t_{1})}{Q} - 4P\right)t + \left(P^{2} - 9x_{0}^{2}(t_{1})\right) = 0,$$

where

$$P = P(\varepsilon) := 3x_0(t_1(\varepsilon)) + 2x_1(t_1(\varepsilon)) \text{ and } Q = Q(\varepsilon) := 3 - 2t_0(\varepsilon) - 2t_1(\varepsilon).$$

The solutions are given by

$$t_{\pm}(\varepsilon) = \frac{P}{2} - \frac{9x_0^2(t_1) \mp \sqrt{81x_0^4(t_1) - 36x_0^2(t_1)PQ + 36x_0^2(t_1)Q^2}}{4Q}$$

By Vieta's formulas one has $t_{-}(\varepsilon)t_{+}(\varepsilon) = \frac{P^2 - 9x_0^2(t_1)}{4} > 0$, so the two roots have the same sign, and $t_{-}(\varepsilon) + t_{+}(\varepsilon) = P - \frac{9x_0^2(t_1)}{2Q} > 0$ under the assumption $\varepsilon < 7/8$ (this can be checked by elementary algebraic transformations). Thus, in our setting both roots are positive and thus one has

$$t_2 = t_2(\varepsilon) := t_-(\varepsilon)$$

In order to continue with the analysis, we first state and prove the following lemma:

Lemma 3.1. Conditionally on having e edges on the set of $nx_1(t_1)$ vertices of $\overline{C_1} \setminus C_1$, the distribution of the graph on this set of vertices and e edges is uniform among the graphs of degree at most 2 and e edges.

Proof. This follows from the fact that the matching of the open half-edges after the first phase is uniform (i.e., a configuration model). Indeed, any conditioning on a uniform matching distribution leads to a uniform distribution on the set of configurations, which satisfy the restrictions, imposed by the conditioning. In our case, the restriction is that the number of edges between vertices of $\overline{C_1} \setminus C_1$ is fixed.

Thus, in order to calculate how many vertices of $\overline{C_1} \setminus C_1$ participate in chains of length 3, we apply Lemma 2.8 with $a = x_1(t_1)$, where the urns are the vertices with 2 open half-edges, and $b = z_1(t_2)$, where the balls are the half-edges matched to vertices in $\overline{C_1} \setminus C_1$, which participate in edges between two vertices in $\overline{C_1} \setminus C_1$. Indeed, Lemma 3.1 justifies that, conditionally on the number of edges in the graph induced by $\overline{C_1} \setminus C_1$, this graph may be constructed by attaching half-edges one by one uniformly at random so that no vertex is attached to more than 2 new half-edges, and matching them according to the configuration model. We deduce that the number of vertices participating in chains of length 3 is a.a.s. $\frac{z_1(t_2)(2x_1(t_1) - z_1(t_2))}{x_1(t_1)}n + o(n)$. We add then the vertices and edges participating in chains of length 3 to the component, thus adding a.a.s.

$$\frac{z_1(t_2)(2x_1(t_1) - z_1(t_2))}{x_1(t_1)}n + o(n)$$
(5)

vertices and

$$\frac{z_1(t_2)(2x_1(t_1) - z_1(t_2))}{x_1(t_1)}n + z_1(t_2)n + o(n)$$

edges to the component C_1 . This produces a component C_2 with a.a.s.

$$\left(\varepsilon + x_2(t_1) + \frac{z_1(t_2)(2x_1(t_1) - z_1(t_2))}{x_1(t_1)}\right)n + o(n)$$

vertices and

$$\left(t_0 + a(t_1) + 2x_2(t_1) + \frac{z_1(t_2)(2x_1(t_1) - z_1(t_2))}{x_1(t_1)} + z_1(t_2)\right)n + o(n)$$

edges. We condition on this information in the sequel. This finishes the second phase.

Phase 3.

The third phase will count the cherries that have their first and third vertex in $\overline{C_1} \setminus C_2$ and center in $G_3 \setminus \overline{C_1}$. Of course, some vertices from $G_3 \setminus \overline{C_1}$ can be connected also to the vertices in $C_2 \setminus C_1$ that we added during the second phase to C_1 , but this would only increase the modularity. Since our lower bound will not be sharp, we allow ourselves a bit of a tolerance in this third phase for the sake of a less technical analysis. Our analysis goes as follows: we know that a.a.s. there are $z_0(t_2)n + o(n)$ edges between the vertices of $\overline{C_1} \setminus C_2$ and $G_3 \setminus \overline{C_1}$. First, choose the half-edges in the vertices of $G_3 \setminus \overline{C_1}$ that participate in the above edges uniformly at random. Then, match them uniformly at random to the half-edges sticking out of the vertices in $\overline{C_1} \setminus C_2$. This two-step procedure will allow us to learn the number of vertices in $G_3 \setminus \overline{C_1}$ to be added to C_2 at the first step and the number of vertices in $\overline{C_1} \setminus C_2$ to be addded to C_2 at the second step.

In the beginning, we have $\left(x_1(t_1) - \frac{z_1(t_2)(2x_1(t_1) - z_1(t_2))}{x_1(t_1)}\right)n + o(n)$ vertices in $\overline{C_1} \setminus C_2$ and twice as many edges between $G_3 \setminus \overline{C_1}$ and $\overline{C_1} \setminus C_2$ (recall that we condition on success of the previous stages). Start attaching these edges to vertices in $G_3 \setminus \overline{C_1}$. Let $W_i(t)$ be the random variable counting the number of vertices in $G_3 \setminus \overline{C_1}$ of degree *i* at time *t* for i = 0, 1, 2, 3. We have the following initial condition (directly after scaling, as in previous phases):

$$w_0(0) = x_0(t_1), w_1(0) = w_2(0) = w_3(0) = 0.$$

We have

$$\begin{split} \mathbb{E}[W_0(t+1) \mid \mathcal{F}_t] &= W_0(t) - \frac{3W_0(t)}{3x_0(t_1)n - t}, \\ \mathbb{E}[W_1(t+1) \mid \mathcal{F}_t] &= W_1(t) + \frac{3W_0(t)}{3x_0(t_1)n - t} - \frac{2W_1(t)}{3x_0(t_1)n - t}, \\ \mathbb{E}[W_2(t+1) \mid \mathcal{F}_t] &= W_2(t) + \frac{2W_1(t)}{3x_0(t_1)n - t} - \frac{W_2(t)}{3x_0(t_1)n - t}, \\ \mathbb{E}[W_3(t+1) \mid \mathcal{F}_t] &= W_3(t) + \frac{W_2(t)}{3x_0(t_1)n - t}. \end{split}$$

Transforming these into differential equations (as before) gives

$$w_0'(t) = -\frac{3w_0(t)}{3x_0(t_1) - t} \text{ with } w_0(0) = x_0(t_1),$$

$$w_1'(t) = \frac{3w_0(t)}{3x_0(t_1) - t} - \frac{2w_1(t)}{3x_0(t_1) - t} \text{ with } w_1(0) = 0,$$

$$w_2'(t) = \frac{2w_1(t)}{3x_0(t_1) - t} - \frac{w_2(t)}{3x_0(t_1) - t} \text{ with } w_2(0) = 0,$$

$$w_3'(t) = \frac{w_2(t)}{3x_0(t_1) - t} \text{ with } w_3(0) = 0.$$

Solving these differential equations we obtain

$$w_0(t) = \frac{(3x_0(t_1) - t)^3}{27x_0(t_1)^2},$$

$$w_1(t) = \frac{t(t - 3x_0(t_1))^2}{9x_0(t_1)^2},$$

$$w_2(t) = \frac{t^2(3x_0(t_1) - t)}{9x_0(t_1)^2},$$

$$w_3(t) = \frac{t^3}{27x_0(t_1)^2}.$$

The time $t_3 = t_3(\varepsilon)$, at which the process stops, is the available number of edges between $G_3 \setminus \overline{C_1}$ and $\overline{C_1} \setminus C_2$, more precisely

$$t_3 := 2\left(x_1(t_1) - \frac{z_1(t_2)(2x_1(t_1) - z_1(t_2))}{x_1(t_1)}\right)n + o(n).$$

Now we observe that, once the half-edges are attached to the vertices of $G_3 \setminus \overline{C_1}$, we can match them uniformly at random to the $2\left(x_1(t_1) - \frac{z_1(t_2)(2x_1(t_1) - z_1(t_2))}{x_1(t_1)}\right)n + o(n)$ open half-edges, sticking out of the vertices in $\overline{C_1} \setminus C_2$. Indeed, since we consider a restriction of the configuration model, this additional matching is done uniformly at random and, once again, can be analyzed via the differential equation method (we omit the justification). We use Lemma 2.8 with $a = \left(x_1(t_1) - \frac{z_1(t_2)(2x_1(t_1) - z_1(t_2))}{x_1(t_1)}\right)$, which is the number of vertices in $\overline{C_1} \setminus C_2$, and $2b = 2w_2(t_3) + 3w_3(t_3)$, which is the number of half-edges in vertices of $G_3 \setminus \overline{C_1}$, having at least two edges to $\overline{C_1} \setminus C_2$, to conclude that there are a.a.s.

$$\frac{\left(w_2(t_3) + \frac{3w_3(t_3)}{2}\right)\left(2\left(x_1(t_1) - \frac{z_1(t_2)(2x_1(t_1) - z_1(t_2))}{x_1(t_1)}\right) - w_2(t_3) - \frac{3w_3(t_3)}{2}\right)}{\left(x_1(t_1) - \frac{z_1(t_2)(2x_1(t_1) - z_1(t_2))}{x_1(t_1)}\right)}n + o(n)$$

vertices in $\overline{C_1} \setminus C_2$ to be added to C_2 after phase 3 to form the component $C_3 = C_3(\varepsilon)$.

Finally, the total number of vertices in the component C_3 after the third phase is a.a.s.

$$v_{3}(\varepsilon) = \left(\varepsilon + x_{2}(t_{1}) + \frac{z_{1}(t_{2})(2x_{1}(t_{1}) - z_{1}(t_{2}))}{x_{1}(t_{1})}\right)n + w_{2}(t_{3})n + w_{3}(t_{3})n + \frac{\left(w_{2}(t_{3}) + \frac{3w_{3}(t_{3})}{2}\right)\left(2\left(x_{1}(t_{1}) - \frac{z_{1}(t_{2})(2x_{1}(t_{1}) - z_{1}(t_{2}))}{x_{1}(t_{1})}\right) - w_{2}(t_{3}) - \frac{3w_{3}(t_{3})}{2}\right)}{\left(x_{1}(t_{1}) - \frac{z_{1}(t_{2})(2x_{1}(t_{1}) - z_{1}(t_{2}))}{x_{1}(t_{1})}\right)}n + o(n).$$

The total number of edges induced by the vertices of C_3 is a.a.s. also at least

$$e_{3}(\varepsilon) = \left(t_{0} + a(t_{1}) + 2x_{2}(t_{1}) + \frac{z_{1}(t_{2})(2x_{1}(t_{1}) - z_{1}(t_{2}))}{x_{1}(t_{1})} + z_{1}(t_{2})\right)n + 2w_{2}(t_{3})n + 3w_{3}(t_{3})n + \frac{w_{2}(t_{3}) + \frac{3w_{3}(t_{3})}{2}}{2}\right)\left(2\left(x_{1}(t_{1}) - \frac{z_{1}(t_{2})(2x_{1}(t_{1}) - z_{1}(t_{2}))}{x_{1}(t_{1})}\right) - w_{2}(t_{3}) - \frac{3w_{3}(t_{3})}{2}\right) - \frac{1}{2}n + o(n).$$

We now calculate the relative modularity of the component C_3 after the third phase - it is given by

$$q_r(C_3) = \frac{2e_3}{3v_3} - v_3$$

Optimizing $q_r(C_3) = q_r(C_3(\varepsilon))$ over $\varepsilon \in [0, 7/8]$ gives $\varepsilon = 0.037562$. For this choice of ε one obtains $q_r(C_3) = 0.674701 > \frac{2}{3}$. It would now be sufficient to prove that the graph induced by $V \setminus C_3$ has relative modularity at least 2/3. Rather than doing this directly, however, we add some more vertices to C_3 first.

First, let us analyze under which conditions the operation of adding a cherry (recall that this is a path of length 2 with first and last vertex in a component and center outside of the component) to a component C increases the relative modularity of C. Indeed, one needs that

$$\frac{2e(C)}{3|C|} - \frac{|C|}{n} \le \frac{2(e(C)+2)}{3(|C|+1)} - \frac{|C|+1}{n} \iff n(3|C| + (9|C| - 6e(C))) \ge 3|C|(3|C|+3).$$

Since we are in the setting of 3-regular graphs, $9|C| \ge 6e(C)$ and therefore, for a cherry to increase the modularity of a component C when (its center is) added to C it is sufficient that $|C| \le n/3 - 1$.

We now construct a component $\overline{C_3}$ by adding any cherries with first and last vertex in C_3 and center outside C_3 . For this, one may explore the half-edges attached to vertices in $C_2 \setminus C_1$, which were unexplored until the end of the third phase. The procedure of adding cherries was explained in the analysis of phase 1. We just underline that one path of length 2 may be such that one may not add it directly to C_3 , but after a couple of other cherries have been already added to C_3 it may become a cherry itself. Since one may explicitly calculate the size of C_3 immediately after the third phase, which is $|C_3| = |C_3(0.037562)| =$ 0.044783n, even when we add all available cherries we will not increase the size of C_3 more than four times since at each step $e(C_3, V \setminus C_3)$ decreases by 1 and the maximal degree in G_3 is 3. Thus, $|C_3|$ remains smaller than n/3 - 1 throughout the whole process. By doing another analysis via the differential equation method one could get an explicit value for $\overline{C_3}$ and thus get an improved lower bound, but in the sequel we only use that $|\overline{C_3}| \ge |C_3|$.

Let us now analyze how the complement of $\overline{C_3}$ looks like after all cherries with respect to C_3 have been consecutively added to C_3 . It contains only vertices of degree 2 and 3. However, some edges have been exposed by now - these are the edges incident to the vertices in $\overline{C_1} \setminus C_3$. Let v be one such vertex and u, w be its neighbors outside C_3 . There are two cases (see Figure 5):

1. u (or w) became a cherry at one point with respect to C_3 in the construction of $\overline{C_3}$. Then, one adds u to C_3 and v becomes a cherry with respect to C_3 . Then, one adds v.

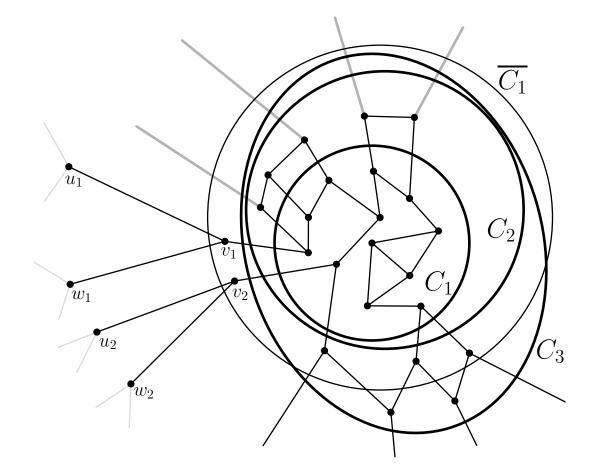


Figure 5: The first, the second and the third phase in one figure. The exposed edges after the third phase are colored in black. After the third phase, do a step-by-step exposure of the thick grey edges - these are the unexposed edges attached to vertices in $C_2 \setminus C_1$ - and repeat the procedure of adding cherries to C_3 performed in phase 1. After that, contract the remaining paths in $G_3 \setminus \overline{C_3}$ of length 2 of exposed edges left with centers in $\overline{C_1} \setminus C_3$ as, for example, (u_1, v_1, w_1) and (u_2, v_2, w_2) in the figure. Then, the vertices outside $\overline{C_3}$ after the contractions have degrees 2, 3 and 4, and the modified graph after the contractions follows a configuration model on the given degree sequence (note that all explored edges have been contracted).

2. Neither u nor w become cherries. Then, at least one edge incident to u and at least one edge incident to w go to vertices of $G_3 \setminus \{\overline{C_3} \cup v\}$. Therefore, contracting the edges uv and vw produces a vertex of degree at least 2 in $G_3 \setminus \overline{C_3}$.

Performing the contractions given in point 2 above, one is left with a configuration model for the complement of $\overline{C_3}$ of minimal degree 2, where a positive proportion of the vertices have degree at least 3. Indeed, one has that $|\overline{C_3}(0.037562)| \leq 4 \times 0.044784n = 0.179136n$ and $|\overline{C_1}(0.037562) \setminus C_2(0.037562)| \leq 3|C_3(0.037562)| \leq 0.134353n$. One deduces that, first, the number of contracted edges is at most $2 \times 0.134353n$, and second, the number of vertices of degree 2 in $G_3 \setminus \overline{C_3}(0.037562)$ is at most $3|\overline{C_3}(0.037562)| \leq 0.537412n$. One deduces that the number of vertices of degree 3 in $G_3 \setminus \overline{C_3}$ is at least $n-3|\overline{C_3}(0.037562)| - |\overline{C_3}(0.037562)| = 0.283456n$: we take out the vertices in $\overline{C_3}(0.037562)$ as well as the vertices that might participate in edge contractions - these are vertices at distance at most 2 from $\overline{C_3}(0.037562)$.

Now, a direct application of Lemma 2.9 for the complement of $\overline{C_3}$ after the contractions of the explored edges in point 2 above gives that a.a.s. at most log *n* vertices of $G_3 \setminus \overline{C_3}$ are outside the giant component C'_{\max} in $G_3 \setminus \overline{C_3}$. Since contractions do not modify connectivity, before contractions one should have that $G_3 \setminus \overline{C_3}$ must contain a giant component C_{\max} and all but at most $3 \log n$ vertices must be in it a.a.s. (indeed, every vertex participates in at most 2 contracted edges).

By Lemma 2.1 applied to a spanning tree of C_{max} , one may divide C_{max} into connected parts (A_1, A_2, \ldots, A_k) of orders between $\lfloor \sqrt{n} \rfloor$ and $\Delta \lceil \sqrt{n} \rceil$. Thus, setting

$$\mathcal{A} = \left\{ A_0 := \overline{C_3}, A_1, A_2, \dots, A_k, A_{k+1} := V \setminus \{\overline{C_3} \cup C_{\max}\} \right\},\$$

and observing that every part A_i satisfies $q_r(A_i) \ge \frac{2}{3} + o(1)$ (which holds for a tree of maximum degree at most 3) we obtain

$$q^{*}(G) \geq q(\mathcal{A}) \geq q_{r}(\overline{C_{3}}) \frac{|\overline{C_{3}}|}{n} + \sum_{1 \leq i \leq k} q_{r}(A_{i}) \frac{|A_{i}|}{n}$$
$$\geq q_{r}(C_{3}) \frac{|\overline{C_{3}}|}{n} + \frac{2}{3} \frac{(1 - |\overline{C_{3}}|)}{n}$$
$$\geq 0.667026 - o(1),$$

where we used that $q_r(\overline{C_3}) \ge q_r(C_3)$ and that $|\overline{C_3}| \ge |C_3| \ge 0.044783n$. Once again we point out that a slightly improved lower bound could be obtained by calculating an explicit value of $|\overline{C_3}|$ but we left this out for the sake of simplicity. The proof of Theorem 1.1 is completed.

4 Upper bound for random 3–regular graphs

In this section we show that a.a.s. the modularity of a random 3-regular graph $G_3 = G_3(n)$ is at most 0.789998.

Suppose therefore that in $G_{n,3}$ there is a partition $\mathcal{A} = (A_1, A_2, \ldots, A_k)$ with modularity at least 0.789998. More formally,

$$\sum_{i=1}^{k} \frac{|A_i|}{n} q_r(A_i) \ge 0.789998,$$

and therefore there is $i \in [k]$, for which $q_r(A_i) \ge 0.789998$. By definition of A_i , this means that

$$\frac{2e(A_i)}{3|A_i|} - \frac{|A_i|}{n} \ge 0.789998.$$
(6)

We will show that a.a.s. such a set does not exist in $G_3(n)$. Fix the set $A \subseteq V$ with the largest relative modularity in G_3 among all subsets of V and suppose that its relative modularity is at least 0.789998. We start with a simple observation:

Observation 4.1. $G_3[A]$ is a connected graph.

Proof. Let $S \subseteq V(G_3)$ be a union of disjoint non-empty sets S', S'' such that e(S', S'') = 0. Since $e(S' \cup S'') = e(S') + e(S'')$,

$$q_r(S) = \frac{2e(S)}{3|S|} - \frac{|S|}{n} < \frac{|S'|}{|S|} \left(\frac{2e(S')}{3|S'|} - \frac{|S'|}{n}\right) + \frac{|S''|}{|S|} \left(\frac{2e(S'')}{3|S''|} - \frac{|S''|}{n}\right) \le \max\{q_r(S'), q_r(S'')\}.$$

Since A is the vertex set with maximal relative modularity, $G_3[A]$ must be a connected graph.

Lemma 4.2. A.a.s. there is $\varepsilon_0 > 0$, for which $|A| \ge \varepsilon_0 n$.

Proof. Suppose the contrary and fix $\varepsilon_0 > 0$ to be chosen later. Let $|A| = s \leq \varepsilon_0 n$. Note that in order for $A_i = A$ to satisfy (6) we must have

$$e(A) \ge \frac{3 \times 0.789998s}{2} = 1.184997s,$$

or equivalently in terms of the density, we must have

$$\frac{e(A)}{s} \ge 1.184997.$$

First, for any constant C > 0 we cannot have $s \le C$, since by [16], Proof of Theorem 9.5, a.a.s. there is no subgraph of fixed size with more edges than vertices, so we may assume in the sequel that s is larger than any fixed positive constant (in fact $s \ge 11$ suffices). Next, we may assume that the graph induced by A contains a spanning tree of maximal degree 3 on s vertices, and there are at least 0.184997s edges added inside A on top of the spanning tree. Since choosing such an unlabeled tree on s vertices can be done in at most $\frac{C^s}{s^{3/2}}$ ways with $C \approx 2.483253$, see [13] and [14]. Now we bound from above the probability that there is a set A of size s such that $q_r(A) \ge 0.789998$ using a union bound over all subsets of V of size s:

- There are $\binom{n}{s}$ subsets of size s of V.
- One chooses an unlabeled spanning tree on the given s vertices of maximal degree at most 3 in $\frac{C^s}{s^{3/2}}$ ways.
- One chooses the labels of the *s* vertices in *s*! ways.
- One chooses $s' \in [0.184997s, s]$ vertices, which will be incident to the additional $m \ge 0.184997s$, edges in the component, i.e., the ones that do not participate in the spanning tree.
- For every vertex, one multiplies by a factor of 2 to choose if one or two half-edges (if present) will participate in the additional edges outside the spanning tree.
- Then, one multiplies by (2m-1)!! to choose the matching within the chosen edges.
- Then, one multiplies by (3n 2(s 1) 2m 1)!! for the matching of all other half-edges.
- Then we divide by the probability $\frac{1}{(3n-1)!!}$ that a particular graph appears.

In total, we obtain

$$\binom{n}{s} \frac{C^s}{s^{3/2}} s! \binom{s}{s'} 2^{s'} (2m-1)!! (3n-2(s-1)-2m-1)!! \frac{1}{(3n-1)!!}$$

$$\leq \frac{(3C)^s}{\sqrt{s}} \binom{n}{s} \frac{(s-1)!(2m-1)!!(3n-2(s-1)-2m-1)!!}{(3n-1)!!}$$

$$\leq \frac{(3C)^s}{s^{3/2}} \prod_{0 \le i \le s-1} \frac{n-i}{3n-2i-1} \prod_{s \le i \le s+m-2} \frac{2m+2s-2i-1}{3n-2i-1}$$

$$\leq \frac{(3C)^s}{s^{3/2}} \frac{2}{3^s} \prod_{0 \le i \le m-2} \frac{2m-2i-1}{3n-2s-2i-1}$$

$$\leq \frac{2C^s}{s^{3/2}} \left(\frac{2m-1}{3n-2s-1}\right)^{m-1}$$

$$\leq \frac{2C^s}{s^{3/2}} \left(\frac{s+1}{3n-2s-1}\right)^{0.184997s-1}$$

$$\leq 2C^{\frac{1}{0.184997}} \left(\frac{C^{\frac{1}{0.184997}}(s+1)}{3n-2s-1}\right)^{0.184997s-1}$$

For every large enough n, summing the above upper bound over the interval $s \in [11, \log n]$ gives an upper bound of

$$\frac{24C^{11}\log n}{(3n-23)^{1.03497}}$$

and summing over the interval $s \in [\log n, \varepsilon_0 n]$ with ε_0 such that

$$2C^{\frac{1}{0.184997}}\varepsilon_0 = 3 - 2\varepsilon_0$$

gives an upper bound of

$$2C^{\frac{1}{0.184997}} \sum_{\log n \le i \le \varepsilon_0 n} \frac{1}{2^{0.184997i}} \le \frac{2C^{\frac{1}{0.184997}}}{(1 - \frac{1}{2^{0.184997}})2^{0.184997\log n}}.$$

Summing both bounds gives that the probability of having a subset of $V(G_3)$ of at most $\varepsilon_0 n$ vertices, where $\varepsilon_0 > 0$ was given above, inducing a subgraph of G_3 of relative modularity at least 0.789998 tends to 0 with n. The lemma is proved.

Due to Lemma 4.2 we assume from now on that $|A| \ge \varepsilon_0 n$. Let $|A| = \varepsilon n$ for some $\varepsilon \ge \varepsilon_0 > 0$. Since $q_r(A) \ge 0.789998$, we conclude that

$$e(A) \geq \frac{3\varepsilon n}{2}(0.789998 + \varepsilon) \geq \frac{3\varepsilon n}{2} \left(\frac{2}{3} + 0.123331 + \varepsilon\right) = (1 + 3(0.123331 + \varepsilon)/2)\varepsilon n,$$

i.e., the density of A is at least $(1 + 3(0.123331 + \varepsilon)/2)$.

Now, for $k \in [\varepsilon_0 n, n/2]$, let B_k be the subset of V of size k inducing a connected graph $G_3[B_k]$ with maximal number of edges. By assumption there is $k \in [\varepsilon_0 n, n/2]$ such that the given density is at least

$$1 + \frac{3}{2}\left(\frac{k}{n} + 0.123331\right).$$

We prove that if such a set B_k exists for some k in the given range, then one may find a set B such that

1. $G_3[B]$ and $G_3[V \setminus B]$ both contain only vertices of degree 2 and 3,

2. $\varepsilon_0 n \le |B| \le n/2$, and 3.

$$e(G_3[B]) \ge \left(1 + \frac{3}{2}\left(0.123331 + \frac{|B|}{n}\right)\right)|B|$$

For the sake of contradiction, assume that no set B exists. Let \overline{B} be a set that satisfies conditions 2 and 3 above (such a set exists by assumption), for which the quantity

$$e(G_3[\overline{B}]) - \left(1 + \frac{3}{2}\left(0.123331 + \frac{|B|}{n}\right)\right)|\overline{B}|$$

is maximal.

Lemma 4.3. For every $n \ge 10$, the graph $G_3[V \setminus \overline{B}]$ contains only vertices of degree 2 and 3.

Proof. We argue by contradiction. Suppose that there are edges uv, vw in G_3 such that $u, w \in \overline{B}$ and $v \in V \setminus \overline{B}$. Then, adding v to \overline{B} produces a graph with $e(G_3[\overline{B}]) + 2$ edges. On the one hand, one has that

$$\left(1 + \frac{3}{2} \left(0.123331 + \frac{|\overline{B}| + 1}{n}\right)\right) (|\overline{B}| + 1)$$

$$= \left(1 + \frac{3}{2} \left(0.123331 + \frac{|\overline{B}|}{n}\right)\right) |\overline{B}| + 1 + \frac{3}{2} \left(0.123331 + \frac{|\overline{B}|}{n}\right) + \frac{3}{2n} |\overline{B}| + \frac{3}{2n}$$

$$= \left(1 + \frac{3}{2} \left(0.123331 + \frac{|\overline{B}|}{n}\right)\right) |\overline{B}| + 1.1849965 + \frac{3|\overline{B}| + 3/2}{n}.$$

On the other hand, since the density of a component cannot become larger than 3/2, we have that

$$1 + \frac{3}{2} \left(0.123331 + \frac{|\overline{B}|}{n} \right) \le \frac{3}{2} \iff |\overline{B}| \le 0.210002n.$$

Since this is the case, one has that for every $n \geq 10$

$$e(G_3[\overline{B} \cup v]) - \left(1 + \frac{3}{2}\left(0.123331 + \frac{|\overline{B} \cup v|}{n}\right)\right) (|\overline{B} \cup v|)$$

$$= e(G_3[\overline{B}]) + 2 - \left(1 + \frac{3}{2}\left(0.123331 + \frac{|\overline{B}|}{n}\right)\right) |\overline{B}| - 1.1849965 - \frac{3|\overline{B}| + 3/2}{n}$$

$$> e(G_3[\overline{B}]) - \left(1 + \frac{3}{2}\left(0.123331 + \frac{|\overline{B}|}{n}\right)\right) |\overline{B}|.$$

This is a contradiction with the choice of \overline{B} . The lemma is proved.

Lemma 4.4. For every $n \ge 10$, the graph $G_3[\overline{B}]$ contains only vertices of degree 2 and 3.

Proof. We argue by contradiction. Suppose that v is a vertex of degree 1 in $G_3[\overline{B}]$. Then, one has $e(G_3[\overline{B} \setminus v]) = e(G_3[\overline{B}]) - 1$ and

$$\left(1 + \frac{3}{2}\left(0.123331 + \frac{|\overline{B}| - 1}{n}\right)\right) (|\overline{B}| - 1)$$
$$= \left(1 + \frac{3}{2}\left(0.123331 + \frac{|\overline{B}|}{n}\right)\right) |\overline{B}| - \left(1 + \frac{3}{2}\left(0.123331 + \frac{|\overline{B}|}{n}\right)\right) - \frac{3|\overline{B}|}{2n} + \frac{3}{2n}.$$

One immediately deduces that

$$e(G_3[\overline{B} \setminus v]) - \left(1 + \frac{3}{2}\left(0.123331 + \frac{|\overline{B} \setminus v|}{n}\right)\right)(|\overline{B} \setminus v|) > e(G_3[\overline{B}]) - \left(1 + \frac{3}{2}\left(0.123331 + \frac{|\overline{B}|}{n}\right)\right)|\overline{B}|.$$

This is a contradiction with the choice of \overline{B} . The lemma is proved.

Corollary 4.5. For every $n \ge 10$, the set \overline{B} satisfies 1.

Proof. This follows directly from Lemma 4.3 and Lemma 4.4.

Proof of Theorem 1.2. We apply the first moment method to count the number of sets B with $|B| = \varepsilon n$ for some $\varepsilon \in [\varepsilon_0, 1/2]$ satisfying conditions 1 and 3 from above. We proceed as follows:

- First we choose εn vertices out of n that belong to B in $\binom{n}{\varepsilon n}$ ways.
- We choose a number of βn vertices in B in $\binom{\varepsilon n}{\beta n}$ ways and βn vertices in $V \setminus B$ in $\binom{(1-\varepsilon)n}{\beta n}$ ways. These vertices will be endvertices of the edges between B and $V \setminus B$ and therefore $\beta \leq (1-3(0.123331+\varepsilon))\varepsilon$, which follows directly from condition 3.
- For each of the vertices chosen above, choose a half-edge that will participate in the edge between B and $V \setminus B$ in three ways, and match the given half-edges in $(\beta n)!$ ways.
- Choose a graph on the vertices of B with βn vertices of degree 2 (the ones chosen above) and $(\varepsilon \beta)n$ vertices of degree 3. By Corollary 2.3 with $m = (3\varepsilon \beta)n/2$ there are

$$\Theta\left(\frac{((3\varepsilon-\beta)n)!}{2^{(3\varepsilon-\beta)n/2}((3\varepsilon-\beta)n/2)!}\frac{1}{2^{\beta n}}\frac{1}{6^{(\varepsilon-\beta)n}}\right)$$

choices. Multiply by a factor of $2^{\beta n} 6^{(\varepsilon - \beta)n}$ to count configurations with labeled half-edges rather than graphs.

• Then, choose a graph over the vertices of $V \setminus B$ with βn vertices of degree 2 (the ones chosen above) and $(1 - \varepsilon - \beta)n$ vertices of degree 3. By Corollary 2.3 with $m = (3(1 - \varepsilon) - \beta)n/2$ there are

$$\Theta\left(\frac{((3(1-\varepsilon)-\beta)n)!}{2^{(3(1-\varepsilon)-\beta)n/2}((3(1-\varepsilon)-\beta)n/2)!}\frac{1}{2^{\beta n}}\frac{1}{6^{(1-\varepsilon-\beta)n}}\right)$$

choices. Multiply by a factor of $2^{\beta n} 6^{(1-\varepsilon-\beta)n}$ to count configurations with labeled half-edges rather than graphs.

• Divide by the total number (3n-1)!! of configurations to reduce the counting above to an expectation.

Multiplying all factors leads to the following formula, which gives the order of the expectation of the number of cuts $(B, V \setminus B)$ in $G_3(n)$:

$$\binom{n}{\varepsilon n}\binom{\varepsilon n}{\beta n}\binom{(1-\varepsilon)n}{\beta n}3^{2\beta n}(\beta n)!\frac{((3\varepsilon-\beta)n)!}{2^{(3\varepsilon-\beta)n/2}((3\varepsilon-\beta)n/2)!}\frac{((3(1-\varepsilon)-\beta)n)!}{2^{(3(1-\varepsilon)-\beta)n/2}((3(1-\varepsilon)-\beta)n/2)!}\frac{1}{(3n-1)!!}.$$

Applying Stirling's formula given by $k! \sim (k/e)^k \sqrt{2\pi k}$ to all factorials and taking the *n*-th root while ignoring factors of subexponential order leads us to

$$\frac{3^{2\beta}\beta^{\beta}}{\beta^{2\beta}(\varepsilon-\beta)^{\varepsilon-\beta}(1-\varepsilon-\beta)^{1-\varepsilon-\beta}}\frac{(3\varepsilon-\beta)^{3\varepsilon-\beta}}{2^{(3\varepsilon-\beta)/2}((3\varepsilon-\beta)/2)^{(3\varepsilon-\beta)/2}}\frac{(3(1-\varepsilon)-\beta)^{3(1-\varepsilon)-\beta}}{2^{(3(1-\varepsilon)-\beta)/2}((3(1-\varepsilon)-\beta)/2)^{(3(1-\varepsilon)-\beta)/2}}\frac{1}{3^{3/2}}$$

Simplifying further we get

$$\frac{3^{2\beta}(3\varepsilon-\beta)^{\frac{3\varepsilon-\beta}{2}}(3-3\varepsilon-\beta)^{\frac{3-3\varepsilon-\beta}{2}}}{3^{3/2}(\varepsilon-\beta)^{\varepsilon-\beta}\beta^{\beta}(1-\varepsilon-\beta)^{1-\varepsilon-\beta}}$$

Taking logarithms we obtain the following function:

$$f(\beta,\varepsilon) := 2\beta \log 3 + \frac{1}{2}(3\varepsilon - \beta)\log(3\varepsilon - \beta) + \frac{1}{2}(3 - 3\varepsilon - \beta)\log(3 - 3\varepsilon - \beta) - \beta \log \beta - (\varepsilon - \beta)\log(\varepsilon - \beta) - (1 - \varepsilon - \beta)\log(1 - \varepsilon - \beta) - \frac{3}{2}\log 3,$$
(7)

Recall that by assumption $\varepsilon_0 \leq \varepsilon \leq \frac{1}{2}$ and $0 \leq \beta \leq (1 - 3(0.123331 + \varepsilon))\varepsilon$. Taking the derivative with respect to β , we obtain

$$\frac{\partial f}{\partial \beta}(\beta,\varepsilon) = 2\log 3 - \frac{1}{2}\log(3\varepsilon - \beta) - \frac{1}{2}\log(3 - 3\varepsilon - \beta) - \log \beta + \log(\varepsilon - \beta) + \log(1 - \varepsilon - \beta)$$

We show that for every ε , $\frac{\partial f}{\partial \beta}$ is non-negative for every $\beta \in [0, (1 - 3(0.123331 + \varepsilon))\varepsilon]$ and thus $f(\beta, \varepsilon)$ is maximized for $\beta = (1 - 3(0.123331 + \varepsilon))\varepsilon$. Since $\beta < \varepsilon$, this is equivalent to

$$81(\varepsilon - \beta)^2 (1 - \varepsilon - \beta)^2 \ge (3\varepsilon - \beta)(3 - 3\varepsilon - \beta)\beta^2, \tag{8}$$

which can be rewritten as

$$81(\varepsilon - \beta)(1 - \varepsilon - \beta) - \left(3 + \frac{2\beta}{\varepsilon - \beta}\right)\left(3 + \frac{2\beta}{1 - \varepsilon - \beta}\right)\beta^2 \ge 0.$$

For fixed $\varepsilon > 0$ this a decreasing function of $\beta \in [0, \varepsilon]$. Replacing $\beta = \beta(\varepsilon) = (1 - 3(0.123331 + \varepsilon))\varepsilon$, using standard analysis techniques one verifies the positivity of the above expression for every $\varepsilon \in [0, 1/2]$ - indeed, it is increasing as a function of ε for $\varepsilon \in [0, +\infty]$ and equal to 0 at $\varepsilon = 0$.

Define $g(\varepsilon) := f(\beta(\varepsilon), \varepsilon)$. It remains to verify that $g(\varepsilon) < 0$ for every $\varepsilon \in [\varepsilon_0, 1/2]$. One readily verifies that the derivative of g is negative on the interval [0,0.005221], positive on the interval [0.005221, 0.026271] and then again negative on [0.026271, 0.5]. Since g(0) = 0, we have that

$$\max_{\varepsilon_0 \le \varepsilon \le 0.5} g(\varepsilon) = \max(g(\varepsilon_0), g(0.026271)) \le \max(g(\varepsilon_0), -0.891947 \times 10^{-5}) < 0$$

Therefore, summing over all possible $|B| \in [\varepsilon_0 n, n/2]$ and over all possible sizes $e(B, V \setminus B) \in [0, (1 - 3(0.123331 + \varepsilon))\varepsilon]$, the expected number of sets B satisfying conditions 1, 2 and 3 is smaller than c^n for every constant $c \in (\exp(\max_{\varepsilon_0 \leq \varepsilon \leq 0.5} g(\varepsilon)), 1)$ and for every large enough n. By Markov's inequality, a.a.s. there is no set B satisfying conditions 1, 2 and 3. This is a contradiction with our assumption that there exists a set $A \subseteq V$ with $q_r(A) \geq 0.789998$. In particular, this shows that that the modularity of $G_3(n)$ is a.a.s. less than 0.789998. Theorem 1.2 is proved.

5 An improved lower bound for more general degree sequences

Lemma 2.4 gives a simple lower bound on the modularity of any deterministic graph, which in the case of 3-regular graphs yields an a.a.s. lower bound of 2/3. On the other hand, Section 3 shows that the modularity of $G_3(n)$ is strictly larger. In the current section we prove Theorem 1.3, and in particular we almost ² characterize the set of sequences of bounded regular degree sequences for which the bound given by Lemma 2.4 may be improved (thus also characterizing those for which the bound given by Lemma 2.4 is sharp).

Let G be a graph on $n \ge 6$ vertices and m edges. Assume that G contains no isolated vertices and its maximal degree is at most Δ . Let also $\mathcal{A} = (A_1, A_2, \dots, A_k)$ be any partition of V(G) with $q(\mathcal{A}) = q^*(G)$.

²As Theorem 1.3 suggests, the case Q = 0 is excluded from our analysis.

Lemma 5.1. $G[A_i]$ is a connected graph for every $i \in [k]$.

Proof. We argue by contradiction. Suppose that for some $i \in [k]$ one has that $G[A_i]$ is a union of two non-empty graphs G_1 and G_2 with $e(V(G_1), V(G_2)) = 0$. Then, we have

$$e(G_1) + e(G_2) = e(A_i)$$
 and $\operatorname{vol}(V(G_1))^2 + \operatorname{vol}(V(G_2))^2 < \operatorname{vol}(A_i)^2$.

Thus, dividing A_i into $V(G_1)$ and $V(G_2)$ increases the modularity of the partition \mathcal{A} , which was assumed to be maximal - contradiction. The lemma is proved.

Lemma 5.2. For every two different parts A_i, A_j of \mathcal{A} we have that

$$\operatorname{vol}(A_i)\operatorname{vol}(A_j) \ge 2m \cdot e(A_i, A_j).$$
(9)

Proof. Let \mathcal{A}' be a partition of V(G), obtained from \mathcal{A} by replacing the parts A_i and A_j by their union $A_i \cup A_j$. Then

$$q(\mathcal{A}) - q(\mathcal{A}') = \frac{2\mathrm{vol}(A_i)\mathrm{vol}(A_j)}{4m^2} - \frac{e(A_i, A_j)}{m}.$$

By maximality of $q(\mathcal{A})$ over all partitions of V(G), the above expression must be non-negative, so

$$\operatorname{vol}(A_i)\operatorname{vol}(A_j) \ge 2m \cdot e(A_i, A_j).$$

The lemma is proved.

Corollary 5.3. For every connected component C of G of size less than $\frac{1}{2}\sqrt{n}$, V(C) participates as a part in \mathcal{A} .

Proof. We argue by contradiction. Suppose that for every $i \in [k]$, V(C) is different from A_i . By Lemma 5.1, there are parts $A_{i_1}, A_{i_2}, \ldots, A_{i_r}$ of \mathcal{A} , for which

$$V(C) = \bigcup_{1 \le s \le r} A_{i_s}.$$

On the one hand, since C is a connected graph, there are two parts among $A_{i_1}, A_{i_2}, \ldots, A_{i_r}$, say A_{i_1} and A_{i_2} without loss of generality, for which $e(A_{i_1}, A_{i_2}) \ge 1$. On the other hand, since the graph G has no isolated vertices, it contains at least n/2 edges. One concludes that

$$\operatorname{vol}(A_{i_1})\operatorname{vol}(A_{i_2}) \le \operatorname{vol}(C)^2 < (\sqrt{n})^2 \le 2m \cdot e(A_{i_1}, A_{i_2}).$$

This is a contradiction with Lemma 5.2. The corollary follows.

Before diving into the proof of Theorem 1.3, we state a criterion for the existence of a giant component due to Molloy and Reed, see [23]. Here we present a version for bounded degree sequences although the theorem itself is more general.

Theorem 5.4 ([23], Theorem 1). Under the conditions of Theorem 1.3:

- If Q < 0, then there are constants $R_1 = R_1(\mathbf{p}, \Delta), R_2 = R_2(\mathbf{p}, \Delta) > 0$, such that all components of G(n) have size at most $R_1 \log n$, and the total number of cycles in G(n) is at most $R_2 \log n$ a.a.s.
- If Q > 0, then there are constants ξ₁ = ξ₁(**p**, Δ), ξ₂ = ξ₂(**p**, Δ) > 0, for which the largest component in G(n) contains at least ξ₁n vertices and ξ₂n cycles a.a.s. Moreover, there is a positive constant γ = γ(**p**, Δ) > 0 such that the second largest component in G(n) has size at most γ log n a.a.s.

In the sequel we assume that $p_i > 0$ for every $i \in [\Delta]$. This is a technical assumption: one may only work on the set of non-zero p_i -s and deduce the same results as the ones presented below. For every $i \in [\Delta]$, denote by $d_i(n)$ the number of vertices of degree i in G(n) and set $D(n) = \sum_{1 \leq i \leq \Delta} i d_i(n)$.

5.1 Proof of point 1 of Theorem 1.3 - the subcritical regime

Under the assumptions of point 1 of Theorem 1.3, by the criterion given by Theorem 5.4 we know that the largest component in G(n) is a.a.s. of size at most $R_1 \log n$ for some positive constant $R_1 = R_1(\mathbf{p}, \Delta) > 0$. Thus, by Lemma 5.1 and Corollary 5.3 a.a.s. the only partition of V(G(n)) with maximal modularity is the one given by the vertex sets of the connected components of G(n). We denote it by $\mathcal{A} = (A_1, A_2, \ldots, A_k)$.

By definition one has $\sum_{1 \le i \le k} e(G(A_i)) = m$. Therefore, we get

$$q^*(G(n)) = q(\mathcal{A}) = 1 - \sum_{1 \le i \le k} \frac{\operatorname{vol}(A_i)^2}{4m^2}.$$

For every $n \in \mathbb{N}$, denote by $\mathcal{N}_n(H)$ the random variable, equal to the number of isolated copies of the graph H in G(n).

Lemma 5.5. For every tree T of order $t \leq \sqrt{\log n}$ and for every large enough n we have

$$\mathbb{P}(|\mathcal{N}_n(T) - \mathbb{E}[\mathcal{N}_n(T)]| \ge n^{2/3}) \le \frac{1}{n^{1/4}}.$$

Proof. We apply the second moment method. Let, for every $i \in [\Delta]$, t_i be the number of vertices of degree i in T, and let Aut(T) be the automorphism group of T. On the one side, the expected number of copies of T is

$$\mathbb{E}[\mathcal{N}_n(T)] = \sum_{\substack{A \subseteq V; \\ |A|=t}} \mathbb{P}(G[A] = T \text{ and } e(A, V \setminus A) = 0)$$
$$= \frac{1}{|Aut(T)|} \left(\prod_{1 \le i \le \Delta} \binom{d_i(n)}{t_i} t_i! i!^{t_i}\right) \frac{(D(n) - 1 - 2(t-1))!!}{(D(n) - 1)!!}.$$

Indeed, one needs to:

- for every $i \in [\Delta]$, choose the t_i vertices of degree i in $\binom{d_i(n)}{t_i}$ ways;
- decide on the position of each vertex of degree i in T in t_i ! ways;
- decide on the order of the half-edges, attached to every vertex of degree i in T, in i! ways (since we are counting configurations here, half-edges are labeled);
- and finally, divide by the probability of constructing all t-1 edges in T.

One also has that:

- $|Aut(T)| \le t!$,
- for every $i \in [\Delta]$,

$$\prod_{0 \le j \le t_i - 1} \frac{d_i(n) - j}{d_i(n)} = \exp\left(-(1 + o(1)) \sum_{0 \le j \le t_i - 1} \frac{j}{d_i(n)}\right) = 1 - o(1),$$
$$\prod_{0 \le j \le t - 2} \frac{D(n) - 1 - 2(j - 1)}{D(n)} = \exp\left(-(1 + o(1)) \sum_{0 \le j \le t - 2} \frac{1 + 2(j - 1)}{D(n)}\right) = 1 - o(1).$$

Therefore, since $t \leq \sqrt{\log n}$, in the regime $n \to +\infty$ one may bound the expectation from below by

$$(1 - o(1))\frac{1}{t!}D(n)\prod_{1 \le i \le \Delta} \left(\frac{id_i(n)}{D(n)}\right)^{t_i} = n^{1 - o(1)}.$$

The variance of $\mathcal{N}_n(T)$ is given by

$$\begin{split} \mathbb{V}ar(\mathcal{N}_{n}(T)) &= \mathbb{E}[\mathcal{N}_{n}(T)^{2}] - \mathbb{E}[\mathcal{N}_{n}(T)]^{2} \\ &= \mathbb{E}[\mathcal{N}_{n}(T)] + \frac{1}{|Aut(T)|^{2}} \prod_{1 \leq i \leq \Delta} \binom{d_{i}(n)}{t_{i}} \binom{d_{i}(n) - t_{i}}{t_{i}} t_{i}!^{2}i!^{2t_{i}} \frac{(D(n) - 1 - 2(2t - 2))!!}{(D(n) - 1)!!} - \\ &\left(\frac{1}{|Aut(T)|} \prod_{1 \leq i \leq \Delta} \binom{d_{i}(n)}{t_{i}} (t_{i})!i!^{t_{i}} \frac{(D(n) - 1 - 2(t - 1))!!}{(D(n) - 1)!!}\right)^{2} \\ &= \mathbb{E}[\mathcal{N}_{n}(T)] + \frac{1}{|Aut(T)|^{2}} \left(\prod_{1 \leq i \leq \Delta} \binom{d_{i}(n)}{t_{i}} (t_{i})!i!^{t_{i}} \frac{(D(n) - 1 - 2(t - 1))!!}{(D(n) - 1)!!}\right)^{2} \times \\ &\left(\left(\prod_{1 \leq i \leq \Delta} \prod_{0 \leq j \leq t_{i} - 1} \frac{d_{i}(n) - t_{i} - j}{d_{i}(n) - j}\right) \left(\prod_{0 \leq j \leq t - 2} \frac{D(n) - 1 - 2j}{D(n) - 1 - 2(t - 1) - 2j}\right) - 1\right). \end{split}$$

Now, one may use the standard bound

$$\prod_{1 \le i \le t} (1 + x_i) \le \exp\left(\sum_{1 \le i \le t} x_i\right)$$

to deduce that

$$\prod_{0 \le j \le t_i - 1} \frac{d_i(n) - t_i - j}{d_i(n) - j} \le \exp\left(-t_i \sum_{0 \le j \le t_i - 1} \frac{1}{d_i(n) - j}\right) \le \exp\left(-\frac{t_i^2}{d_i(n)}\right)$$
(10)

and

$$\prod_{\substack{0 \le j \le t-2}} \frac{D(n) - 1 - 2j}{D(n) - 1 - 2(t-1) - 2j}$$

$$\leq \exp\left(2(t-1)\sum_{\substack{0 \le j \le t-2}} \frac{1}{D(n) - 1 - 2(t-1) - 2j}\right)$$

$$\leq \exp\left(\frac{2t^2}{D(n) - 4t}\right).$$

We deduce that for every large enough \boldsymbol{n}

$$\mathbb{V}ar(\mathcal{N}_{n}(T))$$

$$\leq \mathbb{E}[\mathcal{N}_{n}(T)] + \mathbb{E}[\mathcal{N}_{n}(T)]^{2} \left(\exp\left(-\sum_{1 \leq i \leq \Delta} \frac{t_{i}^{2}}{d_{i}(n)} + \frac{2t^{2}}{D(n) - 4t}\right) - 1 \right)$$

$$\leq \mathbb{E}[\mathcal{N}_{n}(T)] + 2\mathbb{E}[\mathcal{N}_{n}(T)]^{2} \left(\frac{2t^{2}}{D(n) - 4t} - \sum_{1 \leq i \leq \Delta} \frac{t_{i}^{2}}{d_{i}(n)}\right) \leq \mathbb{E}[\mathcal{N}_{n}(T)] + \frac{(4 + o(1))\log n}{D(n)} \mathbb{E}[\mathcal{N}_{n}(T)]^{2}.$$

We conclude by Chebyshev's inequality that

$$\mathbb{P}(|\mathcal{N}_n(T) - \mathbb{E}[\mathcal{N}_n(T)]| \ge \alpha) \le \frac{\mathbb{V}ar(\mathcal{N}_n(T))}{\alpha^2}.$$

Choosing for example $\alpha = \mathbb{E}[\mathcal{N}_n(T)]^{2/3}$ leads to

$$\mathbb{P}(|\mathcal{N}_n(T) - \mathbb{E}[\mathcal{N}_n(T)]| \ge \mathbb{E}[\mathcal{N}_n(T)]^{2/3}) \le \frac{1}{\mathbb{E}[\mathcal{N}_n(T)]^{1/3}} + \frac{(4 + o(1))(\log n)\mathbb{E}[\mathcal{N}_n(T)]^{2/3}}{D(n)} \le \frac{1}{n^{1/4}}.$$

Since $n \geq \mathbb{E}[\mathcal{N}_n(T)]$, we have that

$$\mathbb{P}(|\mathcal{N}_n(T) - \mathbb{E}[\mathcal{N}_n(T)]| \ge n^{2/3}) \le \mathbb{P}(|\mathcal{N}_n(T) - \mathbb{E}[\mathcal{N}_n(T)]| \ge \mathbb{E}[\mathcal{N}_n(T)]^{2/3}) \le \frac{1}{n^{1/4}}.$$

The lemma is proved.

The next observation is a well-known fact and, as such, it will not be proved here. In a nutshell, its proof relies on, first, the fact that the local limit of G(n) under the conditions of point 1 of Theorem 1.3 is a subcritical Galton-Watson tree, and second, that the order of a subcritical Galton-Watson tree is a random variable with exponential upper tail. For more details on the topic, we refer the reader to [6] and [30].

Observation 5.6. Under the conditions of point 1 of Theorem 1.3 there is a constant $c = c(\mathbf{p}, \Delta) > 0$ such that the connected component C(v) of a uniformly chosen vertex $v \in G(n)$ is of order at least t with probability at most $\exp(-ct)$.

Let $\mathcal{T}(t)$ be the set of trees with maximal degree Δ and order at most t.

Lemma 5.7. A.a.s.

$$\sum_{1 \le i \le k} \operatorname{vol}(A_i)^2 = (1 + o(1)) \sum_{i: G[A_i] \in \mathcal{T}(\sqrt{\log n})} \operatorname{vol}(A_i)^2.$$

Proof. First, note that the expected number of trees that consist of a single edge is

$$\frac{1}{2}\left(p_1n\times\frac{p_1}{M}\right).$$

By Lemma 5.5, the number of isolated edges in G(n) is sharply concentrated. Hence, a.a.s. k = k(n) is at least $\frac{p_1^2}{4M}n$ and

$$\sum_{1 \le i \le k} \operatorname{vol}(A_i)^2 \ge \frac{p_1^2 n}{M}$$

By Theorem 5.4, there are at most $R_2 \log n$ cycles in G(n), each containing at most $R_1 \log n$ vertices a.a.s. In total, the components with cycles contribute to $\sum_{1 \le i \le k} \operatorname{vol}(A_i)^2$ at most

$$\Delta^2 R_1^2 R_2 \log^3 n = O\left(\log^3 n\right) = o(n)$$

a.a.s.

Also, by Observation 5.6, there is some positive constant c > 0 such that the number of trees of order at least $\sqrt{\log n}$ contains at most $\exp(-c\sqrt{\log n})$ vertices a.a.s. Thus, the connected components of order at least $\sqrt{\log n}$ contribute to $\sum_{1 \le i \le k} \operatorname{vol}(A_i)^2$ at most

$$n \exp\left(-c\sqrt{\log n}\right) (R_1 \log n)^2 = o(n).$$

Putting together the three statements above proves the lemma.

Lemma 5.8. A.a.s.

$$\max_{T \in \mathcal{T}(\sqrt{\log n})} |\mathcal{N}_n(T) - \mathbb{E}[\mathcal{N}_n(T)]| \le n^{2/3}.$$

Proof. By Lemma 5.5 we have that for a particular tree T of order at most $\sqrt{\log n}$,

$$\mathbb{P}(|\mathcal{N}_n(T) - \mathbb{E}[\mathcal{N}_n(T)]| \ge n^{2/3}) \le \frac{1}{n^{1/4}}.$$

On the other hand, it is well-known that there are t^{t-2} trees of order t (see for example [17]), and therefore by a union bound

$$\mathbb{P}\left(\max_{T\in\mathcal{T}\left(\sqrt{\log n}\right)} |\mathcal{N}(T) - \mathbb{E}[\mathcal{N}(T)]| \ge n^{2/3}\right)$$
$$\le \sum_{1\le k\le\sqrt{\log n}} k^{k-2} \frac{1}{n^{1/4}}$$
$$\le \sqrt{\log n}^{\sqrt{\log n}} \frac{1}{n^{1/4}} = o(1).$$

The lemma is proved.

Corollary 5.9. A.a.s.

$$\left| \mathbb{E}\left[\frac{\sum_{G[A_i] \in \mathcal{T}(\sqrt{\log n})} \operatorname{vol}(A_i)^2}{4m^2} \right] - \frac{\sum_{G[A_i] \in \mathcal{T}(\sqrt{\log n})} \operatorname{vol}(A_i)^2}{4m^2} \right| = o\left(\frac{1}{n}\right).$$

Proof. We have that

$$\left| \mathbb{E}\left[\frac{\sum_{G[A_i]\in\mathcal{T}(\sqrt{\log n})}\operatorname{vol}(A_i)^2}{4m^2}\right] - \frac{\sum_{G[A_i]\in\mathcal{T}(\sqrt{\log n})}\operatorname{vol}(A_i)^2}{4m^2} \right| \\ \leq \sum_{G[A_i]\in\mathcal{T}(\sqrt{\log n})} \frac{1}{4m^2} |\mathbb{E}[\mathcal{N}(T)] - \mathcal{N}(T)|(2e(T))^2.$$

By Lemma 5.8, we have that a.a.s. the last expression is at most

$$\sum_{G[A_i]\in\mathcal{T}(\sqrt{\log n})} \frac{1}{4m^2} n^{2/3} (2e(T))^2 \le \frac{\left|\mathcal{T}(\sqrt{\log n})\right| n^{2/3} \log n}{m^2}.$$

Since the number of trees on t vertices is t^{t-2} , one has

$$\frac{\left|\mathcal{T}\left(\sqrt{\log n}\right)\right|n^{2/3}\log n}{m^2} \le \frac{\sqrt{\log n}^{\sqrt{\log n}}n^{2/3}\log n}{m^2} = o\left(\frac{1}{n}\right).$$

The corollary is proved.

Proof of point 1 of Theorem 1.3. By combining Lemma 5.7 and Corollary 5.9 it is sufficient to estimate

$$\mathbb{E}\left[\frac{\sum_{G[A_i]\in\mathcal{T}(\sqrt{\log n})}\operatorname{vol}(A_i)^2}{4m^2}\right].$$

We do this now.

- First, for every $i \in [\Delta]$, choose the vertices of degree i in T in $\binom{d_i(n)}{t_i}$ ways.
- A well-known result gives the number of trees on t vertices with t_i vertices of degree i for every $i \in [\Delta]$, which is equal to (again, see for example [17]):

$$\frac{(t-2)!}{(\Delta-1)!^{t_{\Delta}}(\Delta-2)!^{t_{\Delta-1}}\dots 2!^{t_3}}.$$

Observe that a sequence $(t_1, t_2, \ldots, t_{\Delta})$ is a *tree sequence* (that is, there is a tree with t_i vertices of degree *i* for every $i \in [\Delta]$) if and only if satisfies that the number of edges is one less than the number of vertices:

$$\frac{t_1 + 2t_2 + \dots \Delta t_{\Delta}}{2} = t_1 + \dots + t_{\Delta} - 1,$$

$$t_1 = 2 + \sum_{3 \le i \le \Delta} (i - 2)t_i.$$
 (11)

which is equivalent to

• Since we count configurations and not simply graphs, for every vertex we multiply by the product of the factorials of the degrees

$$\prod_{1 \le i \le \Delta} i!^{t_i}$$

(this gives the number of permutations of the half-edges at each vertex).

• Finally, multiply by the probability that all e(T) edges are present, which is given by

$$\frac{1}{(D(n)-1)(D(n)-3)\dots(D(n)-1-2(e(T)-1))}.$$

We get that the expected number of trees with t_i vertices of degree *i*, for every $i \in [\Delta]$, is given by

$$\frac{\prod_{1 \le i \le \Delta} {d_i(n) \choose t_i} \prod_{1 \le i \le \Delta} i!^{t_i}}{(D(n) - 1)(D(n) - 3) \dots (D(n) - 1 - 2(t - 2))} \frac{(t - 2)!}{\prod_{1 \le i \le \Delta} (i - 1)!^{t_i}}$$
(12)
= $D(n) \prod_{0 \le i \le t - 2} \frac{1}{1 - \frac{1 + 2i}{D(n)}} \prod_{0 \le i \le \Delta} \left(\prod_{0 \le j \le t_i - 1} \left(1 - \frac{j}{d_i(n)} \right) \right) \frac{1}{t(t - 1)} {t \choose t_1, t_2, \dots, t_\Delta} \prod_{1 \le i \le \Delta} \left(\frac{id_i(n)}{D(n)} \right)^{t_i}.$

Standard analysis shows that

$$\prod_{0 \le i \le t-2} \left(1 - \frac{1+2i}{D(n)} \right) = 1 - \frac{(t-1)^2}{D(n)} + o\left(\frac{(t-1)^2}{D(n)}\right) = 1 - O\left(\frac{\log n}{n}\right),$$

and by assumption

$$\prod_{0 \le i \le \Delta} \left(\prod_{0 \le j \le t_i - 1} \left(1 - \frac{j}{d_i(n)} \right) \right) = (1 + o(1)) \prod_{1 \le i \le \Delta} \left(1 - \frac{t_i(t_i - 1)}{2d_i(n)} \right) = 1 - O\left(\frac{\log n}{n}\right).$$

Thus, for every tree sequence $(t_1, t_2, \ldots, t_{\Delta})$, the above two products do not modify the first order in (12). Since for every tree T we are interested in the volume of T, we multiply each term by $\operatorname{vol}(T)^2 = (2e(T))^2 = 4(t-1)^2$ and sum over all tree sequences to deduce the value of $\mathbb{E}\left[\sum_{1\leq i\leq k} \frac{\operatorname{vol}^2(A_i)}{4m^2}\right]$ up to a (1+o(1))-factor:

$$\sum_{\substack{1 \le t \le \sqrt{\log n}}} \sum_{\substack{t_1 + t_2 + \dots + t_\Delta = t; \\ (t_1, t_2, \dots, t_\Delta) \\ \text{is a tree sequence}}} \frac{\left(1 + O\left(\frac{\log n}{n}\right)\right) \frac{4(t-1)}{t} \binom{t}{t_1, t_2, \dots, t_\Delta} \left(\prod_{1 \le i \le \Delta} \left(\frac{id_i(n)}{D(n)}\right)^{t_i}\right) D(n)}{4\left(\frac{D(n)}{2}\right)^2}.$$
 (13)

Notice that the factor

$$\begin{pmatrix} t \\ t_1, t_2, \dots, t_\Delta \end{pmatrix} \left(\prod_{1 \le i \le \Delta} \left(\frac{i d_i(n)}{D(n)} \right)^{t_i} \right)$$

in (13) can be interpreted as the probability that a die with outcomes $1, 2, \ldots, \Delta$ with respective probabilities $\frac{d_1(n)}{D(n)}, \frac{2d_2(n)}{D(n)}, \ldots, \frac{\Delta d_{\Delta}(n)}{D(n)}$ gives t_1 ones, t_2 twos, etc. over t independent trials. Under the above interpretation, denote by X_i the number of trials with outcome i. Thus, by a Chernoff bound (Lemma 2.5) we have for every $\delta \in (0, 1)$ that

$$\mathbb{P}\left(\left|X_i - \frac{id_i(n)t}{D(n)}\right| \ge \frac{\delta id_i(n)t}{D(n)}\right) \le 2\exp\left(-\frac{\delta^2 id_i(n)t}{3D(n)}\right).$$

Recall that under the conditions of point 1 of Theorem 1.3 one has

$$\sum_{1 \le i \le \Delta} i(i-2)p_i < 0.$$

Let

$$\delta(n) = -\sum_{1 \le i \le \Delta} \frac{i(i-2)d_i(n)}{D(n)}$$

Since for every $i \in [\Delta]$ we have that $\frac{d_i(n)}{n} \xrightarrow[n \to +\infty]{} p_i$, for every large enough n we have

$$\delta(n) \underset{n \to +\infty}{\longrightarrow} \delta := -\sum_{1 \le i \le \Delta} \frac{i(i-2)p_i}{M} \in (0,1].$$

Moreover, for every $n, \delta(n) \leq 1$. We deduce that for every large enough n

$$\begin{split} & \mathbb{P}((X_1, X_2, \dots, X_{\Delta}) \text{ is a tree sequence } | X_1 + \dots + X_{\Delta} = t) \\ &= \mathbb{P}\left(\sum_{1 \leq i \leq \Delta} (i-2)X_i = -2 \left| X_1 + \dots + X_{\Delta} = t \right) \right) \\ &= \mathbb{P}\left(\sum_{1 \leq i \leq \Delta} (i-2)(X_i - \mathbb{E}[X_i]) = -\sum_{1 \leq i \leq \Delta} (i-2)\mathbb{E}[X_i] - 2 \left| X_1 + \dots + X_{\Delta} = t \right) \right) \\ &\leq \mathbb{P}\left(\sum_{1 \leq i \leq \Delta} (i-2)(X_i - \mathbb{E}[X_i]) \geq \frac{\delta(n)t}{2} \left| X_1 + \dots + X_{\Delta} = t \right) \right) \\ &\leq \sum_{1 \leq i \leq \Delta, i \neq 2} \mathbb{P}\left(|(i-2)(X_i - \mathbb{E}[X_i])| \geq \frac{|i-2|id_i(n)}{2D(n)}t \left| X_1 + \dots + X_{\Delta} = t \right) \right) \\ &= \sum_{1 \leq i \leq \Delta, i \neq 2} \mathbb{P}\left(|X_i - \mathbb{E}[X_i]| \geq \frac{id_i(n)}{2D(n)}t \left| X_1 + \dots + X_{\Delta} = t \right) \\ &\leq \sum_{1 \leq i \leq \Delta, i \neq 2} \exp\left(-\frac{(\frac{1}{2})^2 \frac{id_i(n)}{D(n)}}{3}t\right) \leq \Delta \max_{1 \leq i \leq \Delta, i \neq 2} \exp\left(-\frac{ip_i}{24M}t\right). \end{split}$$

Thus, for every large enough n, we have

$$\sum_{\substack{t_1+t_2+\dots+t_{\Delta}=t;\\(t_1,t_2,\dots,t_{\Delta})\\\text{is a tree sequence}}} \frac{t-1}{t} \binom{t}{t_1,t_2,\dots,t_{\Delta}} \prod_{1\leq i\leq\Delta} \left(\frac{id_i(n)}{D(n)}\right)^{t_i} \leq \Delta \max_{1\leq i\leq\Delta, i\neq2, p_i\neq0} \exp\left(-\frac{ip_i}{24M}t\right)$$
$$= \Delta \exp\left(-\min_{1\leq i\leq\Delta, i\neq2, p_i\neq0} \left\{\frac{ip_i}{24M}\right\}t\right).$$

By using the dominated convergence theorem we conclude that the sum

$$\sum_{\substack{1 \le t \le \sqrt{\log n}}} \sum_{\substack{t_1 + t_2 + \dots + t_\Delta = t; \\ (t_1, t_2, \dots, t_\Delta) \\ \text{is a tree sequence}}} \frac{4(t-1)}{t} \binom{t}{t_1, t_2, \dots, t_\Delta} \left(\prod_{1 \le i \le \Delta} \left(\frac{id_i(n)}{D(n)} \right)^{t_i} \right)$$

converges to a constant $c=c(\boldsymbol{p},\Delta)>0$ given by

$$\sum_{\substack{t\geq 1\\t_1+t_2+\cdots+t_{\Delta}=t;\\(t_1,t_2,\ldots,t_{\Delta})\\\text{is a tree sequence}}} \sum_{\substack{t(t-1)\\t}} \binom{t}{t_1,t_2,\ldots,t_{\Delta}} \left(\prod_{1\leq i\leq \Delta} \left(\frac{ip_i}{M}\right)^{t_i}\right),$$

which by (11) can be rewritten as

$$4\sum_{t_2,\dots,t_{\Delta}\in\mathbb{N}}\frac{t_2+2t_3+\dots+(\Delta-1)t_{\Delta}+1}{t_2+2t_3+\dots+(\Delta-1)t_{\Delta}+2}\binom{t_2+2t_3\dots+(\Delta-1)t_{\Delta}+2}{\sum(i-2)t_i+2,t_2,\dots,t_{\Delta}}\left(\frac{p_1}{M}\right)^2\prod_{2\leq i\leq\Delta}\left(\frac{ip_i}{M}\left(\frac{p_1}{M}\right)^{(i-2)}\right)^{t_i}.$$

This finishes the proof of point 1 of Theorem 1.3.

5.2 Proof of point 2 of Theorem 1.3 - the supercritical regime

In this subsection, we prove point 2 of Theorem 1.3. First, by Theorem 5.4 a.a.s. all connected components except the largest one have size $O(\log n)$. Thus, since G(n) has maximal degree Δ and contains no isolated vertices, by Corollary 5.3 each connected component but the largest one forms a part in every partition \mathcal{A} of V(G(n)) with $q(\mathcal{A}) = q^*(G(n))$ a.a.s. Moreover, the largest component, which we denote by C_{max} , contains a.a.s. at least γn vertices with $\gamma = \gamma(\mathbf{p}, \Delta) > 0$. Thus, it remains to study the giant component. From now on, we condition on the set of vertices of C_{max} .

The next lemma states that we can find inside the giant component a set of vertices of linear order and high enough density. The component A_{max} found in this lemma plays a role similar to that of $\overline{C_3}$ in the lower bound for random 3-regular graphs. In the sequel, we identify A_{max} with the graph induced by this vertex set in C_{max} .

Lemma 5.10. There is a constant c > 0 such that the following holds: for every C > 0 there exists $\varepsilon' > 0$ so that a.a.s. there is a set of vertices $A_{max} \subseteq C_{max}$ such that, first,

$$|A_{max}| \ge \varepsilon' n \text{ and } e(A_{max}) \ge |A_{max}| + C \frac{|A_{max}|^2}{n},$$

and second, $C_{max} \setminus A_{max}$ consists of at most $c\varepsilon'^2 n$ connected components.

We prove Lemma 5.10 later on. Admitting Lemma 5.10, we prove point 2 of Theorem 1.3.

Proof of point 2 of Theorem 1.3 assuming Lemma 5.10. Notice that by assumption of Lemma 5.10, $C_{max} \setminus A_{max}$ contains at most $c\varepsilon'^2 n$ smaller connected components. Note that every component of order larger than $\Delta\sqrt{n}$ has a spanning tree of maximal degree Δ . Thus, by Lemma 2.1, one may divide each such component of $C_{max} \setminus A_{max}$ into connected components of order at most $\Delta\sqrt{n}$, each containing at most $\Delta^2\sqrt{n}/2$ edges. Thus, one has that the modularity of such a partition into k parts is at least

$$\frac{e(A_{max}) + n - |A_{max}| - k}{m} - (1 + o(1))\frac{\Delta^2 |A_{max}|^2}{4m^2}.$$

Since 2m = Mn + o(n) and $k \leq \mu n + c\varepsilon'^2 n + o(n)$ (recall that μ is the a.a.s. limit of the number of components of G(n) divided by n), we have that by Lemma 5.10 the above expression is asymptotically equal to

$$\frac{n(1-\mu-c\varepsilon'^{2})+C|A_{max}|^{2}/n}{Mn/2} - (1+o(1))\frac{\Delta^{2}|A_{max}|^{2}}{(Mn)^{2}} + o(1)$$

$$\geq \frac{2(1-\mu)}{M} + (1+o(1))\frac{|A_{max}|^{2}}{(Mn)^{2}} \left(2MC - \Delta^{2} - 2cM\right) + o(1).$$

$$< C - \frac{\Delta^{2}+1}{2M} \text{ proves the desired result for } \varepsilon = \frac{\varepsilon'^{2}}{M}.$$

Choosing $c < C - \frac{\Delta^2 + 1}{2M}$ proves the desired result for $\varepsilon = \frac{\varepsilon^2}{M^2}$.

For a graph G, define the 2-core of G as the largest subgraph of G with respect to inclusion, in which every vertex is of degree at least 2. We include the proof of the following observation for the sake of completeness.

Observation 5.11. The 2-core of a graph G is well-defined and may be obtained by consecutive deletions of the vertices of degree 0 and 1.

Proof. In the end of the process, one obtains a possibly empty subgraph H of G of minimal degree 2. On the other hand, suppose for the sake of contradiction that there is another graph $H' \not\subseteq H$, which has minimal degree at least 2. Then, $H \cup H'$ is also a subgraph of G of minimal degree at least 2. Let v be the first vertex of $H' \setminus H$ that has been deleted throughout the construction of H. At the moment of its deletion, since $v \in H'$, v had degree at least 2, which is a contradiction. Thus, every subgraph of G of minimal degree at least 2 is contained in H, which proves the observation.

The idea of the proof of Lemma 5.10 is roughly as follows. First, we prove that the 2-core of the giant component C_{max} contains a linear number of vertices by a density argument. Then, after a slight modification of the 2-core in order to get rid of long paths of degree 2 vertices, we apply an argument similar to the one in the proof in the 3-regular case to obtain that the modularity of the 2-core of the giant component itself is "non-trivial". Finally, we come back to the giant component itself to conclude the proof of Lemma 5.10.

We first prove that the giant component has density $1 + \varepsilon$ for some $\varepsilon > 0$ depending only on $(p_i)_{1 \le i \le \Delta}$ a.a.s. For this, initiate an exploration process of G(n), similar to the one for random 3-regular graphs, and for all $t \ge 0$ record the number Z_t of open half-edges sticking out of the explored component at time step t.

Lemma 5.12 ([23], Lemma 8). There are constants $\varepsilon \in (0, 1)$ and $\xi \in (0, \min\{1/4, M/4\})$ such that, for every $\delta \in (0, \xi)$, $Z_{\lceil \delta n \rceil} \geq \varepsilon \delta n$ a.a.s. Moreover, there is $0 < z = z(\mathbf{p}, \Delta) < 1$, for which the probability of the converse is at most z^n .

Now, fix a constant $\gamma = \gamma(\mathbf{p}, \Delta) > 0$ such that, by Lemma 5.12, the hitting time t of the event $\{Z_t = \gamma n\}$ is a.a.s. well-defined. When time t arrives, we know by Theorem 5.4 that we are exploring the giant component. By a simple concentration argument we deduce the following corollary.

Corollary 5.13. A.a.s. there is a constant $\gamma' = \gamma'(\mathbf{p}, \Delta) > 0$, for which

$$e(C_{max}) - |C_{max}| \ge \gamma' n.$$

Proof. Consider the process $(Z_t)_{t\geq 0}$, and let T be the hitting time of γn by $(Z_t)_{t\geq 0}$, where $\gamma > 0$ is given by Lemma 5.12. Then, T is a.a.s. smaller than e(G(n)). Fix the set S of half-edges, incident to explored vertices at time T, and match these with other open half-edges or between themselves uniformly at random. By a straightforward concentration argument we deduce that the number of edges with two

half-edges in S is concentrated around its expected value, which is at least $\frac{\gamma^2 n}{2\Delta}$. Choosing $\gamma' = \frac{\gamma^2}{4\Delta}$ gives the desired corollary.

Corollary 5.14. A.a.s. the 2-core C'_{max} of C_{max} contains at least $\frac{2\gamma' n}{\Delta}$ vertices of degree at least 3.

Proof. The 2-core of a graph may be constructed by step-by-step deletions of the vertices of degree 0 and 1 by Observation 5.11. Thus, since C_{max} contains no isolated vertices, by Corollary 5.13 we have that a.a.s.

$$e(C'_{max}) - |C'_{max}| = e(C_{max}) - |C_{max}| \ge \gamma' n.$$

Since C'_{max} has minimal degree 2 and maximal degree Δ ,

$$e(C'_{max}) = \frac{1}{2} \sum_{2 \le i \le \Delta} i \cdot |\{v \in V(C'_{max}) \mid \deg(v) = i\}| \le |C'_{max}| + \frac{\Delta}{2} \cdot |\{v \in V(C'_{max}) \mid \deg(v) \ge 3\}|.$$

Combining the above two inequalities proves the corollary.

Lemma 5.15. Conditionally on $V(C'_{max})$ and the degrees of all vertices of $V(C'_{max})$ in C'_{max} , the 2-core is distributed uniformly at random among all connected graphs on the given degree sequence.

Proof. This follows from the fact that a 2-core with given vertices and vertex degrees possesses the same number of extensions to G(n) as any other connected 2-core C'_{max} with the same degrees. Since G(n) is sampled uniformly at random, the restriction of its distribution to C'_{max} conditionally on the vertices and the vertex degrees of C'_{max} is therefore also a uniform distribution.

Let $\overline{G}(n)$ be a random graph on a given degree sequence with degrees $2, 3, \ldots, \Delta$ and of order n such that

$$\limsup_{n \to +\infty} \frac{d_2(G(n))}{n} < 1.$$

In particular, one has $\Delta \geq 3$.

Lemma 5.16. The probability that the random graph $\overline{G}(n)$ is connected is uniformly bounded from below by a positive constant.

Proof. We argue by contradiction. Extracting a subsequence of $(\overline{G}(n))_{n\geq 1}$ if necessary, one may suppose that, first, the probability of $\overline{G}(n)$ being connected tends to 0, and second, the proportion of vertices of degree $i \in [\Delta]$, $i \geq 2$ tends to \overline{p}_i with $\overline{p}_2 < 1$. Under these conditions Lemma 2.9 implies that the probability that no vertex remains outside of the largest connected component in \overline{G}_n is a positive constant, which leads to a contradiction. The lemma is proved.

Corollary 5.17. If an event A_n happens a.a.s. for $\overline{G}(n)$, then A_n happens a.a.s. for $\overline{G}(n)$ conditionally on $\overline{G}(n)$ being a connected graph.

Now, let $C'_{cm,max}$ be the random graph, constructed on the degree sequence of C'_{max} (which is random in itself, so we condition on this degree sequence) according to the configuration model. By abuse of notation we view C_{max} as an extension of C'_{max} as well as of $C'_{cm,max}$ below. By Lemma 5.15 and Corollary 5.17 we know that if some event happens a.a.s. for $C'_{cm,max}$, then it also happens a.a.s. for C'_{max} .

Fix $\varepsilon' > 0$. We start an exploration process of $C'_{cm,max}$ as follows. Let S_0 be an empty set. We pick a random initial vertex v_0 of $C'_{cm,max}$ with probability proportional to its degree in $C'_{cm,max}$, and construct $S_1 = \{v_0\}$. At time t, choose an arbitrary open half-edge $e_{1/2}$ sticking out of a vertex in S_t and explore the edge that contains it. If it leads to a vertex v_t that has never been seen before, let $S_{t+1} = S_t \cup \{v_t\}$. If not, let $S_{t+1} = S_t$ and continue. Finally, stop the process at time t' when $\varepsilon' n$ vertices of $C'_{cm,max}$ have been explored, and define $S = S_{t'}$. Moreover, let E be the set of explored edges up to time t' (that is, the edges obtained from paired half-edges inside S).

Then, fix an even positive integer ℓ . Now, order in a row the explored vertices with an open half-edge and, for every vertex in the row, explore step by step all vertices of $C'_{cm,max}$ at distance at most $\ell/2$ from the current one. Moreover, at any step when one finds an S-chain, add all vertices of this S-chain to Sand continue the exploration.

Let A'_{max} be the graph, induced by the set S together with the vertices in its $\frac{\ell}{2}$ -neighborhood in C'_{max} (which is additionally explored after step t') that participate in S-chains of length at most ℓ . Let A_{max} be the graph, induced in C_{max} by the set of vertices of A'_{max} and the ones which connect to A'_{max} in $C_{max} \setminus C'_{cm,max}$ via paths with edges in $E(C_{max}) \setminus E(C'_{cm,max})$. Otherwise said, A_{max} is constructed from A'_{max} by attaching trees to the vertices of A'_{max} which were deleted in the construction of the 2-core of C_{max} . Notice that vertices inside $C'_{cm,max}$ participate in the 2-core, and if they are not in A'_{max} , they will not be added to A_{max} , see Figure 6.

Observation 5.18. The graph A'_{max} contains at most

$$\frac{(\Delta^{\frac{\ell}{2}+1}-1)\varepsilon' n}{\Delta-1}$$

vertices.

Proof. This is a simple consequence of the fact that every vertex is of degree at most Δ .

Lemma 5.19. There is a constant $C = C(\mathbf{p}, \Delta) > 0$, such that the number of vertices in $C'_{cm,max}$ incident to at least one edge in $E(C_{max}) \setminus E(C'_{max})$ is at least Cn.

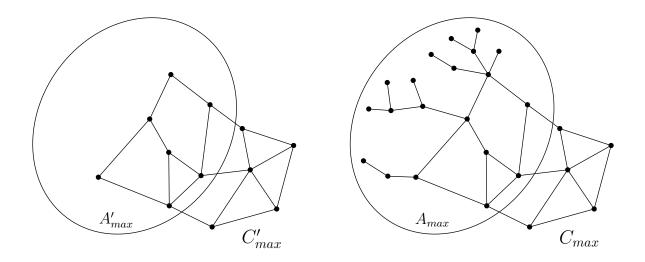


Figure 6: The giant component C_{max} , its 2-core C'_{max} and the "dense" sets A_{max} and A'_{max} .

Proof. Recall the exploration process $(Z_t)_{t\geq 0}$ defined just before Lemma 5.12 and let T be the a.a.s. welldefined hitting time of γn by $(Z_t)_{t\geq 0}$, where $\gamma > 0$ is given after Lemma 5.12. At this stage, match all γn open half-edges sticking out of the connected component we are exploring. We prove that there is a constant C > 0 depending only on p (recall that γ depends only on p and Δ as well) such that a.a.s. there are at least Cn vertices among the ones incident to the open half-edges at time T, which are all connected to vertices of degree 1: indeed, there are a.a.s. at least $\gamma n/\Delta$ vertices incident to open half-edges at time T, and moreover a.a.s. a positive proportion of these vertices will match at least one of their remaining open half-edges to a vertex of degree 1, which proves the lemma.

Lemma 5.20. There exists $\alpha = \alpha(\mathbf{p}, \Delta) > 1$ such that for every small enough $\varepsilon' > 0$ a.a.s. $|A_{max}| \leq \alpha |A'_{max}|$.

Proof. Recall that A_{max} is constructed from A'_{max} by adding vertices of $C_{max} \setminus C'_{max}$. We work in the configuration model $C'_{cm,max}$ associated to the degree sequence of the 2-core. Conditionally on the vertices and the half-edges contained in $C'_{cm,max}$, one may define the type of a vertex v in $C'_{cm,max}$ as $(\deg_{C_{max}}(v) - \deg_{C'_{cm,max}}(v), \deg_{C'_{cm,max}}(v))$. Denote also by $D'_{cm,max}$ the number of vertices v in $C'_{cm,max}$ with $\deg_{C_{max}}(v) - \deg_{C'_{cm,max}}(v) \ge 1$.

Let $C_{\Delta} = \frac{\Delta^{\frac{\ell}{2}+1}-1}{\Delta-1}$ and choose $\varepsilon' < \frac{\gamma'}{\Delta C_{\Delta}}$. This ensures that $|A'_{max}| < |C'_{max}|/2$ by Corollary 5.14 and Observation 5.18.

Sublemma 5.21. Fix $d'' \in [\Delta]$. Among the vertices of types $\{(s', s'') : s'' \leq d'', s' \leq \Delta - s''\}$ at most a $\frac{C_{\Delta}\Delta\varepsilon' d''}{\gamma'}$ -proportion participates in A'_{max} a.a.s.

Proof of Sublemma 5.21. A'_{max} is constructed by consecutive exploration of open half-edges and at any step the probability that a vertex of type (s', s'') with $s'' \leq d''$ is added to A'_{max} is at most $\frac{d''}{2(|C'_{cm,max}|-|A'_{max}|)}$ (every vertex in $C'_{cm,max}$ is of degree at least 2 in $C'_{cm,max}$), which is bounded from above by $\frac{d''}{|C'_{cm,max}|}$. We conclude that the expected proportion of the vertices of type (d', d'') is bounded from above by

 $|A'_{max}| \frac{d''}{|C'_{cm,max}|}$. By a Chernoff bound³ (Lemma 2.5) over the $|A'_{max}|$ steps when a new vertex is added to the explored component we conclude that the proportion of the vertices of type (d', d'') is a.a.s. bounded from above by $2|A'_{max}| \frac{d''}{|C'_{cm,max}|}$. We conclude since $|A'_{max}| \leq C_{\Delta} \varepsilon' n$ by Observation 5.18 and $|C'_{max}| \geq \frac{2\gamma' n}{\Delta}$ by Corollary 5.14.

In particular, Sublemma 5.21 applied with $d'' = \Delta$ ensures that the proportion of the vertices in A'_{max} that have at least one half-edge outside C'_{max} is at most $\frac{C_{\Delta}\Delta^2 \varepsilon'}{\gamma'}$ of all such vertices in $C'_{cm,max}$ since $d'' \leq \Delta$.

Now, notice that the distribution of the graph consisting of the half-edges in C_{max} , but not in $C'_{cm,max}$, is uniform among the forests with roots in $D'_{cm,max}$. Indeed, conditionally on the vertex set of C_{max} , every connected graph constructed on this set of vertices has the same number of extensions to G(n). Based on this observation, Theorem 2 in [26]⁴ justifies that the maximum size of a tree attached to a vertex in $D'_{cm,max}$ is of order $O(\log n)$. Now, let us sample the forest induced by the vertices in $C_{max} \setminus C'_{cm,max}$ (but without providing the corresponding root in $C'_{cm,max}$) - this ensures a family of $\Omega(n)$ trees of sizes $O(\log n)$ a.a.s. Let us condition on these sizes. The last key ingredient in the proof is the following sublemma, which might be well known.

Sublemma 5.22. Fix n real numbers x_1, \ldots, x_n in the interval [1, M] and an integer $k \in [n]$. Then, fix a random subset Λ of [n] of size k chosen uniformly at random and denote $S = \sum_{i \in \Lambda} x_i$. Then, for all $t \ge 0$

$$\mathbb{P}(|S - \mathbb{E}S| \ge t) \le \exp\left(-\frac{t^2}{2nM}\right)$$

Proof of Sublemma 5.22. For every $i \in \{0, \ldots, n\}$ define $Y_i = \mathbb{E}[S \mid \Lambda \cap [i]]$. Then, $(Y_i)_{i=0}^n$ is a martingale satisfying $Y_0 = \mathbb{E}S$ and $Y_n = S$. Let us show that for every $i \in [n]$ one has $|Y_{i-1} - Y_i| \leq M$.

Fix any $i \in [n]$ and any subset X_{i-1} of [i-1] with at most k elements. Then, we have that

$$\mathbb{E}[S \mid \Lambda \cap [i-1] = X_{i-1}] = \mathbb{E}[S \mid \Lambda \cap [i] = X_{i-1} \cup \{i\}] \mathbb{P}(i \in \Lambda \mid \Lambda \cap [i-1] = X_{i-1}) \\ + \mathbb{E}[S \mid \Lambda \cap [i] = X_{i-1}] \mathbb{P}(i \notin \Lambda \mid \Lambda \cap [i-1] = X_{i-1}).$$

Moreover, from the set Λ chosen uniformly at random and conditioned on $\Lambda \cap [i] = X_{i-1} \cup \{i\}$ one obtains the set Λ chosen uniformly at random and conditioned on $\Lambda \cap [i] = X_{i-1}$ by taking out the element iand adding an element in $[n] \setminus ([i] \cup \Lambda)$ chosen uniformly at random. Conversely, from the set Λ chosen uniformly at random and conditioned on $\Lambda \cap [i] = X_{i-1}$ one obtains the set Λ chosen uniformly at random and conditioned on $\Lambda \cap [i] = X_{i-1} \cup \{i\}$ by taking out an element in $([n] \setminus [i]) \cap \Lambda$ chosen uniformly at random and adding the element i. We conclude that

$$|\mathbb{E}[S \mid \Lambda \cap [i] = X_{i-1} \cup \{i\}] - \mathbb{E}[S \mid \Lambda \cap [i] = X_{i-1}]| \le \max_{i+1 \le j \le n} |x_i - x_j| < M.$$

We conclude by a direct application of Azuma's martingale inequality (see for example Chapter 2 in [16]).

³Note that the events of adding a vertex of type (d', d'') over several steps are dependent, but they are dominated by a family of independent Bernoulli random variables by the above analysis.

⁴Theorem 2 in [26] gives a precise information about the distribution of the maximum size of a tree of a uniform random forest on N roots and n non-root vertices. The setting of a degree sequence prescribed in advance is a special case of the theorem. We provide a justification of the main technical assumption. Assume that N/n tends to b as $n \to +\infty$. Denote by q_k the proportion of vertices in $C_{max} \setminus C'_{cm,max}$ with k children in the tree attached to $C'_{cm,max}$. (Our q_k corresponds to p_k in the original paper but this notation has already been introduced in our setting.) Set $F(t) = \sum_{i=0}^{\Delta-1} q_i t^k + b$. Then, let λ be a root of the equation tF'(t)/F(t) = n/(N+n) - it is well defined and unique since the function $t \mapsto tF'(t)/F(t)$ is strictly increasing for $\Delta \geq 2$ (which is our case) and its image on \mathbb{R}_+ is $[0, \Delta - 1)$. We need to justify now that $\lambda/F(\lambda) \in (0, 1)$. We argue by contradiction - then, $F'(\lambda) \leq n/(N+n) = F'(1)$, so since F' is strictly increasing on \mathbb{R}_+ one has that $\lambda \leq 1$. Moreover, for any t sufficiently close to 1 one may ensure that t < F(t) since F is continuous and F(1) = 1 + b, which means that $\lambda F'(\lambda)/F(\lambda) \leq F'(1)/F(1) < n/(N+n)$. This contradicts the definition of λ . In particular, we deduce that the largest tree in a uniformly chosen forest is of size $O(\log n)$.

We apply Sublemma 5.22 with $t = n^{2/3}$. In particular, the proportion of vertices in $C_{max} \setminus C'_{max}$ that attach to some root in $D'_{cm,max}$ is sharply concentrated around its expected value, and in particular at most $2C_{\Delta}\Delta^3/\gamma'$ a.a.s. This proves that one may choose e.g. $\alpha = 1 + 2C_{\Delta}\Delta^3/\gamma'$.

We denote by $(d'_2(n), \ldots, d'_{\Delta}(n))$ the degree sequence of $C'_{cm,max}$ on which we conditioned earlier. We fix a positive integer ℓ that we specify in the sequel. Recall that $S = S_{t'}$ is the set of the first $\varepsilon' n$ explored vertices in $C'_{cm,max}$.

Lemma 5.23. The expected number of S-chains of length ℓ in $C'_{cm,max}$ is at least

$$(1+o(1))\frac{\delta^2\varepsilon'^2n}{M}\left(1+\frac{6\gamma'}{\Delta M}\right)^{\ell-1},$$

where $\delta = \delta(\varepsilon') > 0$ is constant over the interval $\varepsilon' \in (0,\xi)$, for ξ given by Lemma 5.12, and $\gamma' > 0$ is given by Corollary 5.13.

Proof. By Lemma 5.12 for every small enough ε' the number of half-edges, attached to vertices in S, which participate in an edge between a vertex in S and a vertex outside S, is at least $\delta \varepsilon' n$ a.a.s. Denote this set of half-edges by $\partial_{1/2}S$. Conditionally on the set S, there remains a number of non-explored vertices (at time t') of degree i, which we denote by $d''_i(n)$. Now, any chain of length ℓ is defined by:

- a tuple $(\ell_2, \ldots, \ell_\Delta)$,
- for all $i \in \{2, \ldots, \Delta\}, \ell_i$ vertices outside S of degree i,
- the order of the $\ell 1$ vertices outside S in the chain, and
- the choice of half-edges that participate in the chain.

To find the expected number of S-chains of length ℓ it remains to multiply by the probability of each edge being present. In total, this gives

$$\begin{aligned} |\partial_{1/2}S|^{2} \sum_{\ell_{2}+\dots+\ell_{\Delta}=\ell-1} (\ell-1)! \left(\prod_{2\leq i\leq\Delta} \binom{d_{i}''(n)}{\ell_{i}} (i(i-1))^{\ell_{i}} \right) \frac{\left(\left(\sum_{2\leq i\leq\Delta} id_{i}''(n) \right) - 2\ell - 1 \right)!!}{\left(\left(\sum_{2\leq i\leq\Delta} id_{i}''(n) \right) - 1 \right)!!} \\ \geq (1+o(1)) (\delta\varepsilon'n)^{2} \sum_{\ell_{2}+\dots+\ell_{\Delta}=\ell-1} \binom{\ell-1}{\ell_{2},\ell_{3},\dots,\ell_{\Delta}} \left(\prod_{2\leq i\leq\Delta} \left(i(i-1)d_{i}''(n) \right)^{\ell_{i}} \right) \frac{1}{\left(\sum_{2\leq i\leq\Delta} id_{i}''(n) \right)^{\ell}} \\ = (1+o(1)) \frac{(\delta\varepsilon'n)^{2}}{2d_{2}''(n)+\dots+\Delta d_{\Delta}''(n)} \left(\sum_{2\leq i\leq\Delta} \frac{i(i-1)d_{i}''(n)}{\left(\sum_{2\leq j\leq\Delta} id_{i}''(n) \right)} \right)^{\ell-1}. \end{aligned}$$
(14)

Now, we have that, first, $\sum_{2 \le i \le \Delta} i d''_i(n) \le D(n)$, and second,

$$\sum_{2 \le i \le \Delta} i(i-2)d_i''(n) \ge \frac{6\gamma'}{\Delta}n.$$

by Corollary 5.14. Thus, since D(n) = Mn + o(n), (14) is bounded from below by

$$(1+o(1))\frac{\delta^2 \varepsilon'^2 n}{M} \left(1+\frac{6\gamma'}{\Delta M}\right)^{\ell-1}$$

The lemma is proved.

Observation 5.24. The number of vertices of distance at most ℓ from a cycle of length at most 2ℓ in $C'_{cm,max}$ is $O(\log n)$ a.a.s.

Proof. By an immediate first moment calculation (in the same way as the proof of Lemma 5.5 for trees, see also Theorem 9.5 in [16] in the regular case) one may deduce that for every $\ell \in \mathbb{N}$ the number of cycles of length at most 2ℓ is a.a.s. at most $O(\log n)$ and the same holds for the number of vertices in such cycles. Since $C'_{cm,max}$ has maximum degree at most Δ , each vertex is at distance at most ℓ from at most $\frac{\Delta^{\ell+1}-1}{\Delta-1}$ other vertices in $C'_{cm,max}$. Thus, the number of vertices at distance at most ℓ from cycles of length at most 2ℓ is $O(\log n)$ as well.

Lemma 5.25. There are constants $c_{\ell}, c'_{\ell} > 0$ such that the expected number of vertices:

- in $C'_{cm,max} \setminus S$, which participate in an S-chain of length at most ℓ , is at most $c_{\ell} \varepsilon'^2 n$.
- in $C'_{cm,max} \setminus S$, which participate in more than one S-chain of length at most ℓ , is at most $c'_{\ell} \varepsilon'^3 n$.

Proof. We prove the second point first. If a vertex participates in more than one S-chain of length at most ℓ , then either it is part of two S-chains with a common subpath or it is at distance at most ℓ from a cycle in $C'_{cm,max}$ of length at most 2ℓ , see Figure 7. By Observation 5.24 there are a.a.s. at most $O(\log n)$ vertices of the second type in $C'_{cm,max}$. Therefore, it remains to count the number of vertices of the first type.

The number of vertices at distance at most ℓ from a vertex is at most $\frac{\Delta^{\ell+1}-1}{\Delta-1}$. Therefore, the probability that a vertex participates in two *S*-chains of length at most ℓ with a common subpath is at most the probability that at least 3 of the vertices at distance at most ℓ from it are in *S*, which is at most

$$\binom{\frac{\Delta^{\ell+1}-1}{\Delta-1}}{3}(\Delta\varepsilon')^3.$$

Summing over all vertices in $C'_{cm,max} \setminus S$, we may choose

$$c_\ell' = \binom{\frac{\Delta^{\ell+1}-1}{\Delta-1}}{3} \Delta^3,$$

which proves the second point. The first point follows along the same lines, with the constant c_{ℓ} given by

$$c_{\ell} = \begin{pmatrix} \frac{\Delta^{\ell+1}-1}{\Delta-1} \\ 2 \end{pmatrix} \Delta^2.$$

Observation 5.26. Fix $\varepsilon' \in \left(0, \frac{\gamma'}{2(\Delta^{\ell+1}-1)\Delta}\right)$. The number of S-chains of length ℓ , the number of vertices in at least one S-chain of length at most ℓ and the number of vertices in more than one S-chain of length at most ℓ are sharply concentrated around their expected values.

Proof. Given the degree sequence $(d'_i(n))_{2 \le i \le \Delta}$, the number of S-chains of length ℓ , the number of vertices at least one S-chain of length at most ℓ and the number of vertices in more than one S-chain of length at most ℓ and the number of vertices in more than one S-chain of length at most ℓ can be computed via the differential equation method. To do this, explore the $\frac{\ell}{2}$ -th neighborhood of S by revealing one edge per time step. Start with $\mathcal{C}(0) = \emptyset$, which will be the number of S-chains of length at most ℓ , and $\mathcal{V}_{\ge 2}(0) = \emptyset$, which will be the number of vertices in some S-chain of length at most ℓ , and $\mathcal{V}_{\ge 2}(0) = \emptyset$, which will be the number of vertices in at least two S-chains of length at most ℓ . Notice that every revealed edge may participate in a bounded number of S-chains of length at most ℓ , and therefore at any time step $t \ge 1$ each of $|\mathcal{C}(t) - \mathcal{C}(t-1)|$, $|\mathcal{V}_1(t) - \mathcal{V}_1(t-1)|$ and $|\mathcal{V}_{\ge 2}(t) - \mathcal{V}_{\ge 2}(t-1)|$ may increase in size by only a bounded number of new elements. Moreover, by choice of ε' , the $\frac{\ell}{2}$ -th neighborhood

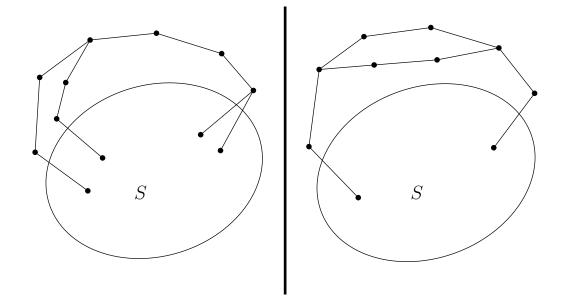


Figure 7: On the left: an example of two S-chains of length 7 with a common subpath. On the right: an example of two S-chains of length 7, whose union contains a cycle.

of S contains at most $\gamma' n/\Delta$ vertices (that is, by Corollary 5.14 at most half of the vertices of $C'_{cm,max}$ a.a.s.), ensuring concentration throughout the process. Thus, the conditions of Theorem 2.6 are satisfied for $|\mathcal{C}(t)|$, $|\mathcal{V}_1(t)|$ and $|\mathcal{V}_{\geq 2}(t)|$ as functions of t, and we deduce that all of them are concentrated around their expected values in the end of the exploration process.

Corollary 5.27. A.a.s. for every small enough $\varepsilon' > 0$, the number of S-chains of length ℓ of vertices participating in only one S-chain of length ℓ is at least $\frac{\delta^2 \varepsilon'^2 n}{2M} \left(1 + \frac{\gamma'}{\Delta M}\right)^{\ell-1}$.

Proof. By Lemma 5.25 and Observation 5.26 there is a constant c'_{ℓ} such that the number of vertices in C'_{max} in at least two S-chains is a.a.s. at most $2c'_{\ell}\varepsilon'^3 n$. On the other hand, by Lemma 5.23 and Observation 5.26 there are a.a.s. at least $\frac{3}{4}\frac{\delta^2\varepsilon'^2 n}{M}\left(1+\frac{\gamma'}{\Delta M}\right)^{\ell-1}S$ -chains of length ℓ . We conclude that a.a.s. for every small enough ε' there are at least

$$\frac{1}{2} \frac{\delta^2 \varepsilon'^2 n}{M} \left(1 + \frac{\gamma'}{\Delta M} \right)^{\ell - 1}$$

S-chains of length ℓ , each of which contains only vertices, which participate in only one such chain. The lemma is proved.

Lemma 5.28. For every C > 0, for every large enough ℓ and every small enough $\varepsilon' > 0$ (depending on C) a.a.s.

$$\frac{e(A'_{max})}{|A'_{max}|} \ge 1 + C\frac{|A'_{max}|}{n}.$$

Proof. We fix a positive integer ℓ that we specify in the sequel. Fix also C > 0. By Corollary 5.27 there are a.a.s. at least $\frac{\delta^2 \varepsilon'^2 n}{2M} \left(1 + \frac{\gamma'}{\Delta M}\right)^{\ell-1} S$ -chains of length at most ℓ with vertices in only one chain of this type. On the other hand, A'_{max} contains a.a.s. at most $\varepsilon' n + c_{\ell} \varepsilon'^2 n$ vertices by Lemma 5.25 and Observation 5.26 (recall that A'_{max} contains the set S together with all S-chains of length at most ℓ). We

conclude that for $\varepsilon' \to 0$, a.a.s.

$$\frac{n(e(A'_{max}) - |A'_{max}|)}{|A'_{max}|^2} \ge \frac{\frac{\delta^2 \varepsilon'^2 n^2}{2M} \left(1 + \frac{\gamma'}{\Delta M}\right)^{\ell-1}}{(\varepsilon'(1 + O_{\varepsilon'}(\varepsilon'))^2 n^2}.$$

Now, taking the limits, first, with respect to $n \to +\infty$, and then, with respect to $\varepsilon' \to 0$, we conclude that it is sufficient to choose ℓ such that $\frac{\delta^2}{2M} \left(1 + \frac{\gamma'}{\Delta M}\right)^{\ell-1} > C$. The lemma is proved.

Corollary 5.29. The conclusion of Lemma 5.28 holds a.a.s. also when replacing $C'_{cm,max}$ by C'_{max} .

Proof. This is a direct consequence of Corollary 5.17.

A smoothing of a vertex of degree 2 in a graph consists in deleting the vertex and then joining its two neighbors by an edge. In particular, we might obtain a multigraph: if the two neighbors are already connected by one or more edges, the number of edges between them increases by 1 after the smoothing. A contraction of an edge in a graph consists in deleting the edge and identifying its endvertices. Remark that smoothing of a vertex v of degree 2 is equivalent to contracting any of the edges incident with v. Let G' be a uniform random graph on $(d'_i)_{2 \le i \le \Delta}$ vertices of degree $(i)_{2 \le i \le \Delta}$, respectively.

Lemma 5.30. By sampling G', smoothing all vertices of degree 2 and deleting isolated vertices incident to at most one loop, we generate a uniform random graph G'' on $(d'_i)_{3 \le i \le \Delta}$ vertices of degree $(i)_{3 \le i \le \Delta}$, respectively.

Proof. Let $(Q_{s,t,j})_{1 \le s \le j, 1 \le t \le d'_j, 2 \le j \le \Delta}$ be the points of the matching at the origin of the configuration model for G'. Let also $(R_{s,t,j})_{1 \le s \le i, 1 \le t \le d'_j, 3 \le j \le \Delta}$ be the points of the matching at the origin of the configuration model for the random graph G''. We present a coupling between the probability space of the matchings of $(Q_{s,t,j})_{1 \le s \le j, 1 \le t \le d'_j, 2 \le j \le \Delta}$ and of $(R_{s,t,j})_{1 \le s \le j, 1 \le t \le d'_j, 3 \le j \le \Delta}$. We perform the following algorithm generating the graphs G' and G'' at the same time.

- 1. Choose an arbitrary point $Q_{s',t',j'}$ with $1 \le s' \le j, 1 \le t' \le d'_j, 3 \le j' \le \Delta$ (if it exists, if not, go to point 5.) that has not been matched yet. Prepare to match the point $R_{s',t',j'}$.
- 2. Match $Q_{s',t',j'}$ with some unmatched point $Q = Q_{s'',t'',j''}$ among $(Q_{s,t,j})_{1 \le s \le j, 1 \le t \le d'_{s'}, 2 \le j \le \Delta}$.
- 3. If $j'' \ge 3$, match $R_{s',t',j'}$ and $R_{s'',t'',j''}$. Then, return to 1.
- 4. If j'' = 2, then keep the point $R_{s',t',j'}$ waiting and perform 2. with $Q_{3-s'',t'',j''}$ instead of $Q_{s',t',j'}$.
- 5. Match all points among $(Q_{s,t,j})_{1 \le s \le j, 1 \le t \le d'_j, 2 \le j \le \Delta}$ that remain unmatched uniformly at random.

Lemma 5.31. For every small enough $\varepsilon' > 0$ there exists a constant c > 0 such that the graph $C'_{cm,max} \setminus A'_{max}$ contains at most $c\varepsilon'^2 n$ connected components a.a.s.

Proof. By Lemma 2.9, $C'_{cm,max}$ contains a.a.s. a giant connected component which contains all but at most log n vertices (hence at most log n + 1 connected components). Let $C''_{cm,max}$ be obtained by smoothing $C'_{cm,max}$ and deleting isolated vertices (that have loops attached to them) and let A''_{max} be the subgraph of $C''_{cm,max}$ obtained from A'_{max} by these operations. Now, perform the following procedure:

1. Expose all edges going out of A''_{max} .

- 2. For every connected component on the set of vertices in $C''_{cm,max} \setminus A''_{max}$, do the following: if this component is incident to only one unexposed half-edge, expose this half-edge. Repeat this procedure as long as such components on the set of currently exposed edges exist (but do not add them to A''_{max} ; see Figure 8 for an illustration before the smoothing).
- 3. Delete the graph A''_{max} and contract all connected components on the set of exposed edges. The graph that remains consists of only unexposed half-edges and all vertices are of degree different from 1.

Here smoothing the graph $C'_{cm,max}$ is done to avoid the exploration of long paths of degree 2 and to a.a.s. ensure higher connectivity of the 2-core. Another reason is that random graphs of minimal degree 3 are a.a.s. 3-connected, which does not hold for random graphs of minimal degree 2.

Consider the set of non-isolated vertices in $C''_{cm,max}$. Since the set of unexposed half-edges is matched according to the configuration model on a graph of minimal degree 2 and a positive proportion of vertices of degree at least 3 (this is ensured by Observation 5.18 by choosing ε' small enough), $C''_{cm,max}$ contains a.a.s. at most log *n* connected components, different from the giant component, by Lemma 2.9.

On the other hand, the set of isolated vertices in $C''_{cm,max}$ corresponds to connected components of exposed edges, which remain disconnected from the rest of the graph $C''_{cm,max}$ after deletion of A''_{max} . Note that any such component of $C''_{cm,max} \setminus A''_{max}$ is a.a.s. connected by at least 3 edges to A''_{max} since C''_{max} has minimum degree 3 and by ([9], Theorem 5.1) it is a.a.s. 3-connected (note that our sequence is 2-smooth in the terminology of [9], since $\lim_{n\to\infty} d_i(n)/n = p_i$ with $d_i(n) = 0$ for every $i \ge \Delta + 1$ and $n \in \mathbb{N}$ and this applies then also to the degree sequence of C''_{max}).

Define C'_{del} to be the graph induced by $E(C'_{cm,max}) \setminus E(A'_{max})$, and define C''_{del} to be the graph induced by $E(C''_{cm,max}) \setminus E(A''_{max})$. Observe that both C'_{del} and C''_{del} follow a configuration model. Set $C_{\Delta} = \frac{\Delta^{\frac{\ell}{2}+1}-1}{\Delta-1}$.

- We saw that at most log n vertices of $C'_{cm,max}$ are not in the connected component of A'_{max} a.a.s.
 - The connected components in C'_{del} are obtained from subdivisions of connected components in C''_{del} . If one such connected component contains a vertex of $C''_{cm,max} \setminus A''_{max}$, by 3-connectivity of $C''_{cm,max}$ (see [9], Theorem 5.1) it connects to A'_{max} using at least 3 edges. The remaining analysis is therefore similar to the analysis given in Subsection 5.1. In particular, we have:
 - the number of such components of order more than $\sqrt{\log n}$ is at most o(n);
 - as before, the number of components of order at most $\sqrt{\log n}$ containing a cycle is o(n) by a first moment calculation similar to the one in Lemma 5.5 for trees;
 - the expected number of acyclic components of order at most $\sqrt{\log n}$ is $C_1 \varepsilon'^3 n$ for some constant $C_1 = C_1(\mathbf{p}, \Delta) > 0$. Indeed, all components of this type are connected by at least 3 edges to A'_{max} and the number of open half-edges incident to A'_{max} is at most $\Delta C_\Delta \varepsilon' n$. Moreover, the number of such components is concentrated around its expected value, which may be seen once again by a second moment method applied analogously to the proof of Lemma 5.5 in the subcritical case.

On the other hand, if the connected component of C'_{del} does not contain a vertex from $C''_{cm,max} \setminus A''_{max}$, we may obtain an A'_{max} -chain. Summing over all possible lengths of such A'_{max} -chains and applying the second moment method again analogously to the proof of Lemma 5.5 we obtain that there is a constant $C_2 = C_2(\mathbf{p}, \Delta) > 0$, such that the number of A'_{max} -chains is concentrated around its expected value, which is $C_2\varepsilon'^2 n$. Indeed, as above, all chains of this type are connected by exactly two edges to A'_{max} and the number of open half-edges incident to A'_{max} is at most $\Delta C_{\Delta}\varepsilon' n$.

Thus, for every small enough $\varepsilon' > 0$ one may define $c = 2C_2$. This proves the lemma.

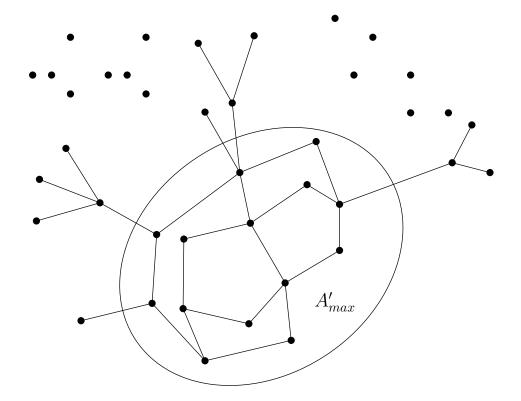


Figure 8: The component A'_{max} , the set of explored vertices and edges in C'_{max} and a number of vertices, non-explored throughout the construction of A'_{max} (these are shown as isolated in the figure).

Corollary 5.32. The conclusion of Lemma 5.31 holds for C'_{max} instead of $C'_{cm,max}$ as well.

Proof. This follows directly from Corollary 5.17.

Proof of Lemma 5.10. If $p_1 = 0$, then $C_{max} = C'_{max}$ and the claim is a direct consequence of Lemma 5.28.

By Lemma 5.28 we have that for every positive constant C there exists $\varepsilon_0 > 0$, such that, for every $\varepsilon' \in (0, \varepsilon_0)$, the set of vertices A'_{max} satisfies a.a.s.

$$\frac{e(A'_{max})}{|A'_{max}|} \ge \left(1 + \frac{C|A'_{max}|}{n}\right).$$

Moreover, by Lemma 5.20, there exists $\alpha > 1$, such that a.a.s. A_{max} has size at most $\alpha |A'_{max}|$. Thus, a.a.s. the density of A_{max} satisfies

$$\frac{e(A_{max})}{|A_{max}|} \ge \frac{e(A'_{max}) + (\alpha - 1)|A'_{max}|}{\alpha |A'_{max}|} \ge \frac{\alpha + C\frac{|A'_{max}|}{n}}{\alpha} \ge 1 + \frac{C|A_{max}|}{\alpha^2 n}.$$

Now, up to the choice of small enough $\varepsilon' > 0$, one may choose C arbitrarily large. The conclusion of the first part of Lemma 5.10 is satisfied. The conclusion of the second part of Lemma 5.10 follows directly by Lemma 5.31.

6 Discussion

On the one hand, we showed that in sparse random graphs coming from a supercritical configuration model the modularity is strictly larger than the trivial lower bound obtained by partitioning into connected

components. On the other hand, for random 3-regular graphs we are more precise by quantifying the gain over this trivial bound (which in this case is equal to 2/3). Without doubt, by adding more stages (that is, by considering longer chains) in the analysis of the lower bound in the case of random 3-regular graphs, one could improve the lower bound given by Theorem 1.1 by a little bit. The upper bound still being far, we opted for not pushing this to the limit. Needless to say, it would be interesting to find the exact value of the modularity of random 3-regular graphs, but our methods are not strong enough to determine this value. Another point for further thought is to find an asymptotic expression for $q^*(G(n))$ when Q = 0 in Theorem 1.3 - it seems to us that, as it is often the case, this critical regime may be the most complicated to describe quantitatively.

7 Acknowledgements

The authors would like to thank the anonymous referee for useful suggestions and remarks.

References

- [1] J.P. Bagrow. Communities and bottlenecks: Trees and treelike networks have high modularity. *Physical Review E*, 85(6):066118, 2012.
- [2] E. A. Bender and E. R. Canfield. The asymptotic number of labelled graphs with given degree sequences. *Journal of Combinatorial Theory* (A), 24(3):296–307, 1978.
- [3] B. Bollobás. Random Graphs. Cambridge Studies in Advanced Mathematics. Cambridge University Press, 2 edition, 2001.
- [4] U. Brandes, D. Delling, M. Gaertler, R. Goerke, M. Hoefer, Z. Nikoloski, and D. Wagner. On finding graph clusterings with maximum modularity. *Graph-Theoretic Concepts in Computer Science*, pages 121–132, 2007.
- [5] U. Brandes, D. Delling, M. Gaertler, R. Goerke, M. Hoefer, Z. Nikoloski, and D. Wagner. On modularity clustering. *IEEE Transactions on Knowledge and Data Engineering*, 20(2):172–188, 2008.
- [6] N. Curien. Random graphs the local convergence point of view, 2018.
- [7] T. N. Dinh, X. Li, and M. T. Thai. Network clustering via maximizing modularity: Approximation algorithms and theoretical limits. 2015 IEEE International Conference on Data Mining (ICDM), pages 101–110, 2015.
- [8] L. Federico and R. van der Hofstad. Critical window for connectivity in the configuration model. Combinatorics, Probability and Computing, 26(5):660–680, May 2017.
- [9] D. Fernholz and V. Ramachandran. Cores and connectivity in sparse random graphs. UTCS Technical Report TR04-13, 2004.
- [10] S. Fortunato. Community detection in graphs. *Physics Reports*, 486(3), 2010.
- S. Fortunato and D. Hric. Community detection in networks: A user guide. *Physics Reports*, 659, pages 1–44, 2016.
- [12] R. Guimerà, M. Sales-Pardo, and L. A. N. Amaral. Modularity from fluctuations in random graphs and complex networks. *Physical Review E*, 70:025101, 2004.
- [13] OEIS Foundation Inc. The on-line encyclopedia of integer sequences. http://oeis.org/A001190.

- [14] OEIS Foundation Inc. The on-line encyclopedia of integer sequences. http://oeis.org/A086317.
- [15] S. Janson. Random regular graphs: asymptotic distributions and contiguity. Combin. Probab. Comput., 4:369–405, 1995.
- [16] S. Janson, T. Łuczak, and A. Ruciński. Random Graphs. Wiley, 2000.
- [17] P. Johnson. Lecture 8: Prüfer code. https://ptwiddle.github.io/MAS341-Graph-Theory-2017/lecturenotes/lecture8.html.
- [18] B. Kamiński, V. Poulin, P. Prałat, P. Szufel, and F. Théberge. Clustering via hypergraph modularity. Plos ONE, 14(11): e0224307, 2019.
- [19] A. Lancichinetti and S. Fortunato. Limits of modularity maximization in community detection. *Physical Review E*, 84(6):066122, 2011.
- [20] C. McDiarmid and F. Skerman. Modularity in random regular graphs and lattices. *Electronic Notes in Discrete Mathematics*, 43, 2013.
- [21] C. McDiarmid and F. Skerman. Modularity of regular and treelike graphs. Oxford Journal of Complex Networks, 6 (4), 2018.
- [22] C. McDiarmid and F. Skerman. Modularity of Erdős-Rényi random graphs. Random Structures and Algorithms, 2020.
- [23] M. Molloy and B. Reed. A critical point for random graphs with a given degree sequence. Random structures and Algorithms, 6(2-3):161–180, 1995.
- [24] F. De Montgolfier, M. Soto, and L. Viennot. Asymptotic modularity of some graph classes. Algorithms and Computation, pages 435–444, 2011.
- [25] M. E. J. Newman and M. Girvan. Finding and evaluating community structure in networks. *Physical Review E*, 69(2):026113, 2004.
- [26] Yu. L. Pavlov. The limit distributions of the maximum size of a tree in a random forest. Discrete Mathematics and Applications, 5(4):301–316, 1995.
- [27] M. A. Porter, J.-P. Onnela, and P. J. Mucha. Communities in networks. Notices of the AMS, 56(9):1082–1097, 2009.
- [28] L. Ostroumova Prokhorenkova, P. Prałat, and A. Raigorodskii. Modularity of complex networks models. *Internet Mathematics*, 2017.
- [29] J. Reichardt and S. Bornholdt. Statistical mechanics of community detection. Physical Review E, 74(1) 016110, 2006.
- [30] J. Salez. Some implications of local weak convergence for sparse random graphs. PhD thesis, DI-ENS
 Département d'informatique de l'Ecole normale supérieure, Inria Paris-Rocquencourt, 2011.
- [31] L. Warnke. On Wormald's differential equation method. *Combinatorics, Probability and Computing*, to appear.
- [32] N. C. Wormald. Some Problems in the Enumeration of Labelled Graphs. PhD thesis, Newcastle University, 1978.
- [33] N. C. Wormald. The asymptotic distribution of short cycles in random regular graphs. Journal of Combinatorial Theory, Series B, 31(2):168 – 182, 1981.

- [34] N. C. Wormald. Differential equations for random processes and random graphs. Annals of Applied Probability, 5:1217-1235, 1995.
- [35] N. C. Wormald. The differential equation method for random graph processes and greedy algorithms. In M. Karoński and H. Prömel, Eds., Lectures on Approximation and Randomized Algorithms, pages 73–155, 1999.
- [36] N. C. Wormald. Models of random regular graphs. In J.D. Lamb, D.A. Preece, Eds., Surveys in Combinatorics, volume 276 of London Mathematical Society Lecture Notes Series, pages 239–298, 1999.