Resource Allocation via Model-Free Deep Learning in Free Space Optical Communications

Zhan Gao*, Mark Eisen[†], and Alejandro Ribeiro*

Abstract

This paper investigates the general problem of resource allocation for mitigating channel fading effects in Free Space Optical (FSO) communications. The resource allocation problem is modeled as the constrained stochastic optimization framework, which covers a variety of FSO scenarios involving power adaptation, relay selection and their joint allocation. Under this framework, we propose two algorithms that solve FSO resource allocation problem exactly by exploiting the strong duality but whose implementation necessarily requires explicit and accurate system models. As an alternative we present the Primal-Dual Deep Learning (PDDL) algorithm based on the SDG algorithm, which parametrizes the resource allocation problem incurs only a small loss of optimality due to the strong representational power of DNNs, and can be moreover implemented without knowledge of system models. A wide set of numerical experiments are performed to corroborate the proposed algorithms in FSO resource allocation problems. We demonstrate their superior performance and computational efficiency compared to the baseline methods in both continuous power allocation and binary relay selection settings.

Index Terms

Preliminary results appear in GLOBECOM 2019 [1]. *Department of Electrical and Systems Engineering, University of Pennsylvania, USA (Email: {gaozhan,aribeiro}@seas.upenn.edu). [†]Intel Corporation, USA (Email: mark.eisen@intel.com).

Free space optical communications, resource allocation, primal-dual method, deep learning

I. INTRODUCTION

Free Space Optical (FSO) communication has attracted noticeable attention due to high capacity, low cost, strong security and flexible construction [2]. It transmits signals with optical carriers through the atmosphere and has found applications in satellite communications [3], last-mile access [4], and fronthaul or backhaul for wireless cellular networks [5]. Despite this potential, FSO communication is susceptible to channel characteristics, such as atmospheric turbulence, weather conditions and background radiation [6]. Different models were proposed to characterize the FSO channel, based on which a number of techniques were developed to mitigate channel effects [7]–[13]. Cooperative transmission has recently been introduced as one of such techniques in FSO communications, which improves the system performance by leveraging optimal resource allocation [14]. That is, it allocates resources adaptively based on the channel state information (CSI) in order to optimize the system performance. Common examples of FSO resource allocation problems include power adaptation, relay selection and their joint allocation.

Power adaptation has emerged as a popular cooperative transmission technique to mitigate channel fading effects, but the conventional adaptation method in radio frequency (RF) channels does not apply directly to optical channels [15]. The works in [15]–[17] assign adaptive powers to orthogonal optical carriers maximizing the channel capacity with total and peak power constraints. The authors in [18], [19] minimize the outage probability with respective power allocation strategies. Other applications include the security performance [19], the spectral efficiency [20], etc. Relay-assisted communication, on the other hand, employs multiple relay nodes between the transmitter and the receiver to create a virtual multiple-aperture FSO system [21]–[23]. However, it is not practical to activate all available relays that requires perfect transmission synchronization. The works in [24], [25] developed relay selection protocols for optimal outage and error probabilities, and the authors in [26] considered both serial and parallel relays to improve the system performance. Furthermore, joint power and relay allocation algorithms were developed in FSO networks, in order to maximize the network throughout and minimize the outage probability [27]–[29]. However, the aforementioned works are restricted by both or one

of the following limitations.

L.1 Approximation approaches are required to simplify optimization problems or to obtain convex relaxations.

L.2 The implementation of these methods requires complete knowledge of system models (e.g., capacity functions and channel distributions).

L.1 results in inexact solutions that degrade performance and/or require high computational cost. **L.2** yields solutions that depend on the system model information, which may be unavailable or inaccurate, thus introducing inevitable errors. **L.1** and **L.2** further tie the solution methods to specific use-cases and do not necessarily generalize to changes in system structure, i.e., the methods become inapplicable or require significant modifications when changing FSO systems. These limitations provide an incomplete solution to the design of generic resource allocation policies in FSO communications.

These challenges of existing FSO resource allocation methods make the application of machine learning methods appealing, due to their low complexity, potential for model-free implementation, and transference to unseen scenarios. Deep Neural Networks (DNNs) have been developed as predominant tools to analyze data for target information and have achieved resounding success in many communication, signal processing and control problems [30]–[32]. In particular, DNNs have been applied for power allocation of the interference management problem in wireless RF domain [33]–[35]. In FSO communication domain, DNNs have been utilized for assisting channel estimation [36], [37] and signal modulation/demodulation [38], [39]. While to the best of our knowledge, deep learning approaches have not yet been systematically explored for general resource allocation problems in FSO systems.

In this paper we study the application of dual domain optimization and deep learning methods in a wide array of resource allocation problems in FSO communications. Given the objective with a set of constraints, we formulate the FSO resource allocation problem as the constrained stochastic optimization problem and seek an optimal resource allocation policy that adapts to the channel state information (Section II). To demonstrate the generality of our framework, we exemplify with problems of power adaptation in Radio on FSO systems (Section II-A), relay selection in relay-assisted FSO networks (Section II-B), and joint power and relay allocation in FSO fronthaul networks (Section II-C). Such resource allocation problems are typically challenging due to the non-convexity of complicated objective, existence of constraints, infinite dimensionality of resource allocation policy, and lack of system model knowledge. We propose the use of dual optimization and learning framework to address these challenges and provide a comprehensive solution methodology. More in detail, our contributions are as follows.

- (i) We propose the Stochastic Dual Gradient (SDG) algorithm to overcome the limitation L.1 (Section III). The SDG algorithm is demonstrated to solve FSO resource allocation problems exactly by utilizing the strong duality. The latter allows us to operate in the dual domain, which is convex, unconstrained and finite dimensional, without loss of optimality. The SDG further saves computational cost by performing primal-dual gradient updates, which avoids computing KKT conditions. Despite the theoretical advantages, this algorithm is limited as it is model-based that requires knowledge of specific system models.
- (ii) We propose the Primal-Dual Deep Learning (PDDL) algorithm as a model-free, deep learning based alternative to overcome the limitation L.2 (Section IV). The PDDL parameterizes the resource allocation policy with DNNs and reformulates the problem as a constrained machine learning problem. It leverages an approximate strong duality to train DNNs with an unsupervised primal-dual method. A model-free implementation is obtained by using the policy gradient method, which does not require the knowledge of system models. The PDDL further achieves lower complexity due to the computational efficiency of DNNs.
- (iii) The overall methodology resulting from both algorithms does not depend on specific systems or problem settings, and thus is applicable comprehensively in the context of FSO communications. We perform numerical experiments in a variety of practical FSO communication scenarios, including power adaptation, relay selection and their joint allocation (Section V). In all scenarios, we illustrate success of the proposed algorithms, validating their transference to changes in system structure.

II. PROBLEM FORMULATION

Consider a general Free Space Optical (FSO) communication system under some form of resource constraints. By adaptively allocating resources using a policy that responds to instan-

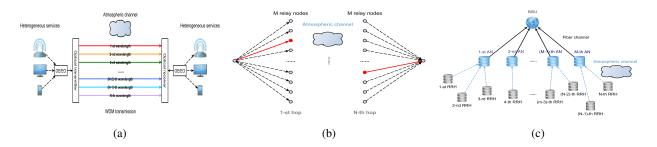


Figure 1. (a) The DWDM RoFSO system with N optical wavelength channels. (b) The relay-assisted FSO network. The transmitter communicates with the receiver through N selected relays (red nodes). (c) The fronthaul FSO network with N RRHs and M ANs.

taneous fading effects of the atmospheric channel, we can mitigate these fading effects and optimize the system performance. Denote by $\mathbf{h} \in \mathbb{R}^m$ the collected channel state information (CSI) and $\mathbf{r}(\mathbf{h}) \in \mathbb{R}^n$ a policy that determines the allocated resources based on the observed \mathbf{h} . The objective function $f(\mathbf{h}, \mathbf{r}(\mathbf{h}))$ measures the system performance that is instantiated on \mathbf{h} and $\mathbf{r}(\mathbf{h})$. Furthermore, a total of S constraints are imposed either on the resources $\mathbf{r}(\mathbf{h})$ or on the objective function $f(\mathbf{h}, \mathbf{r}(\mathbf{h}))$, each of which is represented by a constraint function $c_s(\mathbf{r}(\mathbf{h}), f(\mathbf{h}, \mathbf{r}(\mathbf{h})))$ for all $s = 1, \ldots, S$. The atmospheric channel is typically considered as a fading process with channel coherence time on the order of milliseconds, such that we shall assume \mathbf{h} is drawn from an ergodic and i.i.d block fading process. In this context, the instantaneous system performance tends to vary fast and the long term average performance $\mathbb{E}_{\mathbf{h}}[f(\mathbf{h}, \mathbf{r}(\mathbf{h}))]$ is the more meaningful metric to consider when designing an optimal resource allocation policy. We similarly consider constraints to be satisfied in expectation.

Our goal is to maximize the expected performance $\mathbb{E}_{\mathbf{h}}[f(\mathbf{h}, \mathbf{r}(\mathbf{h}))]$ given certain resource constraints. In particular, we seek to compute the instantaneous allocated resources $\mathbf{r}(\mathbf{h})$ based on the instantaneous CSI \mathbf{h} , that satisfy required constraints and optimize the system performance. By introducing \mathcal{R} as the action space of allocated resources $\mathbf{r}(\mathbf{h})$, we formulate the optimal resource allocation as the following stochastic optimization problem

$$\mathbb{P} := \max_{\mathbf{r}(\mathbf{h})} \mathbb{E}_{\mathbf{h}} \left[f(\mathbf{h}, \mathbf{r}(\mathbf{h})) \right],$$
(1)
s. t. $\mathbb{E}_{\mathbf{h}} \left[c_s \left(\mathbf{r}(\mathbf{h}), f(\mathbf{h}, \mathbf{r}(\mathbf{h})) \right) \right] \leq 0 \text{ for all } s = 1, ..., S, \quad \mathbf{r}(\mathbf{h}) \in \mathcal{R}.$

We stress in (1) that the objective function $f(\mathbf{h}, \mathbf{r}(\mathbf{h}))$, the constraint functions $\{c_s(\mathbf{r}(\mathbf{h}), f(\mathbf{h}, \mathbf{r}(\mathbf{h}))\}_{s=1}^{S}$ and the set \mathcal{R} are not necessarily convex depending on specific applications. In fact, in most practical scenarios, they are non-convex given the complexity of FSO systems. In general, the objective function is typically complicated and the allocated resources can be both continuous and discrete, such that solving the resource allocation problem (1) can be difficult. There are mainly four challenges in our concern:

- (i) The objective function $f(\mathbf{h}, \mathbf{r}(\mathbf{h}))$ can be extremely complicated in FSO systems, yielding non-convex optimization problems—see Sections II-A and II-B.
- (ii) The imposed constraints $\{c_s(\mathbf{r}(\mathbf{h}), f(\mathbf{h}, \mathbf{r}(\mathbf{h})))\}_{s=1}^S$ are difficult to address, resulting in failures of conventional optimization algorithms—see Section II-C.
- (iii) The variable to be optimized r(h) is a function of the channel state information h and consequently is infinitely dimensional.
- (iv) FSO systems are sophisticated due to the complexity of optical equipments. Mathematical models $f(\mathbf{h}, \mathbf{r}(\mathbf{h}))$ characterizing these systems may be unknown or inaccurate such that model-based algorithms are inapplicable or suffer from inevitable degradations.

In what follows, we first propose a model-based algorithm that solves the problem (1) exactly without any approximation (Section III). We proceed to develop a model-free algorithm via deep learning that solves (1) with only system observations, where the knowledge of system models is not required (Section IV). Before proceeding, we illustrate in the following subsections how the general problem framework in (1) represents a variety of optimal resource allocation problems in FSO communications.

A. Power Adaptation

We consider the transmission power allocation in a Radio on Free Space Optics (RoFSO) system. As a universal platform for heterogeneous wireless services, it transmits RF signals through FSO links in optical networks [16]. The Dense Wavelength Division Multiplexing (DWDM) RoFSO system allows simultaneous transmissions of multiple signals to increase the transmission capacity. In particular, multimedia RF signals are accessed into the RoFSO system and placed on multiple optical wavelength carriers with optoelectronic devices, and then

7

transmitted into free space. At the receiver, optical signals are received through FSO channels and transferred back to RF signals for users—see Fig. 1a.

Based on the CSI, adaptive powers are assigned to different wavelengths to maximize the total channel capacity. Assume that there are N optical wavelength carriers with non-overlapping space between each other. The CSI is represented by the vector $\mathbf{h} = [h_1, \ldots, h_N]^\top \in \mathbb{R}^N$, where h_i is the CSI of *i*-th wavelength channel. The allocated power to signal transmitted on *i*-th wavelength is based upon the observed CSI \mathbf{h} via a power allocation policy $p_i(\mathbf{h})$. Given the collection of power allocations $\mathbf{r}(\mathbf{h}) = [p_1(\mathbf{h}), \ldots, p_N(\mathbf{h})]^\top \in \mathbb{R}^N$ and the CSI \mathbf{h} , the channel capacity $C_i(\mathbf{h}, \mathbf{r}(\mathbf{h}))$ achieved on *i*-th wavelength is [16]

$$C_i(\mathbf{h}, \mathbf{r}(\mathbf{h})) = C_i(h_i, p_i(\mathbf{h})) = \log\left(1 + \frac{\frac{1}{2}(OMI \cdot m_p r p_i(\mathbf{h})h_i)^2}{RIN \cdot (r p_i(\mathbf{h})h_i)^2 + 2em_p^{2+F} r p_i(\mathbf{h})h_i + \frac{4KT}{R_f}}\right)$$
(2)

with OMI the optical modulation index, RIN the relative intensity noise, m_p the photodiode gain, r the photodiode responsivity, e the electric charge, F the excess noise factor, K the Boltzmann's constant, T the temperature and R_f the photodiode resistance. We consider the weight vector $\boldsymbol{\omega} = [\omega_1, \dots, \omega_N]^\top \in \mathbb{R}^N$ to represent priorities of different wireless services, and the objective function is the weighted sum of channel capacities over N wavelengths

$$\mathbb{E}_{\mathbf{h}}\left[f(\mathbf{h}, \mathbf{r}(\mathbf{h}))\right] = \sum_{i=1}^{N} \omega_i \mathbb{E}_{\mathbf{h}}\left[C_i(\mathbf{h}, \mathbf{r}(\mathbf{h}))\right].$$
(3)

The RoFSO system is constrained by a total power limitation P_t at the base station, i.e., $\mathbb{E}_{\mathbf{h}}[c(\mathbf{r}(\mathbf{h}))] = \mathbb{E}_{\mathbf{h}}\left[\sum_{i=1}^{N} p_i(\mathbf{h})\right] - P_t \leq 0$, and a peak power limitation P_s for each carrier to ensure eye safety, i.e., $\mathcal{R} = [0, P_s]^N$.

B. Relay Selection

We consider the relay-assisted FSO network, in which the transmitter communicates with the receiver through intermediate hops [40]. In particular, assume that there are N hops where each hop consists of M parallel relays. The transmitter sends the optical signal to a selected relay at 1-st hop. The latter amplifies the received signal and then transmits it to a selected relay at 2-nd hop. The process performs successfully through N hops until the receiver—See Fig. 1b. Based on the CSI, different relays are selected at different hops to maximize the channel capacity.

We denote by $\mathbf{h} \in \mathbb{R}^{(M \times N+2) \times M}$ the CSI between the transmitter, relays and the receiver, and the matrix $\mathbf{r}(\mathbf{h}) = [\boldsymbol{\alpha}_1(\mathbf{h}), \dots, \boldsymbol{\alpha}_N(\mathbf{h})]^\top \in \{0, 1\}^{N \times M}$ the selected relays, where each $\boldsymbol{\alpha}_i(\mathbf{h}) = [\alpha_{i1}(\mathbf{h}), \dots, \alpha_{iM}(\mathbf{h})]^\top \in \{0, 1\}^M$ is a *M*-dimensional vector with $\alpha_{ij}(\mathbf{h}) = 1$ if *j*-th relay is selected at *i*-th hop and $\alpha_{ij}(\mathbf{h}) = 0$ otherwise. The relay-assisted channel capacity is [28]

$$C_{j_1...j_N}(\mathbf{h}) = \frac{T_f B}{\epsilon} \log\left(1 + \left(\prod_{i=0}^N \left(1 + \frac{1}{P h_{j_i j_{i+1}} \frac{R}{e\Delta f}}\right) - 1\right)^{-1}\right)$$
(4)

which assumes that j_i -th relay is selected at *i*-th hop and $h_{j_ij_{i+1}}$ is the CSI between j_i -th relay at *i*-th hop and j_{i+1} -th relay at (i + 1)-th hop, where $j_0 = j_{N+1} = 1$ represent the transmitter and the receiver. Here, T_f is the frame duration, B the bandwidth, P the transmission power, R the photodetector sensitivity, e the electric charge, Δf the noise equivalent bandwidth, $\epsilon = 1$ for the full-duplex relay and $\epsilon = 2$ for the half-duplex relay. The objective function is then given by

$$\mathbb{E}_{\mathbf{h}}[f(\mathbf{h}, \mathbf{r}(\mathbf{h}))] = \mathbb{E}_{\mathbf{h}} \Big[\sum_{j_N=1}^{M} \cdots \sum_{j_1=1}^{M} \Big(\prod_{i=1}^{N} \alpha_{ij_i}(\mathbf{h}) \Big) C_{j_1 \dots j_N}(\mathbf{h}) \Big].$$
(5)

There are N constraints on the selected relays $\mathbf{r}(\mathbf{h})$. That is only one relay can be selected at each hop, i.e., $\mathcal{R} = \left\{ \{0, 1\}^{N \times M} | \sum_{j=1}^{M} \alpha_{ij}(\mathbf{h}) \leq 1, \text{ for all } i = 1, ..., N \right\}$. There is no additional stochastic constraint in this example.

C. Joint Power and Relay Allocation

The resource allocation problem becomes more complicated when considering the joint power and relay allocation, as seen in the FSO fronthaul network [28], [29]. As one of cloud radio access network (C-RAN) architectures, it provides high rates, low latency and flexible constructions for 5G wireless networks. In particular, the system consists of remote radio heads (RRHs), aggregation nodes (ANs) and the baseband unit (BBU). The RRHs transmit optical signals with orthogonal optical carriers through free space to the selected ANs. The latter collect received signals and then forward the aggregated signal to the BBU through high speed optical fiber—See Fig. 1c. Based on the CSI, different ANs are selected at different RRHs and adaptive powers are assigned to different optical carriers at each RRH. Assume there are L optical carriers, N RRHs, M ANs and one BBU. The CSI is represented by $\mathbf{h} = {\mathbf{h}_{ij}}_{ij}$ for all i = 1,..., N and j=1,...,M, where each vector $\mathbf{h}_{ij} = [h_{ij}^1, ..., h_{ij}^L]^\top \in \mathbb{R}^L$ is the CSI of L optical carriers between *i*-th RRHs and *j*-th AN. The allocated resources $\mathbf{r}(\mathbf{h}) = {\mathbf{p}_{ij}(\mathbf{h}), \alpha_{ij}(\mathbf{h})}_{ij}$ contain assigned powers and selected ANs, where $\mathbf{p}_{ij}(\mathbf{h}) = [p_{ij}^1(\mathbf{h}), ..., p_{ij}^L(\mathbf{h})]^\top \in \mathbb{R}^L$ are powers assigned to L optical carriers in the link between *i*-th RRH and *j*-th AN, and $\alpha_{ij}(\mathbf{h}) \in {0, 1}$ is the indicator being one if *j*-th AN is selected at *i*-th RRH and zero otherwise. The channel capacity between *i*-th RRH and *j*-th AN is [29]

$$C_{ij}(\mathbf{h}, \mathbf{r}(\mathbf{h})) = \sum_{\ell=1}^{L} \omega_{\ell} \frac{T_{f}B}{\epsilon} \log\left(1 + p_{ij}^{\ell}(\mathbf{h})h_{ij}^{\ell} \frac{R}{e\Delta f}\right)$$
(6)

with $\boldsymbol{\omega} = [\omega_1, \dots, \omega_L]^\top \in \mathbb{R}^L$ the priorities of optical carriers, T_f the frame duration, B the bandwidth, R the photodetector sensitivity, e the electric charge and Δf the noise equivalent bandwidth. The objective function is the sum-capacity over N RRHs

$$\mathbb{E}_{\mathbf{h}}[f(\mathbf{h}, \mathbf{r}(\mathbf{h}))] = \mathbb{E}_{\mathbf{h}} \bigg[\sum_{i=1}^{N} \sum_{j=1}^{M} \alpha_{ij}(\mathbf{h}) C_{ij}(\mathbf{h}, \mathbf{r}(\mathbf{h})) \bigg].$$
(7)

There are 2N constraints for the allocated powers, N constraints for the selected ANs and additional M constraints for the aggregated data at ANs: (i) the total power limitation P_t and the peak power limitation P_s at each RRH as in Section II-A; (ii) only one AN can be selected at each RRH as in Section II-B; (iii) the aggregated data traffic shall not exceed the maximal capacity C_t of optical fiber at each AN to avoid data congestion. Therefore, we have

$$\mathbb{E}_{\mathbf{h}} \Big[\sum_{\ell=1}^{L} p_{ij}^{\ell}(\mathbf{h}) \Big] - P_t \le 0, \text{ for all } i = 1, ..., N, j = 1, ..., M,$$
(8a)

$$\mathbb{E}_{\mathbf{h}} \Big[\sum_{i=1}^{N} C_{ij}(\mathbf{h}, \mathbf{r}(\mathbf{h})) \Big] - C_t \le 0, \text{ for all } j = 1, \dots, M,$$
(8b)

$$\mathcal{R} = \Big\{ [0, P_s]^{N \times M \times L} \times \{0, 1\}^{N \times M} | \sum_{j=1}^M \alpha_{ij}(\mathbf{h}) \le 1, \text{ for all } i = 1, ..., N \Big\}.$$
(8c)

III. STOCHASTIC DUAL GRADIENT ALGORITHM

In this section, we first address three primary challenges (i)-(iii) outlined in Section II by working in the dual domain. In particular, by establishing a null duality gap for (1), we present the Stochastic Dual Gradient (SDG) algorithm that finds exact solutions despite the non-convexity,

constraints, and infinite dimensionality. For the purposes of developing the SDG algorithm, we initially ignore challenge (iv) and assume mathematical models established for FSO systems are given and accurate. For instance, in the RoFSO system we assume the channel capacity function $C_i(\mathbf{h}, \mathbf{r}(\mathbf{h}))$ in (2) characterizes the RoFSO system accurately.

With a set of convex or non-convex constraints, it is natural to consider working in the dual domain. By introducing the dual variables $\boldsymbol{\lambda} = [\lambda_1, \dots, \lambda_S]^\top \in \mathbb{R}^S_+$ that correspond to S constraints, the Lagrangian of problem (1) is given by

$$\mathcal{L}(\mathbf{r}(\mathbf{h}), \boldsymbol{\lambda}) = \mathbb{E}_{\mathbf{h}}[f(\mathbf{h}, \mathbf{r}(\mathbf{h}))] - \sum_{s=1}^{S} \lambda_{s} \mathbb{E}_{\mathbf{h}}[c_{s}\left(\mathbf{r}(\mathbf{h}), f(\mathbf{h}, \mathbf{r}(\mathbf{h}))\right)].$$
(9)

Each constraint in (1) shows as a penalty in (9), where the violation is penalized (weighted by a dual variable). We define the dual function as the maximum of Lagrangian

$$\mathcal{D}(\boldsymbol{\lambda}) = \max_{\mathbf{r}(\mathbf{h}) \in \mathcal{R}} \mathcal{L}(\mathbf{r}(\mathbf{h}), \boldsymbol{\lambda}).$$
(10)

The problem (10) is unconstrained such that conventional optimization algorithms can be used. With dual variables involved, it has been proved that $\mathcal{D}(\lambda) \geq \mathbb{P}$ holds for any λ . This result motivates the development of dual problem, that is to find λ^* minimizing the dual function as

$$\mathbb{D} := \min_{\boldsymbol{\lambda} \ge 0} \mathcal{D}(\boldsymbol{\lambda}) = \min_{\boldsymbol{\lambda} \ge 0} \max_{\mathbf{r}(\mathbf{h}) \in \mathcal{R}} \mathcal{L}(\mathbf{r}(\mathbf{h}), \boldsymbol{\lambda}).$$
(11)

The optimal solution \mathbb{D} for (11) can be viewed as the best approximation of \mathbb{P} when handling constraints as penalties. However, it is still unclear how much the difference between \mathbb{D} and \mathbb{P} is and further how to develop an algorithm to solve the alternative min-max problem (11). We consider these issues in following subsections.

A. Null Duality Gap

For the ideal scenario, one would expect the difference $\mathbb{D} - \mathbb{P}$, referred to as the duality gap, to be zero. As such, we can solve the general resource allocation problem (1) by solving its associated dual problem (11) without loss of optimality. It is well-known that the null duality gap holds for convex optimization problems, which the problem (1) rarely leads to due to complicated

objective and constraint functions. Despite its possible non-convexity, we show that the problem does have the null duality gap in the following theorem.

Theorem 1. Consider the stochastic optimization problem (1) and its associated dual problem (11). Let \mathbb{P} be the optimal solution of (1) and \mathbb{D} be the optimal solution of (11). Assume that there exists a feasible point \mathbf{r}_0 satisfying all constraints with strict inequality, then the strong duality holds that $\mathbb{P} = \mathbb{D}$.

Proof: The objective and the constraints in (1) are in expectation with respect to the CSI h, which is instantiated from the probability distribution $m(\mathbf{h})$. We can consider (1) as a particular realization of the sparse functional program [41]. Since the distribution $m(\mathbf{h})$ that characterizes the FSO channel is continuous, h takes values in a dense set of the domain. Considering this observation together with the assumption that there exists a solution satisfying all constraints with strict inequality, the results of Theorem 1 in [41] claim the strong duality gap $\mathbb{P} = \mathbb{D}$.

Theorem 1 states that the optimization problem (1) has the null duality gap $\mathbb{D} - \mathbb{P} = 0$ even if it is non-convex, where the strict feasibility assumption is mild in practice. We can then solve (1) by solving the unconstrained dual problem (11) alternatively without loss of optimality.

B. Primal-Dual Update

We propose the SDG algorithm based on the above analysis, which iteratively searches for the optimal dual variables λ^* starting from an initial iterate λ^0 , to derive the corresponding optimal resource allocation policy $\mathbf{r}^*(\mathbf{h})$. To be more precise, the SDG consists of two steps over an iteration index k. The primal step updates the primal variables $\mathbf{r}(\mathbf{h})$ given the current dual variables λ^k , while the dual step updates the dual variables λ given the updated $\mathbf{r}^{k+1}(\mathbf{h})$. Details are formally introduced below.

(1) *Primal step.* At k-th iteration given the dual variables λ^k and the CSI h, we update the

Algorithm 1 Stochastic Dual Gradient Algorithm

- 1: Input: The objective function $f(\mathbf{h}, \mathbf{r}(\mathbf{h}))$, the constraints $\{c_s(\mathbf{r}(\mathbf{h}), f(\mathbf{h}, \mathbf{r}(\mathbf{h})))\}_{s=1}^S$, the CSI **h** and the initial dual variables λ^0
- 2: for $k = 0, 1, 2, \dots$ do {main loop}
- Update the primal variables $\mathbf{r}^{k+1}(\mathbf{h})$ by (12) 3:
- $\mathbf{r}^{k+1}(\mathbf{h}) = \operatorname{argmax}_{\mathbf{r}(\mathbf{h})\in\mathcal{R}} f(\mathbf{h}, \mathbf{r}(\mathbf{h})) \sum_{s=1}^{S} \lambda_s^k c_s(\mathbf{r}(\mathbf{h}), f(\mathbf{h}, \mathbf{r}(\mathbf{h})))$ Update the dual variables $\boldsymbol{\lambda}^{k+1}$ by (13) 4:
- 5:
- 6:
- for $s = 1, \dots, S$ do {main loop} $\lambda_s^{k+1} = \left[\lambda_s^k \eta^k c_s(\mathbf{r}^{k+1}(\mathbf{h}), f(\mathbf{h}, \mathbf{r}^{k+1}(\mathbf{h})))\right]_+$ 7:
- end for 8: 9: end for

primal variables by maximizing the Lagrangian as

$$\mathbf{r}^{k+1}(\mathbf{h}) = \operatorname*{argmax}_{\mathbf{r}(\mathbf{h})\in\mathcal{R}} \mathcal{L}(\mathbf{r}(\mathbf{h}), \boldsymbol{\lambda}^{k}) = \operatorname*{argmax}_{\mathbf{r}(\mathbf{h})\in\mathcal{R}} \mathbb{E}_{\mathbf{h}}[f(\mathbf{h}, \mathbf{r}(\mathbf{h}))] - \sum_{s=1}^{S} \lambda_{s}^{k} \mathbb{E}_{\mathbf{h}}[c_{s}(\mathbf{r}(\mathbf{h}), f(\mathbf{h}, \mathbf{r}(\mathbf{h})))]$$
$$= \operatorname*{argmax}_{\mathbf{r}(\mathbf{h})\in\mathcal{R}} f(\mathbf{h}, \mathbf{r}(\mathbf{h})) - \sum_{s=1}^{S} \lambda_{s}^{k} c_{s}(\mathbf{r}(\mathbf{h}), f(\mathbf{h}, \mathbf{r}(\mathbf{h})))$$
(12)

where the last equality is because the expectation is automatically maximized if it is maximized at each sample h. In practice, (12) can usually be simplified based on specific system models. For example, in the RoFSO system, both the objective and the constraints separate the use of components $p_1(\mathbf{h}), \ldots, p_N(\mathbf{h})$ in $\mathbf{r}(\mathbf{h})$ and h_1, \ldots, h_N in \mathbf{h} with no coupling between them. In this context, solving (12) is equivalent to solving N scalar sub-problems that update each component $p_i(\mathbf{h})$ separately as $p_i^{k+1}(\mathbf{h}) = \operatorname{argmax}_{p_i(\mathbf{h}) \in [0, P_S]} \omega_i C_i(h_i, p_i(\mathbf{h})) - p_i(\mathbf{h})$ for all $i = 1, \dots, N$.

(2) Dual step. Given the updated $\mathbf{r}^{k+1}(\mathbf{h})$ from the primal step (1), we perform the dual gradient descent to update λ^k as

$$\lambda_s^{k+1} = \left[\lambda_s^k - \eta^k \nabla_{\lambda_s} \mathcal{L}(\mathbf{r}^{k+1}(\mathbf{h}), \boldsymbol{\lambda}^k)\right]_+ = \left[\lambda_s^k - \eta^k c_s \left(\mathbf{r}^{k+1}(\mathbf{h}), f(\mathbf{h}, \mathbf{r}^{k+1}(\mathbf{h}))\right)\right]_+$$
(13)

for all s = 1, ..., S, where η^k is the dual step-size at iteration k and $[\cdot]_+ = \max(\cdot, 0)$ is due to the non-negativity of the dual variables λ .

By repeating these two steps recursively, λ^k converges to the optimal values λ^* as k increases

[42]. Due to the null duality gap, the optimal solution $\mathbf{r}^*(\mathbf{h})$ can be obtained from $\boldsymbol{\lambda}^*$ as

$$\mathbf{r}^{*}(\mathbf{h}) = \underset{\mathbf{r}(\mathbf{h})\in\mathcal{R}}{\operatorname{argmax}} f(\mathbf{h}, \mathbf{r}(\mathbf{h})) - \sum_{s=1}^{S} \lambda_{s}^{*} c_{s}(\mathbf{r}(\mathbf{h}), f(\mathbf{h}, \mathbf{r}(\mathbf{h}))).$$
(14)

Algorithm 1 summarizes the SDG algorithm.

With accurate system models, the SDG algorithm solves the problem (1) perfectly in theory with no relaxation or approximation. However, there exist several problems with respect to its practical implementation. For one thing, in the primal step of the SDG, there is no closedform solution of (12) to compute optimal $\mathbf{r}^{k+1}(\mathbf{h})$. Similarly, even after the algorithm converges, real time execution of $\mathbf{r}^*(\mathbf{h})$ needs to numerically solve (14). Therefore, it may require certain computational complexity. For another, we recall the difficulty of obtaining accurate system models in FSO systems as stated in challenge (iv) of Section II. The SDG algorithm heavily relies on system models, i.e., we need accurate knowledge of the objective functions $f(\mathbf{h}, \mathbf{r}(\mathbf{h}))$ and constraint functions $c_s(\mathbf{r}(\mathbf{h}), f(\mathbf{h}, \mathbf{r}(\mathbf{h})))$ to perform algorithm. This may not be available given a FSO system that is new, unfamiliar or complex. Furthermore, existing models do not always capture the true physical performance in practice leading to inevitable model errors. These motivate the development of a low-complexity and model-free learning-based algorithm to solve resource allocation problems, as we introduce in the following section.

IV. PRIMAL-DUAL DEEP LEARNING ALGORITHM

To handle above limitations, we develop the model-free Primal-Dual Deep Learning (PDDL) algorithm based on the SDG algorithm. The implementation of the PDDL requires only observed values of the FSO system (e.g., the observed channel capacity and CSI) instead of mathematical system models. We begin by noticing the problem (1) shares the same structure as the statistical learning problem. The latter inspires us to introduce a parametrization $\theta \in \mathbb{R}^q$ to represent the resource allocation policy as $\mathbf{r}(\mathbf{h}) = \Phi(\mathbf{h}, \theta)$. Substituting this representation into (1) yields

$$\mathbb{P}_{\boldsymbol{\theta}} := \max_{\boldsymbol{\theta}} \mathbb{E}_{\mathbf{h}} \left[f(\mathbf{h}, \boldsymbol{\Phi}(\mathbf{h}, \boldsymbol{\theta})) \right],$$
(15)
s. t. $\mathbb{E}_{\mathbf{h}} \left[c_s \left(\boldsymbol{\Phi}(\mathbf{h}, \boldsymbol{\theta}), f(\mathbf{h}, \boldsymbol{\Phi}(\mathbf{h}, \boldsymbol{\theta})) \right) \right] \leq 0 \text{ for all } s = 1, ..., S, \quad \boldsymbol{\theta} \in \Theta$

DRAFT

where Θ is the parametrization set satisfying $\Phi(\mathbf{h}, \boldsymbol{\theta}) \in \mathcal{R}$. Then, the goal becomes to learn the optimal function $\Phi^*(\mathbf{h}, \boldsymbol{\theta}^*)$ by finding the optimal parametrization $\boldsymbol{\theta}^*$ that maximizes the objective while satisfying prescribed constraints.

A. Near-Universal Parametrization

The parametrization in (15) inevitably introduces a loss of optimality since resource allocation functions are restricted to those adhered to the form of $\mathbf{r}(\mathbf{h}) = \boldsymbol{\Phi}(\mathbf{h}, \boldsymbol{\theta})$. For example, a linear parametrization $\boldsymbol{\Phi}(\mathbf{h}, \boldsymbol{\theta}) = \boldsymbol{\theta}^{\top}\mathbf{h}$ can never represent any nonlinear resource allocation policy. A good choice of $\boldsymbol{\Phi}(\mathbf{h}, \boldsymbol{\theta})$ should provide an accurate approximation for almost all functions in \mathcal{R} by changing parameters $\boldsymbol{\theta}$, and thus can model the space of allowable resource allocation policies to guarantee the learning performance. To quantify such function representation ability, we define the near-universal parametrization as follows.

Definition 1 (Near-universal parametrization). For any $\epsilon \ge 0$, the parametrization $\Phi(\mathbf{h}, \boldsymbol{\theta})$ is ϵ -universal if for any $\mathbf{r}(\mathbf{h}) \in \mathcal{R}$, there exists a set of parameters $\boldsymbol{\theta} \in \Theta$ such that

$$\mathbb{E}_{\mathbf{h}}\left[\|\mathbf{r}(\mathbf{h}) - \boldsymbol{\Phi}(\mathbf{h}, \boldsymbol{\theta})\|_{\infty}\right] \le \epsilon.$$
(16)

The universal property has been found in a number of learning architectures, e.g., radial basis function networks [43], reproducing kernel Hilbert spaces [44] and deep neural networks [45].

Deep Neural Networks (DNNs) in particular are well-suited candidates that exhibit the universal function approximation ability and achieve successes in various practical problems. DNNs are information processing architectures consisting of multiple layers, each of which comprises linear operations and pointwise nonlinearities. Specifically, consider a DNN with L layers. At layer ℓ , we have the input feature $\mathbf{x}_{\ell-1} \in \mathbb{R}^{n_{\ell-1}}$ with $n_{\ell-1}$ the number of hidden units at layer $(\ell-1)$. This feature is processed by the linear operation $\mathbf{\Pi}_{\ell} \in \mathbb{R}^{n_{\ell} \times n_{\ell-1}}$ to obtain the higher-level feature $\mathbf{u}_{\ell} \in \mathbb{R}^{n_{\ell}}$. The latter is passed through a pointwise nonlinearity $\sigma(\cdot) : \mathbb{R} \to \mathbb{R}$ to generate the output feature $\mathbf{x}_{\ell} = \sigma(\mathbf{\Pi}_{\ell}\mathbf{x}_{\ell-1})$. The output at layer ℓ is again taken as the input at layer $(\ell+1)$, and the process repeats recursively until the final layer L—see Fig. 2. In our case, the input of the DNN is the instantaneous CSI $\mathbf{x}_0 = \mathbf{h}$ and the output is $\mathbf{x}_L = \Phi(\mathbf{h}, \boldsymbol{\theta})$. The parametrization

DRAFT

April 20, 2021

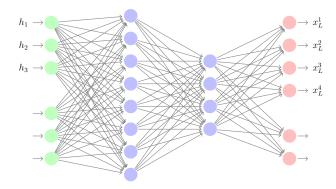


Figure 2. Deep neural network with 2 hidden layers. The channel state information h is fed into the input units (green nodes), processed by the hidden units (blue nodes) and output in the last-layer units (red nodes).

 $\theta \in \mathbb{R}^q$ are the weights of linear operations Π_1, \ldots, Π_L , where $q = \sum_{\ell=0}^{L-1} n_\ell n_{\ell+1}$ is determined by feature dimensions n_0, \ldots, n_L . Common examples for the nonlinearity are the absolute value, the ReLU, the sigmoid function, etc. We then verify its near-universal property as follows.

Theorem 2. [45, Theorem 2.2] Let $m(\mathbf{h})$ be the distribution of the channel state information \mathbf{h} and \mathcal{R} be the considered set of measurable functions. For a DNN with arbitrarily large number of layers and arbitrarily large layer sizes, it is dense in probability in \mathcal{R} , i.e., for any function $\mathbf{r}(\mathbf{h}) \in \mathcal{R}$ and $\epsilon > 0$, there exists L, $\{n_1, \ldots, n_L\}$ and $\boldsymbol{\theta} \in \mathbb{R}^q$ such that

$$m(\{\mathbf{h}: \|\mathbf{\Phi}(\mathbf{h}, \boldsymbol{\theta}) - \mathbf{r}(\mathbf{h})\|_{\infty} > \epsilon\}) < \epsilon.$$
(17)

Theorem 2 states that DNNs can approximate functions in the considered set with arbitrarily small error ϵ by increasing the number of layers L and layer sizes $\{n_\ell\}_{\ell=1}^L$. Therefore, the parametrization loss $\mathbb{P} - \mathbb{P}_{\theta}$ can be sufficiently small by learning with the DNN parametrization.

B. Primal-Dual Learning

We now develop an analogous dual-domain learning method to find the optimal parametrization θ^* . Similar as the unparameterized problem, we begin by formulating the Lagrangian of (15) as

$$\mathcal{L}(\boldsymbol{\theta}, \boldsymbol{\lambda}) = \mathbb{E}_{\mathbf{h}}[f(\mathbf{h}, \boldsymbol{\Phi}(\mathbf{h}, \boldsymbol{\theta}))] - \sum_{s=1}^{S} \lambda_{s} \mathbb{E}_{\mathbf{h}} [c_{s} (\boldsymbol{\Phi}(\mathbf{h}, \boldsymbol{\theta}), f(\mathbf{h}, \boldsymbol{\Phi}(\mathbf{h}, \boldsymbol{\theta})))].$$
(18)

DRAFT

The corresponding dual problem is subsequently defined as

$$\mathbb{D}_{\boldsymbol{\theta}} := \min_{\boldsymbol{\lambda} \ge 0} \mathcal{D}_{\boldsymbol{\theta}}(\boldsymbol{\lambda}) = \min_{\boldsymbol{\lambda} \ge 0} \max_{\boldsymbol{\theta} \in \Theta} \mathcal{L}(\boldsymbol{\theta}, \boldsymbol{\lambda}).$$
(19)

For the above min-max problem with the parametrization θ , the duality gap $\mathbb{P}_{\theta} - \mathbb{D}_{\theta}$ can be assumed sufficiently small due to the strong duality in Theorem 1 and the near-universal property of the DNN in Theorem 2. Thus, we can solve (15) by solving (19) with little loss of optimality.

We similarly develop the PDDL algorithm for solving (19), which updates the primal variables θ with gradient ascent and the dual variables λ with gradient descent at each iteration k:

(1) *Primal step.* Given the dual variables λ^k , we update the primal variables θ as

$$\boldsymbol{\theta}^{k+1} = \boldsymbol{\theta}^k + \delta^k \nabla_{\boldsymbol{\theta}} \mathcal{L}(\boldsymbol{\theta}^k, \boldsymbol{\lambda}^k) = \boldsymbol{\theta}^k + \delta^k \nabla_{\boldsymbol{\theta}} \mathbb{E}_{\mathbf{h}} [f(\mathbf{h}, \boldsymbol{\Phi}(\mathbf{h}, \boldsymbol{\theta})) - \sum_{s=1}^S \lambda_s c_s (\boldsymbol{\Phi}(\mathbf{h}, \boldsymbol{\theta}), f(\mathbf{h}, \boldsymbol{\Phi}(\mathbf{h}, \boldsymbol{\theta})))]$$
(20)

where δ^k is the primal step-size, and the last equation is due to the linearity of the expectation.

(2) *Dual step.* Given the updated θ^{k+1} from step (1), the dual variables λ is updated as

$$\lambda_{s}^{k+1} = \left[\lambda_{s}^{k} - \eta^{k} \mathbb{E}_{\mathbf{h}}\left[c_{s}\left(\boldsymbol{\Phi}(\mathbf{h}, \boldsymbol{\theta}^{k+1}), f(\mathbf{h}, \boldsymbol{\Phi}(\mathbf{h}, \boldsymbol{\theta}^{k+1}))\right)\right]\right]_{+}$$
(21)

for all s = 1, ..., S, where η^k is the dual step-size.

The PDDL algorithm learns the optimal primal and dual variables θ^* and λ^* by recursively repeating primal and dual steps. The primal-dual method used in the parameterized problem features a closed form update in (20), in contrast to the computationally expensive inner maximization required in (12) of the SDG algorithm used in the unparameterized problem. Even still, direct evaluation of the primal update in (20) requires the knowledge of system models to compute the expected gradients, generally not available in practice. However, unlike the SDG algorithm, the PPDL algorithm is capable of leveraging the so-called policy gradient method to develop a completely model-free implementation.

C. Model-Free Policy Gradient

Policy gradient has been developed as a practical gradient estimation method in reinforcement learning because it avoids explicit modeling of the objective function $f(\cdot)$ and the constraint

- 1: Input: Initial primal and dual variables θ^0 , λ^0
- 2: for $k = 0, 1, 2, \dots$ do {main loop}
- Draw CSI samples $\{\mathbf{h}_{\tau}\}_{\tau=1}^{\mathcal{T}}$, and get corresponding allocated resources $\{\mathbf{r}_{\tau}\}_{\tau=1}^{\mathcal{T}}$ according 3: to DNN outputs $\{ \Phi(\mathbf{h}_{\tau}, \boldsymbol{\theta}^k) \}_{\tau=1}^{\mathcal{T}}$ and policy distributions $\{ \pi_{\mathbf{h}_{\tau}, \boldsymbol{\theta}^k}(\mathbf{r}) \}_{\tau=1}^{\mathcal{T}}$
- Obtain observations of the objective function $\{f(\mathbf{h}_{\tau},\mathbf{r}_{\tau})\}_{\tau=1}^{\mathcal{T}}$ at current samples $\{\mathbf{h}_{\tau}\}_{\tau=1}^{\mathcal{T}}$ 4:
- Compute the policy gradient $\widetilde{\nabla_{\theta}}\mathcal{L}(\theta^k, \lambda^k)$ by (24) 5:
- 6:
- Update the primal variables $\boldsymbol{\theta}^{k+1} = \boldsymbol{\theta}^k + \delta^k \widetilde{\nabla_{\boldsymbol{\theta}} \mathcal{L}}(\boldsymbol{\theta}^k, \boldsymbol{\lambda}^k)$ [cf. (20)] Update the dual variables $\boldsymbol{\lambda}^{k+1} = \left[\boldsymbol{\lambda}^k \frac{\eta^k}{\mathcal{T}} \sum_{\tau=1}^{\mathcal{T}} c_s(\boldsymbol{\Phi}(\mathbf{h}_{\tau}, \boldsymbol{\theta}^{k+1}), f(\mathbf{h}_{\tau}, \boldsymbol{\Phi}(\mathbf{h}_{\tau}, \boldsymbol{\theta}^{k+1}))) \right]_+$ [cf. (21)] 7:

```
8: end for
```

functions $c_s(\cdot)$. It exploits a likelihood ratio property to compute the gradient for policy functions taking the form of $\mathbb{E}_{\mathbf{h}}[f(\mathbf{h}, \boldsymbol{\Phi}(\mathbf{h}, \boldsymbol{\theta}))]$, where $f(\cdot)$ is unknown. Put simply, it provides a stochastic and model-free approximation for $\nabla_{\theta} \mathbb{E}_{\mathbf{h}}[f(\mathbf{h}, \Phi(\mathbf{h}, \theta))]$ [46].

In particular, we consider the policy parametrization $\Phi(\mathbf{h}, \boldsymbol{\theta})$ as stochastic realizations drawn from a distribution with the delta density function $\pi_{\mathbf{h},\boldsymbol{\theta}}(\mathbf{r}) = \delta(\mathbf{r} - \boldsymbol{\Phi}(\mathbf{h},\boldsymbol{\theta}))$. We can then rewrite the Jacobian of policy function as

$$\nabla_{\boldsymbol{\theta}} \mathbb{E}_{\mathbf{h}}[f(\mathbf{h}, \boldsymbol{\Phi}(\mathbf{h}, \boldsymbol{\theta}))] = \mathbb{E}_{\mathbf{h}, \mathbf{r}}[f(\mathbf{h}, \mathbf{r}) \nabla_{\boldsymbol{\theta}} \log \pi_{\mathbf{h}, \boldsymbol{\theta}}(\mathbf{r})]$$
(22)

where r is a random realization drawn from the distribution $\pi_{\mathbf{h},\boldsymbol{\theta}}(\mathbf{r})$. We now translate the computation of $\nabla_{\theta} \mathbb{E}_{\mathbf{h}}[f(\mathbf{h}, \Phi(\mathbf{h}, \theta))]$ to a function evaluation $f(\mathbf{h}, \mathbf{r})$ multiplied with the gradient of the density function $\nabla_{\theta} \log \pi_{\mathbf{h},\theta}(\mathbf{r})$. However, computing $\nabla_{\theta} \log \pi_{\mathbf{h},\theta}(\mathbf{r})$ for a delta density function still requires the knowledge of $f(\cdot)$. We further address this issue by approximating the delta density function with a known density function centered around $\Phi(\mathbf{h}, \boldsymbol{\theta})$, such as the Gaussian distribution, the Binomial distribution, etc. We can then estimate the gradient of policy function $\nabla_{\theta} \mathbb{E}_{\mathbf{h}}[f(\mathbf{h}, \Phi(\mathbf{h}, \theta))]$ by using (22), which does not require the function model $f(\cdot)$ but rather the function value $f(\mathbf{h}, \mathbf{r})$ at a sampled channel state \mathbf{h} and the distribution $\pi_{\mathbf{h}, \boldsymbol{\theta}}(\mathbf{r})$. To estimate the expectation $\mathbb{E}_{\mathbf{h},\mathbf{r}}[\cdot]$, we observe \mathcal{T} samples of the CSI and take the average as

$$\widetilde{\nabla_{\boldsymbol{\theta}}} \mathbb{E}_{\mathbf{h}}[f(\mathbf{h}, \boldsymbol{\Phi}(\mathbf{h}, \boldsymbol{\theta}))] = \frac{1}{\mathcal{T}} \sum_{\tau=1}^{\mathcal{T}} f(\mathbf{h}_{\tau}, \mathbf{r}_{\tau}) \nabla_{\boldsymbol{\theta}} \log \pi_{\mathbf{h}_{\tau}, \boldsymbol{\theta}}(\mathbf{r}_{\tau})$$
(23)

where \mathbf{h}_{τ} is a sampled CSI and \mathbf{r}_{τ} is a realization drawn from the distribution $\pi_{\mathbf{h}_{\tau},\boldsymbol{\theta}}(\mathbf{r})$. With the use of (23), we can compute the gradient of policy function in (20) as

$$\widetilde{\nabla_{\boldsymbol{\theta}}}\mathcal{L}(\boldsymbol{\theta},\lambda) = \frac{1}{\mathcal{T}} \sum_{\tau=1}^{\mathcal{T}} \Big\{ \Big[f(\mathbf{h}_{\tau},\mathbf{r}_{\tau}) - \sum_{s=1}^{S} \lambda_s c_s \big(\mathbf{r}_{\tau}, f(\mathbf{h}_{\tau},\mathbf{r}_{\tau}) \Big] \nabla_{\boldsymbol{\theta}} \log \pi_{\mathbf{h}_{\tau},\boldsymbol{\theta}}(\mathbf{r}_{\tau}) \Big\}.$$
(24)

We stress the model-free aspect of computing the gradient in (24). That is, we need only observe the values $f(\mathbf{h}_{\tau}, \mathbf{r}_{\tau})$ and $c_s(\mathbf{r}_{\tau}, f(\mathbf{h}_{\tau}, \mathbf{r}_{\tau}))$ as experienced in the FSO system under the instantaneous observed states \mathbf{h}_{τ} and \mathbf{r}_{τ} . This is considered model-free because it does not require an explicit mathematical model of $f(\cdot)$ and $c_s(\cdot)$ or the CSI distribution model, as typically required to compute analytic gradients. In terms of the dual step, by estimating the expectation with the average of \mathcal{T} samples, it can also be computed with only observed values $c_s(\mathbf{r}_{\tau}, f(\mathbf{h}_{\tau}, \mathbf{r}_{\tau}))$. By replacing $\nabla_{\theta} \mathcal{L}(\theta^k, \lambda^k)$ with $\widetilde{\nabla_{\theta}} \mathcal{L}(\theta^k, \lambda^k)$ in (20), the resulting PDDL algorithm is model-free and summarized in Algorithm 2.

The PDDL algorithm learns the optimal resource allocation by updating the primal and dual variables without requiring any explicit knowledge of the objective function, the constraint functions or the CSI distribution, but only their observed values. Therefore, we can perform algorithm given any generic FSO systems and required constraints.

Remark 1. The learning process of the PDDL algorithm outlined in Algorithm 2 may take a number of iterations to update the DNN parameters before convergence. We stress, however, that the learning process is completed offline before the real-time implementation and the total training time thus does not matter. At runtime, the execution of the learned DNN $\Phi(\cdot, \theta^*)$ on the instantaneous channel state information h requires little computational complexity, yielding an efficient implementation as validated in numerical experiments.

V. NUMERICAL EXPERIMENTS

In this section, we corroborate theory by numerically analyzing the performance of the SDG and PDDL algorithms for a large set of resource allocation problems in FSO communications. To implement the algorithms, we consider a batch-size of $\mathcal{T} = 64$ samples. The ADAM optimizer is used for the primal update and the exponentially decaying step-size is used for the dual

update. In the PDDL algorithm, we address the feasibility condition $\mathbf{r}(\mathbf{h}) \in \mathcal{R}$ or $\boldsymbol{\theta} \in \Theta$ by selecting suitable policy distributions $\pi_{\mathbf{h},\boldsymbol{\theta}}$, as detailed in specific applications. Also note that though the PDDL algorithm is model-free, we make system observations (objective and constraint function observations) in numerical simulation using a given model; however, we do not assume knowledge of this model to implement the algorithm, only to generate samples to be observed. **Channel state information.** We consider FSO channel effects comprising two components: the attenuation h_a and the turbulence h_t . The attenuation h_a represents the path loss induced by weather conditions as $h_a = A_t A_r e^{-\alpha d}/(d^2\lambda^2)$ with α the attenuation coefficient depending on weather visibility, d the transmission distance, λ the wavelength, A_t and A_r the aperture areas of the transmitter and the receiver. The turbulence h_t is modeled as the well-known lognormal distribution, which is commonly used under weak-to-moderate turbulence. Without loss of generality, other distributions (e.g., Gamma-Gamma distribution) are applicable based on turbulence conditions. We then characterize the FSO channel as $y = h_a h_t x + n$ with x the transmitted signal, y the received signal and n the additive Gaussian noise.

A. Power Adaptation

We first consider the power adaptation in the RoFSO system—see Section II-A. The goal is to allocate powers to orthogonal optical carriers that maximize the weighted sum-capacity within total and peak power constraints

$$\mathbb{P} := \max_{\mathbf{r}(\mathbf{h})} \sum_{i=1}^{N} \omega_{i} \mathbb{E}_{\mathbf{h}} \left[C_{i}(\mathbf{h}, \mathbf{r}(\mathbf{h})) \right],$$
s. t.
$$\mathbb{E}_{\mathbf{h}} \left[\sum_{i=1}^{N} p_{i}(\mathbf{h}) \right] - P_{t} \leq 0, \ \mathcal{R} = [0, P_{s}]^{N}$$
(25)

with $C_i(\mathbf{h}, \mathbf{r}(\mathbf{h}))$ the capacity of *i*-th wavelength channel [cf. (2)], $\mathbf{r}(\mathbf{h}) = [p_1(\mathbf{h}), \dots, p_N(\mathbf{h})]^{\top}$ the allocated powers, P_t and P_s the total and peak power limitations. The problem is challenging due to the complicated non-convex objective and constraints.

The priority weights ω are drawn randomly in [0, 1] and system parameters are set as: $P_t = 1.5W$; $P_s = 0.3W$; $m_p = 5$; OMI = 15%; r = 0.75; RIN = -140dB/Hz; T = 300K; transmitter aperture diameter $D_{tx} = 0.015m$; receiver aperture diameter $D_{rx} = 0.05m$ and

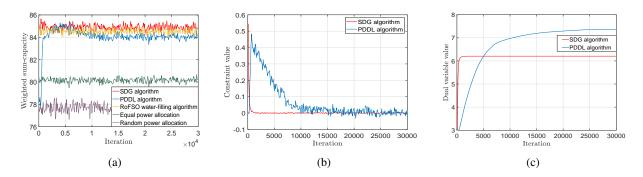


Figure 3. Performance of the SDG, the PDDL and the baseline policies for power adaptation in the 10 wavelength multiplexing RoFSO system. (a) The objective value. (b) The constraint value. (c) The dual variable value.

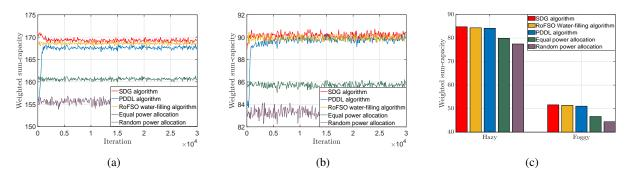


Figure 4. Performance of the SDG, the PDDL and the baseline policies for power adaptation in different RoFSO system configurations. (a) 20 wavelength multiplexing with power limitations $P_t = 3W$, $P_s = 0.3W$. (b) 10 wavelength multiplexing with power limitations $P_t = 3W$, $P_s = 0.6W$. (c) Hazy and light foggy weather conditions.

d = 1km. We consider three baseline policies for comparison: (i) the RoFSO water-filling algorithm (ii) the average power allocation and (iii) the random power allocation. The first is the modified (improved) water-filling algorithm for the RoFSO system depending on system models to solve KKT conditions [16], while the second and the third are model-free. For the PDDL algorithm, we consider the policy distribution $\pi_{\mathbf{h},\theta}$ as a truncated Gaussian distribution to satisfy the feasibility condition $\mathbf{r}(\mathbf{h}) \in \mathcal{R} = [0, P_s]^N$, i.e., the truncated Gaussian distribution has fixed support on $[0, P_s]$. Since there is no coupling or interference between wavelength channels, we construct N independent DNNs serving for N channels. The input of each DNN is the CSI on its associated channel, and the output $\Phi(\mathbf{h}, \theta) \in \mathbb{R}^2$ is a set of mean and standard deviation that specify the truncated Gaussian distribution. The DNN is built with two hidden layers, each containing 20 and 10 units respectively, and the nonlinearity is the ReLU $\sigma(\cdot) = [\cdot]_+$.

Fig. 3 shows results of a relatively small-scale experiment with N = 10 wavelength channels.

Table I: Implementation time required for the SDG, the PDDL and the water-filling algorithms in three cases. (a) 10 wavelength multiplexing with $P_t = 1.5$ W, $P_s = 0.3$ W. (b) 10 wavelength multiplexing with $P_t = 3$ W, $P_s = 0.6$ W. (c) 20 wavelength multiplexing with $P_t = 3$ W, $P_s = 0.3$ W.

	Case (a)	Case (b)	Case (c)
The SDG	$2.81 \cdot 10^{-3}$ s	$3.91 \cdot 10^{-3}$ s	$7.19 \cdot 10^{-3}$ s
The PDDL	$1.56 \cdot 10^{-5}$ s	$1.52 \cdot 10^{-5}$ s	$1.59 \cdot 10^{-5}$ s
The RoFSO water-filling	1.65s	1.71s	3.31s

From Fig. 3a, we see that the SDG and the PDDL converge as the iteration increases. The SDG solves the problem exactly and thus exhibits the best performance than baseline policies. The PDDL outperforms significantly the other model-free policies and achieves close performance to that of the model-based SDG and water-filling algorithms, indicating its near-optimal performance without model knowledge. Fig. 3b shows that the constraint value converges to zero with the increase of iteration. This confirms the feasibility of solutions obtained by our algorithms. In Fig. 3c, we observe that the dual variable learned by the PDDL converges closely to that of the SDG, with a small difference as predicted by the near-universality of DNNs.

In Fig. 4, we run experiments under different system configurations; namely, different number of wavelength channels, different power budgets, and different weather conditions, to show the algorithm adaptability to changing scenarios. Fig. 4a plots the objective in the RoFSO system with N = 20 wavelength multiplexing, Fig. 4b shows that with larger power budgets $P_t = 3W$ and $P_s = 0.6W$, and Fig. 4c compares the hazy (4.5dB/km path loss exponent) and light foggy (11.5dB/km path loss exponent) weather conditions. Similar results apply here, where the SDG outperforms baseline policies and the PDDL achieves near-optimal performance in a model-free manner. We also observe that performance improvements of the SDG and the PDDL compared to the model-free baseline policies become more visible in larger systems (Fig. 4a) and worse weather conditions (Fig. 4c), and the PDDL converges roughly to the same value as the SDG with larger power budgets (Fig. 4b). The latter is because the increased budgets create more space for the PDDL to manipulate powers, such that the learning ability of DNNs is fully activated.

Besides performance, the implementation time is of utmost importance for cooperative transmissions that allocate resources based on instantaneous CSI. Table I compares the implementation

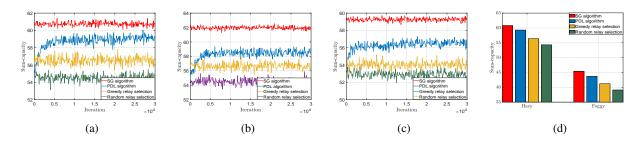


Figure 5. Performance of the SG, the PDL and the baseline policies in relay-assisted FSO networks. (a) The 2-hop FSO network with 5 parallel relays per hop. (b) The 2-hop FSO network with 10 parallel relays per hop. (c) The 3-hop FSO network with 5 parallel relays per hop. (d) Hazy and light foggy weather conditions.

time of the SDG, the PDDL and the water-filling algorithms for processing an instantiation of CSI. We see that the PDDL requires far less time than the other algorithms but achieves comparable performance. This is because the computation of the DNN contains simply linear operations with pointwise nonlinearities, whereas the SDG requires some more computation expense for solving the inner maximization in (12). The water-filling algorithm is particularly computationally expensive, requiring substantial time to solve the KKT conditions of the complicated objective with power constraints. The time saved by the PDDL and the SDG increases as the system becomes larger, highlighting a further advantage of our algorithms.

B. Relay Selection

We then consider the relay selection in relay-assisted FSO networks—see Section II-B. The goal is to select the appropriate relay at each hop to maximize the channel capacity

$$\mathbb{P} := \max_{\mathbf{r}(\mathbf{h})} \mathbb{E}_{\mathbf{h}} \Big[\sum_{j_N=1}^{M} \cdots \sum_{j_1=1}^{M} \left(\prod_{i=1}^{N} \alpha_{ij_i}(\mathbf{h}) \right) C_{j_1 \dots j_N}(\mathbf{h}) \Big],$$
(26)
s. t. $\mathcal{R} = \Big\{ \{0, 1\}^{N \times M} | \sum_{j_i=1}^{M} \alpha_{ij_i}(\mathbf{h}) \leq 1, \text{ for all } i = 1, \dots, N \Big\}.$

where $C_{j_1...j_N}(\mathbf{h})$ is the channel capacity of the relaying link [cf. (27)], and $\mathbf{r}(\mathbf{h}) = [\boldsymbol{\alpha}_1(\mathbf{h}), \ldots, \boldsymbol{\alpha}_N(\mathbf{h})]^\top \in \{0, 1\}^{N \times M}$ are selected relays. Note that there is no stochastic constraint in problem (26), i.e., there is no constraint taking the form of $\mathbb{E}_{\mathbf{h}}[c_s(\mathbf{r}(\mathbf{h}), f(\mathbf{h}, \mathbf{r}(\mathbf{h})))] \leq 0$, in which case the dual update is not required. The SDG algorithm reduces to the Stochastic Gradient (SG) algorithm and the PDDL algorithm reduces to the Primal Deep Learning (PDL) algorithm, respectively.

Table II: Implementation time required for the SG, the PDL and the greedy relay selection in three cases. (a) 2-hop FSO network with 5 parallel relays per hop. (b) 2-hop FSO network with 10 parallel relays per hop. (c) 3-hop FSO network with 5 parallel relays per hop.

	Case (a)	Case (b)	Case (c)
The SG	$1.40 \cdot 10^{-4}$ s	$5.77 \cdot 10^{-4}$ s	$9.81 \cdot 10^{-4}$ s
The PDL	$1.55 \cdot 10^{-5}$ s	$3.09 \cdot 10^{-5}$ s	$3.11 \cdot 10^{-5}$ s
The greedy	$1.49 \cdot 10^{-5}$ s	$1.56 \cdot 10^{-5}$ s	$1.55 \cdot 10^{-5}$ s

The system parameters are set as $B = 5 \times 10^8 Hz$, $T_f = 10^{-8}s$, $\epsilon = 1$, P = 0.3W and R = 0.75A/W. We consider two baseline policies for performance comparison: (i) the greedy policy that selects the relay with lowest CSI at each hop and (ii) the random relay selection, where both are model-free. For the PDL algorithm, we select the policy distribution $\pi_{h,\theta}$ as the categorical distribution since the allocated resources are binary variables $\mathbf{r}(\mathbf{h}) \in \mathcal{R}$. The categorical distribution describes a random variable that takes on one of M possible categories. We construct a single two-layered DNN of 200 and 100 hidden units and the nonlinearity is the ReLU. Channel conditions over the network \mathbf{h} are given as inputs to the DNN, which outputs $\Phi(\mathbf{h}, \theta) \in \mathbb{R}^{NM}$ that specify the selected probabilities of each relay (category) at each hop.

Fig. 5a exhibits the performance of the SG, the PDL and two baseline policies in a 2-hop network with N = 5 parallel relays per hop. We see that both the SG and the PDL converge and outperform the baseline policies. The SG performs best on the premise that system models are available at hand. The PDL follows closely with a similar objective value, which is obtained without explicit model information. The constraints of relay selection are automatically satisfied by using the categorical distribution, confirming the feasibility of obtained solutions. Additional experiments in alternative scenarios are performed, i.e., a 2-hop network with N = 10 relays per hop in Fig. 5b, a 3-hop network with N = 5 relays per hop in Fig. 5c, and the hazy and light foggy weather conditions in Fig. 5d. We observe similar results indicating the adaptivity of both algorithms to larger FSO networks and different weather conditions. The PDL gets slightly degraded in Fig. 5b and 5c because the problem becomes more difficult as we enlarge the system with more relays or more hops, while the DNN remains same with unchanged representational power. Table II shows the implementation time of the SG, the PDL and the greedy algorithms. Though the SG exhibits the best performance, its implementation takes the most time. The PDL achieves the close performance to the SG but only requires a comparable time as the greedy policy, achieving a favorable balance between these two factors.

C. Joint Power and Relay Allocation

We now consider the joint power and relay allocation in two applications, which are more complicated but also of more interests in practice.

Relay-assisted multichannel FSO network. For the first experiment, we consider the relayassisted multichannel FSO network where the system transmits signals with L orthogonal optical carriers through N intermediate hops [40]. In particular, the transmitter modulates signals onto multiple optical carriers and sends them simultaneously to the selected relay. The latter aggregates received signals, modulates orthogonal carriers, and transmits to the selected relay at next hop until the receiver. We assume there is no crosstalk between orthogonal carriers and each hop contains M parallel relays for selection. Based on the CSI, different relays are selected at different hops and different powers are assigned to different carriers at the transmitter and selected relays to maximize the total channel capacity. Let **h** be the CSI between the transmitter, relays and the receiver, and $\mathbf{r}(\mathbf{h}) = {\mathbf{p}_{ij}(\mathbf{h}), \alpha_{ij}(\mathbf{h})}_{i=0,...,N,j=1,...,M}$ the allocated resources including assigned powers and selected relays. In particular, $\mathbf{p}_{ij}(\mathbf{h}) = [p_{ij}^1(\mathbf{h}), \ldots, p_{ij}^L(\mathbf{h})]^\top \in \mathbb{R}^L$ are powers of Loptical carriers at j-th relay of i-th hop where i = 0, j = 1 and i = N + 1, j = 1 represent the transmitter and the receiver, and $\alpha_{ij} \in \{0, 1\}$ indicates whether j-th relay is selected at i-th hop. The channel capacity of ℓ -th orthogonal channel over a specific selected relaying link is

$$C_{j_1...j_N}^{\ell}(\mathbf{h}) = \frac{T_f B}{\epsilon} \log \left(1 + \left(\prod_{i=0}^N \left(1 + \frac{1}{p_{ij_i}^{\ell}(\mathbf{h}) h_{j_i j_{i+1}}^{\ell} \frac{R}{e\Delta f}} \right) - 1 \right)^{-1} \right)$$
(27)

where we assume j_i -th relay is selected at *i*-th hop and $h_{j_i j_{i+1}}^{\ell}$ is the CSI of ℓ -th optical carrier between j_i -th relay at *i*-th hop and j_{i+1} -th relay at (i+1)-th hop. Since there is single transmitter and single receiver, we have $j_0 = j_{N+1} = 1$ by default. There are three types of constraints: the total power limitation P_t at the transmitter and selected relays, the peak power limitation P_s for

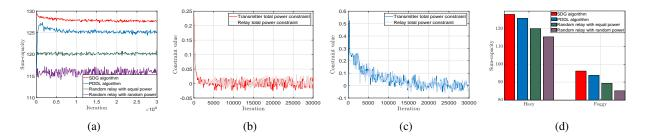


Figure 6. Performance of the SDG, the PDDL and the baseline policies for joint power and relay allocation in the relay-assisted multichannel FSO network. (a) The objective value. (b) The constraint values for the SDG. (c) The constraint values for the PDDL. (d) Hazy and light foggy weather conditions.

each carrier, and that only one relay is selected at each hop. The optimization problem is

$$\mathbb{P} := \max_{\mathbf{r}(\mathbf{h})} \mathbb{E}_{\mathbf{h}} \Big[\sum_{j_{N}=1}^{M} \cdots \sum_{j_{1}=1}^{M} \Big(\prod_{i=1}^{N} \alpha_{ij_{i}}(\mathbf{h}) \Big) \sum_{\ell=1}^{L} \omega_{\ell} C_{j_{1}...j_{N}}^{\ell}(\mathbf{h}) \Big],$$
(28)
s. t. $\mathbb{E}_{\mathbf{h}} \Big[\sum_{\ell=1}^{L} p_{ij_{i}}^{\ell}(\mathbf{h}) \Big] - P_{t} \leq 0, \ i = 1, ..., N, \ j_{i} = 1, ..., M,$
 $\mathcal{R} = \Big\{ [0, P_{s}]^{(1+N \times M) \times L} \times \{0, 1\}^{N \times M} | \sum_{j_{i}=1}^{M} \alpha_{ij_{i}}(\mathbf{h}) \leq 1, i = 1, ..., N \Big\}$

where $\boldsymbol{\omega} = [\omega_1, \dots, \omega_L]^{\top}$ represent priorities of different optical carriers. This challenging problem can be considered as the extension of the problem in Section II-B to the scenario with orthogonal optical carriers.

We assume a 1-hop network with M = 5 parallel relays per hop and L = 5 orthogonal optical carriers. The priority weights ω are drawn randomly in [0, 1] and system parameters are set as: $B = 5 \times 10^8 Hz$, $T_f = 10^{-8}s$, $\epsilon = 1$, $P_t = 1.5W$, $P_s = 0.6W$ and R = 0.75A/W. We consider two model-free baseline policies: (i) the random relay selection with equal power allocation and (ii) the random relay selection with random power allocation¹. For the PDDL algorithm, we consider the truncated Gaussian distribution for allocated powers and the categorical distribution for selected relays. The DNN is constructed as a two-layered architecture of 200 and 100 hidden

¹The objective is more complicated and the allocated resources include both continuous and binary variables, such that modelbased algorithms that solve the KKT conditions (as the water-filling algorithm in Section V-A) requires more careful relaxations and much more computation. As we have shown the theoretical (Section III) and numerical (Section V-A and V-B) optimality of the SDG, we focus on verifying performance of our algorithms in this scenario compared to two low-complexity model-free baseline policies.

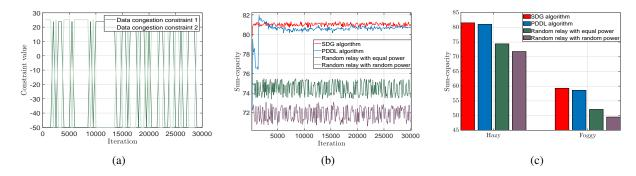


Figure 7. (a) The data congestion constraint values of the random AN selection with equal power allocation. (b) The objective values of the SDG, the PDDL and the baseline policies for joint power and relay allocation in the FSO fronthaul network. (c) Hazy and light foggy weather conditions.

units with the ReLU nonlinearity. The CSI h are fed as inputs to the DNN, which outputs parameters that specify policy distributions $\pi_{h,\theta}$.

Fig. 6 plots the objective and constraints of the SDG, the PDDL and two baseline policies. The performance of the SDG and the PDDL is superior to that of baseline policies, and the performance improvements get emphasized compared to either single power adaptation in Section V-A or single relay selection in Section V-B. This is because advantages of our algorithms get compounded in this joint problem. The PDDL obtains close performance to the SDG but does not require any system model for implementation. From Fig. 6b and 6c, we see that constraint values converge to zero for both the SDG and the PDDL, confirming the solution feasibility. Fig. 6d shows that both algorithms apply well to changing weather conditions.

FSO fronthaul network. The second experiment considers FSO fronthaul networks—see Section II-C. We consider the large-scale fronthaul network divided into multiple small-scale fronthaul clusters that perform resource allocation independently. In a fronthaul cluster, the goal is to allocate powers to optical carriers and select the optimal AN at each RRH that maximize the sum-capacity. The optimization problem is formulated by the objective (7) and constraints (8). Note that the data congestion constraints (8c) further complicate the problem, making it extremely challenging to solve in practice.

We consider a FSO fronthaul cluster with N = 5 RRHs, M = 2 ANs, one BBU and L = 5 orthogonal carriers. RRHs and ANs are distributed randomly at locations in the squares $[-5km, 5km]^2$ and $[-1km, 1km]^2$, respectively. The system parameters are set as: $B = 10^9 Hz$,

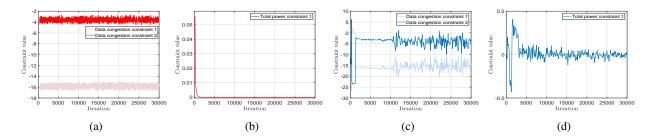


Figure 8. (a) The data congestion constraints of the SDG (b) The total power constraint of the SDG at an example RRH. (c) The data congestion constraints of the PDDL. (d) The total power constraint of the PDDL at an example RRH.

Table III: Implementation time required for the SDG and the PDDL for joint power and relay allocation. (a) Relay-assisted multichannel FSO network. (b) FSO fronthaul network.

	Case (a)	Case (b)
The SDG	$8.28 \cdot 10^{-3}$ s	$2.83 \cdot 10^{-2} s$
The PDDL	$3.28 \cdot 10^{-5}$ s	$9.34\cdot10^{-5}\mathrm{s}$

 $T_f = 10^{-9}s$, $\epsilon = 1$, $P_t = 1.5W$, $P_s = 0.6W$, R = 0.75A/W and $C_t = 50$. For the PDDL algorithm, the truncated Gaussian distribution and the categorical distribution are used for allocated powers and selected ANs. As the problem becomes more complicated, we consider a denser DNN with 3 layers, each of which contains 400, 200 and 100 hidden units, and the ReLU nonlinearity is used. The inputs are channel conditions h over the network and the outputs are parameters specifying policy distributions. We point out that, due to the data congestion constraints (8c), there is no feasible heuristic baseline policy for comparison in this problem. To show this more precisely, we test the random relay selection with equal power allocation and plot data congestion constraint values in Fig. 7a. We see that constraints are easily broken due to the fact that, if each RRH selects a AN randomly, it is possible that there exist times when all RRHs transmit to the same AN violating the data congestion constraints. We can nonetheless validate the performance of the proposed SDG and PDDL algorithms and demonstrate their feasibility.

We plot in Fig. 7b the performance achieved by the SDG and the PDDL algorithms. Since both baseline policies are not feasible, we consider them as benchmark values only for reference. As seen in the prior simulations, the SDG exhibits the best performance using model knowledge, while the PDDL performs comparably to the SDG while forgoing any models. Fig. 8 plots

constraint values for both algorithms to confirm feasibility of the learned solutions, where Fig. 8b and 8d show total power limitations, while Fig. 8a and 8c illustrate data congestion constraints.

To conclude our numerical analysis, we provide in Table III the implementation time of the SDG and the PDDL algorithms for two joint power and relay allocation problems. We see that besides requiring system model information, the SDG achieves better performance at the expense of more implementation time. The latter gets emphasized when the FSO system or the resource allocation problem becomes more complicated. The implementation time of the PDDL is much lower but increases slightly from single power adaptation to the joint power and relay allocation, which is because the applied DNN gets deeper and denser. However, its computation time is independent on the FSO system and the optimization problem, resulting in an efficient implementation. We further note that a denser DNN learns better performance while taking more time for implementation, indicating a tradeoff between these two factors.

VI. CONCLUSIONS

In this paper, we consider the general resource allocation in free space optical communications. We formulate the problem under the constrained stochastic optimization framework. Such problems are typically challenging due to the non-convex nature, multiple constraints and lack of model information. We first proposed the model-based Stochastic Dual Gradient algorithm, which solves the problem exactly by exploiting the strong duality. However, it heavily relies on system models that may not be available in practice. The model-free Primal-Dual Deep Learning algorithm was developed to overcome this issue. It parameterizes the resource allocation policy with DNNs and learns optimal parameters by updating primal and dual variables simultaneously. Policy gradient method is applied to the primal update in order to estimate necessary gradient information without using the knowledge of system and channel models. The proposed algorithms are computationally efficient and transferable to any resource allocation problem under the framework, which were validated in numerous numerical experiments.

REFERENCES

^[1] Z. Gao, M. Eisen, and A. Ribeiro, "Optimal wdm power allocation via deep learning for radio on free space optics systems," in *IEEE Global Communications Conference*. IEEE, 2019, pp. 1–6.

- [2] M. A. Khalighi and M. Uysal, "Survey on free space optical communication: A communication theory perspective," *IEEE Communications Surveys & Tutorials*, vol. 16, no. 4, pp. 2231–2258, 2014.
- [3] R. Martini, C. Bethea, F. Capasso, C. Gmachl, R. Paiella, E. A. Whittaker, H. Y. Hwang, D. L. Sivco, J. N. Baillargeon, and A. Y. Cho, "Free-space optical transmission of multimedia satellite data streams using mid-infrared quantum cascade lasers," *Electronics Letters*, vol. 38, no. 4, pp. 181–183, 2002.
- [4] J. Akella, M. Yuksel, and S. Kalyanaraman, "Multi-channel communication in free-space optical networks for the last-mile," in *IEEE Workshop on Local & Metropolitan Area Networks*. IEEE, 2007, pp. 43–48.
- [5] M. Alzenad, M. Z. Shakir, H. Yanikomeroglu, and M. Alouini, "Fso-based vertical backhaul/fronthaul framework for 5g+ wireless networks," *IEEE Communications Magazine*, vol. 56, no. 1, pp. 218–224, 2018.
- [6] L. C. Andrews and R. L. Phillips, "Laser beam propagation through random media." SPIE, 2005.
- [7] D. K. Borah and D. G. Voelz, "Pointing error effects on free-space optical communication links in the presence of atmospheric turbulence," *Journal of Lightwave Technology*, vol. 27, no. 18, pp. 3965–3973, 2009.
- [8] Z. Gao, J. Zhang, and A. Dang, "Beam spread and wander of gaussian beam through anisotropic non-kolmogorov atmospheric turbulence for optical wireless communication," in *IEEE International Conference on Communications Workshops*. IEEE, 2017, pp. 343–348.
- [9] Z. Gao, Y. Luo, and A. Dang, "Beam wander effects on scintillation theory of gaussian beam through anisotropic non-kolmogorov atmospheric turbulence for optical wireless communication," in *IEEE International Conference on Communications Workshops*. IEEE, 2018, pp. 1–6.
- [10] Z. Gao, Z. Li, and A. Dang, "Beam quality factor and its effect on laser beam through anisotropic turbulence for owc," in *International Conference on Telecommunications*. IEEE, 2019, pp. 1–7.
- [11] J. Zhang, R. Li, Z. Gao, and A. Dang, "Ergodicity of phase fluctuations for free-space optical link in atmospheric turbulence," *IEEE Photonics Technology Letters*, vol. 31, no. 5, pp. 377–380, 2019.
- [12] K. Kiasaleh, "Performance of apd-based, ppm free-space optical communication systems in atmospheric turbulence," *IEEE Transactions on Communications*, vol. 53, no. 9, pp. 1455–1461, 2005.
- [13] S. M. Navidpour, M. Uysal, and M. Kavehrad, "Ber performance of free-space optical transmission with spatial diversity," *IEEE Transactions on Wireless Communications*, vol. 6, no. 8, pp. 2813–2819, 2007.
- [14] C. Abou-Rjeily and A. Slim, "Cooperative diversity for free-space optical communications: Transceiver design and performance analysis," *IEEE Transactions on Communications*, vol. 59, no. 3, pp. 658–663, 2010.
- [15] K. Park, Y. Ko, and M. Alouini, "On the power and offset allocation for rate adaptation of spatial multiplexing in optical wireless mimo channels," *IEEE Transactions on Communications*, vol. 61, no. 4, pp. 1535–1543, 2013.
- [16] H. Zhou, S. Mao, and P. Agrawal, "Optical power allocation for adaptive transmissions in wavelength-division multiplexing free space optical networks," *Digital Communications and Networks*, vol. 1, no. 3, pp. 171–180, 2015.
- [17] C. Sun, X. Gao, J. Wang, Z. Ding, and X. Xia, "Beam domain massive mimo for optical wireless communications with transmit lens," *IEEE Transactions on Communications*, vol. 67, no. 3, pp. 2188–2202, 2018.
- [18] C. Abou-Rjeily and S. Haddad, "Cooperative fso systems: Performance analysis and optimal power allocation," *Journal of Lightwave Technology*, vol. 29, no. 7, pp. 1058–1065, 2011.
- [19] A. A. H. El-Malek, A. M. Salhab, S. A. Zummo, and M. Alouini, "Effect of rf interference on the security-reliability tradeoff analysis of multiuser mixed rf/fso relay networks with power allocation," *Journal of Lightwave Technology*, vol. 35, no. 9, pp. 1490–1505, 2017.
- [20] Z. Hassan, J. Hossain, J. Cheng, and V. C. M. Leung, "Delay-qos-aware adaptive modulation and power allocation for dual-channel coherent owc," *IEEE/OSA Journal of Optical Communications and Networking*, vol. 10, no. 3, pp. 138–151, 2018.
- [21] M. Safari and M. Uysal, "Relay-assisted free-space optical communication," *IEEE Transactions on Wireless Communica*tions, vol. 7, no. 12, pp. 5441–5449, 2008.
- [22] M. Karimi and M. Nasiri-Kenari, "Free space optical communications via optical amplify-and-forward relaying," *Journal of Lightwave Technology*, vol. 29, no. 2, pp. 242–248, 2011.
- [23] —, "Ber analysis of cooperative systems in free-space optical networks," *Journal of Lightwave Technology*, vol. 27, no. 24, pp. 5639–5647, 2009.

- [24] N. D. Chatzidiamantis, D. S. Michalopoulos, E. E. Kriezis, G. K. Karagiannidis, and R. Schober, "Relay selection protocols for relay-assisted free-space optical systems," *IEEE/OSA Journal of Optical Communications and Networking*, vol. 5, no. 1, pp. 92–103, 2013.
- [25] C. Abou-Rjeily, "Performance analysis of selective relaying in cooperative free-space optical systems," *Journal of Lightwave Technology*, vol. 31, no. 18, pp. 2965–2973, 2013.
- [26] M. A. Kashani, M. Safari, and M. Uysal, "Optimal relay placement and diversity analysis of relay-assisted free-space optical communication systems," *Journal of Optical Communications and Networking*, vol. 5, no. 1, pp. 37–47, 2013.
- [27] H. Zhou, D. Hu, S. Mao, and P. Agrawal, "Joint relay selection and power allocation in cooperative fso networks," in *IEEE Global Communications Conference*. IEEE, 2013, pp. 2418–2423.
- [28] M. Z. Hassan, M. J. Hossain, J. Cheng, and V. C. Leung, "Statistical delay-qos aware joint power allocation and relaying link selection for free space optics based fronthaul networks," *IEEE Transactions on Communications*, vol. 66, no. 3, pp. 1124–1138, 2017.
- [29] M. Z. Hassan, V. C. Leung, M. J. Hossain, and J. Cheng, "Delay-qos aware adaptive resource allocations for free space optical fronthaul networks," in *IEEE Global Communications Conference*. IEEE, 2017, pp. 1–6.
- [30] W. Liu, Z. Wang, X. Liu, N. Zeng, Y. Liu, and F. E. Alsaadi, "A survey of deep neural network architectures and their applications," *Neurocomputing*, vol. 234, pp. 11–26, 2017.
- [31] A. Canziani, A. Paszke, and E. Culurciello, "An analysis of deep neural network models for practical applications," *arXiv* preprint arXiv:1605.07678, 2016.
- [32] C. Sánchez-Sánchez and D. Izzo, "Real-time optimal control via deep neural networks: study on landing problems," *Journal of Guidance, Control, and Dynamics*, vol. 41, no. 5, pp. 1122–1135, 2018.
- [33] H. Sun, X. Chen, Q. Shi, M. Hong, X. Fu, and N. D. Sidiropoulos, "Learning to optimize: Training deep neural networks for wireless resource management," in *IEEE International Workshop on Signal Processing Advances in Wireless Communications*. IEEE, 2017, pp. 1–6.
- [34] Z. Xu, Y. Wang, J. Tang, J. Wang, and M. C. Gursoy, "A deep reinforcement learning based framework for power-efficient resource allocation in cloud rans," in *IEEE International Conference on Communications*. IEEE, 2017, pp. 1–6.
- [35] M. Eisen, C. Zhang, L. F. O. Chamon, D. D. Lee, and A. Ribeiro, "Learning optimal resource allocations in wireless systems," *IEEE Transactions on Signal Processing*, vol. 67, no. 10, pp. 2775–2790, 2019.
- [36] M. A. Amirabadi, M. H. Kahaei, S. A. Nezamalhosseini, and V. T. Vakili, "Deep learning for channel estimation in fso communication system," *Optics Communications*, vol. 459, p. 124989, 2020.
- [37] S. Lohani and R. T. Glasser, "Turbulence correction with artificial neural networks," *Optics Letters*, vol. 43, no. 11, pp. 2611–2614, 2018.
- [38] L. Darwesh and N. S. Kopeika, "Deep learning for improving performance of ook modulation over fso turbulent channels," *IEEE Access*, vol. 8, pp. 155 275–155 284, 2020.
- [39] H. Lee, S. H. Lee, T. Q. S. Quek, and I. Lee, "Deep learning framework for wireless systems: Applications to optical wireless communications," *IEEE Communications Magazine*, vol. 57, no. 3, pp. 35–41, 2019.
- [40] M. Z. Hassan, V. C. Leung, M. J. Hossain, and J. Cheng, "Statistical delay aware joint power allocations and relay selection for nlos multichannel owc," in *IEEE Global Communications Conference*. IEEE, 2016, pp. 1–6.
- [41] L. F. O. Chamon, Y. C. Eldar, and A. Ribeiro, "Functional nonlinear sparse models," *IEEE Transactions on Signal Processing*, vol. 68, pp. 2449–2463, 2020.
- [42] L. Bottou, "Stochastic gradient descent tricks," in Neural Networks: Tricks of the Trade. Springer, 2012, pp. 421-436.
- [43] J. Park and I. W. Sandberg, "Universal approximation using radial-basis-function networks," *Neural Computation*, vol. 3, no. 2, pp. 246–257, 1991.
- [44] B. Sriperumbudur, K. Fukumizu, and G. Lanckriet, "On the relation between universality, characteristic kernels and rkhs embedding of measures," in *International Conference on Artificial Intelligence and Statistics*, 2010, pp. 773–780.
- [45] K. Hornik, M. Stinchcombe, and H. White, "Multilayer feedforward networks are universal approximators," *Neural Networks*, vol. 2, no. 5, pp. 359–366, 1989.
- [46] R. S. Sutton, D. A. McAllester, S. P. Singh, and Y. Mansour, "Policy gradient methods for reinforcement learning with function approximation," in *Advances in Neural Information Processing Systems*, 2000, pp. 1057–1063.