Strong bound on canonical ultra-light axion dark matter from the Lyman-alpha forest

Keir K. Rogers^{1,*} and Hiranya V. Peiris^{2,1,†}

¹Oskar Klein Centre for Cosmoparticle Physics, Department of Physics, Stockholm University, AlbaNova University Center, Stockholm 10691, Sweden ²Department of Physics ℰ Astronomy, University College London, Gower Street, London WC1E 6BT, UK (Dated: December 25, 2020)

We present a new bound on the ultra-light axion (ULA) dark matter mass $m_{\rm a}$, using the Lymanalpha forest to look for suppressed cosmic structure growth: a 95% lower limit $m_{\rm a} > 2 \times 10^{-20} \, {\rm eV}$. This strongly disfavors (> 99.7% credibility) the canonical ULA with $10^{-22} \, {\rm eV} < m_{\rm a} < 10^{-21} \, {\rm eV}$, motivated by the string axiverse and solutions to possible tensions in the cold dark matter model. We strengthen previous equivalent bounds by about an order of magnitude. We demonstrate the robustness of our results using an optimized emulator of improved hydrodynamical simulations.

Introduction – The axion is a well-motivated dark matter particle candidate that can also explain the lack of observed CP violation in quantum chromodynamics [the "strong CP problem"; 1-6]. Ultra-light axions (ULAs) are axion-like particles with very small masses $(m_{\rm a} \lesssim 10^{-10}\,{\rm eV})$. These are generically produced in theories beyond the Standard Model, e.g., string theories, which can predict the existence of many different axions [the string "axiverse"; e.g., 7] that can comprise the dark matter [e.g., 8]. ULAs with masses $\sim 10^{-22} \, \text{eV}$ (also known as fuzzy dark matter) are of particular interest since this may be a preferred mass scale in the string axiverse [e.g., 9, 10]. Further, these axions are sufficiently light that wave-like behavior would manifest on astrophysical scales [\sim kpc to Mpc; 8]. This could explain possible tensions in the standard cold dark matter (CDM) model between observations and simulations on galactic scales [the so-called CDM "small-scale crisis"; 11]; although, e.g., it is now clear that accurately simulating the co-evolution of dark matter and baryons is vital in this context [12].

ULAs suppress the growth of cosmological structure below a certain scale (\sim Mpc). This scale is set by the so-called "quantum pressure" of ULAs [e. g., 13, 14]. It is a function of axion mass such that heavier axions have smaller cut-off scales (at larger wavenumbers k). Current bounds from the early Universe exclude ULAs being more than half of the dark matter with masses $m_{\rm a} \leq 10^{-23}\,{\rm eV}$ [15–19].

In order to probe the canonical mass scale of 10^{-22} eV, we must exploit the smallest scales currently accessible in the linear matter power spectrum. This is possible using the Lyman-alpha forest, neutral hydrogen absorption seen in high-redshift quasar spectra $(2 \lesssim z \lesssim 6)$ [20]. The absorption lines trace fluctuations in the intergalactic medium (IGM): the low-density (around mean cosmic density), largely primordial gas in-between galaxies. It follows that the flux power spectrum (correlations of the transmitted flux in the Lyman-alpha forest) is a powerful tracer of the linear matter power spectrum. By exploiting the highest resolution spectra available [21–23], we probe the matter power spectrum down to sub-Mpc

scales [24–28] and hence power spectrum cut-offs from larger axion masses. The ULA smoothing "Jeans" length also mildly increases with redshift and so using higher-redshift Lyman-alpha forest measurements improves axion bounds.

In this work, we improve upon previous ULA bounds using the Lyman-alpha forest [29–31] by exploiting a robust method for modeling the data, which we introduced in Refs. [32, 33]. This allows, for the first time, tests of the robustness of the bounds with respect to the fidelity of the theoretical modeling. "Emulation" of the flux power spectrum is necessary since "brute-force" sampling of the parameter space (as required by e.g., Markov chain Monte Carlo methods: MCMC) is computationally infeasible due to the many expensive hydrodynamical simulations needed. An emulator is a computationally-cheaper but accurate model for the power spectrum, which can be called within MCMC and is built from a small set of "training" simulations [34]. We optimize the construction of this training set by using Bayesian optimization [35], a form of adaptive machine learning. The emulator model we use makes fewer assumptions and is more robust in its statistical modeling than existing linear interpolation techniques [e.g., 29, 36, 37]. More details on our methodology and cross-validation and convergence tests are presented in Ref. [38].

Model – We model the effect of ULA dark matter on the IGM with suppressed initial conditions at z=99. This captures the small-scale power spectrum suppression that propagates to the flux power spectrum at $z\sim 5$. The initial conditions are defined by a transfer function $T(k) \equiv \left[\frac{P_{\rm ULA}(k)}{P_{\rm CDM}(k)}\right]^{\frac{1}{2}} = [1+(\alpha(m_{\rm a})k)^{\beta(m_{\rm a})}]^{\gamma(m_{\rm a})}$ [39]. Here, $P_{\rm ULA}(k)$ and $P_{\rm CDM}(k)$ are respectively the linear matter power spectra for ULA dark matter and cold dark matter as a function of wavenumber k. T(k) is characterized by three free functions $[\alpha(m_{\rm a}),\beta(m_{\rm a}),\gamma(m_{\rm a})]$, each a function of ULA mass $m_{\rm a}$; $\alpha(m_{\rm a})$ sets the scale of suppression, while $\beta(m_{\rm a})$ and $\gamma(m_{\rm a})$ set the shape of the power spectrum cut-off. We fit these functions using a polynomial model to transfer functions given by

the modified Boltzmann code axionCAMB¹ [40, 41], which calculates cosmological evolution in the presence of a homogeneous ULA field. This parametric model accurately captures the key feature of a sharp small-scale cut-off in the power spectrum [see 38, and also below]. Following Refs. [42, 43], we model the effect of ULA quantum pressure only by modified initial conditions, as this is sufficient for the current sensitivity of data (see below).

For robust ULA bounds, we marginalize over uncertainties in the thermal state of the IGM. This accounts for suppression in the flux power spectrum arising from pressure smoothing, non-linear peculiar gas velocities and the thermal broadening of absorption lines [44]. The vast majority of the IGM gas at about mean cosmic density (to which the forest is sensitive) at $z \sim 5$ is well-described by a power-law temperature T(z) — (over-)density Δ relation [45]: $T(z) = T_0(z)\Delta^{\tilde{\gamma}(z)-1}$. This has two free parameters: the temperature at mean density $T_0(z)$ and a slope $\tilde{\gamma}(z)$. We track the heat deposited in the IGM owing to cosmic reionization by the integrated energy injected per unit mass at the mean density $u_0(z)$ [46]. This tracks the filtering scale in the IGM gas, which is the relevant pressure smoothing scale for an evolving thermal state in an expanding universe [47, 48]. The uniform ultraviolet (UV) photo-ionization rate is degenerate in the flux power spectrum with the mean amount of absorption in quasar spectra. We therefore account for uncertainty in the ionization state of the IGM by marginalizing over the effective optical depth $\tau_{\text{eff}} = -\ln\langle \mathcal{F} \rangle$, where $\langle \mathcal{F} \rangle$ is the mean transmitted flux fraction. Our free parameter is a multiplicative factor $\tau_0(z=z_i)$ to the fiducial redshift dependence of $\tau_{\rm eff}$ given by Ref. [28].

In order to accurately bound the ULA power spectrum suppression scale, we marginalize over the slope $n_{\rm s} \in [0.9, 0.995]$ and amplitude $A_{\rm s} \in [1.2 \times 10^{-9}, 2.5 \times 10^{-9}]$ of the primordial power spectrum, with a pivot scale $k_{\rm p} = 2\,{\rm Mpc^{-1}}$. Otherwise, we fix our cosmology to the baseline Planck 2018 parameters [49]: in particular, physical baryon energy density $\Omega_{\rm b}h^2 = 0.022126$, physical dark matter energy density $\Omega_{\rm c}h^2 = 0.12068$ and dimensionless Hubble parameter h = 0.6686.

Simulations – The 1D flux power spectrum measures correlations along the line-of-sight only (i. e., integrated over transverse directions) in the transmitted flux \mathcal{F} normalized by the mean flux $\langle \mathcal{F} \rangle$. In order to model this with sufficient accuracy, we run cosmological hydrodynamical simulations of the IGM using the publicly-available code MP-Gadget² [50–52]. We evolve 512^3 particles each of dark matter and gas in a $(10 \, h^{-1} \, \text{Mpc})^3$ box from z = 99 to z = 4.2. At each redshift bin of our data z = [4.2, 4.6, 5.0], we generate 32000 mock spectra (with

pixel widths $\Delta v = 1 \, \mathrm{km \, s^{-1}}$) containing only the Lymanalpha absorption line and measure the flux power spectrum using fake_spectra [53].

Our simulations are optically thin, and heated and ionized by a spatially-uniform set of UV background (UVB) rates [54]. In order to vary the output thermal IGM parameters $[T_0(z=z_i), \widetilde{\gamma}(z=z_i), u_0(z=z_i)]$ (see above), we vary the simulation input. This entails varying the amplitude $H_A \in [0.05, 3.5]$ and slope $H_S \in [-1.3, 0.7]$ in an overdensity-dependent rescaling of the default heating rates: $\epsilon_i(z) = H_A \epsilon_{0,i}(z) \Delta^{H_S}$, for $i \in [\text{HI}, \text{HeI}, \text{HeII}]$. We also vary the mid-point redshift of hydrogen reionization $z_{\text{rei}} \in [6, 15]$ and the total heat injection during reionization $T_{\text{rei}} \in [1.5 \times 10^4, 4 \times 10^4] \, \text{K}$ according to the model of Ref. [55]. Further discussion and tests of numerical simulation convergence and the effect of mis-modeling the mean flux (i. e., using a rolling mean) is presented in Ref. [38].

Data – We use the 1D flux power spectrum described in Ref. [28] and presented in Fig. 1. This includes smaller scales than previously accessed; we anticipate improved bounds on dark matter models as a consequence.

Emulation and inference – In order to be able to sample the parameter space in a computationally-feasible manner, we "emulate" the flux power spectrum as a function of model parameters $\boldsymbol{\theta} = [\alpha, \beta, \gamma, \tau_0(z=z_i), T_0(z=z_i), \tilde{\gamma}(z=z_i), u_0(z=z_i), n_{\rm s}, A_{\rm s}, \Omega_{\rm m}]$, separately at each redshift bin $z_i = [4.2, 4.6, 5.0]$. We emulate as a function of $[\alpha, \beta, \gamma]$ (instead of $m_{\rm a}$) and fractional matter energy density $\Omega_{\rm m}$ as part of our general emulator-inference framework for dark matter bounds [see 38]. We map from $m_{\rm a}$ to $[\alpha, \beta, \gamma]$ using the parametric model defined above and fix $\Omega_{\rm m} = 0.3209$ [49]. We follow the Bayesian emulator optimization method we presented in Refs. [32, 33, 38], which uses a Gaussian process as the emulator model [34].

We adaptively optimize the construction of the emulator training set, ensuring convergence in parameter estimation with respect to the accuracy of the emulator model. In total, we build an emulator with 93 training simulations, each with ten samples evenly distributed in the $\tau_0(z=z_i)$ dimension at each redshift (since this parameter can be computationally-cheaply post-processed), i.e., three emulators each with 930 training points. We present comprehensive tests of the method using cross-validation and convergence checks in Ref. [38]; a summary is presented in the supplemental material.

We sample the posterior distribution for parameters $\phi = [\log(m_a[eV]), \tau_0(z=z_i), T_0(z=z_i), \widetilde{\gamma}(z=z_i), u_0(z=z_i), n_s, A_s]$, for $z_i = [4.2, 4.6, 5.0]$, using the MCMC ensemble sampler emcee [56]. We use a Gaussian likelihood function, with the data and their covariance as given above and the emulator covariance added in quadrature to propagate theoretical uncertainty. The theory flux power spectrum is predicted by the optimized emulator along with the modeling of the covariance at

https://github.com/dgrin1/axionCAMB.

https://github.com/MP-Gadget/MP-Gadget.

	95% credible interval	
$\log(m_{\rm a}[{ m eV}])$	> -19.64	
$n_{ m s}$	0.954	0.976
$A_{ m s}$	1.77×10^{-9}	1.88×10^{-9}
$\tau_0(z=4.2)$	0.915	1.071
$T_0(z=4.2)$ [K]	9334	12447
$\widetilde{\gamma}(z=4.2)$	1.06	1.70
$u_0(z=4.2) \text{ [eV } m_{\rm p}^{-1}]$	6.38	17.3
$\tau_0(z=4.6)$	0.951	1.062
$T_0(z=4.6)$ [K]	9823	12838
$\tilde{\gamma}(z=4.6)$	1.18	1.60
$u_0(z=4.6) [eV m_p^{-1}]$	7.24	17.2
$\tau_0(z=5.0)$	0.870	0.972
$T_0(z=5.0)$ [K]	9195	11854
$\widetilde{\gamma}(z=5.0)$	1.02	1.56
$u_0(z=5.0) \text{ [eV } m_{\rm p}^{-1}]$	4.86	9.67

TABLE I. 1D marginalized 95% credible intervals.

that position in parameter space.

In our prior distribution, we exclude the edges of the $T_0(z = z_i) - u_0(z = z_i)$ plane at each redshift not spanned by our training set, since these areas include unphysical IGMs, i. e., high temperatures (high T_0) with little previous heating (low u_0) and $vice\ versa$. Further, to prevent unphysical sudden changes in the IGM [e.g., 28, 29 in adjacent redshift bins (which would be inconsistent with previous observations [e.g., 57]), we prevent changes in T_0 greater than 5000 K and changes in u_0 greater than 10 eV $m_{\rm p}^{-1}$ ($m_{\rm p}$ being the proton mass). We use Planck 2018-motivated [49] priors on n_s and A_s (translated to the pivot scale we use): Gaussian distributions respectively with means 0.9635 and 1.8296×10^{-9} and respectively standard deviations 0.0057 and $0.030 \times$ 10^{-9} . In order to disfavor very cold IGMs which are hard to motivate physically [e.g., 36] and following previous analyses [e.g., 29, 31, 58], we use a conservative Gaussian prior on $T_0(z=z_i)$ with means set to our fiducial model ([8022, 7651, 8673] K at z = [5.0, 4.6, 4.2]) and standard deviations of 3000 K. As the effective optical depth is otherwise poorly constrained by our data and following Ref. [58], we use a Gaussian prior on $\tau_0(z=z_i)$ with mean 1 and standard deviation 0.05.

Our prior is uniform in the logarithm of the ULA mass: $\log(m_{\rm a}[{\rm eV}]) \in [-22, -19]$. This extends from the canonical ULA mass of $10^{-22}\,{\rm eV}$ (which is already excluded in previous analyses) to the heaviest ULA mass that our data can probe $(10^{-19}\,{\rm eV})$; the power spectrum cutoff from heavier axions manifests on smaller scales than those accessible in our data.

Results – Our main result can be summarized by a 95% credible lower limit on the logarithm of the ULA dark matter mass (marginalized over the nuisance IGM and cosmological parameters described above): $\log(m_a[eV]) > -19.64$, which equates to $m_a > 2 \times 10^{-20} \text{ eV}$. This is equivalent to a minimum allowed half-

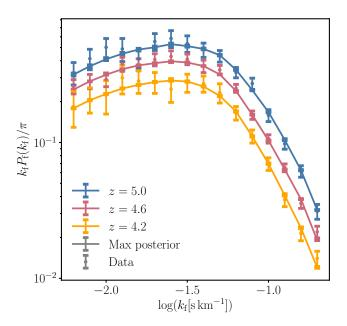


FIG. 1. A comparison of the 1D Lyman-alpha forest flux power spectrum $P_{\rm f}(k_{\rm f})$ as measured by Ref. [28] and our maximum posterior model. Different colors show different redshifts z and $k_{\rm f}$ is the line-of-sight velocity wavenumber.

mode halo mass of $7.2 \times 10^7 \,\mathrm{M_{\odot}}$ [e.g., 59]. Table I gives the full set of 1D marginalized 95% credible intervals, while Fig. 3 in the supplemental material shows a summary of the marginalized posterior distributions. Even when marginalizing over parameters which themselves induce small-scale suppression in the flux power spectrum (see above), the lightest axions that we consider $(m_a \ll 10^{-20} \,\mathrm{eV})$ are heavily disfavored relative to the cold dark matter limit. The IGM thermal state over which we marginalize is consistent with no statistically significant redshift evolution. This differs from some previous analyses which have suggested that the temperature at mean density increases from the highest to the next redshift bin [e.g., 57]; although others have also found no significant evolution [e.g., 28] and this is consistent with fiducial UVB heating rates [e.g., 54, 60]. Further, we find no significant degeneracy between $\log(m_a[eV])$ and $T_0(z=z_i)$ (see Fig. 3) owing to the wide range of scales and redshifts we exploit. The values of $\tilde{\gamma}$ and u_0 are otherwise consistent (within 95% limits) with previous observations [e.g., 57] and fiducial expectations [e.g., 45]. The limits on the effective optical depth are consistent with our fiducial model [28] except at z = 5.0, where a lower optical depth is preferred (the marginalized mean is 8% lower). The distributions on the cosmological parameters have not significantly updated from the prior, indicating as expected no constraining power on these parameters from our dataset.

Figure 1 compares the data we use (see above) with

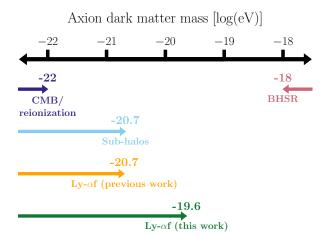


FIG. 2. Exclusion plot comparing our axion dark matter mass bound to other competitive bounds. ULA dark matter with masses $10^{-33} \, \text{eV} \le m_a \le 10^{-24} \, \text{eV}$ are excluded by *Planck* [61, 62] cosmic microwave background (CMB) data [15, 16]. A combination of the high-redshift UV luminosity function [18] and the optical depth to reionization [19] exclude at 3σ ULA dark matter for $m_a = 10^{-22} \, \text{eV}$ (with some sensitivity to the reionization model) [17]. The non-detection of supermassive black hole super-radiance (BHSR) excludes $10^{-18}\,\mathrm{eV} \lesssim m_\mathrm{a} \lesssim$ $10^{-16} \, \mathrm{eV}$ [63, 64]. The sub-halo mass function excludes $m_\mathrm{a} \lesssim$ $2.1 \times 10^{-\frac{1}{21}} \, \mathrm{eV}$ [65], while the equivalent previous bound (see main text) from the Lyman-alpha forest excludes $m_a < 2 \times$ $10^{-21} \, \text{eV}$ [29]. In this work, we exclude $m_a < 2 \times 10^{-20} \, \text{eV}$ (at 95\% credibility). We consider here the case only where ULAs form all the dark matter; these bounds can be partially weakened if ULAs are a sub-dominant component.

the maximum posterior flux power spectrum. The fit between data and model is good and the modeling uncertainties on the theory power spectrum are too small to be seen. This is because, due to the Bayesian emulator optimization (see above), the emulator uncertainty in the peak of the posterior (and its 95% credible region) is smaller than the data uncertainty [see 38].

Discussion – Figure 2 compares our bound to some other competitive bounds (see caption for details). Our work closes a window of allowed ULA dark matter masses between the early Universe constraints at the lower end towards the black hole super-radiance bounds for higher masses. Our new lower limit on the ULA dark matter mass of $2 \times 10^{-20} \,\mathrm{eV}$ improves over previous equivalent bounds [29] by about an order of magnitude³. These bounds (including our own) can be weakened when considering the case where ULAs do not make up all the dark matter [31], but we defer analysis of these mixed dark matter models to future work.

We attribute the strengthening of the Lyman-alpha forest bound to key improvements in our analysis. First, we exploit data to much smaller scales $(k_{\rm f}^{\rm max}=0.2\,{\rm s\,km}^{-1})$ than in previous analyses $[k_{\rm f}^{\rm max}=0.08\,{\rm s\,km}^{-1};\,24]$. The ULA dark matter suppression scale (at which the 3D linear matter power spectrum drops by a half relative to CDM) $k_{\frac{1}{2}}\propto m_a^{\frac{4}{9}}$ [8]. Although the mapping from the 3D power spectrum to the 1D flux power spectrum is non-trivial, we anticipate qualitatively that accessing more small-scale modes through the 1D power spectrum should improve the axion mass bound. We tested this: when we remove the smallest-scale (largest $k_{\rm f}$) bins from the data, the axion mass bound indeed weakens⁴.

Second, we model simulated flux power spectra using a Bayesian-optimized Gaussian process emulator, which tests for convergence in parameter estimation with respect to the accuracy of the emulator model [32, 33, 38]. This contrasts with previous simulation interpolation methods [e. g., 29, 36, 37] which use Taylor expansion around a fiducial point and which we have shown in prior work can bias power spectrum estimation and weaken parameter constraints [33]⁵.

Third, we marginalize over a physically-consistent IGM model (see above), which allows for a wide range of heating and ionization histories. In previous analyses, the temperature-density relation was varied freely as a function of redshift, along with a single redshift of reionization varied to trace the pressure smoothing in the IGM at all redshifts [29, 31]. This means that IGMs were included with instantaneous temperatures $[T_0(z), \tilde{\gamma}(z)]$ inconsistent with the thermal history. Our model allows physically-motivated flexibility by additionally varying the total heat input during reionization [55] and allowing for deviation from fiducial redshift dependencies in the integrated heating (by the $u_0(z=z_i)$ parameters). However, the exact impact on the axion mass bound from the balance between a more flexible IGM model and the physically-motivated priors that this allows is non-trivial. Finally, our prior is uniform in $log(m_a[eV])$, which we argue is less informative than in previous studies [e.g., 29], where the prior is usually uniform in m_a^{-1} .

Conclusions – We present a new lower limit on the mass of an ultra light axion dark matter particle at 95% credibility: $\log(m_{\rm a}[{\rm eV}]) > -19.64$ or $m_{\rm a} > 2 \times 10^{-20}\,{\rm eV}$. This heavily disfavors (at > 99.7% credibility⁶) the

³ Ref. [29] also report a slightly stronger ULA mass bound when setting a prior on a smoother thermal history; we compare to the more general result allowing jumps in the thermal history, which most closely matches our analysis.

⁴ For $k_{\rm f}^{\rm max} = 0.126 \, {\rm s \, km^{-1}}, \, \log(m_{\rm a} [{\rm eV}]) > -20.24; \, {\rm for} \, k_{\rm f}^{\rm max} = 0.08 \, {\rm s \, km^{-1}}, \, \log(m_{\rm a} [{\rm eV}]) > -20.64.$

⁵ Ref. [58] interpolate using "ordinary kriging", which has some similarity to our method, although they do not model parameter covariance nor test for convergence using Bayesian optimization.

 $^{^6}$ The mass of $10^{-21}\,\mathrm{eV}$ is disfavored in our analysis by \gg "3 σ "; however, for robustness, we do not report bounds at >99.7% credibility, since the tails of the distribution estimated by MCMC sampling can be unreliable.

canonical ultra-light axion with masses $10^{-22} \, \text{eV} < m_a <$ $10^{-21}\,\mathrm{eV}$ as being the dark matter, motivated as a preferred mass scale in the string axiverse [9, 10] and additionally, to solve the so-called cold dark matter "smallscale crisis" [11]. We have obtained this dark matter bound using the general emulator-inference framework we present in Ref. [38]. In future work, we will exploit this framework to test other dark matter models, including mixed models where ULAs can be a subdominant component of the dark sector. There is further scope to extend the IGM model to include temperature and ionization fluctuations as a consequence of a spatiallyinhomogeneous reionization [e.g., 66-68], to which current data may be marginally sensitive [e.g., 9, 69]. Dark matter bounds can also benefit from upcoming Lymanalpha forest observations, e.g., from the Dark Energy Spectroscopic Instrument [70, 71], which can better determine the thermal and ionization state of the IGM. Our work additionally suggests that dark matter bounds could be further strengthened by accessing even smaller scales in the Lyman-alpha forest with higher-resolution spectroscopic observations.

Acknowledgments – KKR thanks Jose Oñorbe for sharing his code for the reionization model of Ref. [55] and for valuable discussions. The authors also thank Simeon Bird, George Efstathiou, Andreu Font-Ribera, Joe Hennawi, Chris Pedersen, Andrew Pontzen, Uros Seljak, Licia Verde, Risa Wechsler, Matteo Viel and the members of the OKC axions journal club for valuable discussions. KKR thanks the organizers of the "Understanding Cosmological Observations" workshop in Benasque, Spain in 2019, where part of this work was performed. HVP acknowledges the hospitality of the Aspen Center for Physics, which is supported by National Science Foundation grant PHY-1607611. KKR was supported by the Science Research Council (VR) of Sweden. HVP was supported by the Science and Technology Facilities Council (STFC) Consolidated Grant number ST/R000476/1 and the research project grant "Fundamental Physics from Cosmological Surveys" funded by the Swedish Research Council (VR) under Dnr 2017-04212. This work was supported in part by the research environment grant "Detecting Axion Dark Matter In The Sky And In The Lab (AxionDM)" funded by the Swedish Research Council (VR) under Dnr 2019-02337. This work used computing facilities provided by the UCL Cosmoparticle Initiative; and we thank the HPC systems manager Edd Edmondson for his indefatigable support. This work used computing equipment funded by the Research Capital Investment Fund (RCIF) provided by UK Research and Innovation (UKRI), and partially funded by the UCL Cosmoparticle Initiative.

Supplemental material

We present here supplemental information on our results and methodology. Figure 3 shows a summary of the posterior distribution of the ULA dark matter mass and nuisance IGM parameters. Figure 4 shows a summary of the emulator convergence tests presented in the companion article [38]. It shows estimates of the 1D marginalized posterior of $\log(m_{\rm a}[{\rm eV}])$ at various iterations of the Bayesian-optimized emulator. After 19 optimization simulations have been added to the initial emulator of fifty, the bound on the axion mass varies little while a further 24 are added; and the convergence increases as more are added.

The full convergence test considers the marginalized posteriors of all parameters. Training data are added until successive estimates by MCMC of the posterior (marginalized mean and 1σ and 2σ constraints) converge with respect to each other. At each step, we maximize a modified GP-UCB acquisition function [72–75]. This has two terms which balance exploitation of approximate knowledge of the posterior (using the previous iteration of the emulator) to prioritize regions of high posterior probability, with exploration of the full parameter space, prioritizing regions where modeling (emulator) uncertainty is high. The position in parameter space for each optimization simulation is the maximum acquisition point plus a random displacement. The size of the displacement is tuned to the 95% credible region, in order to explore the peak of the posterior, which must be characterized most accurately. A second convergence criterion is also applied, checking that the exploration term of the acquisition function tends towards zero. This indicates that the acquisition is dominated by exploitation and so converged towards the posterior peak.

We propose training simulations in the space of inference parameters ϕ , i.e., we must then map from $m_{\rm a}$ to $[\alpha, \beta, \gamma]$ and from $[T_0(z=z_i), \widetilde{\gamma}(z=z_i), u_0(z=z_i)]$ to $[H_{\rm A}, H_{\rm S}, z_{\rm rei}, T_{\rm rei}]$ to determine simulation input. For the first mapping, we use the model described in the main text and for the second, we interpolate a model using existing training data. We do not optimize in the $\tau_0(z=z_i)$ dimensions as these are sampled densely by post-processing. We used the "batch" version of the Bayesian optimization presented in Ref. [32], which adds training data simultaneously in small batches from two to five; this made more efficient use of our computational resources.

^{*} keir.rogers@utoronto.ca

[†] h.peiris@ucl.ac.uk

^[1] R. D. Peccei and H. R. Quinn, CP conservation in the presence of pseudoparticles, Phys. Rev. Lett. 38, 1440

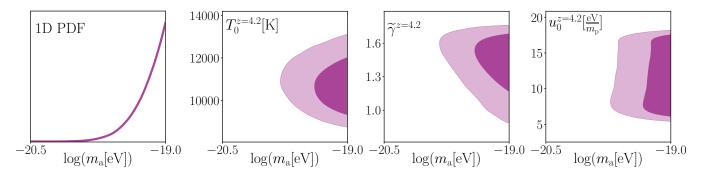


FIG. 3. A summary of our bound on the ultra-light axion dark matter mass m_a . The left panel shows the 1D marginalized posterior. Then from left to right, 2D marginalized posteriors with parameters describing the thermal state of the intergalactic medium at z=4.2: the temperature at mean cosmic density T_0 , the slope of the temperature-density relation $\tilde{\gamma}$ and the cumulative energy deposited per unit mass at the mean density u_0 . The darker and lighter shaded regions respectively indicate the 68% and 95% credible regions.

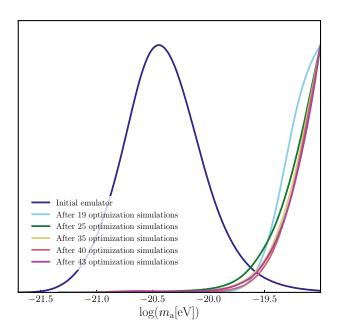


FIG. 4. A summary of the convergence test for the Bayesian-optimized emulator: the 1D marginalized posterior for the logarithm of the ULA dark matter mass $m_{\rm a}[{\rm eV}]$ at various iterations in the optimization of the emulator. Comprehensive tests of emulator convergence and cross-validation are presented in [38].

(1977).

- [2] S. Weinberg, A new light boson?, Phys. Rev. Lett. 40, 223 (1978).
- [3] F. Wilczek, Problem of strong p and t invariance in the presence of instantons, Phys. Rev. Lett. **40**, 279 (1978).
- [4] J. Preskill, M. B. Wise, and F. Wilczek, Cosmology of the invisible axion, Physics Letters B 120, 127 (1983).
- [5] L. Abbott and P. Sikivie, A cosmological bound on the invisible axion, Physics Letters B 120, 133 (1983).
- [6] M. Dine and W. Fischler, The not-so-harmless axion, Physics Letters B 120, 137 (1983).

- [7] P. Svrcek and E. Witten, Axions in string theory, Journal of High Energy Physics 2006, 051 (2006), arXiv:hep-th/0605206 [hep-th].
- [8] W. Hu, R. Barkana, and A. Gruzinov, Fuzzy Cold Dark Matter: The Wave Properties of Ultralight Particles, Phys. Rev. Lett. 85, 1158 (2000), arXiv:astroph/0003365 [astro-ph].
- [9] L. Hui, J. P. Ostriker, S. Tremaine, and E. Witten, Ultralight scalars as cosmological dark matter, Phys. Rev. D 95, 043541 (2017), arXiv:1610.08297 [astro-ph.CO].
- [10] L. Visinelli and S. Vagnozzi, Cosmological window onto the string axiverse and the supersymmetry breaking scale, Phys. Rev. D 99, 063517 (2019), arXiv:1809.06382 [hep-ph].
- [11] J. S. Bullock and M. Boylan-Kolchin, Small-Scale Challenges to the ΛCDM Paradigm, ARA&A 55, 343 (2017), arXiv:1707.04256 [astro-ph.CO].
- [12] A. Pontzen and F. Governato, Cold dark matter heats up, Nature 506, 171 (2014), arXiv:1402.1764 [astro-ph.CO].
- [13] D. Bohm, A suggested interpretation of the quantum theory in terms of "hidden" variables. i, Phys. Rev. 85, 166 (1952).
- [14] P. Mocz and S. Succi, Numerical solution of the nonlinear schrödinger equation using smoothed-particle hydrodynamics, Phys. Rev. E 91, 053304 (2015).
- [15] R. Hlozek, D. Grin, D. J. E. Marsh, and P. G. Ferreira, A search for ultralight axions using precision cosmological data, Phys. Rev. D 91, 103512 (2015), arXiv:1410.2896 [astro-ph.CO].
- [16] R. Hložek, D. J. E. Marsh, and D. Grin, Using the full power of the cosmic microwave background to probe axion dark matter, MNRAS 476, 3063 (2018), arXiv:1708.05681 [astro-ph.CO].
- [17] B. Bozek, D. J. E. Marsh, J. Silk, and R. F. G. Wyse, Galaxy UV-luminosity function and reionization constraints on axion dark matter, MNRAS 450, 209 (2015), arXiv:1409.3544 [astro-ph.CO].
- [18] R. J. Bouwens, G. D. Illingworth, P. A. Oesch, M. Trenti, I. Labbé, L. Bradley, M. Carollo, P. G. van Dokkum, V. Gonzalez, B. Holwerda, M. Franx, L. Spitler, R. Smit, and D. Magee, UV Luminosity Functions at Redshifts $z\sim 4$ to $z\sim 10$: 10,000 Galaxies from HST Legacy Fields, ApJ 803, 34 (2015), arXiv:1403.4295 [astro-

- ph.CO].
- [19] D. N. Spergel, R. Flauger, and R. Hložek, Planck data reconsidered, Phys. Rev. D 91, 023518 (2015), arXiv:1312.3313 [astro-ph.CO].
- [20] R. A. C. Croft, D. H. Weinberg, N. Katz, and L. Hernquist, Recovery of the Power Spectrum of Mass Fluctuations from Observations of the Lyα Forest, ApJ 495, 44 (1998), arXiv:astro-ph/9708018 [astro-ph].
- [21] S. S. Vogt, S. L. Allen, B. C. Bigelow, L. Bresee, B. Brown, T. Cantrall, A. Conrad, M. Couture, C. Delaney, H. W. Epps, D. Hilyard, D. F. Hilyard, E. Horn, N. Jern, D. Kanto, M. J. Keane, R. I. Kibrick, J. W. Lewis, J. Osborne, G. H. Pardeilhan, T. Pfister, T. Ricketts, L. B. Robinson, R. J. Stover, D. Tucker, J. Ward, and M. Z. Wei, HIRES: the high-resolution echelle spectrometer on the Keck 10-m Telescope, in Proc. SPIE, Society of Photo-Optical Instrumentation Engineers (SPIE) Conference Series, Vol. 2198, edited by D. L. Crawford and E. R. Craine (1994) p. 362.
- [22] G. M. Bernstein, A. E. Athey, R. Bernstein, S. M. Gunnels, D. O. Richstone, and S. A. Shectman, Volume-phase holographic spectrograph for the magellan telescopes, in Optical Spectroscopic Techniques, Remote Sensing, and Instrumentation for Atmospheric and Space Research IV, Vol. 4485 (International Society for Optics and Photonics, 2002) pp. 453–459.
- [23] H. Dekker, S. D'Odorico, A. Kaufer, B. Delabre, and H. Kotzlowski, Design, construction, and performance of UVES, the echelle spectrograph for the UT2 Kueyen Telescope at the ESO Paranal Observatory, in Proc. SPIE, Society of Photo-Optical Instrumentation Engineers (SPIE) Conference Series, Vol. 4008, edited by M. Iye and A. F. Moorwood (2000) pp. 534–545.
- [24] M. Viel, G. D. Becker, J. S. Bolton, and M. G. Haehnelt, Warm dark matter as a solution to the small scale crisis: New constraints from high redshift Lyman- α forest data, Phys. Rev. D 88, 043502 (2013), arXiv:1306.2314 [astroph.CO].
- [25] V. Iršič, M. Viel, T. A. M. Berg, V. D'Odorico, M. G. Haehnelt, S. Cristiani, G. Cupani, T.-S. Kim, S. López, S. Ellison, G. D. Becker, L. Christensen, K. D. Denney, G. Worseck, and J. S. Bolton, The Lyman α forest power spectrum from the XQ-100 Legacy Survey, MNRAS 466, 4332 (2017), arXiv:1702.01761 [astro-ph.CO].
- [26] C. Yeche, N. Palanque-Delabrouille, J. Baur, and H. du Mas des Bourboux, Constraints on neutrino masses from Lyman-alpha forest power spectrum with BOSS and XQ-100, J. Cosmology Astropart. Phys. 2017, 047 (2017), arXiv:1702.03314 [astro-ph.CO].
- [27] M. Walther, J. F. Hennawi, H. Hiss, J. Oñorbe, K.-G. Lee, A. Rorai, and J. O'Meara, A New Precision Measurement of the Small-scale Line-of-sight Power Spectrum of the Ly α Forest, ApJ **852**, 22 (2018), arXiv:1709.07354 [astro-ph.CO].
- [28] E. Boera, G. D. Becker, J. S. Bolton, and F. Nasir, Revealing Reionization with the Thermal History of the Intergalactic Medium: New Constraints from the Ly α Flux Power Spectrum, ApJ 872, 101 (2019), arXiv:1809.06980 [astro-ph.CO].
- [29] V. Iršič, M. Viel, M. G. Haehnelt, J. S. Bolton, and G. D. Becker, First Constraints on Fuzzy Dark Matter from Lyman-α Forest Data and Hydrodynamical Simulations, Phys. Rev. Lett. 119, 031302 (2017), arXiv:1703.04683 [astro-ph.CO].

- [30] E. Armengaud, N. Palanque-Delabrouille, C. Yèche, D. J. E. Marsh, and J. Baur, Constraining the mass of light bosonic dark matter using SDSS Lyman- α forest, MNRAS **471**, 4606 (2017), arXiv:1703.09126 [astroph.CO].
- [31] T. Kobayashi, R. Murgia, A. De Simone, V. Iršič, and M. Viel, Lyman-α constraints on ultralight scalar dark matter: Implications for the early and late universe, Phys. Rev. D 96, 123514 (2017), arXiv:1708.00015 [astro-ph.CO].
- [32] K. K. Rogers, H. V. Peiris, A. Pontzen, S. Bird, L. Verde, and A. Font-Ribera, Bayesian emulator optimisation for cosmology: application to the Lyman-alpha forest, J. Cosmology Astropart. Phys. 2019, 031 (2019), arXiv:1812.04631 [astro-ph.CO].
- [33] S. Bird, K. K. Rogers, H. V. Peiris, L. Verde, A. Font-Ribera, and A. Pontzen, An emulator for the Lyman-α forest, J. Cosmology Astropart. Phys. 2019, 050 (2019), arXiv:1812.04654 [astro-ph.CO].
- [34] C. E. Rasmussen, Gaussian processes in machine learning, in Summer School on Machine Learning (Springer, 2003) pp. 63–71.
- [35] H. J. Kushner, A New Method of Locating the Maximum Point of an Arbitrary Multipeak Curve in the Presence of Noise, Journal of Basic Engineering 86, 97 (1964), asmedigitalcollection.asme.org/fluidsengineering/articlepdf/86/1/97/5763745/97_1.pdf.
- [36] V. Iršič, M. Viel, M. G. Haehnelt, J. S. Bolton, S. Cristiani, G. D. Becker, V. D'Odorico, G. Cupani, T.-S. Kim, T. A. M. Berg, and others, New constraints on the freestreaming of warm dark matter from intermediate and small scale Lyman-α forest data, Phys. Rev. D 96, 023522 (2017), arXiv:1702.01764 [astro-ph.CO].
- [37] N. Palanque-Delabrouille, C. Yèche, N. Schöneberg, J. Lesgourgues, M. Walther, S. Chabanier, and E. Armengaud, Hints, neutrino bounds, and WDM constraints from SDSS DR14 Lyman-α and Planck fullsurvey data, J. Cosmology Astropart. Phys. 2020, 038 (2020), arXiv:1911.09073 [astro-ph.CO].
- [38] K. K. Rogers and H. V. Peiris, General framework for cosmological dark matter bounds using N-body simulations, arXiv e-prints, arXiv:2007.13751 (2020), arXiv:2007.13751 [astro-ph.CO].
- [39] R. Murgia, A. Merle, M. Viel, M. Totzauer, and A. Schneider, "Non-cold" dark matter at small scales: a general approach, J. Cosmology Astropart. Phys. 2017, 046 (2017), arXiv:1704.07838 [astro-ph.CO].
- [40] A. Lewis and S. Bridle, Cosmological parameters from CMB and other data: A Monte Carlo approach, Phys. Rev. D 66, 103511 (2002), arXiv:astro-ph/0205436 [astro-ph].
- [41] R. Hložek, D. J. E. Marsh, D. Grin, R. Allison, J. Dunkley, and E. Calabrese, Future CMB tests of dark matter: Ultralight axions and massive neutrinos, Phys. Rev. D 95, 123511 (2017), arXiv:1607.08208 [astro-ph.CO].
- [42] M. Nori, R. Murgia, V. Iršič, M. Baldi, and M. Viel, Lyman α forest and non-linear structure characterization in Fuzzy Dark Matter cosmologies, MNRAS 482, 3227 (2019), arXiv:1809.09619 [astro-ph.CO].
- [43] X. Li, L. Hui, and G. L. Bryan, Numerical and perturbative computations of the fuzzy dark matter model, Phys. Rev. D 99, 063509 (2019), arXiv:1810.01915 [astroph.CO].
- [44] A. Garzilli, T. Theuns, and J. Schaye, The broadening

- of Lyman- α forest absorption lines, MNRAS **450**, 1465 (2015), arXiv:1502.05715 [astro-ph.CO].
- [45] L. Hui and N. Y. Gnedin, Equation of state of the photoionized intergalactic medium, MNRAS 292, 27 (1997), arXiv:astro-ph/9612232 [astro-ph].
- [46] F. Nasir, J. S. Bolton, and G. D. Becker, Inferring the IGM thermal history during reionization with the Lyman α forest power spectrum at redshift $z \simeq 5$, MNRAS **463**, 2335 (2016), arXiv:1605.04155 [astro-ph.CO].
- [47] N. Y. Gnedin and L. Hui, Probing the Universe with the Lyalpha forest - I. Hydrodynamics of the lowdensity intergalactic medium, MNRAS 296, 44 (1998), arXiv:astro-ph/9706219 [astro-ph].
- [48] G. Kulkarni, J. F. Hennawi, J. Oñorbe, A. Rorai, and V. Springel, Characterizing the Pressure Smoothing Scale of the Intergalactic Medium, ApJ 812, 30 (2015), arXiv:1504.00366 [astro-ph.CO].
- [49] Planck Collaboration, Planck 2018 results. vi. cosmological parameters, A&A 10.1051/0004-6361/201833910 (2020).
- [50] Y. Feng, S. Bird, L. Anderson, A. Font-Ribera, and C. Pedersen, Mp-gadget/mp-gadget: A tag for getting a doi (2018).
- [51] V. Springel, N. Yoshida, and S. D. M. White, GADGET: a code for collisionless and gasdynamical cosmological simulations, New A 6, 79 (2001), arXiv:astro-ph/0003162 [astro-ph].
- [52] V. Springel, The cosmological simulation code GADGET-2, MNRAS 364, 1105 (2005), arXiv:astroph/0505010 [astro-ph].
- [53] S. Bird, FSFE: Fake Spectra Flux Extractor (2017), ascl:1710.012.
- [54] F. Haardt and P. Madau, Radiative Transfer in a Clumpy Universe. IV. New Synthesis Models of the Cosmic UV/X-Ray Background, ApJ 746, 125 (2012), arXiv:1105.2039 [astro-ph.CO].
- [55] J. Oñorbe, J. F. Hennawi, and Z. Lukić, Self-consistent Modeling of Reionization in Cosmological Hydrodynamical Simulations, ApJ 837, 106 (2017), arXiv:1607.04218 [astro-ph.CO].
- [56] D. Foreman-Mackey, D. W. Hogg, D. Lang, and J. Goodman, emcee: The MCMC Hammer, PASP 125, 306 (2013), arXiv:1202.3665 [astro-ph.IM].
- [57] M. Walther, J. Oñorbe, J. F. Hennawi, and Z. Lukić, New Constraints on IGM Thermal Evolution from the Lyα Forest Power Spectrum, ApJ 872, 13 (2019), arXiv:1808.04367 [astro-ph.CO].
- [58] R. Murgia, V. Iršič, and M. Viel, Novel constraints on noncold, nonthermal dark matter from Lyman- α forest data, Phys. Rev. D **98**, 083540 (2018), arXiv:1806.08371 [astro-ph.CO].
- [59] A. Drlica-Wagner, Y.-Y. Mao, S. Adhikari, R. Armstrong, A. Banerjee, N. Banik, K. Bechtol, S. Bird, K. K. Boddy, A. Bonaca, and others, Probing the Fundamental Nature of Dark Matter with the Large Synoptic Survey Telescope, arXiv e-prints, arXiv:1902.01055 (2019), arXiv:1902.01055 [astro-ph.CO].
- [60] E. Puchwein, F. Haardt, M. G. Haehnelt, and

- P. Madau, Consistent modelling of the meta-galactic UV background and the thermal/ionization history of the intergalactic medium, MNRAS **485**, 47 (2019), arXiv:1801.04931 [astro-ph.GA].
- [61] Planck Collaboration and others, Planck 2015 results. I. Overview of products and scientific results, A&A 594, A1 (2016), arXiv:1502.01582 [astro-ph.CO].
- [62] Planck Collaboration and others, Planck 2018 results. I. Overview and the cosmological legacy of Planck, arXiv e-prints (2018), arXiv:1807.06205 [astro-ph.CO].
- [63] A. Arvanitaki and S. Dubovsky, Exploring the string axiverse with precision black hole physics, Phys. Rev. D 83, 044026 (2011), arXiv:1004.3558 [hep-th].
- [64] M. J. Stott and D. J. E. Marsh, Black hole spin constraints on the mass spectrum and number of axionlike fields, Phys. Rev. D 98, 083006 (2018), arXiv:1805.02016 [hep-ph].
- [65] K. Schutz, Subhalo mass function and ultralight bosonic dark matter, Phys. Rev. D 101, 123026 (2020), arXiv:2001.05503 [astro-ph.CO].
- [66] F. B. Davies and S. R. Furlanetto, Large fluctuations in the hydrogen-ionizing background and mean free path following the epoch of reionization, MNRAS 460, 1328 (2016), arXiv:1509.07131 [astro-ph.CO].
- [67] J. Oñorbe, F. B. Davies, Lukić, Z. , J. F. Hennawi, and D. Sorini, Inhomogeneous reionization models in cosmological hydrodynamical simulations, MNRAS 486, 4075 (2019), arXiv:1810.11683 [astro-ph.CO].
- [68] T. Suarez and A. Pontzen, Large-scale fluctuations in the cosmic ionizing background: the impact of beamed source emission, Mon. Not. Roy. Astron. Soc. 472, 2643 (2017), arXiv:1706.02716 [astro-ph.CO].
- [69] X. Wu, M. McQuinn, R. Kannan, A. D'Aloisio, S. Bird, F. Marinacci, R. Davé, and L. Hernquist, Imprints of temperature fluctuations on the z ~ 5 Lyman-α forest: a view from radiation-hydrodynamic simulations of reionization, MNRAS 490, 3177 (2019), arXiv:1907.04860 [astro-ph.CO].
- [70] DESI Collaboration and others, The DESI Experiment Part I: Science, Targeting, and Survey Design, arXiv eprints (2016), arXiv:1611.00036 [astro-ph.IM].
- [71] DESI Collaboration and others, The DESI Experiment Part II: Instrument Design, arXiv e-prints (2016), arXiv:1611.00037 [astro-ph.IM].
- [72] D. D. Cox and S. John, Sdo: A statistical method for global optimization, in in Multidisciplinary Design Optimization: State-of-the-Art (1997) pp. 315–329.
- [73] P. Auer, Using confidence bounds for exploitationexploration trade-offs, Journal of Machine Learning Research 3, 397 (2002).
- [74] P. Auer, N. Cesa-Bianchi, and P. Fischer, Finite-time analysis of the multiarmed bandit problem, Machine learning 47, 235 (2002).
- [75] V. Dani, T. P. Hayes, and S. M. Kakade, Stochastic linear optimization under bandit feedback, 21st Annual Conference on Learning Theory (2008).