An invitation to sequential Monte Carlo samplers

Chenguang Dai¹, Jeremy Heng², Pierre E. Jacob *², and Nick Whiteley³

¹Citadel Securities ²ESSEC Business School, Singapore ³School of Mathematics, University of Bristol, UK

Abstract

Statisticians often use Monte Carlo methods to approximate probability distributions, primarily with Markov chain Monte Carlo and importance sampling. Sequential Monte Carlo samplers are a class of algorithms that combine both techniques to approximate distributions of interest and their normalizing constants. These samplers originate from particle filtering for state space models and have become general and scalable sampling techniques. This article describes sequential Monte Carlo samplers and their possible implementations, arguing that they remain under-used in statistics, despite their ability to perform sequential inference and to leverage parallel processing resources among other potential benefits.

1 Introduction

Motivation. The numerical approximation of probability distributions is ubiquitous in statistics, whether it concerns the distribution of a test statistic, or conditional distributions of parameters and latent variables given observed variables. Monte Carlo methods, originally developed in physics to compute specific expectations of interest, have become fundamental in data analysis. The complexity of distributions encountered in the practice of statistics has increased, and the study of Monte Carlo methods to approximate them has become more formal. Meanwhile, the context surrounding the development of numerical methods has changed, with computation becoming more parallel, users becoming accustomed to stochastic as opposed to deterministic calculations, increasing interest in quantifying Monte Carlo errors, and a wider availability of modifiable software packages.

In this fast-changing landscape, it can be difficult for the non-specialist to keep track of important developments in Monte Carlo methods. This article shines some light on *Sequential Monte Carlo samplers*, imported from the signal processing literature to statistics in the early 2000s (Chopin 2002, Del Moral et al. 2006). These algorithms provide a generic approach to sample from probability distributions, can scale well with the dimension of the state space, provide estimates

^{*}Corresponding author: pierre.jacob@essec.edu

of the associated normalizing constants, are well-adapted to sequential settings and are largely amenable to parallel computing.

We first recall Markov chain Monte Carlo (MCMC, Robert & Casella 2011, Dunson & Johndrow 2020) and importance sampling (IS, Chapter 9, Owen 2013) techniques and highlight some of their limitations. Throughout the article we consider the task of sampling from a target distribution $\pi(dx) = \gamma(x) dx/Z$ defined on a measurable space (X, \mathscr{X}), with unnormalized density $x \mapsto \gamma(x)$ and unknown normalizing constant $Z = \int_{\mathsf{X}} \gamma(x) dx$, that we might also want to approximate.

MCMC. Given a π -invariant Markov transition kernel M, an MCMC method generates a Markov chain $(x_t)_{t\geq 0}$ by sampling x_0 from an initial distribution π_0 and iteratively sampling the next state x_t given x_{t-1} from $M(x_{t-1},\cdot)$. After discarding an initial portion of the trajectory as "burn-in", the subsequent T states form an empirical approximation $T^{-1}\sum_{t=1}^{T} \delta_{x_t}(\cdot)$ of the target distribution π converging as $T \to \infty$ (Nummelin 2002). Although immensely successful (Diaconis 2009), MCMC methods suffer from serious limitations: their iterative nature prevents straightforward parallelization; tuning the Markov transition kernels to achieve a satisfactory efficiency might be time-consuming; and the estimation of the normalizing constant Z from MCMC runs alone is difficult.

Motivated by these considerations, a number of more elaborate algorithms, or "meta-algorithms", emerged in the 1990s, such as parallel tempering (Geyer 1991) where intermediate distributions of varying complexity are introduced between π_0 and π , and Markov chains targeting these distributions regularly exchange their states. The introduction of a path of distributions also appeared in techniques specifically designed to estimate Z, known as bridge sampling and path sampling (Chen & Shao 1997, Gelman & Meng 1998).

Importance sampling. IS is a method to approximate π and Z using samples from another distribution π_0 . Denoting N independent samples from π_0 by $(x^n)_{n\in[N]}$, IS assigns weights computed as $w^n = \gamma(x^n)/\pi_0(x^n)$ for each $n \in [N] = \{1, \ldots, N\}$. This provides the estimator $Z^N = N^{-1} \sum_{n=1}^N w^n$ and the weighted empirical measure $(NZ^N)^{-1} \sum_{n=1}^N w^n \delta_{x^n}(\cdot)$ that converge to Z and π as $N \to \infty$ under assumptions on the ratio of densities $\pi(x)/\pi_0(x)$ (Owen 2013). The method is amenable to parallel computation but its naive implementation can fail spectacularly when π_0 and π are far apart (Agapiou et al. 2017, Chatterjee & Diaconis 2018). This motivated the introduction of "bridging" distributions between π_0 and π and the combination of these intermediate distributions with MCMC moves was proposed in Annealed Importance Sampling (Neal 2001), see also Jarzynski (1997). These works are predecessors to sequential Monte Carlo samplers.

Particle filters. State space models are a flexible way of analyzing time series, where each observation is associated with a latent variable, and these latent variables form a Markov chain. In that context, importance sampling forms the basis of particle filters (Gordon et al. 1993, Kong et al. 1994), developed for sequential state inference where the target π_t at step t is the distribution of the t-th latent variable given observations available up to time t. Particle filters employ Monte Carlo principles that generalize Kalman filters to non-linear, non-Gaussian state

space models. Many variants have been put forward to deal with state space models of various complexities (Cappé et al. 2007, Chopin & Papaspiliopoulos 2020), for example with the addition of MCMC moves at each step (Gilks & Berzuini 2001).

SMCS. By the late 1990s, various Monte Carlo algorithms incorporated ideas from both importance sampling and MCMC, and the introduction of intermediate distributions was already familiar. There were concurrent efforts to generalize particle filters to a much wider class of problems arising in statistics, under the name of Iterated Batch Importance Sampling (Chopin 2002) and SMC samplers (SMCS, Del Moral et al. 2006). To avoid confusion with particle filters, we refer to SMC samplers as SMCS and we view them as a generic alternative to MCMC and IS for the approximation of π and Z. SMCS share the general structure of particle filters and we elaborate further on the links in the appendices.

SMCS are designed to approximate an arbitrary sequence of target distributions of fixed dimension, that recovers the desired distribution π as its last element, and estimates of Z are obtained as by-products. SMCS involve sequences of bridging distributions or "paths", as in path sampling and parallel tempering. Specifically, SMCS generate a system of N samples, termed particles, that evolve through MCMC moves and importance weights, and interact through resampling steps. A schematic description of SMCS is provided in Figure 1. The benefits of SMCS include the estimation of Z, the ability to adaptively tune MCMC kernels, a large amenability to parallel computing, and improved accuracy relative to plain or annealed IS.

Objectives and outline. We aim to provide an accessible guide with useful references on SMCS for statisticians. We do not assume familiarity with particle filters. Our presentation is self-contained, complementing Chapter 17 of Chopin & Papaspiliopoulos (2020) with updated pointers to some of the most significant advances. Section 2 describes SMCS and possible instantiations. As SMCS involve IS steps, and since the performance of one step of IS tends to deteriorate with the dimension, we provide in Section 3 a clarification of the role of bridging distributions. In Section 4 we present methodological consequences of the fact that SMCS generate interacting particle systems (Del Moral 2004, 2013), and not trajectories of Markov chains as in MCMC. We underline how parallel computers can be employed and how the approximation error can be quantified. In Section 5 we illustrate how SMCS translate into algorithms of practical importance in statistics using simple examples, and Section 6 concludes.

2 What are sequential Monte Carlo samplers?

We follow Del Moral et al. (2006), and describe the required specification of paths, of forward and backward Markov transition kernels and of various algorithmic components. As we will see, many of these choices can be implicitly or adaptively made.

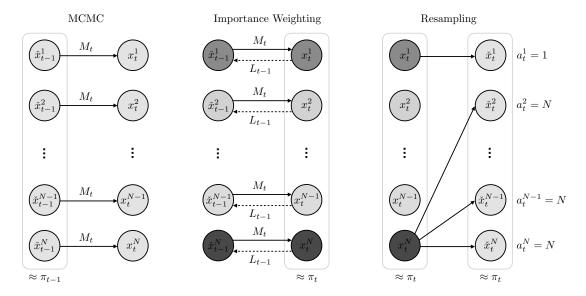


Figure 1: The three steps of SMCS. Particles $(\check{x}_{t-1}^n)_{n\in[N]}$ approximating π_{t-1} evolve separately according to an MCMC kernel M_t (left). To approximate π_t , each pair $(\check{x}_{t-1}^n, x_t^n)$ is assigned an importance weight $w_t(\check{x}_{t-1}^n, x_t^n)$, which depends on a backward kernel L_{t-1} (middle). The size of weights is depicted by the shade of grey. Equally weighted particles are then obtained by sampling from the particles according to their weights (right).

2.1 Algorithmic description

A generic, non-adaptive sequential Monte Carlo sampler is described in Algorithm 2.1. As input, a sequence of T+1 distributions π_0, \ldots, π_T is introduced, with each $\pi_t(dx) = \gamma_t(x) dx/Z_t$ defined on the same space (X, \mathcal{X}) , where $\gamma_t(x)$ denotes an unnormalized density, and $Z_t = \int_X \gamma_t(x) dx$ a normalizing constant (with $Z_0 = 1$). We assume that we can sample from π_0 to initialize the algorithm (see Step 1(a)) and that the terminal distribution π_T is precisely the target distribution π .

Next we introduce two sequences of Markov kernels. In the sequence $(M_t)_{t \in [T]}$ of "forward" kernels, each M_t is designed to leave π_t invariant, at least approximately. The forward kernel M_t is used to sample x_t given x_{t-1} at the t-th step of the algorithm (see Step 2(b) and left of Figure 1). At this stage, one could imagine an importance sampling step with the proposed x_t to approximate π_t . However, for most choices of M_t , the marginal density of the proposed state $q_t(x_t) = \int_{\mathsf{X}} \pi_{t-1}(dx_{t-1}) M_t(x_{t-1}, x_t)$ would be intractable, and importance weights could not be computed. To circumvent this issue, the key idea is to define an importance sampling step on the space of (x_{t-1}, x_t) , by introducing the sequence $(L_{t-1})_{t \in [T]}$ of "backward" kernels (Neal 2001) (see Step 2(c) and middle of Figure 1). Defining the proposal $\pi_{t-1}(dx_{t-1})M_t(x_{t-1}, dx_t)$ and the target $\pi_t(dx_t)L_{t-1}(x_t, dx_{t-1})$ on the joint space, the weight function

$$w_t(x_{t-1}, x_t) = \frac{\gamma_t(x_t) L_{t-1}(x_t, x_{t-1})}{\gamma_{t-1}(x_{t-1}) M_t(x_{t-1}, x_t)}$$
(2.1)

can be made tractable even if the marginal distribution of x_t is intractable and even if M_t has an

intractable transition density, by choosing L_{t-1} appropriately. Indeed the backward kernel L_{t-1} is introduced specifically so that the importance weight in (2.1) achieves a practical compromise between ease of numerical evaluation and variance. The joint target $\pi_t(dx_t)L_{t-1}(x_t,dx_{t-1})$ admits π_t as marginal on x_t , for any choice of backward kernel L_{t-1} , therefore (2.1) provides a valid importance weight. As described in Del Moral et al. (Section 3.3, 2006), given π_{t-1} , π_t , and M_t , one should ideally select L_{t-1} to keep the variance of $w_t(x_{t-1}, x_t)$ under the joint proposal $\pi_{t-1}(dx_{t-1})M_t(x_{t-1}, dx_t)$ small. Minimal variance is attained by $L_{t-1}(x_t, x_{t-1}) = \pi_{t-1}(x_{t-1})M_t(x_{t-1}, x_t)/q_t(x_t)$, the backward transition under the joint proposal, that reduces to having $w_t(x_{t-1}, x_t) = \gamma_t(x_t)/q_t(x_t)$, which, again, would be typically intractable. In other words tractability of importance sampling through operating on the joint space of (x_{t-1}, x_t) comes with an increase of variance.

Overall, the algorithm propagates N particles $x_t^{1:N} = (x_t^1, \dots, x_t^N)$ using the forward kernels (M_t) , and assigns to the particles some weights that depend on (π_t) , (M_t) and (L_{t-1}) . The above reasoning could be carried out recursively and the final weights would be obtained as the product over time of the weights computed at each time step (Neal 2001). One might then worry about the variance of the weights after T steps. The resampling step (see Step 2(a) and right of Figure 1) helps to mitigate this issue. According to the magnitude of their weights, some particles are discarded and others duplicated, maintaining a fixed population size of N. Resampling involves a distribution $r(\cdot|w^{1:N})$ of ancestor indices $a^{1:N}$ in $[N]^N$, parametrized by a vector $w^{1:N}$ of probabilities. The simplest resampling scheme is called multinomial resampling (Gordon et al. 1993), where $a^{1:N}$ are independent Categorical variables on [N] with probabilities $w^{1:N}$. At step t of the algorithm, N particles are obtained by propagating particles with indices $(a_{t-1}^n)_{n\in[N]}$ generated from $r(\cdot|w_{t-1}^{1:N})$. Gerber et al. (2019) provide recent discussions on resampling schemes, Whiteley et al. (2016) study the stabilizing effect of resampling, and Gerber & Chopin (2015) consider the use of quasi-random numbers. One could resample a different number of particles N_t at each step t, and the optimal allocation of these numbers is discussed in Lee & Whiteley (2018). Resampling is the key difference between Annealed Importance Sampling (Neal 2001) and SMCS, and we recover the former by omitting the resampling steps, i.e. $\check{x}_{t-1}^n = x_{t-1}^n$ in Step 2(a). Resampling makes the SMCS output non-differentiable with respect to the input, which has motivated works such as Corenflos et al. (2021).

The output of SMCS includes weighted particles $(w_t^n, x_t^n)_{n \in [N]}$ approximating π_t , in the sense that $\pi_t^N(\varphi) = \sum_{n \in [N]} w_t^n \varphi(x_t^n)$ converges to $\pi_t(\varphi) = \int_{\mathsf{X}} \varphi(x_t) \pi_t(dx_t)$, for suitable $\varphi : \mathsf{X} \to \mathbb{R}$, as $N \to \infty$. Another output of the algorithm is an unbiased and consistent normalizing constant estimator Z_t^N , computed using the unnormalized weights.

2.2 Paths of distributions

The initial distribution $\pi_0(dx) = \gamma_0(x)dx/Z_0$ and target distribution $\pi(dx) = \gamma(x)dx/Z$ are considered inputs of the problem. We consider the choice of a path $\pi_t(dx) = \gamma_t(x)dx/Z_t$ for $t \in [T]$, where the number of distributions T can be user-specified or determined adaptively (see Section 2.4).

Algorithm 2.1 Sequential Monte Carlo sampler

Input: sequence of distributions (π_t) , forward Markov kernels (M_t) , backward Markov kernels (L_t) , resampling distribution $r(\cdot|w^{1:N})$ on $[N]^N$ where $w^{1:N}$ is an N-vector of probabilities.

- 1. Initialization.
 - (a) Sample particle x_0^n from $\pi_0(\cdot)$ for $n \in [N]$ independently.
 - (b) Set $w_0^n = N^{-1}$ for $n \in [N]$.
- 2. For $t \in [T]$, iterate the following steps.
 - (a) Sample ancestor indices $(a_{t-1}^n)_{n\in[N]}$ from $r(\cdot|w_{t-1}^{1:N})$, and define $\check{x}_{t-1}^n=x_{t-1}^{a_{t-1}^n}$ for $n\in[N]$.
 - (b) Sample particle $x_t^n \sim M_t(\check{x}_{t-1}^n, \cdot)$ for $n \in [N]$.
 - (c) Compute weights $w_t(\check{x}^n_{t-1}, x^n_t) = \frac{\gamma_t(x^n_t)L_{t-1}(x^n_t, \check{x}^n_{t-1})}{\gamma_{t-1}(\check{x}^n_{t-1})M_t(\check{x}^n_{t-1}, x^n_t)}$ for $n \in [N]$, and set $w^n_t \propto w_t(\check{x}^n_{t-1}, x^n_t)$ such that $\sum_{n \in [N]} w^n_t = 1$.

Output: weighted particles $(w_t^n, x_t^n)_{n \in [N]}$ approximating π_t , and estimator $Z_t^N = \prod_{s=1}^t N^{-1} \sum_{n \in [N]} w_s(\check{x}_{s-1}^n, x_s^n)$ of Z_t for $t \in [T]$.

Geometric path. A popular choice is the geometric path

$$\gamma_t(x) = \gamma_0(x)^{1-\lambda_t} \gamma(x)^{\lambda_t}, \qquad (2.2)$$

defined by a sequence $0 = \lambda_0 < \lambda_1 < \cdots < \lambda_T = 1$, often referred to as inverse temperatures (Kirkpatrick et al. 1983). The unnormalized density $\gamma_t(x)$ and its gradient can be evaluated pointwise if it is possible to evaluate $\gamma_0(x)$ and $\gamma(x)$ and their gradients. If π_0 is a proper prior and π the posterior distribution, then the geometric path corresponds to raising the likelihood to a power. There could be statistical reasons to consider the resulting "tempered" posteriors, for example see Holmes & Walker (2017) and references therein. A run of SMCS using (2.2) provides approximations of tempered posteriors over a desired sequence of exponents. Geometric paths can be generalized into q-paths, where the geometric mean in (2.2) is replaced by a power mean (Whitfield et al. 2002); see Syed et al. (2021) in the context of parallel tempering.

Path of partial posteriors. In the Bayesian setting, with a prior distribution $\pi_0(dx) = p(dx)$ and the target distribution $\pi(dx) = p(dx|y_{1:T})$ defined as the posterior based on observations $y_{1:T} = (y_1, \ldots, y_T)$, Chopin (2002) proposed SMCS, then termed Iterated Batch Importance Sampling, applied to the sequence of "partial posteriors" $\pi_t(dx) = p(dx|y_{1:t})$ for $t \in [T]$. The procedure provides a richer analysis compared to the approximation of $p(dx|y_{1:T})$ alone, helping one to visualize how the posterior distribution and the marginal likelihood evolve as data points are assimilated. Concepts such as Bayesian updating, sequential analysis and coherency are often presented as central in Bayesian theory (e.g. Section 2.4.4 of Bernardo & Smith (2009) or Hooten et al. (2019)), and yet it is common in applied Bayesian analysis to examine only the posterior distribution given all the data. SMCS on the path of partial posteriors enable the

consideration of the dynamics of Bayesian inference, as will be illustrated in Section 5. This path is also key to the assessment of sequential predictive performance, such as with the Hyvärinen score (Dawid & Musio 2015, Shao et al. 2019), and plays a special role in Bayesian sequential experimental design (Drovandi et al. 2014, Cuturi et al. 2020). The path of partial posteriors is particularly appealing for time series, and when combined with particle filters for non-linear state space models, the technique is known as SMC² (Chopin et al. 2013, Fulop & Li 2013).

Improved performance can be obtained by introducing a geometric path between successive partial posteriors. In the presence of improper priors, the initial distribution cannot be set as the prior. As an alternative, one can start the algorithm using a geometric path between some proper distribution and the posterior distribution given enough observations for it to be proper.

Path of truncated distributions. In rare event estimation, the task is to approximate the probability of a set $A \in \mathscr{X}$ under a distribution $\mu(dx) = \mu(x)dx$ defined on (X,\mathscr{X}) . Following Cérou et al. (2012), we consider sets $A = \{x \in \mathsf{X} : \Phi(x) \ge \ell\}$ for a function $\Phi : \mathsf{X} \to \mathbb{R}$ and a level $\ell \in \mathbb{R}$. We can define

$$\gamma_t(x) = \mu(x) \mathbb{I}_{A(\ell_t)}(x), \tag{2.3}$$

where $-\infty = \ell_0 < \ell_1 < \ldots < \ell_T = \ell$ is a sequence of levels, and $\mathbb{I}_{A(l)}(x)$ denotes the indicator function on the set $A(l) = \{x \in \mathsf{X} : \Phi(x) \geq l\}$. This defines a path of distributions that gradually truncates $\pi_0(dx) = \mu(dx)$ to $\pi(dx) = \mu(dx)\mathbb{I}_A(x)/Z$, whose normalizing constant $Z = \mu(A)$ is the probability of interest.

In the Bayesian setup where π_0 and π denote a (proper) prior and posterior, respectively, nested sampling (Skilling 2006) represents the marginal likelihood as $Z = \int_0^\infty \pi_0(A(l))dl$ with A(l) defined by level sets of the likelihood function $\Phi(x) = \gamma(x)/\gamma_0(x)$. This identity is leveraged by Salomone et al. (2018) to apply SMCS with the path (2.3). Approximate Bayesian computation provides another setting where a sequence of truncated distributions, indexed by a "tolerance" parameter, can be estimated by SMCS (Sisson et al. 2007, Del Moral et al. 2012).

Path of least coding effort. In anticipation of the choice of forward Markov kernels (M_t) , we might want to introduce a path of distributions such that the associated Markov kernels are readily available. One might already have an MCMC algorithm that targets π , for example a Gibbs sampler that exploits specific aspects of π . To reduce implementation effort, we can then introduce a path (π_t) designed so that only slight modifications to that MCMC algorithm are required. For example the implementation of Langevin or Hamiltonian Monte Carlo to target any distribution on the geometric path requires minimal modifications relative to the original target π .

Another example can be found in Rischard et al. (2018), in the context of logistic regression. Assuming a Normal prior on the regression coefficients, the Pólya–Gamma Gibbs (PGG) sampler of Polson et al. (2013) can be employed to target the posterior distribution, for any matrix of covariates x and binary outcome vector y. We can introduce a path of posterior distributions π_t corresponding to the use of scaled covariates $\lambda_t x$ instead of x, with $\lambda_t \in [0,1]$. The appeal is that the same implementation of PGG, given inputs $\lambda_t x$ and y, provides a forward kernel M_t

for each distribution π_t . A similar approach was considered for probit regressions in Del Moral et al. (2007).

There is much freedom in the choice of paths, so that various settings and goals can be accommodated. Sequences of distributions can be further generalized to sets of distributions indexed by trees, with applications to Bayesian hierarchical models in Lindsten et al. (2017).

2.3 Forward and backward Markov kernels

Given a path (π_t) , the SMCS user must select forward and backward kernels, (M_t) and (L_t) . In view of Algorithm 2.1, one must be able to sample from $M_t(x_{t-1}, \cdot)$ and to evaluate $w_t(x_{t-1}, x_t)$ in (2.1). We would set $M_t(x_{t-1}, dx_t) = \pi_t(dx_t)$ if perfect samples from π_t could be obtained, and by defining $L_{t-1}(x_t, dx_{t-1}) = \pi_{t-1}(dx_{t-1})$ the weight would simplify to Z_t/Z_{t-1} , leading to an estimator of Z_t with zero variance. This section presents more practical choices.

Exact MCMC moves. We can exploit the vast literature on MCMC to design M_t as a π_t -invariant kernel. Although such choices typically do not admit tractable transition densities, the weight in (2.1) can be tractable if the backward kernel L_{t-1} is chosen judiciously. Following Jarzynski (1997), Neal (2001), L_{t-1} can be selected as the time reversal of M_t , i.e. $L_{t-1}(x_t, x_{t-1}) = \pi_t(x_{t-1})M_t(x_{t-1}, x_t)/\pi_t(x_t)$, leading to the weight $\gamma_t(x_{t-1})/\gamma_{t-1}(x_{t-1})$. When the distributions π_{t-1} and π_t are close, the time reversal provides an approximation of the backward transition $L_{t-1}(x_t, x_{t-1}) = \pi_{t-1}(x_{t-1})M_t(x_{t-1}, x_t)/q_t(x_t)$ yielding minimal variance. Del Moral et al. (2006, Section 3.3) provide more discussions on the choice of (L_t) given (M_t) .

SMCS can also accommodate kernels M_t that are not π_t -invariant, while preserving consistency of SMC estimates. We provide an example that shows how to remove time-discretization biases without resorting to Metropolis–Rosenbluth–Teller–Hastings corrections.

Unadjusted Langevin moves. For problems on $X = \mathbb{R}^d$, we can select forward kernels based on the unadjusted Langevin algorithm (ULA, Grenander & Miller 1994):

$$M_t(x_{t-1}, dx_t) = \mathcal{N}\left(x_t; x_{t-1} + \frac{\varepsilon}{2}\Omega\nabla\log\pi_t(x_{t-1}), \varepsilon\Omega\right) dx_t, \tag{2.4}$$

where $z \mapsto \mathcal{N}(z; \mu, \Sigma)$ denotes the density of a Normal distribution with mean vector μ and covariance matrix Σ , $\varepsilon > 0$ denotes a step size, and $\Omega \in \mathbb{R}^{d \times d}$ is a positive definite preconditioning matrix. In general the ULA transition does not leave π_t invariant for any $\varepsilon > 0$. When an acceptance correction step is added to enforce π_t -invariance, the resulting method is known as the Metropolis-adjusted Langevin algorithm (MALA). In SMCS one can account for the time-discretization using importance sampling instead. The reversibility of the underlying continuous-time Langevin diffusion suggests the choice $L_{t-1}(x_t, dx_{t-1}) = M_t(x_t, dx_{t-1})$ for sufficiently small ε (Nilmeier et al. 2011). With these choices, the weight (2.1) is tractable, and approaches $\gamma_t(x_{t-1})/\gamma_{t-1}(x_{t-1})$ as $\varepsilon \to 0$. The tractability of ULA kernels as an alternative to MALA kernels within SMCS was exploited in the controlled sequential Monte Carlo approach (Heng et al. 2020), which optimizes over the path of distributions (π_t) and forward kernels (M_t) to

improve performance, and in the Schrödinger bridge sampler (Bernton et al. 2019) that fixes (π_t) and optimizes over (M_t) and (L_{t-1}) for similar purposes. As an alternative, the appendices describe the use of unadjusted Hamiltonian Monte Carlo (HMC) moves within SMCS. One can also design the forward kernel M_t as a deterministic map that transports π_{t-1} to π_t , and choose the backward kernel L_{t-1} as the inverse map (Vaikuntanathan & Jarzynski 2008, Heng et al. 2021, Everitt et al. 2020, Arbel et al. 2021, Matthews et al. 2022).

Tuning parameters. Having chosen Markov kernels, there might be some algorithmic parameters to tune. Firstly, it is often worthwhile to iterate the chosen Markov kernel more than once at each step of SMCS. For π_t -invariant forward kernels with time reversals as backward kernels, iterating the forward kernel can be done without modification of the weights. For unadjusted kernels additional care might be required. When we iterate MCMC moves, or when we perform moves that involve intermediate steps such as HMC, it can be advantageous to exploit all intermediate samples (Dau & Chopin 2022); see also the appendices.

Each Markov kernel may further depend on parameters such as step sizes, or preconditioning matrices. An appealing specificity of SMCS, relative to classical MCMC, is that approximations of the previous and current bridging distributions are available and can be used to inform the choice of parameters. For example one can select Ω as the estimated covariance of bridging distributions for random walk or MALA moves (Chopin 2002). Fearnhead & Taylor (2013) offer a generic recipe to automate such tuning procedures. Kostov (2006), Buchholz et al. (2020) consider specifically HMC kernels, and Schäfer & Chopin (2013), South et al. (2019) discuss strategies to adapt independent proposals on discrete and continuous spaces. While these adaptation rules will not affect consistency properties of SMCS as $N \to \infty$ (Beskos et al. 2016), they may not preserve the unbiasedness property of normalizing constant estimators. When this unbiasedness matters, for example in particle MCMC methods as in Section 4.2, one can run an adaptive SMCS, record the obtained tuning parameters and run a second, non-adaptive sampler, for an approximate two-fold increase in computing cost.

2.4 Progressing through a path of distributions

The user also needs to address the choice of the number of distributions T and of the particular distributions π_t along a given path. In the case of a geometric path (2.2), one needs a specific choice of inverse temperatures $(\lambda_t)_{t\in[T]}$. We could simply pre-specify T and select $\lambda_t=(t/T)^p$ for $t\in[T]$ and some exponent p>0, informed by preliminary runs. The following describes a common procedure that specifies T and $(\lambda_t)_{t\in[T]}$ adaptively. For clarity, we consider only the setting where the forward kernel M_t is π_t -invariant and the backward kernel L_{t-1} is its time reversal, leading to the weight

$$w_t(x_{t-1}) = \frac{\gamma_t(x_{t-1})}{\gamma_{t-1}(x_{t-1})} = \frac{\gamma(x_{t-1})}{\gamma_0(x_{t-1})}^{\lambda_t - \lambda_{t-1}}.$$
 (2.5)

As particle weights do not depend on their states at step t in this setting, one can perform weighting (Step 2(c)) and resampling (Step 2(a)) before applying Markov moves (Step 2(b))

to promote sample diversity in Algorithm 2.1. Equation (2.5) can be seen as an importance weight targeting π_t using proposed samples from π_{t-1} . Suppose π_{t-1} has been determined by some $\lambda_{t-1} \in [0,1)$ and we seek $\lambda_t \in (\lambda_{t-1},1]$ so that π_t can be well-approximated by π_{t-1} through importance sampling. We can control the performance by keeping the χ^2 -divergence small (Agapiou et al. 2017), where

$$\chi^{2}(\pi_{t}|\pi_{t-1}) = \int_{\mathsf{X}} \left(\frac{\pi_{t}(x)}{\pi_{t-1}(x)} - 1\right)^{2} \pi_{t-1}(dx) = \frac{\int_{\mathsf{X}} w_{t}(x)^{2} \pi_{t-1}(dx)}{\left(\int_{\mathsf{X}} w_{t}(x) \pi_{t-1}(dx)\right)^{2}} - 1. \tag{2.6}$$

Instead of fixing $\chi^2(\pi_t|\pi_{t-1})$ to a desired level, it is more convenient to work with $\varrho_t(\lambda_t) = (1 + \chi^2(\pi_t|\pi_{t-1}))^{-1}$ as this quantity takes values in [0, 1]. Given samples $(x_{t-1}^n)_{n \in [N]}$ approximating π_{t-1} , an approximation of $\varrho_t(\lambda_t)$ is given by $\hat{\varrho}_t(\lambda_t) = \mathrm{ESS}_t(\lambda_t)/N$, where

$$ESS_{t}(\lambda_{t}) = \frac{\left(\sum_{n=1}^{N} w_{t}(x_{t-1}^{n})\right)^{2}}{\sum_{n=1}^{N} w_{t}(x_{t-1}^{n})^{2}} = \frac{\left(\sum_{n=1}^{N} (\gamma/\gamma_{0})(x_{t-1}^{n})^{\lambda_{t}-\lambda_{t-1}}\right)^{2}}{\sum_{n=1}^{N} (\gamma/\gamma_{0})(x_{t-1}^{n})^{2(\lambda_{t}-\lambda_{t-1})}}.$$
(2.7)

This effective sample size (ESS) (Kong et al. 1994) takes values in [1, N], achieving the lower bound when one sample holds all the weight and the upper bound when all samples have equal weights.

If $\hat{\varrho}_t(1)$ is greater than a pre-specified threshold $\kappa \in (0,1)$, we set $\lambda_t = 1$. Otherwise, we can solve for $\lambda_t \in (\lambda_{t-1}, 1)$ such that $\hat{\varrho}_t(\lambda_t)$ is equal to κ (Jasra et al. 2011). As this enforces the χ^2 -divergence between successive distributions to be approximately $\delta = \kappa^{-1} - 1$ in the large N regime, higher thresholds lead to more bridging distributions T. The search for λ_t can be implemented using the bisection method on the interval $[\lambda_{t-1}, 1]$ as the function $\hat{\varrho}_t(\lambda_t)$ is strictly decreasing (Beskos et al. 2016, Lemma 3.1). The cost of this procedure is negligible as evaluations of (2.7) are inexpensive once $(\gamma/\gamma_0)(x_{t-1}^n)$ have been pre-computed. Note that when the path is fixed, adaptively resampling whenever the ESS falls below a threshold does not alter unbiasedness (Whiteley et al. 2016).

Modifications and alternatives to the ESS criterion are proposed in Cornebise et al. (2008), Zhou et al. (2016), Huggins & Roy (2019), and can be used to select intermediate distributions. An alternative method to determine (λ_t) adaptively is described in Nguyen et al. (2015). In any case, starting with a fixed or an adaptive schedule, we can re-run SMCS with additional intermediate steps to improve performance without necessarily increasing the number of particles, as mentioned in Section 4.2 and the appendices.

3 Effect of bridging distributions

3.1 The curse of dimension for importance sampling

The cost of IS estimators is related to the discrepancy between the proposal and target distributions, as measured by the χ^2 or KL divergence (Agapiou et al. 2017, Chatterjee & Diaconis 2018). For example, the number of samples needed for an estimator of Z to achieve a given

variance is proportional to that χ^2 -divergence. As the dimension $d \in \mathbb{N}$ of X grows, the χ^2 and KL divergences between π_0 and π would often increase exponentially with d. Since each step of SMCS involves importance sampling, concerns about their performance in high dimension are understandable. Remarkably, SMCS can deliver reliable estimates for problems in high dimension; see e.g. the applications to inverse problems in Kantas et al. (2014), and to spatio-temporal models in Naesseth et al. (2015). We propose simple elements to explain this operational success.

3.2 Variance of the normalizing constant estimator

We focus on the geometric path (2.2), forward π_t -invariant kernels (M_t) , and backward kernels (L_t) taken as their time reversals. We consider the variance of the normalizing constant estimator

$$Z_T^N = \prod_{t=1}^T \frac{1}{N} \sum_{n=1}^N w_t(X_{t-1}^n), \tag{3.1}$$

produced by the modification of Algorithm 2.1 described in Section 2.4 to promote sample diversity. Cérou et al. (2011) established a formula for this estimator's non-asymptotic variance in the setting of Feynman–Kac formulae. Our first step is to make a simplifying assumption that allows us to capture some of the essence of Cérou et al. (2011) with only simple calculations.

Assumption 3.1. For all $t \in [T]$, the forward kernel is perfect: $M_t(x_{t-1}, dx_t) = \pi_t(dx_t)$.

Our priority here is exposition rather than realism, but in practice if M_t is taken as multiple iterations of an ergodic kernel targeting π_t , then Assumption 3.1 essentially holds if the number of iterates is large enough. Using the unbiased property of Z_T^N and the identity $Z = \prod_{t=1}^T Z_t/Z_{t-1} = \prod_{t=1}^T \{\int_X w_t(x_{t-1})\pi_{t-1}(dx_{t-1})\}$, a calculation shows that

$$\operatorname{Var}\left[\frac{Z_T^N}{Z}\right] = \prod_{t=1}^T \left[1 + \frac{\chi^2(\pi_t | \pi_{t-1})}{N}\right] - 1. \tag{3.2}$$

Hence χ^2 -divergences between consecutive distributions appear in the variance of Z_T^N/Z .

3.3 Scaling the number of bridging distributions with dimension

Next we introduce a sequence of sampling problems, indexed by $d \in \mathbb{N}$. We will specify the inverse temperatures (λ_t) in a way that possibly depends on d. The next assumption captures the idealized performance of the adaptive procedure of Section 2.4 as $N \to \infty$, and serves to dispense with technical subtleties that would arise if the number of distributions T was random.

Assumption 3.2. For all $t \in [T-1]$, π_{t-1} and π_t satisfy $\chi^2(\pi_t|\pi_{t-1}) \leq \delta$ for some pre-specified $\delta > 0$ which is independent of d, and such that $\chi^2(\pi|\pi_0) > \delta$.

Assumption 3.3. There exists $\alpha > 0$ such that $T = O(d^{\alpha})$ as $d \to \infty$.

The above assumption postulates how the number of bridging distributions T scales with dimension d. The fact that Assumptions 3.2-3.3 can hold simultaneously will be illustrated through

examples. Since the χ^2 -divergence between successive distributions is fixed as $\delta = \kappa^{-1} - 1$ under Assumption 3.2, the relative variance in (3.2) is equal to $(1 + \delta/N)^T - 1$. As $d \to \infty$ and hence $T \to \infty$, to ensure stability of the estimator (3.1), we can choose the number of particles N such that N = O(T) to keep the relative variance of a constant order (since $\lim_{N\to\infty} (1+\delta/N)^N = \exp(\delta)$). Therefore the overall cost of this idealized SMCS measured in terms of density evaluations would be $O(T^2) = O(d^{2\alpha})$, that is polynomial in d, under Assumption 3.3. We next consider Assumptions 3.2-3.3 on a Normal example.

Example 3.1. Set $\pi_0(dx) = \mathcal{N}(x; \mu_0, \Sigma) dx$ and $\pi(dx) = \mathcal{N}(x; \mu, \Sigma) dx$ for some $\mu_0, \mu \in \mathbb{R}^d$ and $\Sigma \in \mathbb{R}^{d \times d}$. Each distribution along the geometric path (2.2) is Normal $\pi_t(dx) = \mathcal{N}(x; \mu_t, \Sigma) dx$ with mean vector $\mu_t = \mu_0 + \lambda_t(\mu - \mu_0)$ for $t \in [T]$. The χ^2 -divergence between successive distributions can be computed in closed-form: $\chi^2(\pi_t|\pi_{t-1}) = \exp((\lambda_t - \lambda_{t-1})^2|\mu - \mu_0|_{\Sigma^{-1}}^2) - 1$, where $|\mu - \mu_0|_{\Sigma^{-1}} = \sqrt{(\mu - \mu_0)^\top \Sigma^{-1} (\mu - \mu_0)}$. Under the specification

$$T = \left[|\mu - \mu_0|_{\Sigma^{-1}} / \sqrt{\log(1+\delta)} \right], \quad \lambda_t = t \sqrt{\log(1+\delta)} / |\mu - \mu_0|_{\Sigma^{-1}} \text{ for } t \in [T-1],$$
 (3.3)

where $\lceil \cdot \rceil$ denotes the ceiling function, Assumption 3.2 is satisfied. Using the bound $|\mu - \mu_0|_{\Sigma^{-1}} \le \Lambda_{\min}(\Sigma)^{-1/2}|\mu - \mu_0|$, where $\Lambda_{\min}(\Sigma)$ denotes the minimum eigenvalue of Σ , it follows from (3.3) that $T = O(\sqrt{d})$ if $\Lambda_{\min}(\Sigma)$ is uniformly bounded away from zero and $|\mu - \mu_0|$ is $O(\sqrt{d})$, both as $d \to \infty$. In this situation, Assumption 3.3 holds with $\alpha = 1/2$.

To address less specific examples on $X = \mathbb{R}^d$, we consider assumptions along the path $\pi(\lambda, dx) = \gamma(\lambda, x) dx/Z(\lambda)$ for $\lambda \in [0, 1]$, where $\gamma(\lambda, x) = \gamma_0(x)^{1-\lambda} \gamma(x)^{\lambda}$ and $Z(\lambda) = \int_X \gamma(\lambda, x) dx$. The densities $\gamma_0(x)$ and $\gamma(x)$ are assumed to be continuously differentiable. We will write the expectation of $\varphi : \mathbb{R}^d \to \mathbb{R}$ with respect to $\pi(\lambda, dx)$ as $\pi(\lambda, \varphi) = \int_X \varphi(x) \pi(\lambda, dx)$ and $\ell(x) = \log(\gamma(x)/\gamma_0(x))$. Assumption 3.4. There exist constants $C, \zeta > 0$ and a function $\beta : [0, 1] \to \mathbb{R}_+$ with $\inf_{\lambda \in [0, 1]} \beta(\lambda) > 0$ such that for each $\lambda \in [0, 1]$, the distribution $\pi(\lambda, dx)$ along the geometric path satisfies:

- (i) a Poincaré inequality with constant $\beta(\lambda)$, i.e. for all differentiable $\varphi : \mathbb{R}^d \to \mathbb{R}$, we have $\pi(\lambda, \varphi^2) \pi(\lambda, \varphi)^2 \leq \beta(\lambda)^{-1}\pi(\lambda, |\nabla \varphi|^2)$;
- (ii) a bound on the maximum log-likelihood, $\sup_{x \in X} \ell(x) \leq Cd^{\zeta}$;
- (iii) a bound on the expected log-likelihood, $\pi(\lambda, \ell) \geq -Cd^{\zeta}$;
- (iv) a bound on the expected squared norm of the log-likelihood, $\pi(\lambda, |\nabla \ell|^2) \leq C d^{2\zeta}$.

The Poincaré inequality is an isoperimetric condition with rich implications, such as the exponential convergence of certain MCMC algorithms (Vempala & Wibisono 2019) which can be used to generalize the discussion in Section 3.2 by relaxing the assumption of perfectly mixing kernels (Schweizer 2012a). We refer to references in Vempala & Wibisono (2019, p. 7 & 16) for conditions to verify a Poincaré inequality and we recall that it is implied by strong log-concavity of the distribution in question. Under Assumption 3.4, we can verify Assumptions 3.2 and 3.3. At step $t \in [T]$, the χ^2 -divergence of $\pi_{t-1}(dx) = \pi(\lambda_{t-1}, dx)$ from $\pi_t(dx) = \pi(\lambda_t, dx)$ for $0 \le \lambda_{t-1} < \lambda_t \le 1$ can be bounded,

$$\chi^{2}(\pi_{t}|\pi_{t-1}) \leq \beta(\lambda_{t-1})^{-1}(\lambda_{t} - \lambda_{t-1})^{2} \int_{\mathsf{X}} \frac{\pi_{t}(x)}{\pi_{t-1}(x)} |\nabla \ell(x)|^{2} \pi_{t}(dx). \tag{3.4}$$

This follows from Assumption 3.4(i) for the distribution $\pi(\lambda_{t-1}, dx)$ and the function $\varphi(x) = \pi_t(x)/\pi_{t-1}(x)$. To upper bound the ratio of densities in (3.4), we consider

$$\log \pi_t(x) - \log \pi_{t-1}(x) = (\lambda_t - \lambda_{t-1})\ell(x) - (\log Z_t - \log Z_{t-1})$$

$$= (\lambda_t - \lambda_{t-1})(\ell(x) - \pi(\lambda_t^*, \ell))$$
(3.5)

which holds for some $\lambda_t^* \in (\lambda_{t-1}, \lambda_t)$ using the mean value theorem. Hence using Assumption 3.4(ii)-(iii), we have

$$\sup_{x \in \mathsf{X}} \frac{\pi_t(x)}{\pi_{t-1}(x)} \le \exp(2C(\lambda_t - \lambda_{t-1})d^{\zeta}). \tag{3.6}$$

Applying this upper bound in (3.4), Assumption 3.4(iv) and the lower bound $\underline{\beta} = \inf_{\lambda \in [0,1]} \beta(\lambda)$, we obtain

$$\chi^{2}(\pi_{t}|\pi_{t-1}) \leq \beta^{-1}(\lambda_{t} - \lambda_{t-1})^{2} \exp(2C(\lambda_{t} - \lambda_{t-1})d^{\zeta})Cd^{2\zeta}.$$
(3.7)

If we construct a sequence (λ_t) with increment $\lambda_t - \lambda_{t-1} = cd^{-\zeta}$, the constant c > 0 can be chosen so that Assumption 3.2 holds, and Assumption 3.3 is satisfied since $T = O(d^{\zeta})$.

Formal studies on SMCS in high dimension include that of Beskos et al. (2014), which provides stability results in settings where the target π can be factorized into independent components, and discusses the behavior of the required number of bridging steps and of the effective sample size. Relevant discussions can also be found in Section 6 of Schweizer (2012a), where solid reasons are given to support a polynomial dimension dependence; see also Brosse et al. (2018). The appendices contain numerical illustrations of the performance of SMCS in increasing dimensions.

4 Parallel execution and confidence intervals

Having specified the ingredients of SMCS, the user has more than one way of running these algorithms, which leads to different perspectives on the use of parallel processors and on the quantification of errors.

4.1 Interacting particle systems

SMCS are instances of interacting particle systems, or equivalently Monte Carlo approximations of Feynman–Kac models. This view has proven fruitful and allows the application of readily-available results (Del Moral 2004, 2013). In particular the estimators $\pi_t^N(\varphi)$, for a function φ , and Z_t^N satisfy central limit theorems:

$$\sqrt{N}(\pi_t^N(\varphi) - \pi_t(\varphi)) \xrightarrow{d} \mathcal{N}(0, v_t(\varphi)), \tag{4.1}$$

$$\sqrt{N}(Z_t^N/Z_t - 1) \xrightarrow{d} \mathcal{N}(0, v_t^{\star}),$$
 (4.2)

for each t as $N \to \infty$, where $\stackrel{d}{\longrightarrow}$ denotes convergence in distribution, and $v_t(\varphi), v_t^{\star} > 0$ denote asymptotic variances. Therefore valid confidence intervals can be derived from consistent estimators of the asymptotic variances. Such estimators were derived in Chan & Lai (2013), Lee &

Whiteley (2018), Du & Guyader (2021), and address a long-standing gap on the quantification of errors in SMC.

We present a result from Lee & Whiteley (2018) that is valid when multinomial resampling is employed. We introduce the "lineage" of the n-th particle at step t:

$$b_{t,t}^n = n$$
, and $b_{s-1,t}^n = a_{s,t}^{b_{s,t}^n}$ for $1 \le s \le t$, (4.3)

where the ancestor indices (a_t^n) are defined when resampling in Step 2(a) of Algorithm 2.1. Since only the offspring of the particles indexed by $b_{0,t}^{1:N}$ survive at time t, we will refer to such indices as "roots". For a function φ , consider the quantity

$$V_t^N(\varphi) = \pi_t^N(\varphi)^2 - \left(\frac{N}{N-1}\right)^{t+1} \frac{1}{N^2} \sum_{n,m:\ b_{0,t}^n \neq b_{0,t}^m} \varphi(x_t^n) \varphi(x_t^m), \tag{4.4}$$

which can be computed as a by-product of SMCS. Theorem 1 of Lee & Whiteley (2018) states the convergence in probability of $N \cdot V_t^N(\varphi - \pi_t^N(\varphi))$ to $v_t(\varphi)$, and of $N \cdot V_t^N(1)$ to v_t^* , as $N \to \infty$. We can directly write

$$V_t^N(1) = 1 - \left(\frac{N}{N-1}\right)^{t+1} + \left(\frac{N}{N-1}\right)^{t+1} \frac{1}{N^2} \sum_{n \in [N]} |\{m \colon b_{0,t}^m = b_{0,t}^n\}|^2.$$
 (4.5)

The right-hand side features the cardinality of the set of siblings of particle n, i.e. the particles that have the same ancestor at time zero. If all particles were siblings, the sum would be of order N^2 and thus the estimated variance would be away from zero, but if all particles have a small number of siblings, the variance estimator is of order N^{-1} .

The $N \to \infty$ regime underpinning the above results is compatible with parallel computing since the propagation of particles and the calculation of weights can be distributed across processors. The resampling step, on the other hand, induces interactions and thus synchronization and communication (Jun et al. 2012, Murray et al. 2016), so that SMCS are not fully parallelizable. Another limitation is that a direct implementation requires N particles in memory, which can be limiting in certain settings; Jun & Bouchard-Côté (2014) propose a memory-efficient implementation. Finally SMCS in the large N regime are not "anytime": they run for T steps before returning their output and then stop. In contrast, MCMC methods are easier to interrupt and resume. These shortcomings have motivated variants where individual particles can be added sequentially (Brockwell et al. 2010, Paige et al. 2014, Finke et al. 2020).

4.2 Independent systems of fixed size

Consider R independent SMCS runs, with a fixed number of particles N. The runs can be executed on parallel machines, and denote by $(\pi^{N,r})_{r\in[R]}$ and by $(Z^{N,r})_{r\in[R]}$ the resulting particle approximations of π and Z respectively. We can obtain consistent approximations of π and Z as $R \to \infty$, even though N is fixed (e.g. Whiteley et al. 2016, Rainforth et al. 2016). Since the normalizing constant estimator is unbiased, we can directly average $(Z^{N,r})_{r\in[R]}$ to obtain a consistent estimator of Z as $R \to \infty$. Estimating expectations under π seems more involved

as the estimator $\pi_t^N(\varphi)$ is itself biased when N is fixed. We describe how to correct this in the framework of Andrieu et al. (2010).

We select a particle among the N available ones at the terminal step of Algorithm 2.1, by sampling $k \in [N]$ with probabilities $w_T^{1:N}$, and returning x_T^k . The distribution of all random variables generated by the procedure is

$$q^{N}(k,\bar{x},\bar{a}) = \left\{ \prod_{n \in [N]} \pi_{0}(x_{0}^{n}) \right\} \prod_{t=1}^{T} \left\{ r(a_{t-1}^{1:N} | w_{t-1}^{1:N}) \prod_{n \in [N]} M_{t}(x_{t-1}^{a_{t-1}^{n}}, x_{t}^{n}) \right\} w_{T}^{k}, \tag{4.6}$$

where $\bar{x} = (x_t^n)_{n \in [N]}$ for $0 \le t \le T$ and $\bar{a} = (a_t^n)_{n \in [N]}$ for $0 \le t \le T - 1$. Next we define

$$\bar{\pi}^{N}(k,\bar{x},\bar{a}) = \frac{Z_{T}^{N}}{Z_{T}} q^{N}(k,\bar{x},\bar{a}).$$
 (4.7)

Under a mild assumption on the resampling scheme, Andrieu et al. (2010) observe that (4.7) defines a valid probability distribution, and that its marginal distribution in x_T^k is the target π . Therefore we can use q^N as a proposal and $\bar{\pi}^N$ as a target in an importance sampling argument, and the corresponding unnormalized weight is Z_T^N . For a function φ , a self-normalized importance sampling estimator after Rao-Blackwellizing the index k is thus

$$\bar{\pi}^{R}(\varphi) = \frac{\sum_{r \in [R]} Z^{N,r} \pi^{N,r}(\varphi)}{\sum_{r' \in [R]} Z^{N,r'}},$$
(4.8)

which approximates $\pi(\varphi)$ as $R \to \infty$, for any fixed N. Its asymptotic variance can be estimated consistently as $R \to \infty$ to construct confidence intervals (Equation (9.8) in Owen 2013). There are practical benefits of the large R asymptotics over the large N asymptotics: independent SMCS can be run on parallel machines without communication; results can be refined with more independent runs without hitting memory limits; the procedure is simple to implement, to interrupt and to resume. More advanced schemes where "islands" of particles are allowed to communicate have been studied in e.g. Vergé et al. (2015), Whiteley et al. (2016).

Equation (4.7) suggests the use of SMCS as an independent proposal in a Metropolis–Rosenbluth–Teller–Hastings algorithm (Andrieu et al. 2010). Despite the iterative nature of MCMC, most of the computation here lies in the generation of the independent proposals, which can be fully parallelized. The approach lends itself to generic convergence diagnostics for MCMC (Brooks et al. 2011), and other tools developed for MCMC estimators, including variance reduction (Dellaportas & Kontoyiannis 2012) and debiasing techniques (Middleton et al. 2019). The latter reference describes a generic strategy that delivers unbiased estimators of $\pi(\varphi)$ using only standard SMCS runs, thus bypassing the design of algorithm-specific couplings as in Jacob et al. (2020).

The performance of (4.8) clearly depends on the performance of each run of SMCS. If N is fixed to a low value, the performance can still be satisfactory provided that the other algorithmic ingredients are well-chosen. The appendices present numerical experiments where the variance of $\log Z^N$ is seen to be stable in problems of increasing dimension d using a fixed value of N, thanks to an adequate scaling of the number of intermediate steps.

5 Illustrations

We illustrate some appealing properties of SMCS compared to MCMC methods in two simple examples; all details and the implementation are described in appendices. More challenging problems have been tackled with SMCS, e.g. in Bayesian non-parametrics (Griffin 2017), phylogenetic inference (Wang et al. 2015), fiducial inference (Cisewski & Hannig 2012), financial econometrics (Fulop & Li 2013, Fulop et al. 2021), large-scale graphical models (Naesseth et al. 2014), partial differential equations (Beskos et al. 2017) and experimental design (Drovandi et al. 2014, Cuturi et al. 2020).

5.1 Logistic regression

We consider a logistic regression $y = (y_1, \dots, y_m) \in \{0, 1\}^m$ on covariates $x = (x_1, \dots, x_m) \in \mathbb{R}^{m \times d}$. Under the model, y_i is a Bernoulli variable with success probability $(1 + \exp(-x_i^\top \beta))^{-1}$ where $\beta \in \mathbb{R}^d$ denote the regression coefficients. We use the "forest cover type" data (Blackard 2000), processed as in Collobert et al. $(2002)^1$. The data contain cartographic information (relating to altitude, slope, azimuth etc) for 30m by 30m cells in northern Colorado, along with the type of cover (originally spruce/fir, lodgepole pine, Ponderosa pine, cottonwood/willow, spruce/fir and aspen or Douglas-fir, and in Collobert et al. (2002) this was simplified to lodgepole pine versus the other categories combined). With a logistic regression, we predict the cover type using cartographic variables. There are d = 11 regression coefficients including the intercept, and the prior is Normal(0, 10) on each coefficient unless specified otherwise.

We illustrate the sequential aspect of Bayesian updating with SMCS using the path of partial posteriors; other paths are considered in the appendices. Figures 2a-2b show a phenomenon called "merging" whereby posteriors resulting from different priors eventually coincide as more observations are introduced. We observe that certain components of the posterior "merge" faster than others. Similar figures could help to visualize the Bernstein-von Mises phenomenon, whereby the posterior distribution becomes closer to a Normal distribution as more data get assimilated.

Sequential inference allows us to monitor not only the evolution of beliefs but also measures of predictive performance. For example, Figures 2c-2d show the logarithmic score associated with the posterior predictive distribution as the number of observations increases, on a test data set. Predictive performance increases significantly as we start to assimilate data. After a certain point the predictive performance seems to stagnate. Indeed, under model misspecification, there is no guarantee that the posterior predictive performance would improve with more data. The ability to monitor performance can be helpful when deciding whether the model under consideration is able to benefit from the inclusion of more data. The arbitrariness of the ordering of the observations in the setting of regression can be addressed by averaging over orderings, as described in the appendices, where it is also shown how Bayesian asymptotics provide efficient strategies for initializing SMCS.

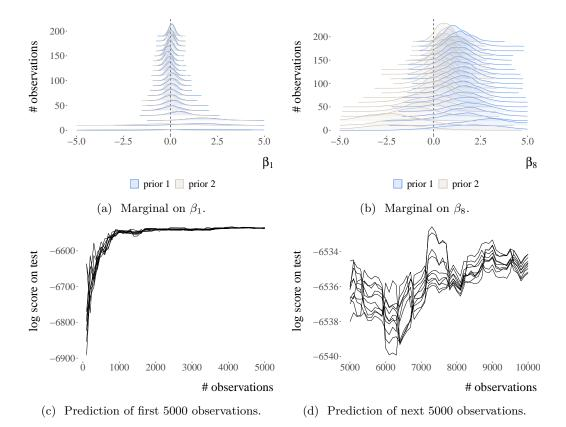


Figure 2: Logistic regression with forest cover type data. Evolution of the posterior distribution of β_1 (top-left) and β_8 (top-right) as more data are assimilated, with initialization from the priors $\mathcal{N}(2,3)$ (blue) and $\mathcal{N}(-2,3)$ (beige). Performance of the posterior predictive distribution on a test data set as the first 5000 (bottom-left) and next 5000 (bottom-right) observations are assimilated, estimated using independent runs of SMCS.

5.2 Susceptible-Infected-Recovered model

Another setting where sequential inference is particularly relevant is the modeling of disease outbreaks. Parameter calibration involves blending prior knowledge with data arriving regularly, typically daily or weekly. We consider a simple deterministic Susceptible-Infected-Recovered (SIR) model (Bacaër 2012). Inference for such models can be done with MCMC (Grinsztajn et al. 2021). We consider an example from that article, using the classical boarding school data of daily counts of pupils confined to bed during an influenza outbreak, shown in Figure 3a. The model is described by the differential equations

$$\frac{dS}{dt} = -\beta SI/n, \quad \frac{dI}{dt} = \beta SI/n - \gamma I, \quad \frac{dR}{dt} = \gamma I, \tag{5.1}$$

where n=763 is the total number of school children, S, I and R represent the number of susceptible, infected and recovered children, respectively, and $\gamma, \beta > 0$ are parameters to be inferred. We assume an initial condition of (S, I, R) = (n-1, 1, 0) at time $t_0 = 0$, i.e. with

 $^{^{1} \}verb|https://www.csie.ntu.edu.tw/~cjlin/libsvmtools/datasets/binary.html.$

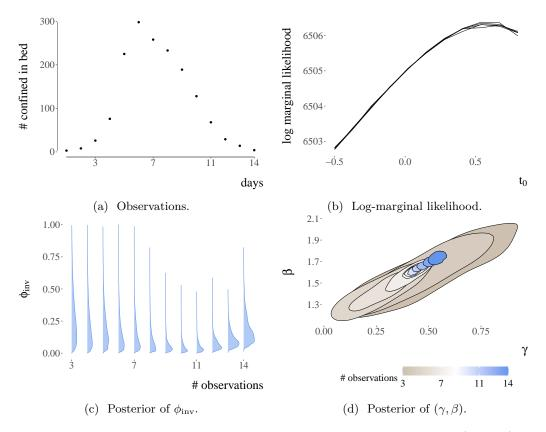


Figure 3: SIR model with boarding school data. Observations of daily counts (top-left). Logmarginal likelihood of the initial time t_0 at which the first individual is assumed to be infected (top-right). Evolution of the marginal posterior distribution of ϕ_{inv} (bottom-left) and of (γ, β) (bottom-right) as more data are assimilated.

an infected individual. The observations, which begin at time t=1, are assumed to be noisy measurements of the number I of infected children that day. The observation noise is modeled as a Negative Binomial distribution parametrized by $\phi_{\text{inv}} > 0$. Priors on $\gamma, \beta, \phi_{\text{inv}}$ are taken as $\mathcal{N}(0.4, 0.5^2), \mathcal{N}(2, 1)$ (truncated to \mathbb{R}_+) and an exponential distribution with rate 5, respectively. The Stan implementation in Grinsztajn et al. (2021) provides a function that evaluates the posterior log-density, which we use in an adaptive SMCS for the path of partial posteriors.

The bottom row of Figure 3 displays the time evolution of the posterior distribution of parameters. These types of visualization could be used, for example, to study how many observations are necessary to obtain a desired precision on the parameter estimates. Lastly, we consider a simple procedure to infer the initial time t_0 at which the first individual is assumed to be infected. Figure 3b plots the marginal likelihood of t_0 , which is the normalizing constant of the corresponding posterior distribution, obtained here by running SMCS 10 times independently for different values of t_0 ; we observe a peak around $t_0 = 0.5$.

6 Discussion

Consider a standard MCMC setting, where we run R chains independently for T steps each, possibly after some early adaptive phase and discarding the first samples as burn-in. From this familiar situation, we might want to: 1) parallelize computation across chains, ideally with a large R and a small T; 2) allow the R chains to communicate in order to accelerate their exploration of the state space; 3) use different Markov kernels depending on the marginal distribution of the chains at the current iteration; 4) estimate the normalizing constant; 5) approximate not a single but multiple, related target distributions. There are various ways of addressing any of these points, but SMCS provide a unified and principled strategy to address them all. We can add to this list: for example there are documented advantages of particle methods over Markov chains for multimodal target distributions (Schweizer 2012b, Paulin et al. 2019), and unbiased estimators of normalizing constants lead to useful evidence lower bounds for variational inference (Naesseth et al. 2018). The most important message is perhaps that SMCS provide a viable alternative to MCMC with distinct advantages that can help statisticians.

We take a cautious view regarding performance comparisons between SMCS and MCMC algorithms. There are many tuning choices involved in both families of algorithms, thus one should not expect to draw fully general conclusions about one algorithm being superior to another. Comparisons can be informative in specific cases (e.g. Matthews et al. 2022). More often comparisons are made between SMCS and annealed importance sampling (e.g. Heng et al. 2021) or between variants of SMCS (e.g. Salomone et al. 2018). In principle, any efficient MCMC algorithm could also be used as an ingredient in SMCS, but the choice of paths might not be obvious. For example when the target distribution is supported on a manifold (see e.g. Diaconis et al. 2013), it might be difficult to define a suitable initial distribution for SMCS, while any point on the manifold provides a valid start for MCMC. Also, as of today the literature on convergence diagnostics is much more developed for MCMC methods (Roy 2020) than for SMCS. Methods discussed in Section 4.1 to construct valid confidence intervals for SMCS estimators are only recent, while the construction of confidence intervals using independent SMCS runs as in Section 4.2 seems to be rarely employed.

Why are sequential Monte Carlo samplers not used more often? The flexibility in the choice of paths and Markov kernels may appear overwhelming to new users. Despite useful efforts to automatize the design of SMCS, for example using stochastic optimization (Fearnhead & Taylor 2013), or Generative Adversarial Networks (Kempinska & Shawe-Taylor 2017), there remains a number of tuning choices to be addressed in any specific case, which may be a barrier even to computationally-minded statisticians. In addition, software implementations of SMCS exist (Wood et al. 2014, Salvatier et al. 2016, Murray & Schön 2018) but are not as widely used as MCMC software such as Stan (Carpenter et al. 2017) and do not benefit from a comparable community support. We have described reasons for SMCS to be implemented more often by statisticians in the future.

The code used to generate the figures of this article is available at https://github.com/pierrejacob/smcsamplers.

Acknowledgements This work was funded by CY Initiative of Excellence (grant "Investissements d'Avenir" ANR-16-IDEX-0008). Pierre E. Jacob gratefully acknowledges support by the National Science Foundation through grants DMS-1712872 and DMS-1844695. The authors thank Elena Bortolato, Nicolas Chopin, Arnaud Doucet, Sam Power, Rob Salomone, Leah South, Ian and Elizabeth Taylor for useful discussions.

References

- Agapiou, S., Papaspiliopoulos, O., Sanz-Alonso, D. & Stuart, A. M. (2017), 'Importance sampling: Intrinsic dimension and computational cost', *Statistical Science* **32**(3), 405–431. 1, 2.4, 3.1
- Andrieu, C., Doucet, A. & Holenstein, R. (2010), 'Particle Markov chain Monte Carlo methods', Journal of the Royal Statistical Society: Series B (Statistical Methodology) 72(3), 269–342. 4.2, 4.2, 4.2, F
- Arbel, M., Matthews, A. & Doucet, A. (2021), Annealed flow transport Monte Carlo, in 'International Conference on Machine Learning', PMLR, pp. 318–330. 2.3
- Bacaër, N. (2012), 'The model of Kermack and McKendrick for the plague epidemic in Bombay and the type reproduction number with seasonality', *Journal of Mathematical Biology* **64**(3), 403–422. 5.2
- Bernardo, J. M. & Smith, A. F. (2009), Bayesian theory, Vol. 405, John Wiley & Sons. 2.2
- Bernton, E., Heng, J., Doucet, A. & Jacob, P. E. (2019), 'Schrödinger bridge samplers', arXiv preprint arXiv:1912.13170 . 2.3
- Beskos, A., Crisan, D. & Jasra, A. (2014), 'On the stability of sequential Monte Carlo methods in high dimensions', *The Annals of Applied Probability* **24**(4), 1396–1445. 3.3
- Beskos, A., Jasra, A., Kantas, N. & Thiery, A. (2016), 'On the convergence of adaptive sequential Monte Carlo methods', *Annals of Applied Probability* **26**(2), 1111–1146. 2.3, 2.4
- Beskos, A., Jasra, A., Law, K., Tempone, R. & Zhou, Y. (2017), 'Multilevel sequential Monte Carlo samplers', Stochastic Processes and their Applications 127(5), 1417–1440. 5
- Blackard, J. A. (2000), Comparison of neural networks and discriminant analysis in predicting forest cover types, PhD thesis, Department of Forest Sciences, Colorado State University. 5.1
- Brockwell, A., Del Moral, P. & Doucet, A. (2010), 'Sequentially interacting Markov chain Monte Carlo methods', *The Annals of Statistics* **38**(6), 3387–3411. 4.1
- Brooks, S., Gelman, A., Jones, G. & Meng, X.-L. (2011), Handbook of Markov chain Monte Carlo, CRC press. 4.2
- Brosse, N., Durmus, A. & Moulines, É. (2018), 'Normalizing constants of log-concave densities', Electronic Journal of Statistics 12(1), 851–889. 3.3

- Buchholz, A., Chopin, N. & Jacob, P. E. (2020), 'Adaptive tuning of Hamiltonian Monte Carlo within sequential Monte Carlo', *Bayesian Analysis (to appear)*. 2.3
- Bühlmann, P. (2014), 'Discussion of Big Bayes stories and BayesBag', *Statistical Science* **29**(1), 91–94. F
- Cappé, O., Godsill, S. J. & Moulines, E. (2007), 'An overview of existing methods and recent advances in sequential Monte Carlo', *Proceedings of the IEEE* **95**(5), 899–924. 1
- Carpenter, B., Gelman, A., Hoffman, M. D., Lee, D., Goodrich, B., Betancourt, M., Brubaker, M., Guo, J., Li, P. & Riddell, A. (2017), 'Stan: A probabilistic programming language', *Journal of Statistical Software* 76(1). 6, D
- Cérou, F., Del Moral, P., Furon, T. & Guyader, A. (2012), 'Sequential Monte Carlo for rare event estimation', *Statistics and Computing* **22**(3), 795–808. 2.2
- Cérou, F., Del Moral, P. & Guyader, A. (2011), A nonasymptotic theorem for unnormalized Feynman–Kac particle models, *in* 'Annales de l'Institut Henri Poincaré, Probabilités et Statistiques', Vol. 47, Institut Henri Poincaré, pp. 629–649. 3.2
- Chan, H. P. & Lai, T. L. (2013), 'A general theory of particle filters in hidden Markov models and some applications', *The Annals of Statistics* **41**(6), 2877–2904. 4.1
- Chatterjee, S. & Diaconis, P. (2018), 'The sample size required in importance sampling', *The Annals of Applied Probability* **28**(2), 1099–1135. 1, 3.1
- Chen, M.-H. & Shao, Q.-M. (1997), 'On Monte Carlo methods for estimating ratios of normalizing constants', *The Annals of Statistics* **25**(4), 1563–1594. 1
- Chopin, N. (2002), 'A sequential particle filter method for static models', *Biometrika* **89**(3), 539–552. 1, 1, 2.2, 2.3, G
- Chopin, N., Jacob, P. E. & Papaspiliopoulos, O. (2013), 'SMC²: an efficient algorithm for sequential analysis of state space models', *Journal of the Royal Statistical Society: Series B* (Statistical Methodology) **75**(3), 397–426. 2.2
- Chopin, N. & Papaspiliopoulos, O. (2020), An introduction to sequential Monte Carlo, Vol. 4, Springer. 1, 1
- Chopin, N. & Ridgway, J. (2017), 'Leave Pima Indians alone: binary regression as a benchmark for Bayesian computation', *Statistical Science* **32**(1), 64–87. G
- Cisewski, J. & Hannig, J. (2012), 'Generalized fiducial inference for normal linear mixed models', The Annals of Statistics 40(4), 2102–2127. 5
- Collobert, R., Bengio, S. & Bengio, Y. (2002), A parallel mixture of SVMs for very large scale problems, in 'Advances in Neural Information Processing Systems', pp. 633–640. 5.1
- Corenflos, A., Thornton, J., Deligiannidis, G. & Doucet, A. (2021), Differentiable particle filtering via entropy-regularized optimal transport, *in* 'International Conference on Machine Learning', PMLR, pp. 2100–2111. 2.1

- Cornebise, J., Moulines, É. & Olsson, J. (2008), 'Adaptive methods for sequential importance sampling with application to state space models', *Statistics and Computing* **18**(4), 461–480.
- Cuturi, M., Teboul, O., Berthet, Q., Doucet, A. & Vert, J.-P. (2020), 'Noisy adaptive group testing using Bayesian sequential experimental design', arXiv preprint arXiv:2004.12508. 2.2,
- Dau, H.-D. & Chopin, N. (2022), 'Waste-free sequential Monte Carlo', *Journal of the Royal Statistical Society: Series B (Statistical Methodology)*. 2.3, B
- Dawid, A. P. & Musio, M. (2015), 'Bayesian model selection based on proper scoring rules', Bayesian analysis 10(2), 479–499. 2.2
- Del Moral, P. (2004), Feynman-Kac formulae, Springer. 1, 4.1, A
- Del Moral, P. (2013), Mean field simulation for Monte Carlo integration, CRC press. 1, 4.1, A
- Del Moral, P., Doucet, A. & Jasra, A. (2006), 'Sequential Monte Carlo samplers', Journal of the Royal Statistical Society: Series B (Statistical Methodology) 68(3), 411–436. 1, 1, 2, 2.1, 2.3
- Del Moral, P., Doucet, A. & Jasra, A. (2007), Sequential Monte Carlo for Bayesian computation, in J. Bernardo, M. Bayarri, J. Berger, A. Dawid, D. Heckerman, A. Smith & M. West, eds, 'Bayesian Statistics', Vol. 8, pp. 1–34. 2.2
- Del Moral, P., Doucet, A. & Jasra, A. (2012), 'An adaptive sequential Monte Carlo method for approximate Bayesian computation', *Statistics and Computing* **22**(5), 1009–1020. 2.2
- Dellaportas, P. & Kontoyiannis, I. (2012), 'Control variates for estimation based on reversible Markov chain Monte Carlo samplers', *Journal of the Royal Statistical Society: Series B (Statistical Methodology)* **74**(1), 133–161. 4.2
- Diaconis, P. (2009), 'The Markov chain Monte Carlo revolution', Bulletin of the American Mathematical Society 46(2), 179–205. 1
- Diaconis, P., Holmes, S. & Shahshahani, M. (2013), Sampling from a manifold, in 'Advances in modern statistical theory and applications: a Festschrift in honor of Morris L. Eaton', Institute of Mathematical Statistics, pp. 102–125. 6
- Drovandi, C. C., McGree, J. M. & Pettitt, A. N. (2014), 'A sequential Monte Carlo algorithm to incorporate model uncertainty in Bayesian sequential design', *Journal of Computational and Graphical Statistics* **23**(1), 3–24. 2.2, 5
- Du, Q. & Guyader, A. (2021), 'Variance estimation in adaptive sequential Monte Carlo', *The Annals of Applied Probability* **31**(3), 1021–1060. 4.1
- Duane, S., Kennedy, A. D., Pendleton, B. J. & Roweth, D. (1987), 'Hybrid Monte Carlo', *Physics Letters B* 195(2), 216–222. B
- Dunson, D. B. & Johndrow, J. (2020), 'The Hastings algorithm at fifty', *Biometrika* **107**(1), 1–23.

- Everitt, R. G., Culliford, R., Medina-Aguayo, F. & Wilson, D. J. (2020), 'Sequential Monte Carlo with transformations', *Statistics and Computing* **30**(3), 663–676. 2.3
- Fearnhead, P. & Taylor, B. M. (2013), 'An adaptive sequential Monte Carlo sampler', *Bayesian Analysis* 8(2), 411–438. 2.3, 6
- Finke, A., Doucet, A. & Johansen, A. M. (2020), 'Limit theorems for sequential MCMC methods', Advances in Applied Probability 52(2), 377–403. 4.1
- Fulop, A., Heng, J., Li, J. & Liu, H. (2021), 'Bayesian estimation of long-run risk models using sequential Monte Carlo', $Journal\ of\ Econometrics$. 5
- Fulop, A. & Li, J. (2013), 'Efficient learning via simulation: A marginalized resample-move approach', *Journal of Econometrics* **176**(2), 146–161. 2.2, 5
- Geffner, T. & Domke, J. (2021), 'MCMC variational inference via uncorrected Hamiltonian annealing', Advances in Neural Information Processing Systems 34. B
- Gelman, A. & Meng, X.-L. (1998), 'Simulating normalizing constants: From importance sampling to bridge sampling to path sampling', *Statistical Science* **13**(2), 163–185. 1
- Gerber, M. & Chopin, N. (2015), 'Sequential quasi Monte Carlo', Journal of the Royal Statistical Society: Series B (Statistical Methodology) 77(3), 509–579. 2.1
- Gerber, M., Chopin, N. & Whiteley, N. (2019), 'Negative association, ordering and convergence of resampling methods', *The Annals of Statistics* **47**(4), 2236–2260. 2.1
- Gerber, M. & Douc, R. (2020), 'Online approximate Bayesian learning', arXiv preprint arXiv:2007.04803. G
- Geyer, C. J. (1991), 'Markov chain Monte Carlo maximum likelihood'. 1
- Gilks, W. R. & Berzuini, C. (2001), 'Following a moving target Monte Carlo inference for dynamic Bayesian models', Journal of the Royal Statistical Society: Series B (Statistical Methodology) 63(1), 127–146. 1
- Gordon, N. J., Salmond, D. J. & Smith, A. F. M. (1993), Novel approach to nonlinear/non-Gaussian Bayesian state estimation, *in* 'IEE Proceedings F (Radar and Signal Processing)', Vol. 140(2), IET, pp. 107–113. 1, 2.1, A
- Grenander, U. & Miller, M. I. (1994), 'Representations of knowledge in complex systems', Journal of the Royal Statistical Society: Series B (Methodological) 56(4), 549–581. 2.3
- Griffin, J. E. (2017), 'Sequential Monte Carlo methods for mixtures with normalized random measures with independent increments priors', *Statistics and Computing* **27**(1), 131–145. 5
- Grinsztajn, L., Semenova, E., Margossian, C. C. & Riou, J. (2021), 'Bayesian workflow for disease transmission modeling in Stan', *Statistics in Medicine* **40**(27), 6209–6234.

 URL: https://onlinelibrary.wiley.com/doi/abs/10.1002/sim.9164_5.2, 5.2

- Gunawan, D., Dang, K.-D., Quiroz, M., Kohn, R. & Tran, M.-N. (2020), 'Subsampling sequential Monte Carlo for static Bayesian models', *Statistics and Computing* **30**(6), 1741–1758. URL: https://doi.org/10.1007/s11222-020-09969-z G
- Heng, J., Bishop, A. N., Deligiannidis, G. & Doucet, A. (2020), 'Controlled sequential Monte Carlo', *The Annals of Statistics* **48**(5), 2904–2929. 2.3
- Heng, J., Doucet, A. & Pokern, Y. (2021), 'Gibbs flow for approximate transport with applications to Bayesian computation', *Journal of the Royal Statistical Society: Series B (Statistical Methodology)* 83(1), 156–187. 2.3, 6
- Holmes, C. C. & Walker, S. G. (2017), 'Assigning a value to a power likelihood in a general Bayesian model', *Biometrika* **104**(2), 497–503. 2.2
- Hooten, M. B., Johnson, D. S. & Brost, B. M. (2019), 'Making recursive Bayesian inference accessible', *The American Statistician* **0**(0), 1–10. 2.2
- Horowitz, A. M. (1991), 'A generalized guided Monte Carlo algorithm', *Physics Letters B* **268**(2), 247–252. B
- Huggins, J. H. & Roy, D. M. (2019), 'Sequential Monte Carlo as approximate sampling: bounds, adaptive resampling via ∞ -ESS, and an application to particle Gibbs', *Bernoulli* **25**(1), 584–622. 2.4
- Jacob, P. E., O'Leary, J. & Atchadé, Y. F. (2020), 'Unbiased Markov chain Monte Carlo methods with couplings', *Journal of the Royal Statistical Society: Series B (Statistical Methodology)* 82(3), 543–600. 4.2
- Jarzynski, C. (1997), 'Nonequilibrium equality for free energy differences', Physical Review Letters 78(14), 2690–2693. 1, 2.3
- Jarzynski, C. (2000), 'Hamiltonian derivation of a detailed fluctuation theorem', *Journal of Statistical Physics* **98**, 77–102. B
- Jasra, A., Stephens, D. A., Doucet, A. & Tsagaris, T. (2011), 'Inference for Lévy-driven stochastic volatility models via adaptive sequential Monte Carlo', *Scandinavian Journal of Statistics* 38(1), 1–22. 2.4
- Jun, S.-H. & Bouchard-Côté, A. (2014), Memory (and time) efficient sequential Monte Carlo, in 'International Conference on Machine Learning', pp. 514–522. 4.1
- Jun, S.-H., Wang, L. & Bouchard-Côté, A. (2012), Entangled Monte Carlo, in 'Advances in Neural Information Processing Systems', pp. 2726–2734. 4.1
- Kantas, N., Beskos, A. & Jasra, A. (2014), 'Sequential Monte Carlo methods for high-dimensional inverse problems: A case study for the Navier–Stokes equations', SIAM/ASA Journal on Uncertainty Quantification 2(1), 464–489. 3.1
- Kempinska, K. & Shawe-Taylor, J. (2017), Adversarial sequential Monte Carlo, in 'Bayesian Deep Learning (NeurIPS Workshop)'. 6

- Kirkpatrick, S., Jr., C. D. G. & Vecchi, M. P. (1983), 'Optimization by simulated annealing', Science 220(4598), 671–680. 2.2
- Kong, A., Liu, J. S. & Wong, W. H. (1994), 'Sequential imputations and Bayesian missing data problems', Journal of the American Statistical Association 89(425), 278–288. 1, 2.4
- Kostov, S. (2006), Hamiltonian sequential Monte Carlo and normalizing constants, PhD thesis, University of Bristol. 2.3
- Lee, A. & Whiteley, N. (2018), 'Variance estimation in the particle filter', *Biometrika* 105(3), 609–625. 2.1, 4.1, 4.1
- Lindsten, F., Johansen, A. M., Naesseth, C. A., Kirkpatrick, B., Schön, T. B., Aston, J. A. D. & Bouchard-Côté, A. (2017), 'Divide-and-Conquer with Sequential Monte Carlo', Journal of Computational and Graphical Statistics 26(2), 445–458.
- Matthews, A. G., Arbel, M., Rezende, D. J. & Doucet, A. (2022), 'Continual Repeated Annealed Flow transport Monte Carlo', arXiv preprint arXiv:2201.13117. 2.3, 6
- Middleton, L., Deligiannidis, G., Doucet, A. & Jacob, P. E. (2019), Unbiased smoothing using particle independent Metropolis-Hastings, *in* K. Chaudhuri & M. Sugiyama, eds, 'Proceedings of Machine Learning Research', Vol. 89, PMLR, pp. 2378–2387. 4.2, F
- Murphy, K. M. & Topel, R. H. (2002), 'Estimation and inference in two-step econometric models', Journal of Business & Economic Statistics 20(1), 88–97. F
- Murray, L., Lee, A. & Jacob, P. (2016), 'Parallel resampling in the particle filter', *Journal of Computational and Graphical Statistics* **25**(3), 789–805. 4.1
- Murray, L. M. & Schön, T. B. (2018), 'Automated learning with a probabilistic programming language: Birch', *Annual Reviews in Control* **46**, 29–43. 6
- Naesseth, C. A., Lindsten, F. & Schön, T. B. (2014), Sequential Monte Carlo for graphical models, in 'Advances in Neural Information Processing Systems', pp. 1862–1870. 5
- Naesseth, C. A., Lindsten, F. & Schön, T. B. (2015), Nested sequential Monte Carlo methods, in 'Proceedings of the 32nd International Conference on International Conference on Machine Learning - Volume 37', pp. 1292–1301. 3.1
- Naesseth, C., Linderman, S., Ranganath, R. & Blei, D. (2018), Variational Sequential Monte Carlo, in A. Storkey & F. Perez-Cruz, eds, 'Proceedings of the Twenty-First International Conference on Artificial Intelligence and Statistics', Vol. 84 of Proceedings of Machine Learning Research, PMLR, pp. 968–977.
 - URL: https://proceedings.mlr.press/v84/naesseth18a.html 6
- Neal, R. M. (1994), 'An improved acceptance procedure for the hybrid Monte Carlo algorithm', Journal of Computational Physics 111(1), 194–203. B
- Neal, R. M. (2001), 'Annealed importance sampling', Statistics and Computing 11(2), 125–139. 1, 2.1, 2.3

- Neal, R. M. (2005), Hamiltonian importance sampling, in 'talk presented at the Banff International Research Station (BIRS) workshop on Mathematical Issues in Molecular Dynamics'.

 B
- Ng, P. & Maechler, M. (2007), 'A fast and efficient implementation of qualitatively constrained quantile smoothing splines', *Statistical Modelling* **7**(4), 315–328. C
- Nguyen, T. L. T., Septier, F., Peters, G. W. & Delignon, Y. (2015), 'Efficient sequential Monte Carlo samplers for Bayesian inference', *IEEE Transactions on Signal Processing* **64**(5), 1305–1319. 2.4
- Nilmeier, J. P., Crooks, G. E., Minh, D. D. & Chodera, J. D. (2011), 'Nonequilibrium candidate Monte Carlo is an efficient tool for equilibrium simulation', *Proceedings of the National Academy of Sciences* **108**(45), E1009–E1018. 2.3
- Nishimura, A. & Dunson, D. (2018), 'Recycling intermediate steps to improve Hamiltonian Monte Carlo', $Bayesian\ Analysis$. B
- Nummelin, E. (2002), 'MC's for MCMC'ists', International Statistical Review 70(2), 215–240. 1
- Owen, A. B. (2013), Monte Carlo theory, methods and examples. 1, 1, 4.2
- Paige, B., Wood, F., Doucet, A. & Teh, Y. W. (2014), Asynchronous anytime sequential Monte Carlo, *in* 'Advances in neural information processing systems', pp. 3410–3418. 4.1
- Paulin, D., Jasra, A. & Thiery, A. (2019), 'Error bounds for sequential Monte Carlo samplers for multimodal distributions', *Bernoulli* **25**(1), 310–340. 6
- Plummer, M. (2015), 'Cuts in Bayesian graphical models', Statistics and Computing 25(1), 37–43. F
- Polson, N. G., Scott, J. G. & Windle, J. (2013), 'Bayesian inference for logistic models using Pólya–Gamma latent variables', *Journal of the American Statistical Association* **108**(504), 1339–1349. 2.2
- Rainforth, T., Naesseth, C., Lindsten, F., Paige, B., Vandemeent, J.-W., Doucet, A. & Wood, F. (2016), Interacting particle Markov chain Monte Carlo, in 'International Conference on Machine Learning', pp. 2616–2625. 4.2
- Rischard, M., Jacob, P. E. & Pillai, N. (2018), 'Unbiased estimation of log normalizing constants with applications to Bayesian cross-validation', arXiv preprint arXiv:1810.01382. 2.2
- Robert, C. & Casella, G. (2011), 'A short history of Markov chain Monte Carlo: Subjective recollections from incomplete data', *Statistical Science* pp. 102–115. 1
- Roy, V. (2020), 'Convergence diagnostics for Markov chain Monte Carlo', Annual Review of Statistics and Its Application 7, 387–412.
- Rubin, D. B. (1996), 'Multiple imputation after 18+ years', Journal of the American Statistical Association 91(434), 473–489. F

- Salomone, R., South, L. F., Drovandi, C. C. & Kroese, D. P. (2018), 'Unbiased and consistent nested sampling via sequential Monte Carlo', arXiv preprint arXiv:1805.03924 . 2.2, 6
- Salvatier, J., Wiecki, T. V. & Fonnesbeck, C. (2016), 'Probabilistic programming in Python using PyMC3', PeerJ Computer Science 2, e55. 6
- Schäfer, C. & Chopin, N. (2013), 'Sequential Monte Carlo on large binary sampling spaces', Statistics and Computing 23(2), 163–184. 2.3
- Schöll-Paschinger, E. & Dellago, C. (2006), 'A proof of Jarzynski's nonequilibrium work theorem for dynamical systems that conserve the canonical distribution', *The Journal of Chemical Physics* **125**(5), 054105. B
- Schweizer, N. (2012a), 'Non-asymptotic error bounds for sequential MCMC and stability of Feynman–Kac propagators', arXiv preprint arXiv:1204.2382.3.3, 3.3
- Schweizer, N. (2012b), 'Non-asymptotic error bounds for sequential MCMC methods in multimodal settings', $arXiv\ preprint\ arXiv:1205.6733$. 6
- Shao, S., Jacob, P. E., Ding, J. & Tarokh, V. (2019), 'Bayesian model comparison with the Hyvärinen score: computation and consistency', *Journal of the American Statistical Association* 114, 1–24. 2.2
- Sisson, S. A., Fan, Y. & Tanaka, M. M. (2007), 'Sequential Monte Carlo without likelihoods', Proceedings of the National Academy of Sciences 104(6), 1760–1765. 2.2
- Skilling, J. (2006), 'Nested sampling for general Bayesian computation', *Bayesian Analysis* 1(4), 833–859. 2.2
- South, L. F., Pettitt, A. N. & Drovandi, C. C. (2019), 'Sequential Monte Carlo samplers with independent Markov chain Monte Carlo proposals', *Bayesian Analysis* 14(3), 773–796. 2.3
- Syed, S., Romaniello, V., Campbell, T. & Bouchard-Côté, A. (2021), Parallel tempering on optimized paths, *in* 'International Conference on Machine Learning', PMLR, pp. 10033–10042. 2.2
- Vaikuntanathan, S. & Jarzynski, C. (2008), 'Escorted free energy simulations: Improving convergence by reducing dissipation', *Physical Review Letters* **100**(19), 190601. 2.3
- Vempala, S. S. & Wibisono, A. (2019), Rapid convergence of the unadjusted Langevin algorithm: log-Sobolev suffices, *in* 'Advances in Neural information processing systems', pp. 8092–8104. 3.3
- Vergé, C., Dubarry, C., Del Moral, P. & Moulines, E. (2015), 'On parallel implementation of sequential Monte Carlo methods: the island particle model', Statistics and Computing 25(2), 243–260. 4.2
- Wang, L., Bouchard-Côté, A. & Doucet, A. (2015), 'Bayesian phylogenetic inference using a combinatorial sequential Monte Carlo method', *Journal of the American Statistical Association* 110(512), 1362–1374. 5

- Whiteley, N., Lee, A. & Heine, K. (2016), 'On the role of interaction in sequential Monte Carlo algorithms', *Bernoulli* **22**(1), 494–529. 2.1, 2.4, 4.2, 4.2
- Whitfield, T., Bu, L. & Straub, J. (2002), 'Generalized parallel sampling', *Physica A: Statistical Mechanics and its Applications* **305**(1-2), 157–171. 2.2
- Wood, F., Meent, J. W. & Mansinghka, V. (2014), A new approach to probabilistic programming inference, *in* 'Artificial Intelligence and Statistics', pp. 1024–1032. 6
- Zhang, G., Hsu, K., Li, J., Finn, C. & Grosse, R. B. (2021), 'Differentiable annealed importance sampling and the perils of gradient noise', *Advances in Neural Information Processing Systems* 34. B
- Zhou, Y., Johansen, A. M. & Aston, J. A. (2016), 'Toward automatic model comparison: an adaptive sequential Monte Carlo approach', *Journal of Computational and Graphical Statistics* **25**(3), 701–726. 2.4
- Zigler, C. M. & Dominici, F. (2014), 'Uncertainty in propensity score estimation: Bayesian methods for variable selection and model-averaged causal effects', *Journal of the American Statistical Association* **109**(505), 95–107. F

A Particle filters and SMC samplers

General SMC method. To elucidate the connections between particle filters and SMCS, we show here that these two algorithms are specific cases of a general SMC method that approximates a sequence of target distributions ($\tilde{\pi}_t$). Each target distribution

$$\tilde{\pi}_t(dx_{0:t}) = \tilde{\gamma}_t(x_{0:t})dx_{0:t}/\tilde{Z}_t$$
(A.1)

is defined on the product space $(X^{t+1}, \mathscr{X}^{t+1})$, where $\tilde{\gamma}_t(x_{0:t})$ is an unnormalized density and $\tilde{Z}_t = \int_{X^{t+1}} \tilde{\gamma}_t(x_{0:t}) dx_{0:t}$ is a normalizing constant (with $\tilde{Z}_0 = 1$).

The general SMC method described in Algorithm A.1 combines sequential importance sampling and resampling. As input, it requires a sequence of proposal kernels (q_t) on (X, \mathcal{X}) . At step t, this defines the proposal distribution

$$\tilde{q}_t(dx_{0:t}) = \tilde{\pi}_0(dx_0) \prod_{s=1}^t q_s(x_{s-1}, dx_s).$$
 (A.2)

The weight function can be written as

$$\tilde{w}_t(x_{0:t}) = \tilde{\gamma}_t(x_{0:t})/\tilde{q}_t(x_{0:t}) = \prod_{s=1}^t w_s(x_{0:s}), \tag{A.3}$$

where the incremental weight function is

$$w_t(x_{0:t}) = \frac{\tilde{\gamma}_t(x_{0:t})}{\tilde{\gamma}_{t-1}(x_{0:t-1})q_t(x_{t-1}, x_t)}.$$
(A.4)

Representing the target distribution as

$$\tilde{\pi}_t(dx_{0:t}) = \prod_{s=1}^t w_s(x_{0:s}) \tilde{q}_t(dx_{0:t}) / \tilde{Z}_t$$
(A.5)

allows us to adopt the Feynman–Kac formalism introduced by Del Moral (2004, 2013), where (w_t) are seen as potential functions that reassign the probability mass of \tilde{q}_t to obtain $\tilde{\pi}_t$, and the marginal distributions $\tilde{\pi}_t(dx_t) = \int_{\mathsf{X}^t} \tilde{\pi}_t(dx_{0:t})$ are referred to as (updated) Feynman–Kac models. As output, the algorithm returns weighted particles $(w_t^n, x_{0:t}^n)_{n \in [N]}$ approximating $\tilde{\pi}_t$ as $N \to \infty$, and an unbiased estimator \tilde{Z}_t^N of \tilde{Z}_t which is consistent as $N \to \infty$.

Algorithm A.1 General sequential Monte Carlo method

Input: sequence of distributions $(\tilde{\pi}_t)$, proposal Markov kernels (q_t) , resampling distribution $r(\cdot|w^{1:N})$ on $[N]^N$ where $w^{1:N}$ is an N-vector of probabilities.

- 1. Initialization.
 - (a) Sample particle x_0^n from $\tilde{\pi}_0(\cdot)$ for $n \in [N]$ independently.
 - (b) Set $w_0^n = N^{-1}$ for $n \in [N]$.
- 2. For $t \in [T]$, iterate the following steps.
 - (a) Sample ancestor indices $(a_{t-1}^n)_{n\in[N]}$ from $r(\cdot|w_{t-1}^{1:N})$, and define $\check{x}_{0:t-1}^n=x_{0:t-1}^{a_{t-1}^n}$ for $n\in[N]$.
 - (b) Sample particle $x_t^n \sim q_t(\check{x}_{t-1}^n, \cdot)$ and set $x_{0:t}^n = (\check{x}_{0:t-1}^n, x_t^n)$ for $n \in [N]$.
 - (c) Compute weights $w_t(x_{0:t}^n)$ for $n \in [N]$, and set $w_t^n \propto w_t(x_{0:t}^n)$ such that $\sum_{n \in [N]} w_t^n = 1$.

Output: weighted particles $(w_t^n, x_{0:t}^n)_{n \in [N]}$ approximating $\tilde{\pi}_t$, and estimator $\tilde{Z}_t^N = \prod_{s=1}^t N^{-1} \sum_{n \in [N]} w_s(x_{0:s}^n)$ of \tilde{Z}_t for $t \in [T]$.

Particle filters. We now introduce state space models which are also known as hidden Markov models. Consider a latent Markov chain $(x_t)_{t\geq 0}$ defined on (X, \mathcal{X}) , initialized as $x_0 \sim \pi_0$ and evolving for each time step $t\geq 1$ according to a Markov kernel f, i.e. $x_t|x_{t-1} \sim f(x_{t-1},\cdot)$. We assume access to Y-valued observations $(y_t)_{t\geq 1}$ that are modelled as conditionally independent given $(x_t)_{t\geq 0}$, with observation density g on (Y, \mathcal{Y}) , i.e. $y_t|x_t \sim g(x_t,\cdot)$.

Given observations collected up to time t, sequential state inference is based on the posterior distribution

$$p(dx_{0:t}|y_{1:t}) = \frac{p(dx_{0:t})p(y_{1:t}|x_{0:t})}{p(y_{1:t})},$$
(A.6)

where the joint distribution of the states is $p(dx_{0:t}) = \pi_0(dx_0) \prod_{s=1}^t f(x_{s-1}, dx_s)$ and the conditional likelihood of the observations is $p(y_{1:t}|x_{0:t}) = \prod_{s=1}^t g(x_s, y_s)$. We will also be interested in the marginal likelihood $p(y_{1:t}) = \int_{X^{t+1}} p(dx_{0:t}, y_{1:t})$ when there are unknown parameters

in the model to be inferred. From (A.6), we can derive other quantities of interest such as the filtering distribution $p(dx_t|y_{1:t})$, defined as the last marginal of $p(dx_{0:t}|y_{1:t})$, and the state predictive distribution $p(dx_{t+1}|y_{1:t}) = \int_{X} f(x_t, dx_{t+1}) p(dx_t|y_{1:t})$. Particle filters can be understood as specific cases of SMC methods to sequentially approximate the posterior distribution $\tilde{\pi}_t(dx_{0:t}) = p(dx_{0:t}|y_{1:t})$ (with $\tilde{\pi}_0 = \pi_0$) and the marginal likelihood $\tilde{Z}_t = p(y_{1:t})$. In this setting, the incremental weight function in (A.4) reduces to

$$w_t(x_{t-1}, x_t) = \frac{f(x_{t-1}, x_t)g(x_t, y_t)}{q_t(x_{t-1}, x_t)}.$$
(A.7)

Different choices of proposal kernels (q_t) give rise to distinct SMC methods. For example, the bootstrap particle filter of Gordon et al. (1993) corresponds to Algorithm A.1 with $q_t(x_{t-1}, dx_t) = f(x_{t-1}, dx_t)$ and $w_t(x_t) = g(x_t, y_t)$ for all t.

SMC samplers. We now cast SMCS presented in this article as specific cases of SMC methods. Given a sequence of target distributions (π_t) and backward Markov kernels (L_t) on (X, \mathcal{X}) , the target distribution in (A.1) is

$$\tilde{\pi}_t(dx_{0:t}) = \pi_t(dx_t) \prod_{s=1}^t L_{s-1}(x_s, dx_{s-1}), \tag{A.8}$$

with $\tilde{\pi}_0 = \pi_0$. Note that (A.8) has π_t as the marginal distribution on x_t and the normalizing constant is $\tilde{Z}_t = Z_t$. In this case, the proposal kernels (q_t) correspond to the forward kernels (M_t) defined on (X, \mathcal{X}) and the incremental weight function (A.4) reduces to the weight function in (2.1).

Under these settings, one can check that Algorithm A.1 recovers the generic SMCS described in Algorithm 2.1, with the exception that we only keep track of the particles approximating the target distribution at each step. The latter is sufficient due to the simplified form of the weight function (2.1) and the fact that only the terminal time marginal distribution of (A.8) is of interest.

In summary, we see that particle filters and SMCS are instances of SMC methods that approximate different sequences of target distributions $(\tilde{\pi}_t)$, defined by either the specificity of the problem in (A.6) or algorithmic choices in (A.8) via the specification of backward kernels. The terminal time marginal distribution $\tilde{\pi}_t(dx_t)$ and normalizing constant \tilde{Z}_t represent the filtering distribution $p(dx_t|y_{1:t})$ and marginal likelihood $p(y_{1:t})$ in particle filtering, and a target distribution $\pi_t(dx_t)$ and its associated normalizing constant Z_t for SMCS. The proposal kernel q_t corresponds to the state transition f in the case of a bootstrap particle filter and the forward Markov kernel M_t in SMCS.

B Unadjusted Hamiltonian Monte Carlo moves

As an alternative to the unadjusted Langevin moves described in Section 2.3, we can consider kernels constructed using Hamiltonian dynamics (Duane et al. 1987) that target $\tilde{\pi}_t(dx_t, dv_t)$ =

 $\pi_t(dx_t)\mathcal{N}(dv_t;0,\Omega)$ for $(x_t,v_t)\in\mathbb{R}^d\times\mathbb{R}^d$. Here x_t are the original states, v_t are auxiliary variables and $\Omega\in\mathbb{R}^{d\times d}$ denotes a "mass matrix". Given a sample x_{t-1} from π_{t-1} at step t-1, we sample $v_{t-1}\sim\mathcal{N}(0,\Omega)$, so that the pair (x_{t-1},v_{t-1}) follows $\tilde{\pi}_{t-1}$. We define the initial position $q(0)=x_{t-1}$ and initial momentum $p(0)=v_{t-1}$ of a fictitious object undergoing Hamiltonian dynamics, with Hamiltonian function $H_t(q,p)=-\log\pi_t(q)+p^\top\Omega^{-1}p/2$. The associated dynamics is commonly discretized using the leap-frog integrator, with a step size $\varepsilon>0$ and a number of steps $m\in\mathbb{N}$, yielding a trajectory $(q(\ell),p(\ell))$ for $\ell=1,\ldots,m$. Finally, we set $x_t=q(m)$ and $v_t=p(m)$. We write the composition of leap-frog iterations as $\Phi_t^\ell(q(0),p(0))=(q(\ell),p(\ell))$ for $\ell\in[m]$. The transition from (x_{t-1},v_{t-1}) to (x_t,v_t) defines a deterministic forward kernel M_t , namely a Dirac mass on $\Phi_t^m(x_{t-1},v_{t-1})$.

As the Hamiltonian is not conserved exactly under time-discretization, M_t is not $\tilde{\pi}_t$ -invariant. It is again possible to correct the discretization error using importance sampling to target $\tilde{\pi}_t(dx_t,dv_t)$ with proposal $q_t(dx_t,dv_t)=(\tilde{\pi}_{t-1}\#\Phi_t^m)(dx_t,dv_t)$. The # notation refers to the push-forward operator, so that $(\tilde{\pi}_{t-1}\#\Phi_t^m)$ is the measure obtained by sampling from $\tilde{\pi}_{t-1}$ and applying the map Φ_t^m . Using reversibility and volume preservation properties of Φ_t^m , the proposal density can be computed using change of variables, i.e. $q_t(x_t,v_t)=\tilde{\pi}_{t-1}(x_{t-1},v_{t-1})$ where $(x_{t-1},v_{t-1})=(\Phi_t^m)^{-1}(x_t,v_t)$ is obtained using the inverse map. The resulting importance weight is

$$w_t(x_{t-1}, v_{t-1}, x_t, v_t) \propto \frac{\tilde{\pi}_t(x_t, v_t)}{\tilde{\pi}_{t-1}(x_{t-1}, v_{t-1})} = \frac{\exp(-H_t(x_t, v_t))}{\exp(-H_{t-1}(x_{t-1}, v_{t-1}))},$$
 (B.1)

which corresponds to the choice of backward kernel

$$L_{t-1}((x_t, v_t), dx_{t-1}, dv_{t-1}) = \delta_{(\Phi_t^m)^{-1}(x_t, v_t)}(dx_{t-1}, dv_{t-1}).$$
(B.2)

The above arguments and related ideas can be found in Jarzynski (2000), Neal (2005), Schöll-Paschinger & Dellago (2006), and have been recently employed in variational inference frameworks to tune algorithmic parameters (Geffner & Domke 2021, Zhang et al. 2021).

We now discuss some extensions of the above framework. Firstly, one could replace Φ_t^m with other reversible and volume-preserving maps. Secondly, we can consider several iterations of momentum refreshment and leap-frog integration, i.e. initializing at $x_{t,0} = x_{t-1}$, we would sample $\tilde{v}_{t,i-1} \sim \mathcal{N}(0,\Omega)$ and set $(x_{t,i},v_{t,i}) = \Phi_t^m(x_{t,i-1},\tilde{v}_{t,i-1})$ for $i \in [I]$. One could also benefit from partial momentum refreshment (Horowitz 1991) by updating $\tilde{v}_{t,i}$ with an autoregressive process that leaves $\mathcal{N}(0,\Omega)$ invariant. In contrast to compositions of π_t -invariant kernels that do not affect importance weights, we have to modify (B.1) to account for the additional iterations. Thirdly, in the spirit of the work by Neal (1994), Nishimura & Dunson (2018) for HMC and Dau & Chopin (2022) for SMC, we can use all iterates in the leap-frog integrator instead of only the terminal ones, by considering all the proposals $q_t^\ell(dx_t, dv_t) = (\tilde{\pi}_{t-1} \# \Phi_t^\ell)(dx_t, dv_t)$ for all $\ell \in [m]$ when forming an importance sampling approximation of $\tilde{\pi}_t(dx_t, dv_t)$. In Algorithm 2.1, one would have $N \times m$ instead of N samples to consider in Steps 2(b) and 2(c); the resampling operation in Step 2(a) would then select N particles among the $N \times m$ weighted samples. Since the use of multiple proposals within importance sampling is consistent in the limit of the number of samples, it follows that the resulting SMCS will also be consistent as $N \to \infty$.

C Numerical experiments on Gaussians

We consider numerical experiments on Normal distributions in varying dimensions d. We set $\pi_0(dx) = \mathcal{N}(x; \mu_0, \Sigma_0) dx$ with $\mu_0 = (1, \dots, 1)$, $\Sigma_0 = \operatorname{diag}(0.5, \dots, 0.5)$ and $\pi(dx) = \mathcal{N}(x; \mu, \Sigma) dx$ with $\mu = (0, \dots, 0)$, $\Sigma = \operatorname{diag}(1, \dots, 1)$. Despite the simple setup, standard importance sampling would give rise to estimators with infinite variance. We consider a geometric path of distributions, all of which are Normal. For each $t \in [T]$, we employ a π_t -invariant HMC kernel for M_t , with step size $\varepsilon = d^{-1/4}$ and $m = \lceil d^{1/4} \rceil$ leap-frog steps. The "mass matrix" Ω is taken as diagonal and adapted using the empirical marginal precisions computed from the particle approximations. The backward kernel L_{t-1} is taken as the time reversal of M_t . All simulations employ multinomial resampling.

Figure 4a shows the number of bridging distributions T obtained using the adaptive strategy in Section 2.4, with an ESS threshold of $\kappa=0.5$. The two lines correspond to having N=256 ("fixed N") and N=256+8d ("linear N") number of particles. The resulting T appears to increase sub-linearly with d in both regimes. We introduce a setup referred to as "fixed N & d steps" in the plots, where N=256 and T=d; thus inserting more intermediate distributions than required for controlling the ESS. In this setup, $(\lambda_t)_{t\in[T]}$ was determined by interpolating between the inverse temperatures obtained from an adaptive SMCS run. The interpolation was performed using the cobs package in R (Ng & Maechler 2007), which allows one to fit splines constrained to be monotonically increasing. In the "fixed N & d steps" setup, once the sequence $(\lambda_t)_{t\in[T]}$ is obtained, we run SMCS with adaptive tuning of the MCMC kernels, we store all quantities required to define these kernels and we re-run SMCS with these kernels fixed. That last run generates unbiased estimators of \hat{Z} . Implementation details can be followed in the accompanying R scripts.

To compare the three setups and also illustrate some of the discussion in Section 4 of the article, we consider the number of "roots" or unique ancestors in the genealogical trees of the particle systems and plot its average over repeated runs against dimension in Figure 4b. We observe that the number of roots at the terminal time decreases in the "fixed N" regime. However, it appears stable when either N increases linearly with d in the adaptive SMCS, or when T scales linearly with d for fixed N. This suggests that the sampler is stable with d in these two regimes, where either the number of particles or the number of intermediate steps increases adequately.

We investigate these regimes further using common measures of Monte Carlo error in Figure 5, such as the mean squared error (MSE) associated with the SMCS estimator of $\mathbb{E}_{\pi}[X] = \int_{\mathsf{X}} x\pi(dx)$ (averaged over all components in Figure 5a). The MSE appears stable in all regimes and even decreases when N increases with d. Figure 5b displays the variance of the logarithm of the normalizing constant estimator Z_T^N against dimension, which appears to increase with d for "fixed N", but looks stable in the other two regimes, matching the behaviour of the number of roots in Figure 4b. These results confirm that SMCS can indeed deliver a stable accuracy for a polynomial cost as the dimension d increases, in settings where importance sampling would fail.

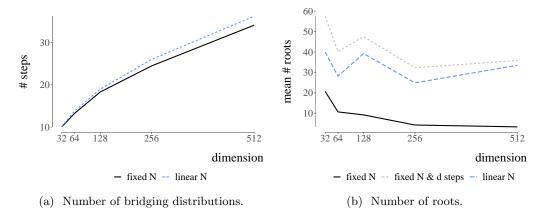


Figure 4: Normal example of Section C. Number of distributions T chosen by an adaptive SMCS (left). Number of roots in the genealogical trees, in different regimes (right). Plots are obtained by averaging 100 independent repeats.

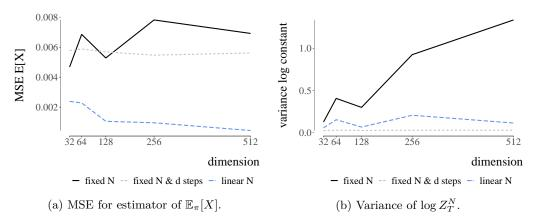


Figure 5: Normal example of Section C. MSE for estimator of $\mathbb{E}_{\pi}[X]$ (left) and variance of log Z_T^N (right) with increasing dimension. Plots are obtained by averaging 100 independent repeats.

D Details concerning the experiments of the article

We provide the implementation details of SMCS that was used to generate the figures in Section 5 of the article. The problem settings are summarized in Table 1.

To obtain Figures 2a-2b we proceeded as follows. We assimilate the data in batches of size 10, and we introduce intermediate distributions using a geometric path between successive partial posteriors $p(d\beta|x_{1:10t},y_{1:10t})$ and $p(d\beta|x_{1:10(t+1)},y_{1:10(t+1)})$, with the convention that $p(d\beta|x_{1:10t},y_{1:10t})$ is $p(d\beta)$ (the prior distribution) for t=0. Each SMCS run employs N=1024 particles, an ESS threshold of $\kappa=0.5$ to determine intermediate distributions between two partial posteriors, and 2 HMC iterations per move step with $\varepsilon=0.3\times d^{-1/4}$ and $\lceil \varepsilon^{-1} \rceil$ leap-frog steps. Backward kernels are taken as time reversals of the forward kernels, and multinomial resampling was employed.

To obtain Figures 2c-2d we proceeded similarly but with batches of data of size 100. Tuning choices was otherwise identical to the above description.

Moving on to Section 5.2, we employed Stan (Carpenter et al. 2017) to obtain evaluations of the

	Section 5.1	Section 5.2
	Forest cover type data set	English boarding school data set
Data set	with covariates $x = (x_1, \dots, x_m)$ and cover type $y = (y_1, \dots, y_m)$	with daily counts $y = (y_1, \ldots, y_m)$ of pupils confined to bed
Model	Logistic regression model	Deterministic SIR model $(S_t, I_t, R_t)_{t > t_0}$
Wodel	$p(y x,\beta) = \prod_{i=1}^{m} \mathcal{B}(y_i; (1 + \exp(-x_i^{\top}\beta))^{-1})$	$p(y t_0, \theta) = \prod_{t=1}^{m} \mathcal{NB}(y_t; I_t, \phi_{\text{inv}})$
Parameters	β contains regression coefficients	$\theta = (\gamma, \beta, \phi_{inv})$ contains infection rate, recovery rate and dispersion
Prior distribution	$p(eta) = \prod_{i=1}^d \mathcal{N}(eta_i; 0, 10)$	$p(\theta) = \mathcal{TN}(\gamma; 0.4, 0.5^2) \mathcal{TN}(\beta; 2, 1) \mathcal{E}(\phi_{\text{inv}}; 5)$
Target distribution π	Posterior distribution $\pi(\beta) = p(\beta x, y)$	Posterior distribution $\pi(\theta) = p(\theta t_0, y)$
Normalizing constant Z	Marginal likelihood $Z = p(y x)$	Marginal likelihood $Z(t_0) = p(y t_0)$

Table 1: Summary of examples in Section 5 of the article. \mathcal{B} denotes the Bernoulli distribution, \mathcal{NB} the Negative Binomial distribution, \mathcal{TN} the Truncated Normal distribution with support on \mathbb{R}_+ and \mathcal{E} the exponential distribution.

target density and its gradient. The function integrate_ode_rk45 of Stan was used to solve the SIR ordinary differential equation. To obtain the partial posteriors shown in Figures 3c-3d we first ran a basic MCMC algorithm targeting the posterior distribution given the first three observations. Specifically we employed a Metropolis–Rosenbluth–Teller–Hastings algorithm with Normal random walk proposals, using a covariance matrix adapted during initial runs, and using a diagonal matrix with entries 0.01 in the very first run, along with the starting state $\log \gamma = -1$, $\log \beta = 1$, $\log \phi_{\rm inv} = -1$. We then calibrated a 3-dimensional Normal distribution using the mean and variance of the MCMC samples, to define π_0 . Specifically we obtained

$$\pi_0(\log \gamma, \log \beta, \log \phi_{\text{inv}}) = \mathcal{N} \left(\begin{pmatrix} -0.97 \\ 0.49 \\ -2.6 \end{pmatrix}, \begin{pmatrix} 1.59 & 0.25 & 0.16 \\ 0.25 & 0.06 & 0.04 \\ 0.16 & 0.04 & 1.08 \end{pmatrix} \right),$$

for the transformed parameters ($\log \gamma, \log \beta, \log \phi_{\rm inv}$). We employed geometric paths interpolating between π_0 and the posterior distribution given three observations, and then between successive partial posteriors, assimilating observations one by one. We ran SMCS with N=512 particles, ESS threshold of $\kappa=0.5,\ 2$ HMC iterations per move step, with stepsize of $\varepsilon=0.1$ and 10 leap-frog steps. Each backward kernel was set as the time reversal of the associated forward kernel. Multinomial resampling was employed.

To obtain the marginal likelihood plot in Figure 3b, we employed SMCS using the path of partial posteriors, with geometric paths interpolating between successive partial posteriors, and started from π_0 , exactly as described above. The only difference is that we used N=4096 particles and 3 HMC iterations per move step, resulting in a smaller variation across 5 independent runs.

E Logistic regression: different paths

We consider the logistic regression example described in Section 5.1 of the article, and mentioned also in Section 2.2. We used N = 1024 particles and an ESS threshold of $\kappa = 0.5$. Using the first m = 1000 rows of the data, Figure 6 shows the mean and variance of the d = 11 components

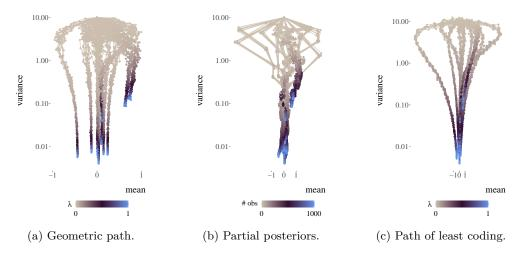


Figure 6: Three paths of distributions connecting the prior to the posterior in a logistic regression example described in Section 5.1 of the article, represented by lines in the mean-variance plane, for each component and 10 independent runs.

of β for three paths of distributions: a geometric path (6a), a path of partial posteriors where observations are assimilated in batches of size 10 (6b), and a path of "least coding effort" using the Pólya–Gamma Gibbs sampler (6c) with scaled covariates $\lambda_t x$ and $\lambda_t \in [0, 1]$. HMC moves were employed for the first two paths, with stepsize $\varepsilon = 0.3 \times d^{-1/4}$, $\lceil \varepsilon^{-1} \rceil$ leap-frog steps, and 10 independent repeats are shown. In all cases, we set the backward kernels to be the time reversal of the corresponding forward kernels, and employed multinomial resampling for all simulations. The three paths start and end at the same distributions but the intermediate distributions are visibly different.

F Partial posterior averaged over orderings

We illustrate the usefulness of unbiased estimators in the setting of logistic regression, as in Section 5.1 of the article. As described in Middleton et al. (2019), unbiased estimators can be generically obtained from SMCS through the coupling of an MCMC scheme proposed in Andrieu et al. (2010), known as "particle independent Metropolis—Hastings" (PIMH).

Suppose that one of the covariates in the regression is actually a random draw from another model, as in two-step estimation (Murphy & Topel 2002), and that we want to propagate that uncertainty onto the posterior. In the Bayesian terminology, this could lead to a "cut distribution" (Plummer 2015). The same computational challenge occurs when some data are missing and multiple imputation is performed (Rubin 1996), or in the context of propensity scores (Zigler & Dominici 2014), or when bagging posteriors (Bühlmann 2014). All these cases are instances of the generic question of approximating $\pi(dx) = \int \pi(dx|\eta)g(d\eta)$, where we can sample from $\eta \sim g$ and design a Monte Carlo method to approximate the conditional distribution $\pi(dx|\eta)$. With unbiased approximations of $\pi(dx|\eta)$ for any $\eta \sim g$, we obtain an unbiased approximation of $\pi(dx)$ itself.

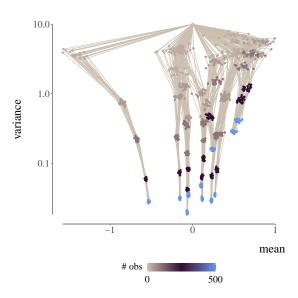


Figure 7: Logistic regression with forest cover type data. Path of partial posteriors averaged over orderings of the data. The ten realizations are obtained by non-parametric bootstrap from R = 1000 independent unbiased estimators.

Here we consider a variant of the path of partial posteriors for logistic regression, $\pi_m(d\beta)$ $p(d\beta|x_{1:m},y_{1:m})$ given m observations. This path usually depends on a specific ordering of the observations. As an alternative we consider the posterior distribution averaged over orderings, $\pi_m^{\star}(d\beta) = (m!)^{-1} \sum_{\sigma} p(d\beta|x_{\sigma(1:m)}, y_{\sigma(1:m)})$ where $\sigma(1:m)$ denotes the first m elements of a permutation of the entire data set. To obtain unbiased estimators, we sample m observations from the data set at random without replacement, and run coupled PIMH chains (Middleton et al. 2019) targeting $p(d\beta|x_{\sigma(1:m)}, y_{\sigma(1:m)})$ using SMCS with N=128 particles as proposals. Each SMCS run employs HMC moves with stepsize $\varepsilon = 0.3 \times d^{-1/4}$ and 3 leap-frog steps. The schedule and the mass matrices are obtained using an initial run of adaptive SMCS on a data set of the same size m, and these tuning parameters are then fixed in the generation of unbiased estimators. Indeed the use of adaptive techniques would jeopardize the lack-of-bias property of Z_T^N and thus could change the target distribution of the PIMH kernels. We compute R=1000 independent unbiased estimators for each m, and use empirical averages to approximate $\pi_m^{\star}(d\beta)$. Figure 7 illustrates the evolution of the means and variances of β as m increases. These distributions can be interpreted as the posterior distributions given m randomly chosen observations from the data set, as opposed to conditioning on the first m observations in an arbitrary order.

G Laplace approximations to initialize SMCS

Bayesian asymptotics provide useful strategies for Monte Carlo computation. For example, we can use a Laplace approximation of the posterior as initial distribution π_0 , i.e. a Normal distribution centered at the maximum likelihood estimate (MLE) and with covariance given by the inverse of the information matrix at the MLE (e.g. Chopin & Ridgway 2017).

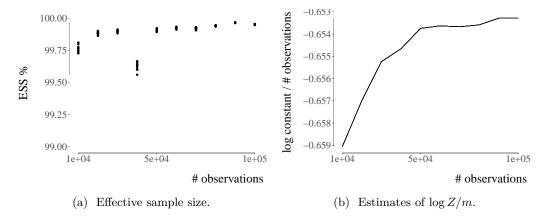


Figure 8: Logistic regression with forest cover type data. ESS against number of observations m (left) and estimates of $\log Z/m$ (right), when initializing from a Laplace approximation of the posterior.

In the context of Section 5.1, Figure 8a shows that the approximation is extremely accurate when the number of observations m is large and leads to very high effective sample sizes in a single step of importance sampling. Here SMCS employs N=1024 particles, an ESS threshold of $\kappa=0.5$ and HMC moves, with step size $\varepsilon=0.3\times d^{-1/4}$ and $\lceil \varepsilon^{-1} \rceil$ leap-frog steps. The relative variance of Z_T^N is close to zero for data sizes above $m=10^4$. Thus SMCS that employ the ESS criterion to select the next inverse temperature would default back to plain importance sampling. Figure 8b shows the estimates of $\log Z$ divided by the number of observations m; ten repeats are overlaid but the accuracy is such that they are indistinguishable. Some effects of Bayesian asymptotics on the performance of SMCS are studied in Chopin (2002), samplers for tall data settings are proposed in Gunawan et al. (2020), and approximate samplers for sequential inference in Gerber & Douc (2020).