# Resource-Efficient Speech Mask Estimation for Multi-Channel Speech Enhancement

1

Lukas Pfeifenberger, Matthias Zöhrer, Günther Schindler, Wolfgang Roth, Holger Fröning and Franz Pernkopf, *Senior Member, IEEE* 

#### Abstract

While machine learning techniques are traditionally resource intensive, we are currently witnessing an increased interest in hardware and energy efficient approaches. This need for resource-efficient machine learning is primarily driven by the demand for embedded systems and their usage in ubiquitous computing and IoT applications. In this article, we provide a resource-efficient approach for multi-channel speech enhancement based on Deep Neural Networks (DNNs). In particular, we use reduced-precision DNNs for estimating a speech mask from noisy, multi-channel microphone observations. This speech mask is used to obtain either the *Minimum Variance Distortionless Response* (MVDR) or *Generalized Eigenvalue* (GEV) beamformer. In the extreme case of binary weights and reduced precision activations, a significant reduction of execution time and memory footprint is possible while still obtaining an audio quality almost on par to single-precision DNNs and a slightly larger *Word Error Rate* (WER) for single speaker scenarios using the WSJ0 speech corpus.

#### **Index Terms**

Resource-efficient machine learning, multi-channel speech enhancement, speech mask estimation, binary neural networks

# I. INTRODUCTION

Deep Neural Networks (DNNs), the workhorse of speech-based user interaction systems, prove particularly effective when big amounts of data and plenty of computing resources are available. However, in many real-world applications the limited computing infrastructure, latency and the power constraints during the operation phase effectively suspend most of the current resource-hungry DNN approaches. Therefore, there are several key challenges which have to be jointly considered to facilitate the usage of DNNs when it comes to edge-computing implementations:

- Efficient representation: The model complexity measured by the number of model parameters should match the limited resources of the computing hardware, in particular regarding memory footprint.
- Computational efficiency: The model should be computationally efficient during inference, exploiting the available hardware optimally with respect to time and energy. Power constraints are key for embedded systems, as the device lifetime for a given battery charge needs to be maximized.
- Prediction quality: The focus is usually on optimizing the prediction quality of the models. For embedded devices, model complexity versus prediction quality trade-offs must be considered to achieve good prediction performance while simultaneously reducing computational complexity and memory requirements.

DNN models use GPUs to enable efficient processing, where single precision floating-point numbers are common for parameter representation and arithmetic operations. To facilitate deep models in today's consumer electronics, the model usually has to be scaled down to be implemented efficiently on embedded or low power systems. Most research emphasizes one of the following two techniques: (i) reduce model size in terms of number of weights and/or neurons [1], [2], [3], [4], [5], [6], or (ii) reduce arithmetic precision of parameters and/or computational units [7], [8], [9], [10]. Evidently, these two basic techniques are almost "orthogonal directions" towards efficiency in DNNs, and they can be naturally combined, e.g. one can do both sparsify the model and reduce arithmetic precision. Both strategies reduce the memory footprint accordingly and are vital for the deployment of DNNs in many real-world applications. This is especially important as reduced memory requirements are one of the main contributing factors reducing the energy consumption [2], [11], [12]. Apart from that, model size reduction and sparsification techniques such as weight pruning [13], [1], [2], weight sharing [14], knowledge distillation [15] of special weight matrix structures [16], [17], [18] also impacts the computational demand measured in terms of number of arithmetic operations. Unfortunately, this reduction usually does not directly translate into savings of wall-clock time, as current hardware and software are not well-designed to exploit model sparseness [19]. Instead, reducing parameter precision proves quite effective for improving execution time on CPUs [20], [21] and specialized hardware such as FPGAs [22]. When the precision of the inference process is driven to the extreme, i.e. assuming binary weights  $W \in \{-1, 1\}$  or ternary weights  $W \in \{-1, 0, 1\}$ in conjunction with binary inputs and binary activation functions  $\sigma(x) \in \{-1,1\}$ , floating or fixed point multiplications

L. Pfeifenberger, M. Zöhrer, W. Roth and F. Pernkopf are with the Intelligent Systems Group at the Signal Processing and Speech Communication Laboratory, Graz University of Technology, Graz, Austria.

G. Schindler and H. Fröning are with the Institute of Computer Engineering, Ruperts Karls University, Heidelberg, Germany.

This work was supported by the Austrian Science Fund (FWF) under the project number I2706-N31. We acknowledge Ognios GmbH for supporting Lukas Pfeifenberger. Furthermore, we acknowledge NVIDIA for providing GPU computing resources.

Due to steadily decreasing cost of consumer electronics, many state-of-the-art HMI systems include *multi-channel speech* enhancement (MCSE) as a pre-processing stage. In particular, beamformers (BF) spatially separate background noise from the desired speech signal. Common BF methods include the *Minimum Variance Distortionless Response* (MVDR) beamformer [23] and the *Generalized Eigenvalue* (GEV) beamformer [24]. Both MVDR and GEV beamformers are frequently combined with DNN-based mask estimators, estimating a gain-mask to obtain the spatial *Power Spectral Density* (PSD) matrices of the desired and interfering sound sources. Mask-based BFs are amongst state-of-the-art beamforming approaches [25], [26], [27], [28], [29], [30], [31], [32], [33]. However, they are computational demanding and need to be trimmed down to facilitate the usage in low-resource applications.

In this paper, we investigate the trade-off between performance and resources in MCSE systems. We exploit Bi-directional Long Short-Term Memory (BLSTM) architectures to estimate a gain mask from noisy speech signals, and combine it with both the GEV and MVDR beamformers [29]. We analyze the computational demands of the overall system and highlight techniques to reduce the computational load. In particular, we observe that the computational effort for mask estimation is by orders of magnitude larger compared to subsequent beamforming. Hence, we concentrate on efficient mask estimation in the remainder of the paper. We limit the numerical precision of the mask estimation DNN's weights and after each processing step in the forward pass (i.e. inference) to either 8, 4 or 1 bits. This makes the MCSE system both resource and memory efficient. We report both perceptual audio quality and speech intelligibility of the overall MCSE system in terms of SNR improvement and *Word Error Rate* (WER) using the Google Speech-to-Text API [34]. In particular, we use the WSJ0 corpus [35] in conjunction with simulated room acoustics to obtain 6 channel data of multiple, moving speakers [36]. When reducing the numerical precision DNN's can be readily exploited on today's hardware, by benchmarking the core operation of binary DNNs (BNNs), i.e. binary matrix multiplication, on NVIDIA Tesla K80 and ARM Cortex-A57 architectures.

The paper is structured as follows. In Section II we introduce the MCSE system. We highlight both MVDR and GEV beamformers and introduce DNN-based mask estimators. Section III provides details about the computational complexity of the MCSE system. We introduce reduced-precision LSTMs and discuss efficient representations in detail. In Section IV we present experiments of the MCSE system. In particular, the experimental setup and the results in terms of SNR and WER accuracy are discussed. Section V concludes the paper.

# II. MULTI-CHANNEL SPEECH ENHANCEMENT SYSTEM

The acoustic environment of our MCSE system consists of up to C independent sound sources, i.e. human speech or ambient noise. The sound sources may be non-stationary, due to moving speakers, and their spatial and temporal characteristics are unknown.

The speech enhancement system itself is composed of a circular microphone array with M microphones, a DNN to estimate gain masks from the noisy microphone observations, and a *broadband beamformer* to isolate the desired signal as shown in Figure (1).

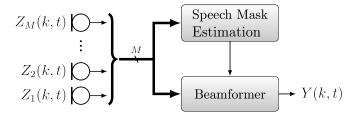


Fig. 1: System overview, showing the microphone signals  $Z_m(k,t)$  and the beamformer output Y(k,t) in frequency domain.

The signal at the microphones is a mixture of all C sources, i.e. in short-time Fourier transform (STFT) domain

$$\mathbf{Z}(k,t) = \sum_{c=1}^{C} \mathbf{X}_{c}(k,t), \tag{1}$$

<sup>1</sup>Due to finite precision, in fact any DNN is discrete valued. However, we use this term here to highlight the extremely low number of values.

where the time-frequency bins of all M microphones are stacked into a  $M \times 1$  vector  $\mathbf{Z}(k,t) = [Z_1(k,t), \ldots, Z_M(k,t)]^T$ . The vector  $\mathbf{X}_c(k,t)$  represents the  $c^{\text{th}}$  sound source at all M microphones at frequency bin  $k = 1, \ldots, K$  and time frame t.<sup>2</sup> Each sound source is composed of a monaural recording  $X_c(k,t)$  convolved with the Acoustic Transfer Function (ATF)  $\mathbf{A}_c(k,t)$ , i.e.

$$\boldsymbol{X}_{c}(k,t) = \boldsymbol{A}_{c}(k,t)\boldsymbol{X}_{c}(k,t), \qquad (2)$$

where  $A_c(k,t)$  models the acoustic path from the  $c^{\text{th}}$  sound source to the microphones, including all reverberations and reflections caused by the room acoustics [37]. In the near field of the array, the ATFs can be modeled by a *finite impulse response* (FIR) filter [38]. The filter characteristics varies with the movement of the speaker, i.e. it is non-stationary. Without loss of generality, we specify the first source c = 1 to be the desired source, i.e.  $S(k,t) = X_1(k,t)$ , and the interfering signal as the sum of the remaining sources, i.e.  $N(k,t) = \sum_{c=2}^{C} X_c(k,t)$ . The spatial PSD matrix for the desired signal is given as [39]

$$\boldsymbol{\Phi}_{SS}(k) = \mathbb{E}\{\boldsymbol{S}(k,t)\boldsymbol{S}^{H}(k,t)\},\tag{3}$$

and for the interfering signal

$$\boldsymbol{\Phi}_{NN}(k) = \mathbb{E}\{\boldsymbol{N}(k,t)\boldsymbol{N}^{H}(k,t)\}.$$
(4)

The aim of beamforming is to recover the desired source S(k,t) while suppressing the interfering sources N(k,t) at the same time. We use a *filter and sum* beamformer [40], where each microphone signal  $Z_m(k,t)$  is weighted with the beamforming weights  $W_m(k)$ , prior to summation into the result Y(k,t), i.e.

$$Y(k,t) = \boldsymbol{W}^{H}(k)\boldsymbol{Z}(k,t),$$
(5)

where  $\boldsymbol{W}(k) = \begin{bmatrix} W_1(k), \dots, W_M(k) \end{bmatrix}^T$ .

## A. MVDR Beamformer

The MVDR beamformer [38], [41] minimizes the signal energy at the output of the beamformer, while maintaining an undistorted response with respect to the *steering vector*  $v_S(k)$ , i.e. its weights  $W_{MVDR}$  are

$$\boldsymbol{W}_{MVDR} = \frac{\boldsymbol{\Phi}_{NN}^{-1} \boldsymbol{v}_S}{\boldsymbol{v}_S^H \boldsymbol{\Phi}_{NN}^{-1} \boldsymbol{v}_S}.$$
(6)

The steering vector  $v_S(k)$  guides the beamformer towards the direction of the desired signal. This direction can be determined using *Direction Of Arrival* (DOA) estimation algorithms [42], [43], [44], [45]. However, In real-world application this is sub-optimal, as it does not consider reverberations and multi-path propagations. Assuming that the PSD matrix of the desired source is known, the steering vector can be obtained in signal subspace [41] using Eigenvalue decomposition (EVD) of the PSD matrix  $\Phi_{SS}(k)$ . In particular, the eigenvector belonging to the largest eigenvalue is used as steering vector  $v_S(k)$ .

## B. GEV Beamformer

An alternative to the MVDR beamformer is the GEV beamformer [24], [46]. It determines the filter weights W to maximize the SNR  $\xi$  at the beamformer output, i.e.

$$W_{GEV} = \underset{W}{\arg\max}\,\xi,\tag{7}$$

where

$$\xi = \frac{\boldsymbol{W}^{H} \boldsymbol{\Phi}_{SS} \boldsymbol{W}}{\boldsymbol{W}^{H} \boldsymbol{\Phi}_{NN} \boldsymbol{W}}.$$
(8)

Eq. (7) can be rewritten as a generalized Eigenvalue problem [46]:

$$\Phi_{SS}W = \xi \Phi_{NN}W,\tag{9}$$

where W is the eigenvector belonging to the largest eigenvalue of  $\Phi_{NN}^{-1}\Phi_{SS}$ . To compensate for the amplitude distortions [24] of the beamforming filter  $W_{GEV}$ , we choose the two reference implementations from [29], i.e. the GEV-PAN, GEV-BAN postfilters.

<sup>2</sup>For the sake of brevity, the frequency and time frame indices will be omitted where the context is clear.

# C. PSD Matrix Estimation

The spatial PSD matrix  $\Phi_{SS}(k)$  can be approximated using

$$\hat{\Phi}_{SS}(k,t) = \frac{1}{L} \sum_{l=t-L/2}^{t+L/2} Z(k,l) Z^{H}(k,l) p(k,l),$$
(10)

and the gain mask p(k,t) for the speech signal. Analogously,  $\hat{\Phi}_{NN}(k,t)$  can be estimated using the gain mask q(k,t) for the interfering signal. Note that the window length L defines the number of time frames used for estimating the PSD matrices. For moving sources, L has to be sufficiently large to obtain well estimated PSD matrices. If L is too large, the estimated PSD matrices might fail to adapt quickly enough to changes in the spatial characteristics of the moving sources. An alternative is provided by recursive estimation, i.e.

$$\hat{\boldsymbol{\Phi}}_{SS}(k,t) \leftarrow \hat{\boldsymbol{\Phi}}_{SS}(k,t-1) [1-p(k,t)] + \boldsymbol{Z}(k,t) \boldsymbol{Z}^{H}(k,t) p(k,t).$$
(11)

This *online processing* [47] allows to adapt the MVDR or GEV beamformer at each time frame t. This recursive estimation is initialized using Eq. (10).

### D. Recursive Eigenvector Tracking

If Eq. (10) is used, the generalized Eigenvalue decomposition in Eq. (9) has to be performed for every time-frequency bin. This expensive operation can be circumvented by *recursive Eigenvector tracking* using Oja's method [48]; i.e.

$$\begin{aligned} \boldsymbol{W}'(k,t) &\leftarrow \boldsymbol{W}'(k,t-1) \\ &\quad -\alpha \hat{\boldsymbol{\Phi}}_{NN}(k,t) \boldsymbol{W}'(k,t-1) \\ &\quad +\alpha \hat{\boldsymbol{\Phi}}_{SS}(k,t) \boldsymbol{W}(k,t-1) \quad \text{, and} \end{aligned} \tag{12}$$
$$\boldsymbol{W}(k,t) &\leftarrow \frac{\boldsymbol{W}'(k,t)}{||\boldsymbol{W}'(k,t)||_2}. \end{aligned}$$

Note that the GEV-PAN and GEV-BAN postfilters from [29] are not affected by the normalization operation in Eq. (12). When using the MVDR beamformer, tracking the largest eigenvector of  $\hat{\Phi}_{SS}(k,t)$  is done in a similar fashion.

#### E. DNN-based Speech Mask Estimation

The DNN used to estimate the gain mask for the beamformer uses the noisy microphone observations Z(k,t) as features. In particular, the features per time-frequency-bin are defined as  $x(t,k) = [\operatorname{Re}\{\overline{Z}(k,t)\}, \operatorname{Im}\{\overline{Z}(k,t)\}]$ , where  $\overline{Z}(k,t)$  is a whitened and phase-normalized version of Z(k,t). Further details on whitening can be found in [29]. For M microphones, x(t,k) contains 2M real-valued elements. The DNN processes K frequency bins at a time, hence each time frame t uses the feature vector  $\mathbf{x}(t) = [x(t,0), x(t,1), \dots, x(t,K-1)]$  as input. It contains 2MK elements.

Figure 2 shows the architecture of the DNN consisting of *Dense layers* and BLSTM units. Similar architectures for speech mask estimation can be found in [49], [26], [50], [31].

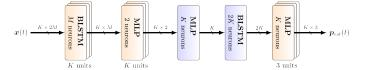


Fig. 2: Mask estimation DNN.

The first BLSTM layer consists of two separate LSTM units [51], each with 2M neurons for each frequency bin. While the first LSTM processes the data in forward direction (i.e. one time frame after another), the second LSTM operates in backward direction. The output of both LSTMs is then concatenated to an intermediate vector with 2K elements. The second and third layer consists of a Dense layer. The first three layers reduce the feature vector size from 2M elements per time-frequency bin down to 1. Note that those layers have very few weights, as they consist of K independent units with M neurons each. The fourth layer is a BLSTM processing all K frequency bins at a time. Finally, three separate Dense layers are used. The first dense layer estimates the mask for the desired source, the second estimates the mask for the interfering sources, and the third estimates the mask for time-frequency bins which are not assigned to the other two classes. The activation function of this layer is a softmax, so that the sum of each of the three masks is 1 for each time-frequency bin, i.e.  $\sum_{i=1}^{3} p_{est}(k, t, i) \stackrel{!}{=} 1$ .

#### III. COMPUTATIONAL EFFICIENCY OF THE MCSE SYSTEM

## A. Complexity analysis of MCSE system

Table I shows both the computational complexity and the number of *multiply-and-accumulate* (MAC) operations for the proposed DNN-based mask estimator (cf. Section 2). Overall, 5562e6 MAC operations are needed to compute a gain-mask given a multi-channel signal with M = 6 microphones, K = 513 frequency bins and T = 500 frames. Table II shows the MAC operations of a static and dynamic beamformer, needed to infer the target speech. Static beamformers, which do not track moving targets have a reduced computational overhead compared to dynamic variants, computing the beamforming weight for every time-step. However, the overall computational complexity is orders of magnitude lower compared to the DNN-based mask estimator. This indicates that significant computational savings can be obtained when optimizing DNNs with respect to resource efficiency.

TABLE I: Computational complexity for the DNN-based mask estimator.

Layer	Shape	Weights	MAC
BLSTM	$16 \times K \times 2M \times M$	590976	295e6
Dense layer	$K \times M \times 2$	6156	3e6
Dense layer	$2K \times K$	526338	263e6
BLSTM	$16 \times K \times 2K$	8421408	4211e6
Dense layer	$3 \times 2K \times K$	1579014	790e6
Total		11123892	5562e6

TABLE II: Computational	complexity of a st	tatic- and dynamic GEV	beamformer.

Mode	Layer	Complexity	MAC
static	Eq. 10	$\mathcal{O}(T * 2 * K * M^2)$	18e6
static	Eq. 9	$\mathcal{O}(K * M^3)$	0.1e6
Total			18.1e6
dynamic	Eq. 10	$\mathcal{O}(T * 2 * K * M^2)$	18e6
dynamic	Eq. 9	$\mathcal{O}(T * K * M^3)$	55e6
Total			73e6

Reducing the precision of the DNN-based mask estimators reduces the computational complexity and memory consumption of the overall MCSE system. Reduced precision DNNs can be realized via bit-packing<sup>3</sup> schemes, with the help of processor specific GEMM instructions [52] or can be implemented on a DSP or FPGA.

Computational savings for various 8-bit DNN models on both ARM processors and GPUs have been reported in [53], [54], [55], [52]. In particular, [20] reported that speech recognition performance is maintained when quantizing the neural network parameters to 8 bit fixed-point, while the system runs 3 times faster on a x86 architecture.

In order to demonstrate the advantages that binary computations achieve on other general-purpose processors, we implemented matrix-multiplication operators for NVIDIA GPUs and ARM CPUs. BNNs can be implemented very efficiently as 1-bit scalar products, i.e. multiplications of two vectors  $\mathbf{x}$  and  $\mathbf{y}$  of length N reduce to bit-wise *xnor()* operation, followed by counting the number of set bits with *popc()*, i.e.

$$\mathbf{x} \cdot \mathbf{y} = N - 2 * popc(xnor(\mathbf{x}, \mathbf{y})), x_i, y_i \in \{-1, +1\} \quad \forall i,$$
(13)

where  $x_i$  and  $y_i$  denote the *i*<sup>th</sup> element of **x** and **y**, respectively. We use the matrix-multiplication algorithms of the MAGMA and Eigen libraries and replace float multiplications by *xnor()* operations, as depicted in Equation (13). Our CPU implementation uses NEON vectorization in order to fully exploit SIMD instructions on ARM processors. We report execution time of GPUs and ARM CPUs in Table III. As can be seen, binary arithmetic offers considerable speed-ups over single-precision with manageable implementation effort. This also affects energy consumption since binary values require less off-chip accesses and operations. Performance results of x86 architectures are not reported because neither SSE nor AVX ISA extensions support vectorized *popc()*.

TABLE III: Performance metrics for matrix · matrix multiplications on a NVIDIA Tesla K80 and ARM Cortex-A57.

arch	matrix size	time (float32)	time (binary)	speed-up
GPU	256	0.14ms	0.05ms	2.8
GPU	513	0.34ms	0.06ms	5.7
GPU	1024	1.71ms	0.16ms	10.7
GPU	2048	12.87ms	1.01ms	12.7
ARM	256	3.65ms	0.42ms	8.7
ARM	513	16.73ms	1.43ms	11.7
ARM	1024	108.94ms	8.13ms	13.4
ARM	2048	771.33ms	58.81ms	13.1

<sup>3</sup>https://github.com/google/gemmlowp

## B. Reduced Precision DNNs

We exploit reduced-precision weights and limit the numerical precision of a DNN-based mask estimator to either 8- or 4 bit fixed-point representations or to binary weights. Recently, there has been numerous extensions to train DNNs with limited precision [8], [56], [57], [58].

1) DNN with Low-precision Weights: The weights and activations of a DNN often lie within a small range, making it possible to introduce quantization schemes. Implementations like [9], [21] use reduced precision for their DNN's weights. In [20], an improvement of inference speed of factor 3 for fixed-point implementation on a general purpose hardware has been reported. Hence, we consider a fixed-point representation of the computed values in the *forward pass* of our DNN [58]. In particular, we use 8- and 4 bit weights, which represent the Q2.6 and Q2.2 fractional formats, respectively. After each layer, we use batch normalization to ensure the activations to fit within  $\in [-2, +2]$ . The accumulation of the values in the dot products and the batch normalization are performed with high precision, while the multiplication is performed at lower precision.

During training we compute the gradient and update the weights using float32, while the precision is only reduced accordingly in the forward pass<sup>4</sup>. This is known as *straight through estimator* (STE) [7], [8], where the parameter update is performed in full-precision. Usually, when deploying the DNN in an application, only the forward-pass calculations are required. Hence, the reduced-precision weights can be used, reducing memory requirements by a factor of 4 or 8 compared to 32-bit weight representations. Figure 3 shows a reduced-precision LSTM cell. Besides the well-known gating and *vector-matrix* computations of LSTMs, bit clipping operations are introduced after each mathematical operation. Details of the LSTM cell can be found in [51].

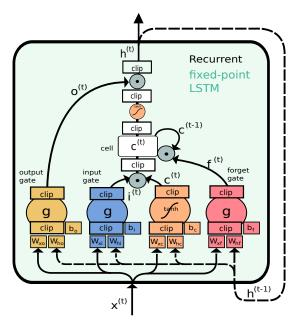


Fig. 3: Reduced precision LSTM cell, using bit-clipping to either 4- or 8 bit fixed-point representation after each mathematical operation.

2) DNN with Binary Weights: In [7], binary-weight DNNs are trained using the STE, i.e. deterministic and stochastic rounding is used during forward propagation, and the full-precision weights are updated based on the gradients of the quantized weights. In [59], STE is used to quantize both the weights and the activations to a single bit and sign functions respectively. [60] trained ternary weights  $W \in \{-a, 0, a\}$  by setting weights below or above a certain threshold  $\Delta$  to  $\pm a$ , or zero otherwise. This has been extended in [61] to ternary weights  $w \in \{-a, 0, b\}$  by learning the factors a > 0 and b > 0 using gradient updates and a different threshold  $\Delta$  has been applied.

When dealing with recurrent architectures such as LSTMs, [9] observed that recent reduced-precision techniques for BNNs [7], [59] cannot be directly extended to recurrent layers. In particular, a simple reduction of the precision of the forward pass to 1 bit in the LSTM layers suffers from severe performance degradation as well as the vanishing gradient problem. In [61], [62] batch-normalization and a weight-scaling is applied to the recurrent weights to overcome this problem. We adopt this approach, i.e. introducing a trainable scaling parameter *s*, which maps the range of the recurrent activations to  $\{-s, s\}$ . Hence, each of the recurrent weight matrices  $W_{ho}, W_{hi}, W_{hc}$  and  $W_{hf}$  has its own scaling factor, i.e.  $\{s_{hi}, s_{ho}, s_{hc}, s_{hf}\}$ .

<sup>&</sup>lt;sup>4</sup>The derivative is computed with respect to the quantized weights as in [7], [8], [9].

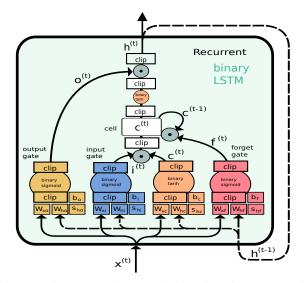


Fig. 4: Binary LSTM, using both binary weights and binary activation functions and scaling parameters  $\{s_{hi}, s_{ho}, s_{hc}, s_{hf}\}$ .

See also Fig. 4. This limits the recurrent weights to small values, preventing the LSTM to reach unstable states, i.e. avoids accumulating the cell states to large numbers. For binary weights, the LSTM cell equations are given as:

$$\mathbf{i}^{(t)} = \sigma_b(\mathbf{W}_{xi}\mathbf{x}^{(t)} + (\mathbf{W}_{hi}\mathbf{h}^{(t-1)}) \odot s_{hi} + \mathbf{b}_i)$$
(14a)

$$\mathbf{f}^{(t)} = \sigma_b(\mathbf{W}_{xf}\mathbf{x}^{(t)} + (\mathbf{W}_{hf}\mathbf{h}^{(t-1)}) \odot s_{hf} + \mathbf{b}_f)$$
(14b)

$$\mathbf{o}^{(t)} = \sigma_b(\mathbf{W}_{xo}\mathbf{x}^{(t)} + (\mathbf{W}_{ho}\mathbf{h}^{(t-1)}) \odot s_{ho} + \mathbf{b}_o)$$
(14c)

$$\tilde{\mathbf{c}}^{(t)} = \tanh_b(\mathbf{W}_{xc}\mathbf{x}^{(t)} + (\mathbf{W}_{hc}\mathbf{h}^{(t-1)}) \odot s_{hc} + \mathbf{b}_c)$$
(14d)

$$\mathbf{c}^{(t)} = \mathbf{f}^{(t)} \odot \mathbf{c}^{(t-1)} + \mathbf{i}^{(t)} \odot \tilde{\mathbf{c}}^{(t)}$$
(14e)

$$\mathbf{h}^{(t)} = \mathbf{o}^{(t)} \odot \tanh_b(\mathbf{c}^{(t)}), \tag{14f}$$

where  $\sigma_b(\cdot)$  and  $\tanh_b(\cdot)$  are a binary version (i.e. hard sigmoid and sign function [7]) of the well-known *sigmoid* and *tanh* activation functions. The weights W and biases b are the binary network parameters (i.e. with values of  $\{-1, 1\}$ ), and  $\{s_{hi}, s_{ho}, s_{hc}, s_{hf}\}$  are the scaling parameters for the recurrent network weights.

#### IV. EXPERIMENTS

### A. Experimental Setup

The performance of the multi-channel speech enhancement system is demonstrated by simulating a typical living room scenario with two static speakers  $S_1$  and  $S_2$ , two moving speakers  $D_1$  and  $D_2$ , and an isotropic background noise source I similar as in [29]. The floor plan of the setup is shown in Figure 5. The circular microphone array with M = 6 microphones and a diameter of 86mm is shown in red labeled as *Mic*. Head movements of the static speakers  $S_1$  and  $S_2$  are simulated by random 3D position changes within 20cm. The trajectory of the moving speakers  $D_1$  and  $D_2$  random within a region of  $2m \times 4m$  on both sides of the microphone array. The movement velocity is constant at  $0.5\frac{m}{s}$ .

We specify five scenarios for our experiments using this shoebox model:

- 1) Random vs. isotropic (R-I): A static speaker with head movements is the *random* source. The position is randomly selected in the room for each new utterance to prevent the model from learning the position of the speaker.
- 2) Static1 vs. isotropic ( $S_1$ -I): A stationary speaker at fixed position  $S_1$  and an isotropic background noise are used in this scenario. The head movements cause a varying phase especially at higher frequencies.
- Static1 vs. static2 + isotropic (S<sub>1</sub>-S<sub>2</sub>I): Two simultaneously talking speakers at position S<sub>1</sub> and S<sub>2</sub> embedded in isotropic background noise are used in this scenario.
- Dynamic1 vs. isotropic (D<sub>1</sub>-I): The speaker moving in region D<sub>1</sub> has to be tracked in the presence of ambient background noise. This challenges the tracking capabilities of the DNN mask estimation.
- 5) Dynamic1 vs. dynamic2 + isotropic ( $D_1$ - $D_2$ I): The separation capabilities of two speakers moving in  $D_1$  and  $D_2$  embedded in background noise is analysed.

These experimental setups are summarized in Table IV:

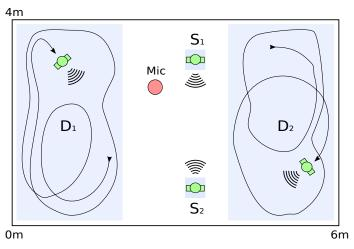


Fig. 5: Shoebox model of a living room showing two stationary sound sources  $S_1$  and  $S_2$ , and two dynamic sound sources  $D_1$  and  $D_2$ . The microphone array (Mic) is visualized as red circle.

	<b>T</b> • • 1		•	• . •	1 1	1 1
	Experimental	cotune	110100	a virtual	chochov	model
INDLE IV.	Experimental	sciups	using	a viituai	SHOUDDA	mouci.

Experiment #	Desired source	Interfering source(s)
1	random R	isotropic I
2	<b>S</b> 1	isotropic l
3	S1	$S_2$ , isotropic I
4	D <sub>1</sub>	isotropic I
5	$D_1$	$D_2$ , isotropic I

### B. Data Generation

We use the *Image Source Method* (ISM) [36], [63] to simulate the ATFs in Eq. (2). This enables to generate multi-channel recordings from a monaural source. The room is modeled as shoebox with a reflection coefficient of  $\beta = 0.85$  for each wall. The reflection order is 10 which results in a reverberation time of 500ms. We generate a new set of ATFs every 32ms for the moving sources. The isotropic background noise is determined as

$$\boldsymbol{X}_{n}(k,t) = \boldsymbol{U}(k,t)\boldsymbol{X}_{n}(k,t), \tag{15}$$

where  $X_n(k,t)$  is the monaural noise source,  $U(k,t) = E(k)\Lambda(k)^{0.5} e^{i\varphi(k,t)}$ ,  $\Lambda(k)$  and E(k) denotes the eigenvalue and eigenvector matrices of the spatial coherence matrix  $\Gamma(k)$  for a spherical sound field [37]. The  $M \times 1$  vector  $\varphi(k,t)$  denotes a uniformly distributed phase between  $-\pi, \ldots, \pi$ .

# C. Training and Testing

We use 12776 utterances from the  $si_tr_s$  set of the WSJ0 [35] corpus for the speech sources in Eq. (2) for training. Additionally, 20 hours of different sound categories from YouTube [64] are used as isotropic background noise. All recordings are sampled at 16kHz and converted to the frequency domain with K = 513 bins and 75% overlapping blocks. The sources are mixed with equal volume. For testing, we use 2907 utterances from the  $si_et_05$  set of the WSJ0 corpus mixed with Youtube noise.

The ground truth gain masks required for training can be obtained for the desired signal as:

$$p_{opt}(k,l,1) = ||\mathbf{S}(k,t)||_2 > \max\left(||\mathbf{N}(k,t)||_2,\epsilon(k)\right).$$
(16)

The mask for the interfering signals is given as:

$$p_{opt}(k, l, 2) = ||\mathbf{N}(k, t)||_2 > \max\left(||\mathbf{S}(k, t)||_2, \epsilon(k)\right).$$
(17)

The weak signal components, which do not contribute to any of the PSD matrices, are obtained as:

$$p_{opt}(k,l,3) = 1 - p(k,l,1) - p(k,l,2).$$
(18)

Parameter  $\epsilon(k)$  specifies the amount of energy per frequency bin k required for the signal to be assigned to either the desired or interfering class label. Note that the calculation of the ground truth masks requires the corresponding signal energies  $||S(k,t)||_2$  and  $||N(k,t)||_2$  to be known, which is why we used the ISM rather than existing multi-channel speech databases such as [65].

By setting  $\sum_{i=1}^{3} p_{est}(k, t, i) = 1$  for each time-frequency bin, we can use the *cross-entropy* as loss function. For each (B)LSTM or dense layer a *tanh* activation and batch normalization [66] is applied. We train for each of the five scenarios in

Table IV a separate DNN. Model optimization is done using stochastic gradient descent with ADAM [67] using the crossentropy between the optimal binary mask  $p_{opt}$  and the estimated mask  $p_{est}$  of the respective model. To avoid overfitting, we use early stopping by observing the error on the validation set every 20 epochs.

#### D. Performance evaluation

We use three different beamformers: the MVDR, GEV-BAN and GEV-PAN (see Section II) for each gain mask. The estimates of the PSD matrices are obtained using Eq. (10), where L = 32 blocks. We apply the *BeamformIt* toolkit [68] as baseline. It uses DOA estimation [42] followed by a MVDR beamformer. To evaluate the performance of the enhanced signals Y(k, t), we use the Google Speech-to-Text API [34] to perform *Automatic Speech Recognition* (ASR). Furthermore, we determine the SNR improvement as:

$$\Delta SNR = 10 \log_{10} \frac{\sum_{K,L} |Y(k,t)p_{opt}(k,l,1)|^2}{\sum_{K,L} |Y(k,t)p_{opt}(k,l,2)|^2} - 10 \log_{10} \frac{\sum_{K,L} ||\mathbf{Z}(k,t)p_{opt}(k,l,1)||_2^2}{\sum_{K,L} ||\mathbf{Z}(k,t)p_{opt}(k,l,2)||_2^2},$$
(19)

where the optimal *binary* mask  $p_{opt}$  is used to measure the energy of the desired and interfering components in the beamformer output Y(k,t) and the noisy inputs Z(k,t), respectively. The  $\Delta SNR$  can be computed without having access to the beamforming weights W(k,t), as is the case of the BeamformIt toolkit.

## E. Results

While improvements of memory footprint and computation time are independent of the underlying tasks, the prediction accuracy highly depends on the complexity of the data and the used neural network. Simple data sets allow for aggressive quantization without affecting prediction performance significantly, while binary quantization results in severe prediction degradation on more complex data sets.

Figure 6 shows speech mask estimations  $p_{est}(k, l, 1)$  using (a) 32-, (b) 8- (c) 4- and (d) 1-bit DNNs from the mixture of scenario (S<sub>1</sub>-1) of the WSJ0 utterance "When its initial public offering is completed Ashland is expected to retain a 46% stake" from  $si\_et\_05$ . As noted in Section II-E, the activation function of the output layer is a full-precision softmax function. The reduction of the weight precision introduces artifacts in (b), (c) and (d).

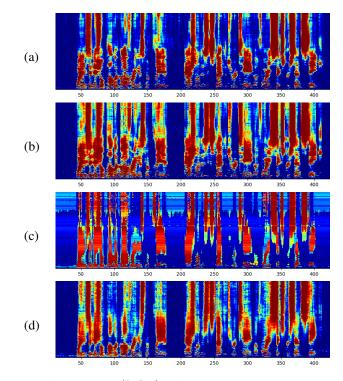


Fig. 6: Speech mask estimation  $p_{est}(k, l, 1)$  using (a) 32-, (b) 8-, (c) 4-, and (d) 1-bit DNNs.

Figure 7 shows the corresponding log-spectrograms. In particular, (a) shows the original source signal, (b) the noise, and (c) the mixture, (d-h) shows the reconstructed source signals using BeamformIt and 32-, 8-, 4-, and 1-bit DNNs using a GEV-BAN beamformer, respectively. Reduced precision DNNs generate reasonable predictions compared to the single-precision baseline.

(a) (b) (c) (d) (e) (f) (g) (h)

Fig. 7: (a) Original WSJ0 utterance "When its initial public offering is completed Ashland is expected to retain a 46% stake", (b) background car noise, (c) mixture, (d) reconstructed speech using BeamformIt, (e-h) speech estimates using 32-, 8-, 4, and 1-bit DNNs and a GEV-BAN beamformer, respectively.

BeamformIt is not able to remove the low frequency components of the car noise. The reduced-precision DNNs are able to attenuate the car noise in the background in a similar way as the 32-bit baseline DNN.

This is also reflected in Table V, showing the SNR improvement on the test set for experiment 1 - 5. Mask-based beamformers outperform BeamformIt in all five experiments. Reducing the bit-width slightly degrades the SNR performance. However this reduces the memory footprint of the models. There is a small difference between the mask-based beamformers, i.e. GEV performs slightly better than MVDR. In general, 8-bit mask-based estimators achieve competitive SNR scores, comparable to the full precision baseline.

bits	experiment 1	GEV BAN	GEV PAN	MVDR
32	BeamformIt	-	-	-0.57
32	DNN	8.09	8.37	7.36
8	DNN	7.61	8.00	6.77
4	DNN	4.36	5.81	4.17
1	DNN	5.47	6.30	4.96
bits	experiment 2	GEV BAN	GEV PAN	MVDR
32	BeamformIt	-	-	-0.46
32	DNN	8.57	8.76	7.95
8	DNN	8.43	8.63	7.87
4	DNN	7.50	8.05	6.21
1	DNN	7.60	8.03	6.72
bits	experiment 3	GEV BAN	GEV PAN	MVDR
32	BeamformIt	-	-	-0.20
32	DNN	11.69	11.96	10.48
8	DNN	10.09	10.53	10.88
4	DNN	10.29	10.96	6.65
1	DNN	10.71	11.21	8.83
bits	experiment 4	GEV BAN	GEV PAN	MVDR
32	BeamformIt	-	-	-0.19
32	DNN	8.44	8.72	7.63
8	DNN	8.11	8.46	7.27
4	DNN	7.01	7.78	5.49
1	DNN	6.62	7.30	5.76
bits	experiment 5	GEV BAN	GEV PAN	MVDR
32	BeamformIt	-	-	0.35
32	DNN	12.73	13.15	10.72
8	DNN	12.09	12.62	9.50
4	DNN	10.26	11.09	4.60
1	DNN	11.25	12.01	7.31

TABLE V: SNR improvement of GEV- and MVDR beamformers for various experiments conducted on WSJ0 test sets.

Table VI reports the word error rate (WER). We use the 6 channel data processed with 32-, 8-, 4-, and 1-bit DNNs for speech mask estimation using GEV-PAN, GEV-BAN and MVDR beamformers. Groundtruth transcriptions were generated using original WSJ0 recordings. Single-precision networks obtained the best overall WER in all experiments. In case of reduced precision networks, 8-bit DNNs produce competitive results, when using MVDR beamformers. For the 4- and 1-bit variants the performance degrades. For experiments with more than one dominant source BeamformIt fails. In general, results for single speaker scenarios (experiment 1, 2 and 4) are better.

# V. CONCLUSION

We introduced a resource-efficient approach for multi-channel speech enhancement using DNNs for speech mask estimation. In particular, we reduce the precision to 8-, 4- and 1-bit. We use a recurrent neural network structure capable of learning long-term relations. Limiting the bit-width of the DNNs reduces the memory footprint and improves the computational efficiency while the degradation in speech mask estimation performance is marginal. When deploying the DNN in speech processing front-ends only the reduced-precision weights and forward-pass calculations are required. This supports speech enhancement on low-cost, low-power and limited-resource front-end hardware. We conducted five experiments simulating various cocktail party scenarios using the WSJ0 corpus. In particular, different beamforming architectures, i.e. MVDR, GEV-BAN, and GEV-PAN, which are combined with low bit-width mask estimators have been evaluated. MVDR beamformers, using 8-bit reduced-precision DNNs for estimating the speech mask, obtain competitive SNR scores compared to the single-precision baselines. Furthermore, the same architecture achieve competitive WERs in single speaker scenarios, measured with the Google Speech-to-Text API. If multiple speakers are introduced, the performance degrades. In the case of binary DNNs, we show a significant reduction of memory footprint while still obtaining an audio quality which is only slightly lower compared to single-precision DNNs. We show that these trade-offs can be readily exploited on today's hardware, by benchmarking the core operation of binary DNNs on NVIDIA and ARM architectures.

In future, we aim to implement the system on a target hardware and measure the resource consumption and run time.

#### REFERENCES

 S. Han, J. Pool, J. Tran, and W. J. Dally, "Learning both weights and connections for efficient neural network," in Advances in Neural Information Processing Systems (NIPS), 2015, pp. 1135–1143.

<sup>[2]</sup> S. Han, H. Mao, and W. J. Dally, "Deep compression: Compressing deep neural network with pruning, trained quantization and Huffman coding," in International Conference on Learning Representations (ICLR), 2016.

<sup>[3]</sup> A. Gordon, E. Eban, O. Nachum, B. Chen, H. Wu, T. Yang, and E. Choi, "Morphnet: Fast & simple resource-constrained structure learning of deep networks," in 2018 IEEE Conference on Computer Vision and Pattern Recognition, CVPR 2018, Salt Lake City, UT, USA, June 18-22, 2018, 2018, pp. 1586–1595.

TABLE VI: Word error rates on enhanced speech data of WSJ0 corpus. Speech has been processed with GEV-PAN, GEV-BAN and MVDR beamformers using 32-, 8-, 4-, and 1-bit DNNs for speech mask estimation.

bits	experiment 1	GEV BAN	GEV PAN	MVDR
32	BeamformIt	-	-	21.38
32	DNN	9.14	11.71	9.69
8	DNN	12.13	16.57	10.62
4	DNN	22.14	21.89	15.24
1	DNN	29.97	40.23	15.07
bits	experiment 2	GEV BAN	GEV PAN	MVDR
32	BeamformIt	-	-	22.77
32	DNN	8.15	11.10	9.64
8	DNN	8.89	10.67	10.17
4	DNN	12.79	17.56	12.21
1	DNN	10.88	15.57	11.20
bits	experiment 3	GEV BAN	GEV PAN	MVDR
32	BeamformIt	-	-	84.68
32	DNN	15.38	17.48	16.24
8	DNN	24.84	26.02	24.69
4	DNN	21.94	29.18	25.76
1	DNN	20.78	26.79	21.89
bits	experiment 4	GEV BAN	GEV PAN	MVDR
32	BeamformIt	-	-	22.95
32	DNN	13.99	19.12	14.63
8	DNN	16.00	21.72	16.47
4	DNN	27.66	37.00	20.08
1	DNN	26.69	38.37	19.68
bits	experiment 5	GEV BAN	GEV PAN	MVDR
32	BeamformIt	-	-	80.90
32	DNN	19.80	27.01	21.04
8	DNN	24.33	33.23	23.81
4	DNN	37.21	49.52	43.03
1	DNN	31.92	44.09	31.18

[4] C. W. Wu, "Prodsumnet: reducing model parameters in deep neural networks via product-of-sums matrix decompositions," CoRR, vol. abs/1809.02209, 2018.

- [5] A. G. Howard, M. Zhu, B. Chen, D. Kalenichenko, W. Wang, T. Weyand, M. Andreetto, and H. Adam, "Mobilenets: Efficient convolutional neural networks for mobile vision applications," *CoRR*, vol. abs/1704.04861, 2017. [6] B. Zoph, V. Vasudevan, J. Shlens, and Q. V. Le, "Learning transferable architectures for scalable image recognition," *CoRR*, vol. abs/1707.07012, 2017.
- [7] M. Courbariaux, Y. Bengio, and J.-P. David, "BinaryConnect: Training deep neural networks with binary weights during propagations," in Advances in
- Neural Information Processing Systems (NIPS), 2015, pp. 3123-3131. [8] S. Zhou, Z. Ni, X. Zhou, H. Wen, Y. Wu, and Y. Zou, "Dorefa-net: Training low bitwidth convolutional neural networks with low bitwidth gradients,"
- CoRR, vol. abs/1606.06160, 2016. [Online]. Available: http://arxiv.org/abs/1606.06160
- [9] J. Ott, Z. Lin, Y. Zhang, S. Liu, and Y. Bengio, "Recurrent neural networks with limited numerical precision," CoRR, vol. abs/1608.06902, 2016.
- [10] W. Roth, G. Schindler, M. Zöhrer, L. Pfeifenberger, S. Tschiatschek, R. Peharz, H. Fröning, F. Pernkopf, and Z. Ghahramani, "Resource-efficient neural networks for embedded systems," *JMLR*, vol. submitted, 2019. [11] Y.-H. Chen, J. Emer, and V. Sze, "Eyeriss: A spatial architecture for energy-efficient dataflow for convolutional neural networks," in *Proceedings of the*
- 43rd International Symposium on Computer Architecture, ser. ISCA '16. Piscataway, NJ, USA: IEEE Press, 2016, pp. 367–379. [Online]. Available: https://doi.org/10.1109/ISCA.2016.40
- [12] M. Horowitz, "1.1 computing's energy problem (and what we can do about it)," in 2014 IEEE International Solid-State Circuits Conference Digest of Technical Papers (ISSCC), Feb 2014, pp. 10-14.
- [13] Y. LeCun, J. S. Denker, and S. A. Solla, "Optimal brain damage," in Advances in Neural Information Processing Systems (NIPS), 1989, pp. 598-605.
- [14] K. Ullrich, E. Meeds, and M. Welling, "Soft weight-sharing for neural network compression," in International Conference on Learning Representations (ICLR), 2017.
- [15] G. Hinton, O. Vinyals, and J. Dean, "Distilling the knowledge in a neural network," in Deep Learning and Representation Learning Workshop @ NIPS, 2015.
- [16] F. N. Iandola, M. W. Moskewicz, K. Ashraf, S. Han, W. J. Dally, and K. Keutzer, "SqueezeNet: AlexNet-level accuracy with 50x fewer parameters and <1mb model size," CoRR, vol. abs/1602.07360, 2016.
- [17] Y. Cheng, F. X. Yu, R. S. Feris, S. Kumar, A. N. Choudhary, and S. Chang, "An exploration of parameter redundancy in deep networks with circulant projections," in International Conference on Computer Vision (ICCV), 2015, pp. 2857-2865.
- Z. Yang, M. Moczulski, M. Denil, N. de Freitas, A. J. Smola, L. Song, and Z. Wang, "Deep fried convnets," in International Conference on Computer [18] Vision (ICCV), 2015, pp. 1476-1483.
- S. Zhang, Z. Du, L. Zhang, H. Lan, S. Liu, L. Li, Q. Guo, T. Chen, and Y. Chen, "Cambricon-X: An accelerator for sparse neural networks," in [19] International Symposium on Microarchitecture (MICRO), 2016, pp. 20:1–20:12.
- [20] V. Vanhoucke, A. Senior, and M. Z. Mao, "Improving the speed of neural networks on cpus," in Deep Learning and Unsupervised Feature Learning Workshop @ NIPS, 2011.
- [21] S. Shin, K. Hwang, and W. Sung, "Fixed-point performance analysis of recurrent neural networks," in International Conference on Acoustics, Speech and Signal Processing (ICASSP), 2016, pp. 976-980.
- [22] Y. Umuroglu, N. J. Fraser, G. Gambardella, M. Blott, P. H. W. Leong, M. Jahre, and K. A. Vissers, "FINN: A framework for fast, scalable binarized neural network inference," in ACM/SIGDA International Symposium on Field-Programmable Gate Arrays (ISFPGA), 2017, pp. 65-74.
- B. D. V. Veen and K. M. Buckley, "Beamforming: a versatile approach to spatial filtering," IEEE International Conference on Acoustics, Speech, and [23] Signal Processing, vol. 5, no. 5, pp. 4-24, Apr. 1988.
- [24] E. Warsitz and R. Haeb-Umbach, "Blind acoustic beamforming based on generalized eigenvalue decomposition," in IEEE Transactions on Audio, Speech, and Language Processing, vol. 15, 2007, pp. 1529–1539.

- [25] T. Higuchi, N. Ito, T. Yoshioka, and T. Nakatani, "Robust MVDR beamforming using time-frequency masks for online/offline ASR in noise," in IEEE International Conference on Acoustics, Speech, and Signal Processing (ICASSP), vol. 4, 2016, pp. 5210–5214.
- J. Heymann, L. Drude, and R. Haeb-Umbach, "Neural network based spectral mask estimation for acoustic beamforming," in 2016 IEEE International [26] Conference on Acoustics, Speech and Signal Processing (ICASSP), March 2016, pp. 196-200.
- [27] J. Heymann, L. Drude, A. Chinaev, and R. Haeb-Umbach, "BLSTM supported GEV beamformer front-end for the 3RD CHiME challenge," in 2015 *IEEE Workshop on Automatic Speech Recognition and Understanding (ASRU)*, 2015, pp. 444–451. [28] H. Erdogan, J. Hershey, S. Watanabe, M. Mandel, and J. L. Roux, "Improved MVDR beamforming using single-channel mask prediction networks," in
- Interspeech, 2016.
- [29] L. Pfeifenberger, M. Zöhrer, and F. Pernkopf, "Eigenvector-based speech mask estimation for multi-channel speech enhancement," IEEE/ACM Transactions on Audio, Speech, and Language Processing, vol. 27, no. 12, pp. 2162-2172, Dec 2019.
- T. Schrank, L. Pfeifenberger, M. Zöhrer, J. Stahl, P. Mowlaee, and F. Pernkopf, "Deep beamforming and data augmentation for robust speech recognition: Results of the 4th CHiME challenge," in Proc. of the 4th Intl. Workshop on Speech Processing in Everyday Environments (CHiME 2016), 2016.
- L. Pfeifenberger, M. Zöhrer, and F. Pernkopf, "Dnn-based speech mask estimation for eigenvector beamforming," in 2017 IEEE International Conference [31] on Acoustics, Speech and Signal Processing, ICASSP 2017, Mar. 2017, pp. 66-70.
- -, "Eigenvector-based speech mask estimation using logistic regression," in Interspeech 2017, 18th Annual Conference of the International Speech [32] Communication Association, 2017, Aug. 2017, pp. 2660-2664.
- [33] M. Zöhrer, L. Pfeifenberger, G. Schindler, H. Fröning, and F. Pernkopf, "Resource efficient deep eigenvector beamforming," in 2018 IEEE International Conference on Acoustics, Speech and Signal Processing, ICASSP 2018, Apr. 2018.
- "SpeechRecognition a library for performing speech recognition, with support for several engines and apis, online and offline." 2018. [Online]. [34] Available: https://pypi.org/project/SpeechRecognition/
- [35] D. B. Paul and J. M. Baker, "The design for the wall street journal-based csr corpus," in Proceedings of the Workshop on Speech and Natural Language, ser. HLT '91. Stroudsburg, PA, USA: Association for Computational Linguistics, 1992, pp. 357-362.
- [36] E. A. P. Habets and S. Gannot, "Generating sensor signals in isotropic noise fields," The Journal of the Acoustical Society of America, vol. 122, no. 6, p. 3464-3470, 2007.
- H. Kuttruff, Room Acoustics, 5th ed. London-New York: Spoon Press, 2009. [37]
- [38] J. Benesty, M. M. Sondhi, and Y. Huang, Springer Handbook of Speech Processing. Berlin-Heidelberg-New York: Springer, 2008.
- [39] Y. Huang, J. Benesty, and J. Chen, Acoustic MIMO Signal Processing. Berlin-Heidelberg-New York: Springer, 2006.
- [40] M. Brandstein and D. Ward, Microphone Arrays. Berlin-Heidelberg-New York: Springer, 2001.
- [41] M. G. Shmulik, S. Gannot, and I. Cohen, "Multichannel eigenspace beamforming in a reverberant noisy environment with multiple interfering speech signals," IEEE Transactions on Audio, Speech, and Language Processing, vol. 17, no. 6, Aug. 2009.
- [42] J. Benesty, J. Chen, and Y. Huang, Microphone Array Signal Processing. Berlin-Heidelberg-New York: Springer, 2008.
- [43] S. Gannot, D. Burshtein, and E. Weinstein, "Signal enhancement using beamforming and nonstationarity with applications to speech," IEEE Transactions on Signal Processing, vol. 49, no. 8, Aug. 2001.
- [44] R. Talmon, I. Cohen, and S. Gannot, "Relative transfer function identification using convolutive transfer function approximation," IEEE Transactions on audio, speech, and language processing, vol. 17, no. 4, May 2009.
- [45] L. Pfeifenberger and F. Pernkopf, "Blind source extraction based on a direction-dependent a-priori SNR," in Interspeech, May 2014.
- [46] E. Warsitz, A. Krueger, and R. Haeb-Umbach, "Speech enhancement with a new generalized eigenvector blocking matrix for application in a generalized sidelobe canceller," in IEEE International Conference on Acoustics, Speech and Signal Processing (ICASSP), 2008, pp. 73-76.
- C. Böddeker, H. Erdogan, T. Yoshioka, and R. Haeb-Umbach, "Exploring practical aspects of neural mask-based beamforming for far-field speech [47] recognition," in 2018 IEEE International Conference on Acoustics, Speech and Signal Processing, 2018, pp. 6697–6701.
- S. S. Haykin, Neural networks and learning machines, 3rd ed. Pearson Education, 2009. [48]
- [49] L. Deng, M. Seltzer, D. Yu, A. Acero, A. Mohamed, and G. Hinton, "Binary coding of speech spectrograms using a deep auto-encoder," in Interspeech, 2010, pp. 1692-1695.
- M. Zöhrer, R. Peharz, and F. Pernkopf, "Representation learning for single-channel source separation and bandwidth extension," IEEE/ACM Transactions [50] on Audio, Speech, and Language Processing, vol. 23, no. 12, pp. 2398–2409, 2015. [51] S. Hochreiter and J. Schmidhuber, "Long short-term memory," *Neural computation*, vol. 9, no. 8, pp. 1735–1780, 1997.
- [52] A. Abdelfattah, S. Tomov, and J. Dongarra, "Fast batched matrix multiplication for small sizes using half-precision arithmetic on gpus," in 2019 IEEE International Parallel and Distributed Processing Symposium (IPDPS), May 2019, pp. 111-122.
- [53] Y. Umuroglu and M. Jahre, "Streamlined deployment for quantized neural networks," CoRR, vol. abs/1709.04060, 2017.
- [54] Y. Umuroglu, N. J. Fraser, G. Gambardella, M. Blott, P. Leong, M. Jahre, and K. Vissers, "Finn: A framework for fast, scalable binarized neural network inference," in Proceedings of the 2017 ACM/SIGDA International Symposium on Field-Programmable Gate Arrays, ser. FPGA '17, 2017, pp. 65-74.
- [55] G. Schindler, M. Zöhrer, F. Pernkopf, and H. Fröning, "Towards efficient forward propagation on resource-constrained systems," in European Conference on Machine Learning (ECML), 2018.
- [56] S. Wu, G. Li, F. Chen, and L. Shi, "Training and inference with integers in deep neural networks," 2018.
- [57] N. Wang, J. Choi, D. Brand, C.-Y. Chen, and K. Gopalakrishnan, "Training deep neural networks with 8-bit floating point numbers," in Advances in Neural Information Processing Systems 31, 2018, pp. 7675-7684.
- [58] M. Courbariaux, Y. Bengio, and J. David, "Training deep neural networks with low precision multiplications," in International Conference on Learning Representations (ICLR) Workshop, vol. abs/1412.7024, 2015.
- I. Hubara, M. Courbariaux, D. Soudry, R. El-Yaniv, and Y. Bengio, "Binarized neural networks," in Advances in Neural Information Processing Systems [59] (*NIPS*), 2016, pp. 4107–4115. [60] F. Li, B. Zhang, and B. Liu, "Ternary weight networks," *CoRR*, vol. abs/1605.04711, 2016.
- [61] C. Zhu, S. Han, H. Mao, and W. J. Dally, "Trained ternary quantization," in International Conference on Learning Representations (ICLR), 2017.
- A. Ardakani, Z. Ji, S. C. Smithson, B. H. Meyer, and W. J. Gross, "Learning recurrent binary/ternary weights," in International Conference on Learning [62] Representations, 2019.
- [63] R. Scheibler, E. Bezzam, and I. Dokmanic, "Pyroomacoustics: A python package for audio room simulations and array processing algorithms," CoRR, vol. abs/1710.04196, 2017.
- [64] "PyTube a lightweight, pythonic, dependency-free, library for downloading youtube videos." 2018. [Online]. Available: https://python-pytube. readthedocs.io/en/latest/
- M. Lincoln, I. McCowan, J. Vepa, and H. K. Maganti, "The multi-channel wall street journal audio visual corpus (mc-wsj-av): specification and initial [65] experiments," in IEEE Workshop on Automatic Speech Recognition and Understanding, 2005., Nov 2005, pp. 357-362.
- [66] S. loffe and C. Szegedy, "Batch normalization: Accelerating deep network training by reducing internal covariate shift," in JMLR, 2015, pp. 448-456.
- [67] D. Kingma and J. Ba, "Adam: A method for stochastic optimization," in International Conference on Learning Representations (ICLR), 2015. [68] X. Anguera, C. Wooters, and J. Hernando, "Acoustic beamforming for speaker diarization of meetings," IEEE Transactions on Audio, Speech, and Language Processing, vol. 15, no. 7, pp. 2011-2021, September 2007.