Attention Sequence to Sequence Model for Machine Remaining Useful Life Prediction

Mohamed Ragab, Zhenghua Chen, Min Wu, Chee-Keong Kwoh, Ruqiang Yan, and Xiaoli Li

Abstract

Accurate estimation of remaining useful life (RUL) of industrial equipment can enable advanced maintenance schedules, increase equipment availability and reduce operational costs. However, existing deep learning methods for RUL prediction are not completely successful due to the following two reasons. First, relying on a single objective function to estimate the RUL will limit the learned representations and thus affect the prediction accuracy. Second, while longer sequences are more informative for modelling the sensor dynamics of equipment, existing methods are less effective to deal with very long sequences, as they mainly focus on the latest information. To address these two problems, we develop a novel attention-based sequence to sequence with auxiliary task (ATS2S) model. In particular, our model jointly optimizes both *reconstruction loss* to empower our model with predictive capabilities (by predicting next input sequence given current input sequence) and *RUL prediction loss* to minimize the difference between the predicted RUL and actual RUL. Furthermore, to better handle longer sequence, we employ the attention mechanism to focus on all the important input information during training process. Finally, we propose a new *dual-latent feature representation* to integrate the encoder features and decoder hidden states, to capture rich semantic information in data. We conduct extensive experiments on four real datasets to evaluate the efficacy of the proposed method. Experimental results show that our proposed method can achieve superior performance over 13 state-of-the-art methods consistently.

Index Terms

Remaining useful life, sequence to sequence with auxiliary task, attention mechanism

I. INTRODUCTION

Prognostic and Health Management (PHM) is receiving much attention in many industrial applications, as it can potentially reduce equipment downtime and increase system reliability. Typically, PHM systems are leveraged to monitor the condition of mechanical or electrical equipment based on their environmental information and domain knowledge.

One key task in PHM is the reliable prediction of *remaining useful life* (RUL) of an equipment. With accurate RUL estimation, industries can have predictive maintenance planning and thus prevent catastrophic failures or faults from happening [1]. Approaches for RUL prediction can be classified into two broad categories, namely,

model-driven approaches [2], [3], data-driven approaches [4], and hybrid approaches [5], [6]. Specifically, model-

driven approaches require strong theoretical understanding to model the behaviour of equipment and its detailed degradation process. As equipment performance complexity continues to evolve, it becomes extremely challenging to apply model-driven approaches in real applications.

On the other hand, with increasing data availability in smart manufacturing, data-driven approaches have emerged more promisingly for predicting the RUL of equipment. Traditional machine learning models have been used to estimate the RUL, including hidden Markov model, artificial neural network [7], extreme learning machines [8], and support vector machines [9]. However, these approaches suffer from the extensive efforts for feature engineering. Deep learning with the ability of automatic feature extraction has achieved wide success in many fields, including computer vision, natural language processing, and speech recognition [10]. Very recently, various deep learning methods, e.g., convolutional neural network (CNN) and recurrent neural network (RNN), have also been explored for RUL prediction [11].

For instance, Li *et al.*, proposed a CNN with 1-D filters to extract features from input sensor data for RUL prediction and also used window-time approach to prepare data samples for improved feature extraction [12]. Yang *et al.*, developed a two-stage approach by using one CNN network to inspect the fault points and another CNN to estimate the RUL [13]. Zhu *et al.*, proposed a multi-scale CNN to extract features and predict the degradation of bearings [14]. Zhang *et al.*, combined multi-layer perception (MLP) and CNN to extract features from vibration data and predict the health index of machines [15]. As shown in above studies, CNN based methods have achieved good performance for RUL prediction. However, they have limitations when dealing with the sequence data as they ignore the temporal dependency among data points in a given input sequence.

Recurrent neural networks (RNN) have been shown to be effective in modeling dynamic systems and learning temporal dependency in data. In particular, Long Short-Term Memory (LSTM) is a special type of recurrent model that can model the dynamics of sequences by introducing the memory cells [16]. It has become increasingly popular for RUL prediction. For instance, Zheng *et al.*, have used two layers LSTM network to predict the RUL of turbofan engines [17]. Huang *et al.*, employed a stacked-bidirectional LSTM with auxiliary inputs to model sensor data under multiple operating conditions [18]. Miao *et al.*, designed a deep LSTM framework to jointly perform degradation assessment and RUL prediction [19].

Other recent approaches have combined the LSTM networks with CNN networks for RUL prediction. For example, Al-Dulaimi *et al.*, proposed a two-parallel path approach with one for LSTM and one for CNN [20]. Liu *et al.*, combined CNN with LSTM in a series manner and fed the output convolutional features to a bi-directional LSTM network in order to improve the latent representation of the input sequence [21].

In addition to CNN and LSTM based methods, other deep learning algorithms have also been developed for RUL prediction. Min *et al.*, presented denoising autoencoder based deep neural networks (DNNs) with a two-stage approach to estimate the RUL of bearings [22]. Ma *et al.*, used coupling autoencoder model on multimodal sensor data to perform fault diagnosis [23]. In addition, a deep belief network (DBN) is proposed together with ensemble techniques for RUL prediction [24]. Deutsch *et al.*, integrated a deep belief network with a fully connected network to predict the RUL for rotating components [25]. Liao *et al.*, employed restricted Boltzmann machine (RBM)

to automatically extract features for RUL prediction [26]. Encoder-decoder networks (e.g., LSTM-ED [27] and BiLSTM-ED [28]) have also been employed for health index prediction and RUL estimation.

Although these methods showed great potential for RUL estimation problem, there still some shortcomings to be addressed:

- LSTM tends to lose relevant and important historical information when dealing with very long sequences [29]. It focuses on those latest sequence information when mapping the whole input sequence into fixed-length vector representation.
- Many related deep learning approaches rely only on single objective, i.e., the regression objective on RUL label, to extract the features and predict the RUL. We argue that the representation learning can be improved by being less focused on single supervised objective [30].

To address the above two problems, we propose a dual-objective sequence to sequence approach named ATS2S for accurate RUL prediction. We employ the sequence to sequence based learning model for two objectives concurrently: (1) reconstruct the *next* input sequence from given input sequence; (2) predict the RUL of the given input sequence. In particular, the sequence to sequence model aims to reduce sensor noise by compressing the information from the input sequence into a fixed-length vector. Note that it is challenging for the network to handle very long sequences, as the prediction performance may deteriorate rapidly with the increase of the input sequence length [29]. To tackle this issue, we propose an attention based decoding and focus on the important parts of the input sequence (instead of the latest information in LSTM) that can maximize the decoding performance without losing relevant information. In addition, we integrate the last hidden state of the decoder with the encoder hidden features, as a comprehensive *dual-latent feature representation* for the RUL prediction in the literature. Our proposed ATS2S is different from them in the following aspects: First, ATS2S is an end-to-end framework, while their methods extract features and predict RUL separately. Second, ATS2S implements an attention mechanism and leverages the *dual-latent feature representation*, while their methods still use the encoder's last hidden state as features for health index prediction and RUL estimation.

Overall, our main contributions can be summarized as follows.

- Our model jointly optimizes both *reconstruction loss* to empower our model with predictive capabilities (by predicting the next input sequence given current input sequence) and *RUL prediction loss* to minimize the difference between the predicted RUL and actual RUL.
- We design an *attention mechanism* in the encoder-decoder network to handle the long sequences. As such, our model can focus on the most relevant information of the input sequences for RUL prediction.
- We propose a new *dual-latent feature representation* to integrate the encoder features and decoder hidden states, to capture rich semantic information in data.
- We conduct extensive experiments on four benchmark datasets to evaluate our proposed approach. The results show that the proposed approach can significantly improve RUL prediction over 14 state-of-the-arts.

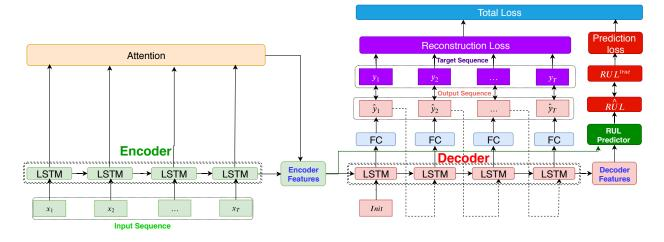


Fig. 1: Attention-based sequence to sequence model for RUL prediction

II. METHODOLOGY

In this section, we will introduce our proposed attention-based sequence to sequence with auxiliary task (ATS2S) model for RUL prediction.

A. Overview of ATS2S

The proposed ATS2S is composed of three main components, namely, encoder, decoder, and RUL predictor, as shown in Fig. 1. Firstly, the encoder maps the whole input sequence into a sequence of hidden states. Unlike conventional encoder-decoder models that compress all the input information into the single fixed-length vector (i.e., encoder's last hidden state), we design an *attention layer* to select the hidden states that are relevant and important for the decoding (removing noise). Then, we pass the weighted sum of the encoder hidden states (i.e., attention outputs) as *encoder features* to decoder. The decoder is then trained to forecast the *next* input sequence given the current input sequence, in order to give our model more *predictive power*. Finally, the RUL prediction network (a fully connected neural network) takes *dual-latent feature representation* to integrate both the encoder and decoder hidden states/features for RUL prediction. The predictor maps from the feature dimension space to a single value, i.e., predicted RUL.

Note that our ATS2S method jointly optimizes the RUL prediction loss, which is the difference between the predicted RUL label and ground-truth label, as well as the reconstruction loss, which is the difference between predicted and actual sequence. Next, we will introduce each of the three components of ATS2S in details.

B. LSTM Based Encoder

In order to model the input dynamics of sensor signals, we employ the LSTM model as our backbone architecture in the sequence to sequence model. Given an input sample $\mathbf{X} = (\mathbf{x}_1, \mathbf{x}_2, \dots, \mathbf{x}_T) \in \mathbb{R}^{n \times T}$, $\mathbf{x}_t \in \mathbb{R}^n$ is n-dimensional input vector at each time step t ($1 \le t \le T$) from n sensors. At each time step t, LSTM takes the input vector \mathbf{x}_t and *previous* hidden state \mathbf{h}_{t-1} to produce *current* hidden state \mathbf{h}_t , current long term memory cell \mathbf{c}_t and output \mathbf{o}_t . The following equations demonstrate the detailed process in the LSTM cell.

$$\mathbf{i}_t = \sigma(\mathbf{W}_i \mathbf{x}_t + \mathbf{U}_i \mathbf{h}_{t-1} + \mathbf{b}_i),\tag{1}$$

$$\mathbf{f}_t = \sigma(\mathbf{W}_f \mathbf{x}_t + \mathbf{U}_f \mathbf{h}_t - 1 + \mathbf{b}_f), \tag{2}$$

$$\mathbf{o}_t = \sigma (\mathbf{W}_o \mathbf{x}_t + \mathbf{U}_o \mathbf{h}_t - 1 + \mathbf{b}_o), \tag{3}$$

$$\mathbf{g}_t = tanh(\mathbf{W}_c \mathbf{x}_t + \mathbf{U}_c \mathbf{h}_t - 1 + \mathbf{b}_c), \tag{4}$$

$$\mathbf{c}_t = \mathbf{f}_t \odot \mathbf{c}_t - 1 + \mathbf{i}_t \odot \mathbf{g}_t, \tag{5}$$

$$\mathbf{h}_t = \mathbf{o}_t \odot tanh(\mathbf{c}_t),\tag{6}$$

where σ is nonlinear *sigmoid* function, \odot is an element-wise multiplication operator, $\mathbf{W}_* \in \mathbb{R}^{n \times p}$ (i.e., $\mathbf{W}_i, \mathbf{W}_f, \mathbf{W}_o$ and \mathbf{W}_c) are the model parameters that map from input dimension n to hidden dimension p, $\mathbf{U}_* \in \mathbb{R}^{p \times p}$ map from the previous hidden dimension to the current hidden dimension, and $\mathbf{b}_* \in \mathbb{R}^p$ are bias vectors. It worth noting that the parameters are shared across all the time steps. The Encoder model f_{enc} takes the input sequence $(\mathbf{x}_1, \mathbf{x}_2, \dots, \mathbf{x}_T)$ and produces a sequence of hidden states $(\mathbf{h}_1, \mathbf{h}_2, \dots, \mathbf{h}_T)$ and a sequence of cell states $(\mathbf{c}_1, \mathbf{c}_2, \dots, \mathbf{c}_T)$ in Equation (7).

$$[(\mathbf{h}_1,\ldots,\mathbf{h}_T),(\mathbf{c}_1,\ldots,\mathbf{c}_T)] = f_{enc}(\mathbf{x}_1,\mathbf{x}_2,\ldots,\mathbf{x}_T;\boldsymbol{\theta}_{enc}),\tag{7}$$

where $\theta_{enc} = [\mathbf{W}_{enc}, \mathbf{U}_{enc}, \mathbf{b}_{enc}]$ are the parameters of the Encoder model.

C. Attention Based Decoding

The main idea of attention is inspired by human visual systems where human can focus on the relevant part of a scene and ignore irrelevant parts. Similarly, we design an attention mechanism in our sequence to sequence model for the whole sequence of hidden states. In particular, we focus on *all the important* hidden states of the encoder for decoding, while standard sequence to sequence model relies solely on the *last* hidden state and thus loses valuable information.

More specifically, at each time step *i*, the decoder model f_{dec} takes three inputs, i.e., context vector \mathbf{z}_i , previous decoder hidden state \mathbf{s}_{i-1} , and input $\hat{\mathbf{y}}_i$, to produce the *current* decoder hidden state \mathbf{s}_i , as shown in Fig. 2. We calculate the decoder output according to the following equation:

$$\mathbf{s}_i = f_{dec}((\hat{\mathbf{y}}_i, \mathbf{z}_i, \mathbf{s}_{i-1}); \boldsymbol{\theta}_{dec}).$$
(8)

Then, we map from \mathbf{s}_i to the next step of the target $\hat{\mathbf{y}}_{i+1}$ in Equation (9):

$$\hat{\mathbf{y}}_{i+1} = f_p(\mathbf{s}_i; \boldsymbol{\theta}_l),\tag{9}$$

where f_p a function represents fully connected (FC) as shown in Fig. 1, which maps from the hidden dimension to the output dimension.

The encoder features are defined as context vector \mathbf{z}_i , calculated as follows:

$$\mathbf{z}_i = \sum_{j=1}^{j=T} a_{ij} \mathbf{h}_j,\tag{10}$$

where \mathbf{h}_j is the encoder's hidden state at position j, a_{ij} is the attention weights that determine the importance of \mathbf{h}_j to \mathbf{z}_i , and \mathbf{z}_i is the attention output, i.e., the weighted sum of the encoder's hidden states as shown in Fig. 3, which is able to capture all the relevant historical signals, instead of just focusing on the latest information used in LSTM. We compute a_{ij} as follows:

$$a_{ij} = softmax(e_{ij}) = \frac{exp(e_{ij})}{\sum_{i} exp(e_{ij})},$$
(11)

$$e_{ij} = f_{attn}((\mathbf{s}_{i-1}, \mathbf{h}_j); \boldsymbol{\theta}_{attn}), \tag{12}$$

where f_{attn} is a feed froward neural network that produces the alignment scores between \mathbf{h}_j and \mathbf{s}_{i-1} .

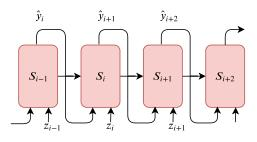


Fig. 2: Decoding based on the encoder context vector at each time step

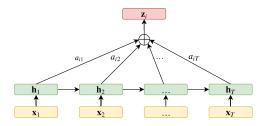


Fig. 3: Applying attention on the encoder hidden states

D. RUL Predictor

The objective of the RUL predictor is to accurately predict the corresponding RUL value for each input sequence (sensor signals). We first integrate the last hidden state of the decoder with the encoder hidden features, as a comprehensive *dual-latent feature representation*, and then design a function that maps the dual-latent feature representation to a single RUL value. We denote the RUL predictor as $f_{pred} : \mathbb{R}^D \to \mathbb{R}$ in Equation (13), where D is the dimension of dual-latent feature representation.

$$\widehat{RUL} = f_{pred}((\mathbf{h}_T, \mathbf{s}_T); \boldsymbol{\theta}_{pred}), \tag{13}$$

where $\widehat{RUL} \in \mathbb{R}$ is the predicted label, \mathbf{h}_T and \mathbf{s}_T are the features of encoder and decoder respectively. Fig. 4 shows the diagram of the RUL predictor, which is a multi-layer feed-forward network followed by a non-linear activation function (i.e., ReLU).

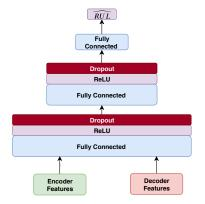


Fig. 4: Architecture of RUL predictor network

E. Multi-objective Optimization

1) Reconstruction Loss: In our ATS2S, we aim to forecast the next input sequence given the current input sequence so that our model has predictive power. Therefore, we define the reconstruction loss as the mean square error between the target output and predicted output in Equation (14). In particular, $\mathbf{Y}_i = (\mathbf{y}_1, \mathbf{y}_2, \cdots, \mathbf{y}_T) \in \mathbb{R}^{n \times T}$, where $\mathbf{y}_t = \mathbf{x}_{t+1} \in \mathbb{R}^n$, $1 \le t \le T$, T is the length of the sequence, and n is the number of sensors.

$$L_{rec}(\theta) = \frac{1}{N} \sum_{i=1}^{N} ||\hat{\mathbf{Y}}_i - \mathbf{Y}_i||_2^2,$$
(14)

where \mathbf{Y}_i is target sequence, $\hat{\mathbf{Y}}_i$ is the predicted sequence, θ is the model parameters, and N is the total number of samples.

2) *RUL Prediction Loss:* The RUL prediction loss is defined as the mean square error between the true RUL label and the predicted RUL label for each input sequence. The RUL loss can be defined as follows:

$$L_{rul}(\theta) = \frac{1}{N} \sum_{i=1}^{N} (\widehat{RUL}_i - RUL_i)^2$$
(15)

where \widehat{RUL}_i is predicted label and RUL_i is the true label.

3) Joint Loss: The proposed model aims to optimize both reconstruction and prediction losses concurrently. We argue that jointly optimizing both losses can not only provide a good and rich latent representation, but also improve the accuracy of RUL prediction. The joint loss can be formulated as follows

$$L(\theta) = \alpha L_{rec}(\theta) + L_{rul}(\theta), \tag{16}$$

where α is a tunable parameter to control the contribution of the reconstruction loss. It can control the contribution from reconstruction loss while maintaining the prediction loss (the major loss for RUL prediction).

III. EXPERIMENTS AND RESULTS

We have conducted extensive experiments on benchmark data to evaluate the performance of our proposed model.

A. Experimental Data

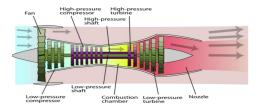


Fig. 5: Diagram of the engines in C-MAPSS data [31].

We evaluate our proposed ATS2S method on C-MAPSS (Commercial Modular Aero-Propulsion System Simulation) data [31]. C-MAPSS data describes the degradation process of aircraft engines as shown in Fig. 5. It consists of four benchmark datasets with different number of training/testing engines, operating conditions and fault types. The details about these four datasets are summarized in Table I.

FD001	FD002	FD003	FD004	
100	260	100	249	
100	259	100	248	
1	6	1	6	
1	1	2	2	
	100	100 260 100 259	100 260 100 100 259 100	

TABLE I: Properties of C-MAPSS Dataset

1) Sensor Data Selection: Twenty-one sensors are deployed in different locations of the engine to measure temperature, pressure and speed. To select relevant sensors for RUL prediction, we visualize the signals from all the 21 sensors for FD001. Fig. 6 shows the sensor readings for a randomly selected engine. While most of sensors have a clear degradation trend, other sensors remain constant in the run-to-fail experiments (i.e., sensors 1, 5, 6, 10, 16, 18 and 19). Therefore, 14 sensors, namely sensors 2, 3, 4, 7, 8, 9, 11, 12, 13, 14, 15, 17, 20 and 21, are used for RUL prediction. FD003 follows the same degradation patterns as FD001 and thus we use the same subset of sensors for FD001 and FD003. Similar procedure has been done for FD002 and FD004. Eventually we adopt 9 sensors [18], namely sensors 3, 4, 9, 11, 14, 15, 17, 20 and 21, for RUL prediction on FD002 and FD004.

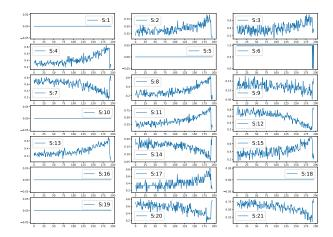


Fig. 6: Degradation trend of one engine across 21 sensors on FD001.

2) Data Segmentation and Processing: We follow the sliding window method [24], [32] for data segmentation. Fig. 7 shows the process of data segmentation with sliding window, where W is the window size, n is the number of sensors and s is the shifting size. Given that the total number of cycles is T, the RULs for the first and second windows/samples are thus T - W and T - W - s, respectively. In our experiments, W and s are set to be 30 and 1, respectively.

Moreover, we adopt the piece-wise linear degradation model [18], [20] for the RUL labels. In case a sample has a RUL value greater than a pre-defined threshold, we re-set the RUL value as the threshold for this sample. In particular, we follow the previous studies [18], [20] and set the threshold as 125 for FD001/FD003 and 130 for FD002/FD004.

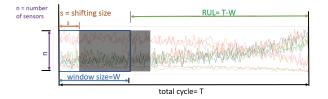


Fig. 7: Data segmentation using sliding window for RUL prediction

3) Data Normalization: The prognostic problem of real systems involves different types of sensors and different operating conditions. Directly feeding the raw sensor readings with high variance to the machine learning models may hinder the learning process and affect the model performance. To remedy this issue, we use Min-Max normalization for each sensor restrict the values within [0, 1]. For datasets with multiple working conditions, we normalize the sensor readings with respect to their corresponding working condition. In particular, we first group the sensors by their corresponding working conditions, then we apply normalization on each cluster independently. To formulate the scaling function, let a vector \mathbf{Q}_{rm} contains all the data points of the *r*-th sensor under *m*-th

Range		
{10}		
{0.0003}		
{10, 20}		
{0.2, 0.5}		
{30}		
{1}		
{18, 32}		
{2}		
L1{30}, L2{9, 14}		
{2, 3}		
L1{18,32}, L2{18,1}, L3{1}		

TABLE II: Hyper-parameters of proposed approach

working condition. The normalized vector $\hat{\mathbf{Q}}_{rm}$ is calculated as follows:

$$\hat{\mathbf{Q}}_{rm} = \frac{\mathbf{Q}_{rm} - min(\mathbf{Q}_{rm})}{max(\mathbf{Q}_{rm}) - min(\mathbf{Q}_{rm})}.$$
(17)

B. Experimental Settings and Evaluation Metrics

1) Experimental Settings: Our architecture is composed of three main parts, namely, encoder network, decoder network, and RUL predictor network. Both encoder and decoder networks rely on LSTM model. To reconstruct the next input sample, the decoder network is followed by a single layer fully connected (FC) network to map from the hidden dimension to the output dimension. The attention mechanism is implemented by two FC networks, i.e., one network computes the attention weights with dimension of $n \times 30$, while the other network generates a weighted sum of the encoder hidden states using attention weights. Finally, the RUL predictor network consists of three FC layers, and each layer is followed by rectified linear unit (ReLU) to increase complexity. Adam optimizer is used to optimize the overall model with learning rate of 3e - 4. Moreover, dropout regularization algorithm is employed to relieve the over-fitting problem. Table II summarizes all the hyper-parameters in our ATS2S model.

2) *Performance Metrics:* We employ two standard metrics, namely root mean square error (RMSE) and the Score, to evaluate the performance of various methods for RUL prediction. RMSE is defined in Equation (18).

$$RMSE = \sqrt{\frac{1}{N} \sum_{i=1}^{N} (\widehat{RUL}_i - RUL_i)},$$
(18)

where \widehat{RUL}_i and RUL_i are the predicted RUL and true RUL respectively, and N is the total number of samples. For machine prognosis and RUL prediction, late prediction of RUL (e.g., the predicted RUL is longer than the actual RUL) can lead to catastrophic consequences compared to early prediction. However, RMSE is not able to distinguish between early and late predictions. Thus, the Score defined in Equation (19) is utilized to give more penalties for late predictions.

$$Score = \begin{cases} \frac{1}{N} \sum_{i=1}^{N} (e^{\frac{\widehat{RUL}_i - RUL_i}{13} - 1}), & \text{if } (\widehat{RUL}_i < RUL_i) \\ \frac{1}{N} \sum_{i=1}^{N} (e^{\frac{\widehat{RUL}_i - RUL_i}{10} - 1}), & \text{if } (\widehat{RUL}_i > RUL_i) \end{cases}$$
(19)

C. Comparison Against State-of-the-arts

Category		RMSE				Score			
	Method	FD001	FD002	FD003	FD004	FD001	FD002	FD003	FD004
Traditional ML	SVM [24], [32]	40.72	52.99	46.32	59.96	7703	316483	22542	141122
	RF [24], [32]	17.91	29.59	20.27	31.12	480	70457	711	46568
	GB [24], [32]	15.67	29.09	16.84	29.01	474	87280	577	17818
CNN methods	2D CNN [32]	18.45	30.29	19.82	29.16	1287	13570	1596	7886
	1D CNN [12]	12.61	22.36	12.64	23.31	274	10412	284	12466
LSTM methods	D-LSTM [17]	16.14	24.49	16.81	28.17	338	4450	852	5550
	LSTMBS [33]	14.89	26.86	15.11	27.11	481	7982	493	5200
	BLSTM [18]	N/A	25.11	N/A	26.61	N/A	4793	N/A	4971
Ensemble methods	MODBNE [24]	15.04	25.05	12.51	28.66	334	5585	422	6558
Encoder-decoder methods	BiLSTM-ED [28]	14.74	22.07	17.48	23.49	273	3099	574	3202
Hybrid CNN-LSTM methods	CNN-LSTM [34]	14.4	27.23	14.32	26.69	290	9869	316	6594
	BLCNN [21]	13.18	19.09	16.76	20.97	302	1558	381	3859
	HDNN [20]	13.02	<u>15.24</u>	<u>12.22</u>	<u>18.16</u>	<u>245</u>	<u>1282</u>	<u>288</u>	<u>1527</u>
Proposed	ATS2S	<u>12.63</u>	14.65	11.44	16.66	243	876	263	1074
IMP			3.87%	6.4%	8.3%	0.82%	31.6%	8.7%	29.7%

TABLE III: Comparison among various methods in terms of RMSE and Score

In this section, to comprehensively evaluate our proposed ATS2S method, we compare against 14 state-of-the-art methods, which can be classified into 6 categories as follows.

- Traditional machine learning (ML) methods. Three shallow models are employed in the comparison, including support vector machine (SVM) [24], random forest (RF) [24], and gradient boosting (GB) [24].
- CNN based methods. A 2D CNN network was used in [32] to predict the RUL for turbofan engines, while Li *et. al,* used 1D CNN with multiple channels for RUL prediction [12].
- LSTM based methods. A standard LSTM network [17] and a bi-directional LSTM [18] were developed for RUL prediction. In [33], LSTM is augmented with a bootstrap algorithm to predict the RUL values.
- Ensemble methods. A deep belief network (DBN) is used together with ensemble techniques for the RUL prediction task [24].
- Hybrid CNN-LSTM based methods. Combination of CNN and LSTM models has been used for RUL prediction. CNN and LSTM can be cascaded in a sequential manner, e.g., CNN-LSTM [34] put CNN in the first stage,

while BLCNN [21] reversed the order. In addition, HDNN [20] combined both the features from CNN and LSTM to generate the final predictions.

• Encoder-decoder based methods. BiLSTM-ED [28] first extracts health index and then estimates the health index curves using linear regression model. Finally it uses curve-similarity matching to estimate the RUL.

Table III shows the comparison among the above methods for RUL prediction. Note that the highest score in each column is in **bold**, while the second best score is <u>underlined</u>.

We can observe that our proposed ATS2S outperforms all the other methods consistently, except that it achieves a comparable RMSE with 1D CNN [12] on FD001 dataset. In particular, our ATS2S achieves significant improvement over the state-of-the-arts on FD002 and FD004, which are two complex datasets with multiple working conditions and thus indicate more practical scenarios. For example, ATS2S is able to achieve improvements over the second best performer on FD004 by 8.3% and 29.7% in terms of RMSE and Score, respectively. Such improvements on FD002 and FD004 demonstrate that ATS2S has clear advantages over the competing methods to handle the complex datasets. In addition, compared with the RMSE metric, our ATS2S achieves even better improvements in terms of the Score metric, indicating that we can better address the issue of late predictions.

D. Model Analysis

1) Ablation Study: In this section, we disentangle the contribution of each part of the ATS2S model. In addition to the ATS2S model, we further derive three variants, namely (1) Basic sequence to sequence model without reconstruction or attention, (2) Basic model with reconstruction, (3) Basic model with attention. Fig. 8 shows the comparison between these 3 variants and the proposed ATS2S model. Based on the comparison shown in Fig. 8, we can further draw two conclusions.

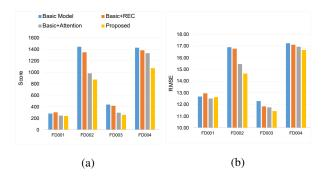


Fig. 8: Ablation study for the proposed ATS2S method

Firstly, our proposed ATS2S model with both attention mechanism and reconstruction architecture achieves the best performance over 4 datasets in terms of both metrics, showing that it is indeed more effective for RUL prediction than basic sequence to sequence model. This demonstrates that learning from most relevant information from long sensor signals by attention mechanism (not just focusing on the latest information), as well as enabling predictive power and capturing temporal dependencies by reconstruction architecture, are critical for improving RUL prediction.

Secondly, the model with attention mechanism outperforms the model with reconstruction architecture, indicating that attention mechanism has larger impact than reconstruction task in our ATS2S model. Without the attention mechanism, we squash the whole input sequence into a single hidden vector (i.e., the *last* hidden state of the encoder). Instead, attention mechanism can consider all the hidden states with different weights and help to learn better comprehensive *dual-latent feature representation* from both encoder and decoder for RUL prediction.

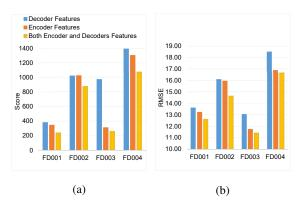


Fig. 9: Study of feature importance of the proposed method

2) Feature Importance Analysis: As shown in Fig. 4, we use the *dual-latent feature representation* to integrate features from both encoder and decoder for RUL prediction. To study the importance of the features used in our ATS2S, we conduct experiments using three different feature sets, namely, encoder features (i.e., encoder hidden states), decoder features and integrated features, i.e., encoder-decoder features (dual-latent feature representation). Fig. 9 shows the detailed model performance with three different feature sets. We can observe that dual-latent feature representation achieves the best performance over all four data subsets consistently, indicating the importance of a comprehensive representation with rich semantics from both encoder and decoder features.

3) Sensitivity Analysis: As shown in Equation (16), the parameter α controls the contribution of reconstruction loss in the final joint loss. In this section, we perform the sensitivity analysis for this parameter α . Fig. 10 shows the performance of ATS2S model across four datasets with different values for α . Overall, it can be clearly observed that equal contribution from both reconstruction and prediction loss (i.e., $\alpha = 1$) achieves the best performance, demonstrating that both of them are critical for accurate RUL predictions.

IV. CONCLUSION

In this work, we presented a novel attention-based sequence to sequence model ATS2S to accurately predict equipment RUL, which has huge impact for many real-world applications. In particular, we designed a novel framework that learns to reconstruct the next sequence and predict the RUL labels concurrently. In addition, we showed our attention mechanism can better capture all the relevant historical information from long sensor sequences than standard LSTM approach which focuses on the latest information only. Finally, our *dual-latent feature representation* which integrate both the encoder and decoder features is very effective for RUL prediction.

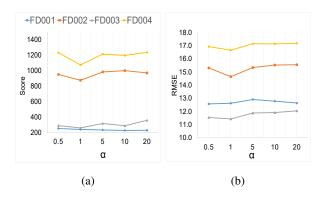


Fig. 10: Sensitivity analysis of reconstruction weight

Our extensive experimental results demonstrate that our proposed ATS2S significantly outperforms 13 state-of-thearts for RUL prediction across 4 benchmark datasets consistently.

REFERENCES

- J. Sikorska, M. Hodkiewicz, and L. Ma, "Prognostic modelling options for remaining useful life estimation by industry," *Mechanical systems and signal processing*, vol. 25, no. 5, pp. 1803–1836, 2011.
- [2] M. Pecht and J. Gu, "Physics-of-failure-based prognostics for electronic products," *Transactions of the Institute of Measurement and Control*, vol. 31, no. 3-4, pp. 309–322, 2009.
- [3] F. Tamssaouet, K. T. Nguyen, and K. Medjaher, "System-level prognostics under mission profile effects using inoperability input-output model," *IEEE Transactions on Systems, Man, and Cybernetics: Systems*, 2019.
- [4] X.-S. Si, W. Wang, C.-H. Hu, and D.-H. Zhou, "Remaining useful life estimation-a review on the statistical data driven approaches," *European journal of operational research*, vol. 213, no. 1, pp. 1–14, 2011.
- [5] J. I. Aizpurua, V. M. Catterson, I. F. Abdulhadi, and M. S. Garcia, "A model-based hybrid approach for circuit breaker prognostics encompassing dynamic reliability and uncertainty," *IEEE Transactions on Systems, Man, and Cybernetics: Systems*, vol. 48, no. 9, pp. 1637–1648, 2018.
- [6] N. Daroogheh, A. Baniamerian, N. Meskin, and K. Khorasani, "Prognosis and health monitoring of nonlinear systems using a hybrid scheme through integration of pfs and neural networks," *IEEE Transactions on Systems, Man, and Cybernetics: Systems*, vol. 47, no. 8, pp. 1990–2004, 2017.
- [7] J. B. Ali, B. Chebel-Morello, L. Saidi, S. Malinowski, and F. Fnaiech, "Accurate bearing remaining useful life prediction based on weibull distribution and artificial neural network," *Mechanical Systems and Signal Processing*, vol. 56, pp. 150–172, 2015.
- [8] K. Javed, R. Gouriveau, and N. Zerhouni, "A new multivariate approach for prognostics based on extreme learning machine and fuzzy clustering," *IEEE transactions on cybernetics*, vol. 45, no. 12, pp. 2626–2639, 2015.
- [9] R. Khelif, B. Chebel-Morello, S. Malinowski, E. Laajili, F. Fnaiech, and N. Zerhouni, "Direct remaining useful life estimation based on support vector regression," *IEEE Transactions on industrial electronics*, vol. 64, no. 3, pp. 2276–2285, 2016.
- [10] Y. Bengio, I. Goodfellow, and A. Courville, Deep learning. Citeseer, 2017, vol. 1.
- [11] R. Zhao, R. Yan, Z. Chen, K. Mao, P. Wang, and R. X. Gao, "Deep learning and its applications to machine health monitoring," *Mechanical Systems and Signal Processing*, vol. 115, pp. 213–237, 2019.
- [12] X. Li, Q. Ding, and J.-Q. Sun, "Remaining useful life estimation in prognostics using deep convolution neural networks," *Reliability Engineering & System Safety*, vol. 172, pp. 1–11, 2018.
- [13] B. Yang, R. Liu, and E. Zio, "Remaining useful life prediction based on a double-convolutional neural network architecture," *IEEE Transactions on Industrial Electronics*, vol. 66, no. 12, pp. 9521–9530, 2019.
- [14] J. Zhu, N. Chen, and W. Peng, "Estimation of bearing remaining useful life based on multiscale convolutional neural network," *IEEE Transactions on Industrial Electronics*, vol. 66, no. 4, pp. 3208–3216, 2018.

- [15] D. Zhang, E. Stewart, J. Ye, M. Entezami, and C. Roberts, "Roller bearing degradation assessment based on a deep mlp convolution neural network considering outlier regions," *IEEE Transactions on Instrumentation and Measurement*, pp. 1–1, 2019.
- [16] S. Hochreiter and J. Schmidhuber, "Long short-term memory," Neural Computation, vol. 9, no. 8, pp. 1735–1780, 1997.
- [17] S. Zheng, K. Ristovski, A. Farahat, and C. Gupta, "Long short-term memory network for remaining useful life estimation," in 2017 IEEE International Conference on Prognostics and Health Management (ICPHM), 2017, pp. 88–95.
- [18] C.-G. Huang, H.-Z. Huang, and Y.-F. Li, "A bidirectional lstm prognostics method under multiple operational conditions," *IEEE Transactions on Industrial Electronics*, vol. 66, no. 11, pp. 8792–8802, 2019.
- [19] H. Miao, B. Li, C. Sun, and J. Liu, "Joint learning of degradation assessment and rul prediction for aeroengines via dual-task deep lstm networks," *IEEE Transactions on Industrial Informatics*, vol. 15, no. 9, pp. 5023–5032, 2019.
- [20] A. Al-Dulaimi, S. Zabihi, A. Asif, and A. Mohammadi, "A multimodal and hybrid deep neural network model for remaining useful life estimation," *Computers in Industry*, vol. 108, pp. 186–196, 2019.
- [21] H. Liu, Z. Liu, W. Jia, and X. Lin, "A novel deep learning-based encoder-decoder model for remaining useful life prediction," in 2019 International Joint Conference on Neural Networks (IJCNN), 2019.
- [22] M. Xia, T. Li, T. Shu, J. Wan, C. W. de Silva, and Z. Wang, "A two-stage approach for the remaining useful life prediction of bearings using deep neural networks," *IEEE Transactions on Industrial Informatics*, vol. 15, no. 6, pp. 3703–3711, 2019.
- [23] M. Ma, C. Sun, and X. Chen, "Deep coupling autoencoder for fault diagnosis with multimodal sensory data," *IEEE Transactions on Industrial Informatics*, vol. 14, no. 3, pp. 1137–1145, 2018.
- [24] C. Zhang, P. Lim, A. K. Qin, and K. C. Tan, "Multiobjective deep belief networks ensemble for remaining useful life estimation in prognostics," *IEEE transactions on neural networks and learning systems*, vol. 28, no. 10, pp. 2306–2318, 2016.
- [25] J. Deutsch and D. He, "Using deep learning-based approach to predict remaining useful life of rotating components," *IEEE Transactions on Systems, Man, and Cybernetics: Systems*, vol. 48, no. 1, pp. 11–20, 2018.
- [26] L. Liao, W. Jin, and R. Pavel, "Enhanced restricted boltzmann machine with prognosability regularization for prognostics and health assessment," *IEEE Transactions on Industrial Electronics*, vol. 63, no. 11, pp. 7076–7083, 2016.
- [27] P. Malhotra, V. Tv, A. Ramakrishnan, G. Anand, L. Vig, P. Agarwal, and G. Shroff, "Multi-sensor prognostics using an unsupervised health index based on lstm encoder-decoder." arXiv preprint arXiv:1608.06154, 2016.
- [28] W. Yu, I. Y. Kim, and C. Mechefske, "Remaining useful life estimation using a bidirectional recurrent neural network based autoencoder scheme," *Mechanical Systems and Signal Processing*, vol. 129, pp. 764–780, 2019.
- [29] K. Cho, B. van Merrienboer, D. Bahdanau, and Y. Bengio, "On the properties of neural machine translation: Encoder-decoder approaches," in *Proceedings of SSST-8, Eighth Workshop on Syntax, Semantics and Structure in Statistical Translation*, 2014, pp. 103–111.
- [30] T. Trinh, A. Dai, T. Luong, and Q. Le, "Learning longer-term dependencies in rnns with auxiliary losses," in ICML 2018: Thirty-fifth International Conference on Machine Learning, 2018, pp. 4965–4974.
- [31] A. Saxena, K. Goebel, D. Simon, and N. Eklund, "Damage propagation modeling for aircraft engine run-to-failure simulation," in 2008 international conference on prognostics and health management. IEEE, 2008, pp. 1–9.
- [32] G. S. Babu, P. Zhao, and X.-L. Li, "Deep convolutional neural network based regression approach for estimation of remaining useful life," in *International Conference on Database Systems for Advanced Applications*, 2016, pp. 214–228.
- [33] Y. Liao, L. Zhang, and C. Liu, "Uncertainty prediction of remaining useful life using long short-term memory network based on bootstrap method," in 2018 IEEE International Conference on Prognostics and Health Management (ICPHM), 2018, pp. 1–8.
- [34] Z. Wu, S. Yu, X. Zhu, Y. Ji, and M. Pecht, "A weighted deep domain adaptation method for industrial fault prognostics according to prior distribution of complex working conditions," *IEEE Access*, vol. 7, pp. 139 802–139 814, 2019.