Self-supervision on Unlabelled OR Data for Multi-person 2D/3D Human Pose Estimation

Vinkle Srivastav¹, Afshin Gangi^{1,2}, and Nicolas Padoy¹

¹ ICube, University of Strasbourg, CNRS, IHU Strasbourg, France {srivastav|padoy}@unistra.fr

² Radiology Department, University Hospital of Strasbourg, France

Abstract. 2D/3D human pose estimation is needed to develop novel intelligent tools for the operating room that can analyze and support the clinical activities. The lack of annotated data and the complexity of stateof-the-art pose estimation approaches limit, however, the deployment of such techniques inside the OR. In this work, we propose to use knowledge distillation in a teacher/student framework to harness the knowledge present in a large-scale non-annotated dataset and in an accurate but complex multi-stage teacher network to train a lightweight network for joint 2D/3D pose estimation. The teacher network also exploits the unlabeled data to generate both hard and soft labels useful in improving the student predictions. The easily deployable network trained using this effective self-supervision strategy performs on par with the teacher network on MVOR+, an extension of the public MVOR dataset where all persons have been fully annotated, thus providing a viable solution for real-time 2D/3D human pose estimation in the OR.

Keywords: Human Pose Estimation \cdot Knowledge Distillation \cdot Data Distillation \cdot Operating Room \cdot Low-resolution Images

1 Introduction

The current surge in deep learning research has made its way into the operating room (OR) with the goal to develop novel intelligent context-aware assistance systems [13,19]. Human pose estimation (HPE), a key requirement to build such systems, is a computer vision task aiming at localizing human body parts, also called keypoints, either in 2D or 3D. Owing to the current advancements in deep learning, HPE has made remarkable progress and works reliably on *in the wild* images. These advances can be attributed to the emergence of large scale supervised datasets, such as COCO [12] and Human3.6 [9], and to the modern deep learning architectures. These architectures employ multi-stage deep neural networks to achieve state-of-the-art performance. For example, top approaches for

[†]Accepted at International Conference on Medical Image Computing and Computer-Assisted Intervention - MICCAI 2020.

the task of 2D pose estimation on the COCO dataset use a two-stage approach, in which the first stage determines the person's bounding boxes and the second stage estimates the keypoints for each bounding box. This multi-stage design using high-capacity deep neural networks in both stages helps to achieve better accuracy. The run-time performance of such a design is however considerably low. More practical solutions such as Mask-RCNN [7] or OpenPose [3] use lowcapacity and single-stage networks for the same task to achieve better run-time performance, but the accuracy of these system is low compared to the multistage systems. Therefore, one key challenge for the deployment of HPE network inside the OR is not only to give accurate predictions, but also to be fast using a light-weight and single-stage end-to-end design, as needed for real-time applications.

Another key challenge is the decrease in the accuracy of state-of-the art approaches when applied to a different target domain, such as the OR [17]. This decrease can be compensated by finetuning the approach on manual annotations from the target domain, as done by [10,11,1,6] for the OR. Obtaining manually annotated data is however time-consuming and expensive. Specifically, in the case of the operating room, utilizing crowd sourcing technique such as Amazon Mechanical turk would be impractical due to obvious privacy concerns. Therefore, techniques that can harness knowledge from non-annotated datasets captured in the target environment are extremely useful.

In this paper, our work lies at the intersection of knowledge distillation [8,22] and data distillation [15] and exploits these techniques to solve the task of multiperson 2D/3D HPE. We use knowledge distillation to transfer knowledge from an accurate, larger, and multi-stage teacher network to a practical, smaller, and single-stage student network. The idea of knowledge distillation has been adapted to different problems. In [8], authors use the probability output vector of a teacher network as soft-labels to train a student network for multi-class classification. The student network learns jointly from the soft-labels generated by the teacher output and from the hard-labels given by the ground truth. Similarly, in [22], authors use this approach for single-person 2D HPE by jointly training the student network from the soft output heatmaps of a teacher network work on the fully supervised dataset, and the soft output of the teacher network serves as additional useful labels along with the hard labels obtained from the supervised ground truth.

In this work, we aim at applying knowledge distillation when only *non-annotated* data is available in the target domain. Instead of using supervised annotations, we propose to use data distillation to generate labels automatically from the non-annotated dataset. We run a complex teacher network which ensembles output predictions on geometrically transformed input images. Unlike the standard use of data distillation [15], which only exploits hard predictions obtained by removing the low confidence keypoints, we also use the soft predictions from the confidence value for each keypoint.

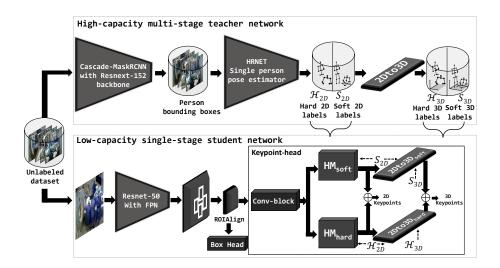


Fig. 1: Proposed self-supervised methodology for joint 2D/3D keypoint estimation using the teacher/student paradigm. The teacher network is a three-stage network which uses the unlabelled dataset to extract person bounding boxes, estimate 2D keypoints, and regress 2D keypoints to 3D. It generates soft and hard pseudo labels to be used by the student network. The student network is a single-stage network and effectively utilizes the soft and hard pseudo labels to jointly estimate the 2D and 3D keypoints.

As student network, we use a low capacity single stage network based on Mask-RCNN. The architecture of the student network is inspired from [5] and further extended to effectively use the *hard-set* and *soft-set* for joint 2D/3D multi-person HPE in the OR. By utilizing our approach, the student network reaches an accuracy on par with the teacher network.

Another specific issue in the OR is to preserve the privacy of patients and clinicians while performing computer vision tasks. Human pose estimation on low-resolution images has been suggested to improve the privacy [16], like for activity recognition [4]. We therefore also extend our approach to deliver accurate poses on low-resolution images. This turns out to be very effective on the OR images compared to the teacher network, even with a 12x downsampling factor.

2 Methodology

2.1 Problem overview

Given a monocular RGB input image \mathcal{I} of size $W \times H$, our task is to detect the 2D and 3D body keypoints for multiple persons using a single efficient end-toend network. The 2D keypoints $\mathcal{P}_{2D} \in \mathbb{R}^{m \times n \times 2}$ are in image coordinates, and the 3D keypoints $\mathcal{P}_{3D} \in \mathbb{R}^{m \times n \times 3}$ are in the root-relative coordinates (where the root-joint is set to be the origin and all other joints are measured w.r.t root-joint). Here, m is the number of persons, and n = 17 is the number of joints for each pose. We also consider low-resolution images for the same task, which have very small input sizes. To tackle the problem, we utilize a teacher/student approach to train the end-to-end student network by distilling the knowledge in a teacher network on large-scale unlabelled data. We follow a two-step approach: in the first step, a multi-stage high-capacity neural network (a teacher network) is used to generate pseudo labels; in the second step, these pseudo labels are used to train an end-to-end low-capacity network (a student network).

2.2 Knowledge generation using the teacher network

The teacher network, shown in Figure 1, is a three-stage network: The first stage uses the cascade-mask-rcnn [2] with the resnext-152 [21] backbone to generate person bounding boxes, the second stage estimates the 2D keypoints for each bounding box using the HRNet architecture [18] after discarding low-score bounding boxes, and the third stage lifts the detected 2D keypoints to the 3D using a residual-based 2-layer fully-connected network [14]. The three stages in the teacher network are selected based on their state-of-art performance on the COCO and Human3.6 dataset. The first and second stages are trained on the COCO dataset [12] and the third stage is trained on the Human3.6 dataset [9]. Multi-level scaling and flipping transformations are applied in the first and the second stage to obtain good quality person bounding boxes and 2D keypoints. However, errors can still be present in the keypoints and are encoded in the keypoint confidence scores. Therefore, we construct two sets of pseudo-labels: the soft-set \mathcal{S} and the hard-set \mathcal{H} . The soft-set $\mathcal{S} = \{\mathcal{S}_{2D}, \mathcal{S}_{3D}\}$ consists of soft 2D keypoints and soft 3D keypoints. Soft 2D keypoints $S_{2D} \in \mathbb{R}^{m \times n \times 3}$ are obtained by storing the confidence value for each keypoint along with their coordinates. The last dimension in $\mathbb{R}^{m \times n \times 3}$ represents the channel for the confidence value. \mathcal{S}_{2D} is sent to the third stage to obtain the soft 3D keypoints \mathcal{S}_{3D} . Similarly, the hard-set $\mathcal{H} = \{\mathcal{H}_{2D}, \mathcal{H}_{3D}\}$ consists of hard 2D keypoints and hard 3D keypoints. \mathcal{H}_{2D} is obtained by only keeping the high confidence 2D keypoints and discarding the low confidence keypoints. \mathcal{H}_{3D} is obtained by passing the \mathcal{H}_{2D} to the lifting network. We show in the experiments that these two sets provide useful learning signals when used to train the student. In the next section, we show how we exploit these two sets of pseudo labels for effectively training the student network.

2.3 Knowledge distillation in the student network:

The student network presented in Figure 1 is an end-to-end network based on Mask-RCNN that jointly predicts the 2D and 3D poses. We replace the mask head of the Mask-RCNN network with a keypoint-head for joint 2D and 3D pose estimation. The keypoint-head accepts the fixed size proposals from the ROIAlign layer and passes them through 8 conv-block layers to generate the features. These features are upsampled using a deconv and bi-linear upsampling layer into two branches to generate 17 channel heatmaps corresponding to each body joint. The first branch upsamples the features to generate the heatmaps HM_{soft} , and the second branch upsamples them to generate the heatmaps HM_{hard} . The HM_{soft} and HM_{hard} heatmaps are connected to their respective lifting networks i.e $2Dto3D_{soft}$ and $2Dto3D_{hard}$ to lift the incoming 2D keypoints to 3D.

Training: Training of the network follows the same framework as Mask-RCNN along with the additional losses coming from the keypoint-head. In the keypoint-head, we compute 2D and 3D losses L_{2D} and L_{3D} to estimate the 2D and 3D keypoints. L_{2D} consists of soft and hard 2D keypoint losses. The soft 2D keypoint loss L_{2Dsoft} is obtained by first multiplying HM_{soft} with the corresponding confidence values from the last channel of S_{2D} and then computing its cross-entropy loss with S_{2D} . The hard 2D keypoint loss L_{2Dhard} is obtained by calculating the cross-entropy loss between HM_{hard} and \mathcal{H}_{2D} . Similarly, the 3D loss L_{3D} consists of soft and hard 3D keypoint losses. Soft 3D keypoint loss L_{3Dsoft} is obtained by taking the smooth L1 loss between S_{3D} and the output of $2Dto3D_{soft}$ using the input \mathcal{K}_{2D} . All four losses are added together to obtain the loss for the keypoint-head L_{kpt} . The overall loss is the sum of L_{kpt} with the standard Faster-RCNN loss, ie. the bounding box classification and regression loss, and the region proposal loss.

Inference: During inference, the 2D keypoints are computed by taking the argmax over each channel from the mean output of HM_{soft} and HM_{hard} , and the 3D keypoints are computed by calculating the 2D keypoints from HM_{soft} and HM_{hard} using arg-max, passing the 2D keypoints to the respective 2Dto3D lifting network, and averaging the 3D output.

3 Experiments and Results

3.1 Training and Testing Dataset

We use the public MVOR dataset [17] as a test set. We also use an unlabeled dataset of 80k images to generate pseudo labels and train our networks. The unlabeled dataset consists of images captured on different days than MVOR to ensure that there is no overlap with the test set. We split the dataset into 77k train and 3k validation images. Note that the public MVOR dataset [17] is not fully annotated: not all persons are annotated and 2D keypoints were only annotated for 10 upper body parts. To use this dataset in the standardized COCO evaluation framework for bounding boxes and 2D keypoints, we extend the dataset with additional annotations. Before the extension, MVOR consists of 4699 person bounding boxes, 2926 2D upper body poses with 10 keypoints, and 1061 3D upper body poses. The extended MVOR dataset, called MVOR+, consists of 5091 person bounding boxes and 5091 body poses with 17 keypoints in the COCO format. The original size of all the images is 640x480. We also




Fig. 2: Qualitative results for 2D and 3D keypoints estimation from the student network (ORPose_all) at original and downsampled image sizes. GT-2D and GT-3D are the visualization results from 2D and 3D ground truth keypoints respectively. Since we are not predicting the scale of the 3D pose in the camera frame, we use the depth of the root node from the ground truth as scale to generate this visualization.

conduct experiments with downsampled images using the scaling factors 8x, 10x, and 12x, yielding images of size 80x64, 64x48, and 53x40.

3.2 Evaluation Metrics

We use the Average Precision (AP) metric from COCO to evaluate bounding box detection and 2D keypoint estimation. We use the 3D mean per joint position error (MPJPE) in millimeters to evaluate the 3D keypoints. The 2D keypoint AP is computed using 17 keypoints in COCO format whereas the MPJPE metric is computed using the 8 keypoint from upper-body pose (shoulder, elbow, hand, hip). High AP is desired for the bounding box detection and 2D keypoint estimation, while a low MPJPE score is desired for 3D keypoint estimation. For 3D evaluation, the 3D ground-truth keypoints are expressed in the camera coordinate frame and each joint in the 3D pose is subtracted from the pelvis root-joint (taken as the mean of left and right hips) to obtain the root-relative pose.

3.3 Experiments

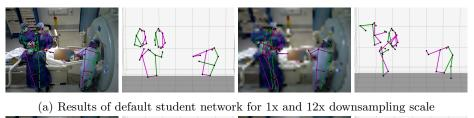
The student network is trained differently for two sets of experiments, yielding the networks ORPose_fixed_sx (s=1,8,10,12) and ORPose_all. ORPose_fixed_sx


Network	#Params	GFLOPs	Scale	Box-AP	Keypoint2D-	Keypoint3D-
					AP	MPJPE
			1 x	53.81	57.78	134.88
Teacher	250.1M	1048.8	8x	39.03	29.28	170.25
			10x	31.90	18.60	203.89
			12x	24.38	8.89	260.83
			1 x	52.77	46.17	147.17
Student	67.9M	215.0	8x	40.21	27.02	168.10
			10x	34.12	20.06	181.69
			12x	29.19	14.42	194.35

Table 1: Baseline results on MVOR+ for teacher and student networks when no training is performed on OR data. Higher AP and lower MPJPE are better. Student and teacher networks are evaluated at original and low-resolution sizes. The aim is to train the student to reach the same performance as the teacher at high resolution (1x).

is trained using either images of the original size (s=1) or low-resolution images at a fixed scaling factor (s=8,10,12). When feeding the networks, low-resolution images are first upsampled to match the original input size.

Evaluation of networks ORPose_fixed_sx is done on the same scale they are trained on. In the second experiment, ORPose_all is trained using original and downsampled images with a random downsampling factor. This is similar to the scaling data augmentation technique, but we consider here a very low-resolution scenario where the input image is downsampled up to 12x. We choose the random scale such that for 30% of the training time there is no downsampling, for 35% the downsampling scale is randomly chosen between 2 and 8, and for the remaining 35% of training time downsampling scale is randomly chosen between 8 and 12. The intention to train the network using this strategy is to obtain a single model that can work on high-resolution images and should also perform considerably better on the low-resolution images. The base learning rate for OR-Pose_fixed_1x is set to 1e-3 for 5k total number of iterations with a step decay of 0.1 after 2k, 3k, and 4k iterations; the base learning rate for ORPose_fixed_sx (s=8,10,12) is set to 1e-2 for 10k total number of iterations with a step decay of 0.1 after 7k, 8k, and 9k iterations; the base learning rate for ORPose_all is set to 1e-1 for 20k total number of iterations with step decay of 0.1 after 14k, 16k, and 18k iterations. The downsampling and upsampling operation is performed using bilinear interpolation. We use a detectron framework [20] to run all the experiments on two V100 NVidia GPUs using the distributed data parallelism framework of PyTorch. We use a batch size of 32 and the stochastic gradient solver as the optimizer for all the experiments.





(b) Results of trained student network for 1x and 12x downsampling scale

Fig. 3: Comparative qualitative results for the default and the trained student networks. (a) The default student network uses the pre-trained COCO and Human3.6 weights. (b) The trained student network exploits the soft and hard pseudo labels obtained from the teacher network. The left side shows the 2D/3D visualization results at 1x scale, and the right side shows the 2D/3D visualization results at 12x scale.

3.4 Results

Table 1 shows the results for the teacher and the student networks on MVOR+, along with the network parameter complexity, before training on OR data. These networks are initialized from the COCO and Human3.6 pre-trained network weights. We evaluated both on the original image size (1x) and downsampled images of scale 8x, 10x, and 12x. As shown in the Table 1, there exists a margin of 11.6% 2D keypoint AP. Also, the 3D error in the student network is 12.30 mm more compared to the teacher network. When we evaluate these models on the low-resolution images, we observe a strong decrease in the performance, likely because such low-resolution results of the teacher network are somewhat worse compared to the student network, possibly due to the multi-stage design of the teacher network, where the poor performance of the current stage affects the next stage. The student network is less affected, likely due to its single-stage design.

Table 2 shows the results for our student network when trained using the soft and hard pseudo labels for 2D/3D keypoints obtained from the teacher network. We observe improved performance in all the models when trained with the pseudo labels. ORPose_all achieves nearly the same performance compared to the models trained for specific scale low-resolution images. Performance of OR-Pose_all on the high-resolution images nearly reaches the teacher network and on the low-resolution images this network performs much better. This is illus-

Student Network	Scale	Box-AP	Keypoint2D-AP	Keypoint3D-MPJPE
ORPose_fixed_1x	1x	50.87	55.20	134.23
ORPose_fixed_8x	8x	49.50	53.50	137.40
ORPose_fixed_10x	10x	49.01	51.98	137.71
ORPose_fixed_12x	12x	48.23	49.88	138.83
	1x	50.59	55.80	134.13
	8x	49.57	53.31	136.45
ORPose_all	10x	49.25	52.12	136.95
	12x	47.54	49.51	138.35

Table 2: Results of our student network evaluated at original size and low resolution images. ORPose_fixed_sx (s=1,8,10,12) are trained and evaluated at fixed scale. ORPose_all is a single model trained on random size low resolution and high resolution images, and evaluated on original size images and fixed scale downsampled images.

Student Network	Scale	Box-AP	Keypoint2D-AP	Keypoint3D-MPJPE
Single-branch(hard)	1x	50.61	54.73	145.77
Single-branch(soft)	1x	51.04	54.70	134.20
Single-branch(hard+soft)	1x	50.95	55.11	152.28
Double-branch(hard+soft)	1x	50.59	55.80	134.13

Table 3: Ablation study on the student network, by comparing to a single branch trained using hard, soft and hard+soft labels. We achieve the best result when using our proposed two-branch design for both 2D and 3D keypoint estimation.

trated in the qualitative results shown in Fig. 2 and Fig. 3. Additional qualitative results for other model variants are available in the supplementary material.

3.5 Ablation Study

To evaluate the effect of soft-labels on the student network, we keep only one branch for 2D/3D keypoint estimation i.e only one heatmap layer and one 2Dto3D network. We train this single branch keypoint-head with only hard labels, only soft labels, and both hard and soft labels. To train for both the hard and soft labels, the 2D losses are computed using the same heatmap layer and 3D losses are computed using the same 2Dto3D network. As shown in Table 3, we observe that training with the hard labels hurt the 3D keypoint estimation, and training using only the soft labels achieves good overall results. 2D keypoint estimation is however inferior compared to our two-branch design trained for soft and hard losses.

4 Conclusion

In this work, we tackle joint 2D/3D pose estimation from monocular RGB images and propose a self-supervised approach to train an end-to-end and easily deployable model for the OR. We use data distillation to exploit non-annotated data and knowledge distillation to benefit from the high-quality predictions of a multi-stage high capacity pose estimation model. Our approach does not require any ground truth poses from the OR and evaluation on the MVOR+ dataset suggests its effectiveness. We further demonstrate that the proposed network can yield accurate results on low-resolution images, as needed to ensure privacy, even using a downsampling rate of 12x.

Acknowledgements This work was supported by French state funds managed by the ANR within the Investissements d'Avenir program under reference ANR-16-CE33-0009 (DeepSurg). The authors would also like to thank the members of the Interventional Radiology Department at University Hospital of Strasbourg for their help in generating the dataset.


References

- Belagiannis, V., Wang, X., Shitrit, H.B.B., Hashimoto, K., Stauder, R., Aoki, Y., Kranzfelder, M., Schneider, A., Fua, P., Ilic, S., et al.: Parsing human skeletons in an operating room. Machine Vision and Applications 27(7), 1035–1046 (2016)
- Cai, Z., Vasconcelos, N.: Cascade r-cnn: high quality object detection and instance segmentation. IEEE Transactions on Pattern Analysis and Machine Intelligence (2019)
- Cao, Z., Simon, T., Wei, S.E., Sheikh, Y.: Realtime multi-person 2d pose estimation using part affinity fields. In: Proceedings of the IEEE conference on computer vision and pattern recognition. pp. 7291–7299 (2017)
- Chou, E., Tan, M., Zou, C., Guo, M., Haque, A., Milstein, A., Fei-Fei, L.: Privacypreserving action recognition for smart hospitals using low-resolution depth images. NeurIPS Workshop on Machine Learning for Health (ML4H) (2018)
- Dabral, R., Gundavarapu, N.B., Mitra, R., Sharma, A., Ramakrishnan, G., Jain, A.: Multi-person 3d human pose estimation from monocular images. In: 2019 International Conference on 3D Vision (3DV). pp. 405–414. IEEE (2019)
- Hansen, L., Siebert, M., Diesel, J., Heinrich, M.P.: Fusing information from multiple 2d depth cameras for 3d human pose estimation in the operating room. International journal of computer assisted radiology and surgery 14(11), 1871–1879 (2019)
- He, K., Gkioxari, G., Dollár, P., Girshick, R.: Mask r-cnn. In: Proceedings of the IEEE international conference on computer vision. pp. 2961–2969 (2017)
- Hinton, G., Vinyals, O., Dean, J.: Distilling the knowledge in a neural network. arXiv preprint arXiv:1503.02531 (2015)
- Ionescu, C., Papava, D., Olaru, V., Sminchisescu, C.: Human3. 6m: Large scale datasets and predictive methods for 3d human sensing in natural environments. IEEE transactions on pattern analysis and machine intelligence 36(7), 1325–1339 (2013)


- Kadkhodamohammadi, A., Gangi, A., de Mathelin, M., Padoy, N.: Articulated clinician detection using 3d pictorial structures on rgb-d data. Medical image analysis 35, 215–224 (2017)
- Kadkhodamohammadi, A., Gangi, A., de Mathelin, M., Padoy, N.: A multi-view rgb-d approach for human pose estimation in operating rooms. In: IEEE Winter Conference on Applications of Computer Vision (WACV). pp. 363–372. IEEE (2017)
- Lin, T.Y., Maire, M., Belongie, S., Hays, J., Perona, P., Ramanan, D., Dollár, P., Zitnick, C.L.: Microsoft coco: Common objects in context. In: European conference on computer vision. pp. 740–755. Springer (2014)
- Maier-Hein, L., Vedula, S., Speidel, S., Navab, N., Kikinis, R., Park, A., Eisenmann, M., Feussner, H., Forestier, G., Giannarou, S., et al.: Surgical data science: enabling next-generation surgery. Nature Biomedical Engineering 1, 691–696 (2017)
- Martinez, J., Hossain, R., Romero, J., Little, J.J.: A simple yet effective baseline for 3d human pose estimation. In: Proceedings of the IEEE International Conference on Computer Vision. pp. 2640–2649 (2017)
- Radosavovic, I., Dollár, P., Girshick, R., Gkioxari, G., He, K.: Data distillation: Towards omni-supervised learning. In: Proceedings of the IEEE conference on computer vision and pattern recognition. pp. 4119–4128 (2018)
- Srivastav, V., Gangi, A., Padoy, N.: Human pose estimation on privacy-preserving low-resolution depth images. In: MICCAI. pp. 583–591. Springer (2019)
- Srivastav, V., Issenhuth, T., Abdolrahim, K., de Mathelin, M., Gangi, A., Padoy, N.: Mvor: A multi-view rgb-d operating room dataset for 2d and 3d human pose estimation. In: MICCAI-LABELS workshop (2018)
- Sun, K., Xiao, B., Liu, D., Wang, J.: Deep high-resolution representation learning for human pose estimation. In: Proceedings of the IEEE conference on computer vision and pattern recognition (2019)
- Vercauteren, T., Unberath, M., Padoy, N., Navab, N.: Cai4cai: The rise of contextual artificial intelligence in computer-assisted interventions. Proceedings of the IEEE 108(1), 198–214 (2019)
- 20. Wu, Y., Kirillov, A., Massa, F., Lo, W.Y., Girshick, R.: Detectron2. https://github.com/facebookresearch/detectron2 (2019)
- Xie, S., Girshick, R., Dollár, P., Tu, Z., He, K.: Aggregated residual transformations for deep neural networks. In: Proceedings of the IEEE conference on computer vision and pattern recognition. pp. 1492–1500 (2017)
- Zhang, F., Zhu, X., Ye, M.: Fast human pose estimation. In: Proceedings of the IEEE Conference on Computer Vision and Pattern Recognition. pp. 3517–3526 (2019)

*** Supplementary Material ***

The pictures below show additional qualitative results for the default and trained student network. The default student network is trained using the public COCO and Human3.6 datasets, and the trained student network exploits the soft and hard pseudo labels obtained from the teacher network during training. The left side shows the 2D/3D visualization results at 1x downsampling scale and the right side shows the 2D/3D visualization results at 12x downsampling scale.

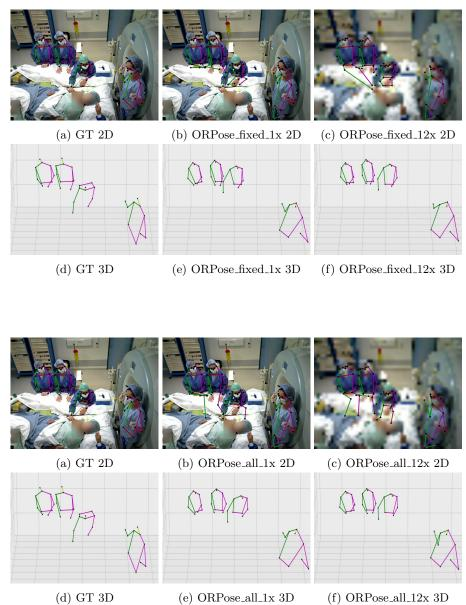


(a) Default student network's results for 1x and 12x downsampling scale



(b) Trained student network's (ORPose_all) results for 1x and 12x downsampling scale

The pictures below show additional qualitative results for the proposed student networks ORPose_all and ORPose_fixed_sx (s=1,12) evaluated at scales 1x and 12x. GT-2D and GT-3D provide 2D/3D ground-truth pose visualization.



(d) GT 3D

