Tackling the Objective Inconsistency Problem in Heterogeneous Federated Optimization

Jianyu Wang Carnegie Mellon University Pittsburgh, PA 15213 Qinghua Liu Princeton University Princeton, NJ 08544

Hao Liang Carnegie Mellon University Pittsburgh, PA 15213 Gauri Joshi Carnegie Mellon University Pittsburgh, PA 15213 H. Vincent Poor Princeton University Princeton, NJ 08544

Abstract

In federated optimization, heterogeneity in the clients' local datasets and computation speeds results in large variations in the number of local updates performed by each client in each communication round. Naive weighted aggregation of such models causes objective inconsistency, that is, the global model converges to a stationary point of a mismatched objective function which can be arbitrarily different from the true objective. This paper provides a general framework to analyze the convergence of federated heterogeneous optimization algorithms. It subsumes previously proposed methods such as FedAvg and FedProx and provides the first principled understanding of the solution bias and the convergence slowdown due to objective inconsistency. Using insights from this analysis, we propose Fed-Nova, a normalized averaging method that eliminates objective inconsistency while preserving fast error convergence.

1 Introduction

Federated learning [1–5] is an emerging sub-area of distributed optimization where both data collection and model training is pushed to a large number of edge clients that have limited communication and computation capabilities. Unlike traditional distributed optimization [6, 7] where consensus (either through a central server or peer-to-peer communication) is performed after every local gradient computation, in federated learning, the subset of clients selected in each communication round perform multiple local updates before these models are aggregated in order to update a global model.

Heterogeneity in the Number of Local Updates in Federated Learning. The clients participating in federated learning are typically highly heterogeneous, both in the size of their local datasets as well as their computation speeds. The original paper on federated learning [1] proposed that each client performs E epochs (traversals of their local dataset) of local-update stochastic gradient descent (SGD) with a mini-batch size B. Thus, if a client has n_i local data samples, the number of local SGD iterations is $\tau_i = \lfloor En_i/B \rfloor$, which can vary widely across clients. The heterogeneity in the number of local SGD iterations is exacerbated by relative variations in the clients' computing speeds. Within a given wall-clock time interval, faster clients can perform more local updates than slower clients. The number of local updates made by a client can also vary across communication rounds due to unpredictable straggling or slowdown caused by background processes, outages, memory limitations etc. Finally, clients may use different learning rates and local solvers (instead of vanilla SGD, they may use proximal gradient methods or adaptive learning rate schedules) which may result in heterogeneity in the model progress at each client.

Heterogeneity in Local Updates Causes Objective Inconsistency. Most recent works that analyze the convergence of federated optimization algorithms [8–37] assume that number of local updates is the same across all clients (that is, $\tau_i = \tau$ for all clients *i*). These works show that periodic consensus between the locally trained client models attains a stationary point of the global objective

Correspondence to: Jianyu Wang and Gauri Joshi. Emails: {jianyuw1,gaurij}@andrew.cmu.edu.

function $F(\mathbf{x}) = \sum_{i=1}^{m} n_i F_i(\mathbf{x})/n$, which is a sum of local objectives weighted by the dataset size n_i . However, none of these prior works provides insight into the convergence of local-update or federated optimization algorithms in the practical setting when the number of local updates τ_i varies across clients $1, \ldots, m$. In fact, as we show in Section 3, standard averaging of client models after heterogeneous local updates results in convergence to a stationary point – not of the original objective function $F(\mathbf{x})$, but of an inconsistent objective $\tilde{F}(\mathbf{x})$, which can be arbitrarily different from $F(\mathbf{x})$ depending upon the relative values of τ_i . To gain intuition into this phenomenon, observe in Figure 1 that if client 1 performs more local updates, then the updated $\mathbf{x}^{(t+1,0)}$ strays towards the local minimum \mathbf{x}_1^* , away from the true global minimum \mathbf{x}^* .

The Need for a General Analysis Framework. A naive approach to overcome heterogeneity is to fix a target number of local updates au that each client must finish within a communication round and keep fast nodes idle while the slow clients finish their updates. This method will ensure objective consistency (that is, the surrogate objective $\widetilde{F}(\boldsymbol{x})$ equals to the true objective $F(\boldsymbol{x})$, nonetheless, waiting for the slowest one can significantly increase the total training time. More sophisticated approaches such as FedProx [38], VRLSGD [21] and SCAFFOLD [20], designed to handle non-IID local datasets, can be used to reduce (not eliminate) objective inconsistency to some extent, but these methods either result in slower convergence or require additional communication and memory. So far, there is no rigorous understanding of the objective inconsistency and the speed of convergence for this challenging setting of federated learning with heterogeneous local updates. It is also unclear how to best combine models trained with heterogeneous levels of local progress.

Proposed Analysis Framework to Understand Bias Due to Objective Inconsistency. To the best of our knowledge, this work provides the first fundamental understanding of the bias in the solution (caused by objective inconsistency) and how the convergence rate is influenced by heterogeneity in clients' local progress. In Section 4 we propose a general theoretical framework that allows

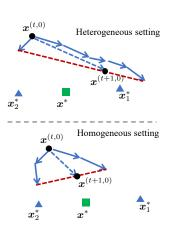


Figure 1: Model updates in the parameter space. Green squares and blue triangles denote the minima of global and local objectives, respectively.

heterogeneous number of local updates, non-IID local datasets as well as different local solvers such as GD, SGD, SGD with proximal gradients, gradient tracking, adaptive learning rates, momentum, etc. It subsumes existing methods such as FedAvg and FedProx and provides novel insights on their convergence behaviors.

Proposed Normalized Averaging Method FedNova. In Section 5 we propose FedNova, a method that correctly normalizes local model updates when averaging. The main idea of FedNova is that instead of averaging the cumulative local gradient $x_i^{(t,\tau_i)} - x^{(t,0)}$ returned by client *i* (which performs τ_i local updates) in *t*-th training round, the aggregator averages the normalized local gradients $(x_i^{(t,\tau_i)} - x^{(t,0)})/\tau_i$. FedNova ensures objective consistency while preserving fast error convergence and outperforms existing methods as shown in Section 6. It works with any local solver and server optimizer and is therefore complementary to existing approaches such as [38, 39, 20, 40]. By enabling aggregation of models with heterogeneous local progress, FedNova gives the bonus benefit of overcoming the problem of stragglers, or unpredictably slow nodes by allowing fast clients to perform more local updates than slow clients within each communication round.

2 System Model and Prior Work

The Federated Heterogeneous Optimization Setting. In federated learning, a total of m clients aim to jointly solve the following optimization problem:

$$\min_{\boldsymbol{x}\in\mathbb{R}^d}\left[F(\boldsymbol{x}):=\sum_{i=1}^m p_i F_i(\boldsymbol{x})\right]$$
(1)

where $p_i = n_i/n$ denotes the relative sample size, and $F_i(\boldsymbol{x}) = \frac{1}{n_i} \sum_{\xi \in \mathcal{D}_i} f_i(\boldsymbol{x};\xi)$ is the local objective function at the *i*-th client. Here, f_i is the loss function (possibly non-convex) defined by

the learning model and ξ represents a data sample from local dataset \mathcal{D}_i . In the *t*-th communication round, each client independently runs τ_i iterations of local solver (*e.g.*, SGD) starting from the current global model $\boldsymbol{x}^{(t,0)}$ to optimize its own local objective.

In our theoretical framework, we treat τ_i as an arbitrary scalar which can also vary across rounds. In practice, if clients run for the same local epochs E, then $\tau_i = \lfloor En_i/B \rfloor$, where B is the mini-batch size. Alternately, if each communication round has a fixed length in terms of wall-clock time, then τ_i represents the local iterations completed by client i within the time window and may change across clients (depending on their computation speeds and availability) and across communication rounds.

The Fedavg Baseline Algorithm. *Federated Averaging* (FedAvg) [1] is the first and most common algorithm used to aggregate these locally trained models at the central server at the end of each communication round. The shared global model is updated as follows:

FedAvg:
$$\boldsymbol{x}^{(t+1,0)} - \boldsymbol{x}^{(t,0)} = \sum_{i=1}^{m} p_i \Delta_i^{(t)} = -\sum_{i=1}^{m} p_i \cdot \eta \sum_{k=0}^{\tau_i - 1} g_i(\boldsymbol{x}_i^{(t,k)})$$
 (2)

where $\boldsymbol{x}_{i}^{(t,k)}$ denotes client *i*'s model after the *k*-th local update in the *t*-th communication round and $\Delta_{i}^{(t)} = \boldsymbol{x}_{i}^{(t,\tau_{i})} - \boldsymbol{x}_{i}^{(t,0)}$ denotes the cumulative local progress made by client *i* at round *t*. Also, η is the client learning rate and g_{i} represents the stochastic gradient over a mini-batch of *B* samples. When the number of clients *m* is large, then the central server may only randomly select a subset of clients to perform computation at each round.

Convergence Analysis of FedAvg. [8–10] first analyze FedAvg by assuming the local objectives are identical and show that FedAvg is guaranteed to converge to a stationary point of F(x). This analysis was further expanded to the non-IID data partition and client sampling cases by [11–18, 23, 24]. However, in all these works, they assume that the number of local steps and the client optimizer are the same across all clients. Besides, asynchronous federated optimization algorithms proposed in [41, 9] take a different approach of allowing clients make updates to stale versions of the global model, and their analyses are limited to IID local datasets and convex local functions.

FedProx: Improving FedAvg by Adding a Proximal Term. To alleviate inconsistency due to non-IID data and heterogeneous local updates, [38] proposes adding a proximal term $\frac{\mu}{2} || \boldsymbol{x} - \boldsymbol{x}^{(t,0)} ||^2$ to each local objective, where $\mu \ge 0$ is a tunable parameter. This proximal term pulls each local model backward closer to the global model $\boldsymbol{x}^{(t,0)}$. Although [38] empirically shows that FedProx improves FedAvg, its convergence analysis is limited by assumptions that are stronger than previous FedAvg analysis and only works for sufficiently large μ . Since FedProx is a special case of our general framework, our convergence analysis provides sharp insights into the effect of μ . We show that a larger μ mitigates (but does not eliminate) objective inconsistency, albeit at an expense of slower convergence. Our proposed FedNova method can improve FedProx by guaranteeing consistency without slowing down convergence.

Improving FedAvg via Momentum and Cross-client Variance Reduction. The performance of FedAvg has been improved in recent literature by applying momentum on the server side [25, 42, 40], or using cross-client variance reduction such as VRLSGD and SCAFFOLD [21, 20]. Again, these works do not consider heterogeneous local progress. Our proposed normalized averaging method FedNova is orthogonal to and can be easily combined with these acceleration or variance-reduction techniques. Moreover, FedNova is also compatible with and complementary to gradient compression/quantization [43–48] and fair aggregation techniques [49, 50].

3 A Case Study to Demonstrate the Objective Inconsistency Problem

In this section, we use a simple quadratic model to illustrate the convergence problem. Suppose that the local objective functions are $F_i(\mathbf{x}) = \frac{1}{2} ||\mathbf{x} - \mathbf{e}_i||^2$, where $\mathbf{e}_i \in \mathbb{R}^d$ is an arbitrary vector and it is the minimum \mathbf{x}_i^* of the local objective. Consider that the global objective function is defined as

$$F(\boldsymbol{x}) = \frac{1}{m} \sum_{i=1}^{m} F_i(\boldsymbol{x}) = \sum_{i=1}^{m} \frac{1}{2m} \|\boldsymbol{x} - \boldsymbol{e}_i\|^2, \text{ which is minimized by } \boldsymbol{x}^* = \frac{1}{m} \sum_{i=1}^{m} \boldsymbol{e}_i.$$
(3)

Below, we show that the convergence point of FedAvg can be arbitrarily away from x^* .

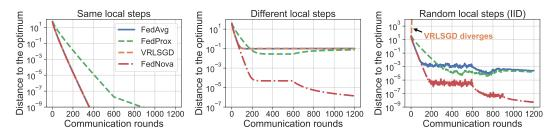


Figure 2: Simulations comparing the FedAvg, FedProx ($\mu = 1$), VRLSGD and our proposed FedNova algorithms for 30 clients with the quadratic objectives defined in (3), where $e_i \sim \mathcal{N}(0, 0.01 I), i \in [1, 30]$. Clients perform GD with $\eta = 0.05$, which is decayed by a factor of 5 at rounds 600 and 900. *Left*: Clients perform the same number of local steps $\tau_i = 30 - \text{FedNova}$ is equivalent to FedAvg in this case; *Middle*: Clients take different local steps $\tau_i \in [1, 96]$ with mean 30 but fixed across rounds; *Right*: local steps are IID, and time-varying Gaussians with mean 30, *i.e.*, $\tau_i(t) \in [1, 96]$. FedNova significantly outperforms others in the heterogeneous τ_i setting.

Lemma 1 (Objective Inconsistency in FedAvg). For the objective function in (3), if client *i* performs τ_i local steps per round, then FedAvg (with sufficiently small learning rate η , deterministic gradients and full client participation) will converge to

$$\tilde{\boldsymbol{x}}_{\textit{FeedAvg}}^* = \lim_{T \to \infty} \boldsymbol{x}^{(T,0)} = \frac{\sum_{i=1}^m \tau_i \boldsymbol{e}_i}{\sum_{i=1}^m \tau_i}, \text{ which minimizes the surrogate obj.:} \\ \widetilde{F}(\boldsymbol{x}) = \frac{\sum_{i=1}^m \tau_i F_i(\boldsymbol{x})}{\sum_{i=1}^m \tau_i}.$$

The proof (of a more general version of Lemma 1) is deferred to the Appendix. While FedAvg aims at optimizing F(x), it actually converges to the optimum of a surrogate objective $\tilde{F}(x)$. As illustrated in Figure 2, there can be an arbitrarily large gap between $\tilde{x}^*_{\text{FedAvg}}$ and x^* depending on the relative values of τ_i and $F_i(x)$. This non-vanishing gap also occurs when the local steps τ_i are IID random variables across clients and communication rounds (see the right panel in Figure 2).

Convergence Problem in Other Federated Algorithms. We can generalize Lemma 1 to the case of FedProx to demonstrate its convergence gap, as given in Appendix A. From the simulations shown in Figure 2, observe that FedProx can slightly improve on the optimality gap of FedAvg, but it converges slower. Besides, previous cross-client variance reduction methods such as variance-reduced local SGD (VRLSGD) [21] and SCAFFOLD [20] are only designed for homogeneous local steps case. In the considered heterogeneous setting, if we replace the same local steps τ in VRLSGD by different τ_i 's, then we observe that it has drastically different convergence under different settings and even diverge when clients perform random local steps (see the right panel in Figure 2). These observations emphasize the critical need for a deeper understanding of objective inconsistency and new federated heterogeneous optimization algorithms.

4 New Theoretical Framework For Heterogeneous Federated Optimization

We now present a general theoretical framework that subsumes a suite of federated optimization algorithms and helps analyze the effect of objective inconsistency on their error convergence. Although the results are presented for the full client participation setting, it is fairly easy to extend them to the case where a subset of clients are randomly sampled in each round ¹.

4.1 A Generalized Update Rule for Heterogeneous Federated Optimization

Recall from (2) that the update rule of federated optimization algorithms can be written as $\mathbf{x}^{(t+1,0)} - \mathbf{x}^{(t,0)} = \sum_{i=1}^{m} p_i \Delta_i^{(t)}$, where $\Delta_i^{(t)} := \mathbf{x}^{(t,\tau_i)} - \mathbf{x}^{(t,0)}$ denote the local parameter changes of client *i* at round *t* and $p_i = n_i/n$, the fraction of data at client *i*. We re-write this update rule in a

¹In the case of client sampling, the update rule of FedAvg (2) should hold in expectation in order to guarantee convergence [12, 13, 38, 40]. One can achieve this by either (i) sampling q clients with replacement with respect to probability p_i , and then averaging the cumulative local changes with equal weights, or (ii) sampling q clients without replacement uniformly at random, and then weighted averaging local changes, where the weight of client i is re-scaled to $p_i m/q$. Our convergence analysis can be easily extended to these two cases.

more general form as follows:

$$\boldsymbol{x}^{(t+1,0)} - \boldsymbol{x}^{(t,0)} = -\tau_{\text{eff}} \sum_{i=1}^{m} w_i \cdot \eta \boldsymbol{d}_i^{(t)}, \quad \text{which optimizes } \widetilde{F}(\boldsymbol{x}) = \sum_{i=1}^{m} w_i F_i(\boldsymbol{x}).$$
(4)

The three key elements τ_{eff} , w_i and $d_i^{(t)}$ of this update rule take different forms for different algorithms. Below, we provide detailed descriptions of these key elements.

1. Normalized gradient $d_i^{(t)}$: The normalized gradient is defined as $d_i^{(t)} = G_i^{(t)} a_i / ||a_i||_1$, where $G_i^{(t)} = [g_i(x_i^{(t,0)}), g_i(x_i^{(t,1)}), \dots, g_i(x_i^{(t,\tau_i)})] \in \mathbb{R}^{d \times \tau_i}$ stacks all stochastic gradients in the *t*-th round, and $a_i \in \mathbb{R}^{\tau_i}$ is a non-negative vector and defines how stochastic gradients are locally accumulated. The normalizing factor $||a_i||_1$ in the denominator is the ℓ_1 norm of the vector a_i . By setting different a_i , (4) works for most common client optimizers such as SGD with proximal updates, local momentum, and variable learning rate, and more generally, any solver whose accumulated gradient $\Delta_i^{(t)} = -\eta G_i^{(t)} a_i$, a linear combination of local gradients.

If the client optimizer is vanilla SGD (*i.e.*, the case of FedAvg), then $a_i = [1, 1, ..., 1] \in \mathbb{R}^{\tau_i}$ and $||a_i||_1 = \tau_i$. As a result, the normalized gradient is just a simple average of all stochastic gradients within current round: $d_i^{(t)} = G_i^{(t)} a_i / \tau_i = \sum_{k=0}^{\tau_i - 1} g_i(x_i^{(t,k)}) / \tau_i$. Later in this section, we will present more specific examples on how to set a_i in other algorithms.

- 2. Aggregation weights w_i : Each client's normalized gradient d_i is multiplied with weight w_i when computing the aggregated gradient $\sum_{i=1}^{m} w_i d_i$. By definition, these weights satisfy $\sum_{i=1}^{m} w_i = 1$. Observe that these weights determine the surrogate objective $\widetilde{F}(\boldsymbol{x}) = \sum_{i=1}^{m} w_i F_i(\boldsymbol{x})$, which is optimized by the general algorithm in (4) instead of the true global objective $F(\boldsymbol{x}) = \sum_{i=1}^{m} p_i F_i(\boldsymbol{x})$ we will prove this formally in Theorem 1.
- 3. Effective number of steps τ_{eff} : Since client *i* makes τ_i local updates, the average number of local SGD steps per communication round is $\bar{\tau} = \sum_{i=1}^{m} \tau_i/m$. However, the server can scale up or scale down the effect of the aggregated updates by setting the parameter τ_{eff} larger or smaller than $\bar{\tau}$ (analogous to choosing a global learning rate [25, 40]). We refer to the ratio $\bar{\tau}/\tau_{\text{eff}}$ as the slowdown, and it features prominently in the convergence analysis presented in Section 4.2.

The general rule (4) enables us to freely choose τ_{eff} and w_i for a given local solver a_i , which helps design fast and consistent algorithms such as FedNova, the normalized averaging method proposed in Section 5. In Figure 3, we further illustrate how the above key elements influence the algorithm and compare the novel generalized update rule and FedAvg in the model parameter space. Besides, in terms of the implementation of the generalized update rule, each client can send the normalized update $-\eta d_i^{(t)}$ to the central server, which is just a re-scaled version of $\Delta_i^{(t)}$, the accumulated local parameter update sent by clients in the vanilla update rule (2). The server is not necessary to know the specific form of local accumulation vector a_i .

Previous Algorithms as Special Cases. Any previous algorithm whose accumulated local changes $\Delta_i^{(t)} = -\eta G_i^{(t)} a_i$, a linear combination of local gradients is subsumed by the above formulation. One can validate this as follows:

$$\boldsymbol{x}^{(t+1,0)} - \boldsymbol{x}^{(t,0)} = \sum_{i=1}^{m} p_i \Delta_i^{(t)} = -\sum_{i=1}^{m} p_i \|\boldsymbol{a}_i\|_1 \cdot \frac{\eta \boldsymbol{G}_i^{(t)} \boldsymbol{a}_i}{\|\boldsymbol{a}_i\|_1}$$
(5)

$$= -\underbrace{\left(\sum_{i=1}^{m} p_i \|\boldsymbol{a}_i\|_1\right)}_{\boldsymbol{\tau}_{eff}: \text{ effective local steps}} \sum_{i=1}^{m} \eta \underbrace{\left(\frac{p_i \|\boldsymbol{a}_i\|_1}{\sum_{i=1}^{m} p_i \|\boldsymbol{a}_i\|_1}\right)}_{\boldsymbol{w}_i: \text{ weight}} \mathbf{d}_i: \text{ normalized gradient}} \left(\underbrace{\left(\frac{\boldsymbol{G}_i^{(t)} \boldsymbol{a}_i}{\|\boldsymbol{a}_i\|_1}\right)}_{\boldsymbol{d}_i: \text{ normalized gradient}}\right).$$
(6)

Unlike the more general form (4), in (6), which subsumes the following previous methods, τ_{eff} and w_i are implicitly fixed by the choice of the local solver (*i.e.*, the choice of a_i). Due to space limitations, the derivations of following examples are relegated to Appendix B.

• Vanilla SGD as Local Solver (FedAvg). In FedAvg, the local solver is SGD such that $a_i = [1, 1, ..., 1] \in \mathbb{R}^{\tau_i}$ and $||a_i||_1 = \tau_i$. As a consequence, the normalized gradient d_i is

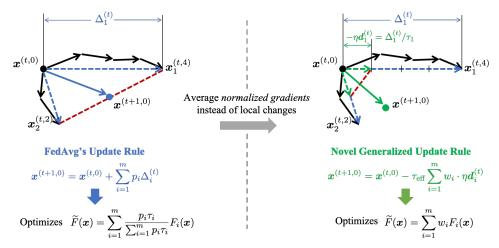


Figure 3: Comparison between the novel framework and FedAvg in the model parameter space. Solid black arrows denote local updates at clients. Solid green and blue arrows denote the global updates made by the novel generalized update rule and FedAvg respectively. While w_i controls the direction of the solid green arrow, effective steps τ_{eff} determines how far the global model moves along with this direction. In FedAvg, local changes are averaged based on the sizes of local datasets. However, this strategy implicitly assigns too higher weights for clients with more local steps, resulting in a biased global direction.

a simple average over τ_i iterations, $\tau_{\text{eff}} = \sum_{i=1}^{m} p_i \tau_i$, and $w_i = p_i \tau_i / \sum_{i=1}^{m} p_i \tau_i$. That is, the normalized gradients with more local steps will be implicitly assigned higher weights.

• **Proximal SGD as Local Solver (FedProx).** In FedProx, local SGD steps are corrected by a proximal term. It can be shown that $a_i = [(1-\alpha)^{\tau_i-1}, (1-\alpha)^{\tau_i-2}, \dots, (1-\alpha), 1] \in \mathbb{R}^{\tau_i}$, where $\alpha = \eta \mu$ and $\mu \ge 0$ is a tunable parameter. In this case, we have $||a_i||_1 = [1 - (1 - \alpha)^{\tau_i}]/\alpha$ and hence,

$$\tau_{\text{eff}} = \frac{1}{\alpha} \sum_{i=1}^{m} p_i [1 - (1 - \alpha)^{\tau_i}], \quad w_i = \frac{p_i [1 - (1 - \alpha)^{\tau_i}]}{\sum_{i=1}^{m} p_i [1 - (1 - \alpha)^{\tau_i}]}.$$
(7)

When $\alpha = 0$, FedProx is equivalent to FedAvg. As $\alpha = \eta \mu$ increases, the w_i in FedProx is more similar to p_i , thus making the surrogate objective $\tilde{F}(\boldsymbol{x})$ more consistent. However, a larger α corresponds to smaller τ_{eff} , which slows down convergence, as we discuss more in the next subsection.

- SGD with Decayed Learning Rate as Local Solver. Suppose the clients' local learning rates are exponentially decayed, then we have $a_i = [1, \gamma_i, \ldots, \gamma_i^{\tau_i 1}]$ where $\gamma_i \ge 0$ can vary across clients. As a result, we have $||a_i||_1 = (1 \gamma_i^{\tau_i})/(1 \gamma_i)$ and $w_i \propto p_i(1 \gamma_i^{\tau_i})/(1 \gamma_i)$. Comparing with the case of FedProx (7), changing the values of γ_i has a similar effect as changing (1α) .
- Momentum SGD as Local Solver. If we use momentum SGD where the local momentum buffers of active clients are reset to zero at the beginning of each round [25] due to the stateless nature of FL [2], then we have $a_i = [1 \rho^{\tau_i}, 1 \rho^{\tau_i-1}, \dots, 1 \rho]/(1 \rho)$, where ρ is the momentum factor, and $||a_i||_1 = [\tau_i \rho(1 \rho^{\tau_i})/(1 \rho)]/(1 \rho)$.

More generally, the new formulation (6) suggests that $w_i \neq p_i$ whenever clients have different $||a_i||_1$, which may be caused by imbalanced local updates (*i.e.*, a_i 's have different dimensions), or various local learning rate/momentum schedules (*i.e.*, a_i 's have different scales).

4.2 Convergence Analysis for Smooth Non-Convex Functions

In Theorem 1 and Theorem 2 below we provide a convergence analysis for the general update rule (4) and quantify the solution bias due to objective inconsistency. The analysis relies on Assumptions 1 and 2 used in the standard analysis of SGD [51] and Assumption 3 commonly used in the federated optimization literature [38, 12, 13, 20, 40, 52, 2] to capture the dissimilarities of local objectives.

Assumption 1 (Smoothness). Each local objective function is Lipschitz smooth, that is, $\|\nabla F_i(\boldsymbol{x}) - \nabla F_i(\boldsymbol{y})\| \leq L \|\boldsymbol{x} - \boldsymbol{y}\|, \forall i \in \{1, 2, ..., m\}.$

Assumption 2 (Unbiased Gradient and Bounded Variance). The stochastic gradient at each client is an unbiased estimator of the local gradient: $\mathbb{E}_{\xi}[g_i(\boldsymbol{x}|\xi)] = \nabla F_i(\boldsymbol{x})$, and has bounded variance $\mathbb{E}_{\xi}[||g_i(\boldsymbol{x}|\xi) - \nabla F_i(\boldsymbol{x})||^2] \leq \sigma^2, \forall i \in \{1, 2, ..., m\}, \sigma^2 \geq 0.$

Assumption 3 (Bounded Dissimilarity). For any sets of weights $\{w_i \ge 0\}_{i=1}^m, \sum_{i=1}^m w_i = 1$, there exist constants $\beta^2 \ge 1, \kappa^2 \ge 0$ such that $\sum_{i=1}^m w_i \|\nabla F_i(\boldsymbol{x})\|^2 \le \beta^2 \|\sum_{i=1}^m w_i \nabla F_i(\boldsymbol{x})\|^2 + \kappa^2$. If local functions are identical to each other, then we have $\beta^2 = 1, \kappa^2 = 0$.

Our main theorem is stated as follows.

Theorem 1 (Convergence to the Surrogate Objective $\tilde{F}(x)$'s Stationary Point). Under Assumptions 1 to 3, any federated optimization algorithm that follows the update rule (4), will converge to a stationary point of a surrogate objective $\tilde{F}(x) = \sum_{i=1}^{m} w_i F_i(x)$. More specifically, if the total communication rounds T is pre-determined and the learning rate η is small enough $\eta = \sqrt{m/\overline{\tau}T}$ where $\overline{\tau} = \frac{1}{m} \sum_{i=1}^{m} \tau_i$, then the optimization error will be bounded as follows:

$$\min_{t\in[T]} \mathbb{E} \|\nabla \widetilde{F}(\boldsymbol{x}^{(t,0)})\|^2 \leq \underbrace{\mathcal{O}\left(\frac{\overline{\tau}/\tau_{eff}}{\sqrt{m\overline{\tau}T}}\right) + \mathcal{O}\left(\frac{A\sigma^2}{\sqrt{m\overline{\tau}T}}\right) + \mathcal{O}\left(\frac{mB\sigma^2}{\overline{\tau}T}\right) + \mathcal{O}\left(\frac{mC\kappa^2}{\overline{\tau}T}\right)}_{denoted \ by \ \epsilon_{opt} \ in \ (10)} \tag{8}$$

where O swallows all constants (including L), and quantities A, B, C are defined as follows:

$$A = m\tau_{eff} \sum_{i=1}^{m} \frac{w_i^2 \|\boldsymbol{a}_i\|_2^2}{\|\boldsymbol{a}_i\|_1^2}, \ B = \sum_{i=1}^{m} w_i(\|\boldsymbol{a}_i\|_2^2 - a_{i,-1}^2), \ C = \max_i\{\|\boldsymbol{a}_i\|_1^2 - \|\boldsymbol{a}_i\|_1 a_{i,-1}\}$$
(9)

where $a_{i,-1}$ is the last element in the vector a_i .

In Appendix C, we also provide another version of this theorem that explicitly contains the local learning rate η . Moreover, since the surrogate objective $\tilde{F}(x)$ and the original objective F(x) are just different linear combinations of the local functions, once the algorithm converges to a stationary point of $\tilde{F}(x)$, one can also obtain some guarantees in terms of F(x), as given by Theorem 2 below.

Theorem 2 (Convergence in Terms of the True Objective F(x)). Under the same conditions as Theorem 1, the minimal gradient norm of the true global objective function $F(x) = \sum_{i=1}^{m} p_i F_i(x)$ will be bounded as follows:

$$\min_{t\in[T]} \|\nabla F(\boldsymbol{x}^{(t,0)})\|^2 \leq \underbrace{2\left[\chi^2_{\boldsymbol{p}\|\boldsymbol{w}}(\beta^2-1)+1\right]\epsilon_{opt}}_{\text{vanishing error term}} + \underbrace{2\chi^2_{\boldsymbol{p}\|\boldsymbol{w}}\kappa^2}_{\text{non-vanishing error due to obj. inconsistency}}$$
(10)

where ϵ_{opt} denotes the vanishing optimization error given by (8) and $\chi^2_{p\parallel w} = \sum_{i=1}^m (p_i - w_i)^2 / w_i$ represents the chi-square divergence between vectors $\boldsymbol{p} = [p_1, \dots, p_m]$ and $\boldsymbol{w} = [w_1, \dots, w_m]$.

Discussion: Theorems 1 and 2 describe the convergence behavior of a broad class of federated heterogeneous optimization algorithms. Observe that when all clients take the same number of local steps using the same local solver, we have p = w such that $\chi^2 = 0$. Also, when all local functions are identical to each other, we have $\beta^2 = 1, \kappa^2 = 0$. Only in these two special cases, is there no objective inconsistency. For most other algorithms subsumed by the general update rule in (4), both w_i and τ_{eff} are influenced by the choice of a_i . When clients have different local progress (*i.e.*, different a_i vectors), previous algorithms will end up with a non-zero error floor $\chi^2 \kappa^2$, which does not vanish to 0 even with sufficiently small learning rate. In Appendix D.1, we further construct a lower bound and show that $\lim_{T\to\infty} \min_{t\in[T]} \|\nabla F(\mathbf{x}^{(t,0)})\|^2 = \Omega(\chi^2 \kappa^2)$, suggesting (10) is tight.

Consistency with Previous Results. When the client optimizer is fixed as vanilla SGD (*i.e.*, $a_i = [1, 1, ..., 1] \in \mathbb{R}^{\tau_i}$), then theorems 1 and 2 gives the convergence guarantee for FedAvg. In this case, $\|a_i\|_1 = \tau_i$. As a consequence, the quantities A, B, C can be written as follows:

$$A_{\text{FedAvg}} = \frac{m \sum_{i=1}^{m} p_i^2 \tau_i}{\mathbb{E}_{\boldsymbol{p}}[\boldsymbol{\tau}]}, \ B_{\text{FedAvg}} = \mathbb{E}_{\boldsymbol{p}}[\boldsymbol{\tau}] - 1 + \frac{\text{var}_{\boldsymbol{p}}[\boldsymbol{\tau}]}{\mathbb{E}_{\boldsymbol{p}}[\boldsymbol{\tau}]}, \ C_{\text{FedAvg}} = \tau_{\max}(\tau_{\max} - 1)$$
(11)

where $\mathbb{E}_{p}[\tau] = \sum_{i=1}^{m} p_{i}\tau_{i}$ and $\operatorname{var}_{p}[\tau] = \sum_{i=1}^{m} p_{i}\tau_{i}^{2} - [\sum_{i=1}^{m} p_{i}\tau_{i}]^{2}$. If all clients perform the same local steps $\tau_{i} = \tau$ and have the same amount of data $p_{i} = 1/m$, then $w_{i} = p_{i} = 1/m$, $\tau_{\text{eff}} = \tau$, $A_{\text{FedAvg}} = 1$, $B_{\text{FedAvg}} = \tau - 1$, $C_{\text{FedAvg}} = \tau(\tau - 1)$. Substituting these values back into Theorem 1, it recovers previous results of FedAvg [24, 8, 20]. If one further sets $\tau = 1$, then $B_{\text{FedAvg}} = C_{\text{FedAvg}} = 0$, Theorem 1 recovers the result of synchronous mini-batch SGD [51].

Novel Insights Into the Convergence of FedProx and the Effect of μ . Recall that in FedProx $a_i = [(1 - \alpha)^{\tau_i - 1}, \dots, (1 - \alpha), 1]$, where $\alpha = \eta \mu$. Accordingly, substituting the effective steps and aggregated weight, given by (7), into (8) and (10), we get the convergence guarantee for FedProx. Again, it has objective inconsistency because $w_i \neq p_i$. As we increase α , the weights w_i come closer to p_i and thus, the non-vanishing error $\chi^2 \kappa^2$ in (10) decreases (see blue curve in Figure 4). However increasing α worsens the slowdown $\overline{\tau}/\tau_{\text{eff}}$, which appears in the first error term in (8) (see the red curve in Figure 4). In the extreme case when $\alpha = 1$, although FedProx achieves objective consistency, it has a significantly slower convergence because $\tau_{\text{eff}} = 1$ and the first term in (8) is $\overline{\tau}$ times larger than that with FedAvg (eq. to $\alpha = 0$).

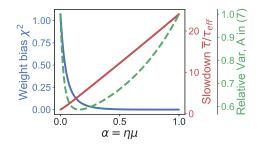


Figure 4: Illustration on how the parameter $\alpha = \eta \mu$ influences the convergence of FedProx. We set $m = 30, p_i = 1/m, \tau_i \sim \mathcal{N}(20, 20)$. 'Weight bias' denotes the chi-square distance between p and w. 'Slowdown' and 'Relative Variance' quantify how the first and the second terms in (8) change.

Theorem 1 also reveals that, in FedProx, there should exist a best value of α that balances all terms in (8). In Appendix, we provide a corollary showing that $\alpha = \mathcal{O}(m^{\frac{1}{2}}/\overline{\tau^{\frac{1}{2}}T^{\frac{1}{6}}})$ optimizes the error bound (8) of FedProx and yields a convergence rate of $\mathcal{O}(1/\sqrt{m\overline{\tau}T} + 1/T^{\frac{2}{3}})$ on the surrogate objective. This can serve as a guideline on setting α in practice.

Linear Speedup Analysis. Another implication of Theorem 1 is that when the communication rounds T is sufficiently large, then the convergence of the surrogate objective will be dominated by the first two terms in (8), which is $1/\sqrt{m\overline{\tau}T}$. This suggests that the algorithm only uses T/γ total rounds when using γ times more clients (*i.e.*, achieving linear speedup) to reach the same error level.

5 FedNova: Proposed Federated Normalized Averaging Algorithm

Theorems 1 and 2 suggest an extremely simple solution to overcome the problem of objective inconsistency. When we set $w_i = p_i$ in (4), then the second non-vanishing term $\chi^2_{\boldsymbol{p}||\boldsymbol{w}} \kappa^2$ in (10) will just become zero. This simple intuition yields the following new algorithm:

FedNova
$$\boldsymbol{x}^{(t+1,0)} - \boldsymbol{x}^{(t,0)} = -\tau_{\text{eff}}^{(t)} \sum_{i=1}^{m} p_i \cdot \eta \boldsymbol{d}_i^{(t)}$$
 where $\boldsymbol{d}_i^{(t)} = \frac{\boldsymbol{G}_i^{(t)} \boldsymbol{a}_i^{(t)}}{\|\boldsymbol{a}_i^{(t)}\|_1}$ (12)

The proposed algorithm is named *federated normalized averaging* (FedNova), because the normalized stochastic gradients d_i are averaged/aggregated instead of the local changes $\Delta_i = -\eta G_i a_i$. When the local solver is vanilla SGD, then $a_i = [1, 1, \ldots, 1] \in \mathbb{R}^{\tau_i}$ and $d_i^{(t)}$ is a simple average over current round's gradients. In order to be consistent with FedAvg whose update rule is (6), one can simply set $\tau_{\text{eff}}^{(t)} = \sum_{i=1}^{m} p_i \tau_i^{(t)}$. Then, in this case, the update rule of FedNova is equivalent to $\boldsymbol{x}^{(t+1,0)} - \boldsymbol{x}^{(t,0)} = (\sum_{i=1}^{m} p_i \tau_i^{(t)}) \sum_{i=1}^{m} p_i \Delta_i^{(t)} / \tau_i^{(t)}$. Comparing to previous algorithm $\boldsymbol{x}^{(t+1,0)} - \boldsymbol{x}^{(t,0)} = \sum_{i=1}^{m} p_i \Delta_i^{(t)}$, each accumulative local change Δ_i in FedNova is re-scaled by $(\sum_{i=1}^{m} p_i \tau_i^{(t)}) / \tau_i^{(t)}$. This simple tweak in the aggregation weights eliminates inconsistency in the solution and gives better convergence than previous methods.

Flexibility in Choosing Hyper-parameters and Local Solvers. Besides vanilla SGD, the new formulation of FedNova naturally allows clients to choose various local solvers (*i.e.*, client-side optimizer). As discussed in Section 4.1, the local solver can also be GD/SGD with decayed local learning rate, GD/SGD with proximal updates, GD/SGD with local momentum, etc. Furthermore, the value of $\tau_{\rm eff}$ is not necessarily to be controlled by the local solver as previous algorithms. For example, when using SGD with proximal updates, one can simply set $\tau_{\text{eff}} = \sum_{i=1}^{m} p_i \tau_i$ instead of its default value $\sum_{i=1}^{m} p_i [1 - (1 - \alpha)^{\tau_i}] / \alpha$. This can help alleviate the slowdown problem discussed in Section 4.2.

Combination with Acceleration Techniques. If clients have additional communication bandwidth, they can use cross-client variance reduction techniques to further accelerate the training [21, 20, 39].

In this case, each local gradient step at the *t*-round will be corrected by $\sum_{i=1}^{m} p_i d_i^{(t-1)} - d_i^{(t-1)}$. That is, the local gradient at the *k*-th local step becomes $g_i(\mathbf{x}^{(t,k)}) + \sum_{i=1}^{m} p_i d_i^{(t-1)} - d_i^{(t-1)}$. Besides, on the server side, one can also implement server momentum or adaptive server optimizers [25, 42, 40], in which the aggregated normalized gradient $-\tau_{\text{eff}} \sum_{i=1}^{m} \eta p_i d_i$ is used to update the server momentum buffer instead of directly updating the server model.

Convergence Analysis. In FedNova, the local solvers at clients do not necessarily need to be the same or fixed across rounds. In the following theorem, we obtain strong convergence guarantee for FedNova, even with *arbitrarily time-varying* local updates and client optimizers.

Theorem 3 (Convergence of FedNova to a Consistent Solution). Suppose that each client performs arbitrary number of local updates $\tau_i(t)$ using arbitrary gradient accumulation method $\mathbf{a}_i(t), t \in [T]$ per round. Under Assumptions 1 to 3, and local learning rate as $\eta = \sqrt{m/(\tilde{\tau}T)}$, where $\tilde{\tau} =$ $\sum_{t=0}^{T-1} \overline{\tau}(t)/T$ denotes the average local steps over all rounds at clients, then FedNova converges to a stationary point of $F(\mathbf{x})$ in a rate of $\mathcal{O}(1/\sqrt{m\tilde{\tau}T})$. The detailed bound is the same as the right hand side of (8), except that $\overline{\tau}$, A, B, C are replaced by their average values over all rounds.

Using the techniques developed in [12, 20, 13], Theorem 3 can be further generalized to incorporate client sampling schemes. We provide a corresponding corollary in Appendix G. When q clients are selected per round, then the convergence rate of FedNova is $\mathcal{O}(1/\sqrt{q\tilde{\tau}T})$, where $\tilde{\tau} = \sum_{t=0}^{T-1} \sum_{i\in\mathcal{S}^{(t)}} \tau_i^{(t)}/(qT)$ and $\mathcal{S}^{(t)}$ is the set of selected client indices at the *t*-th round.

Experimental Results 6

Experimental Setup. We evaluate all algorithms on two setups with non-IID data partitioning: (1) Logistic Regression on a Synthetic Federated Dataset: The dataset Synthetic(1,1) is originally constructed in [38]. The local dataset sizes $n_i, i \in [1, 30]$ follows a power law. (2) DNN trained on a Non-IID partitioned CIFAR-10 dataset: We train a VGG-11 [53] network on the CIFAR-10 dataset [54], which is partitioned across 16 clients using a Dirichlet distribution $Dir_{16}(0.1)$, as done in [55]. The original CIFAR-10 test set (without partitioning) is used to evaluate the generalization performance of the trained global model. The local learning rate η is decayed by a constant factor after finishing 50% and 75% of the communication rounds. The initial value of η is tuned separately for FedAvg with different local solvers. When using the same solver, FedNova uses the same η as FedAvg to guarantee a fair comparison. On CIFAR-10, we run each experiment with 3 random seeds and report the average and standard deviation. More details are provided in Appendix I.

Synthetic Dataset Simulations. In Figure 5, we observe that by simply changing w_i to p_i , FedNova not only converges significantly faster than FedAvg but also achieves consistently the best performance under three different settings. Note that the only difference between FedNova and FedAvg is the aggregated weights when averaging the normalized gradients.

Non-IID CIFAR-10 Experiments. In Table 1 we compare the performance of FedNova and FedAvg on non-IID CIFAR-10 with various client optimizers run for 100 communication rounds. When the client optimizer is SGD or SGD with momentum, simply changing the weights yields a 6-9%improvement on the test accuracy; When the client optimizer is proximal SGD, FedAvg is equivalent to FedProx. By setting $\tau_{\text{eff}} = \sum_{i=1}^{m} p_i \tau_i$ and correcting the weights $w_i = p_i$ while keeping a_i same as FedProx, FedNova-Prox achieves about 10% higher test accuracy than FedProx. In Figure 6, we further compare the training curves. It turns out that FedNova consistently converges faster than FedAvg. When using variance-reduction methods such as SCAFFOLD (that requires doubled

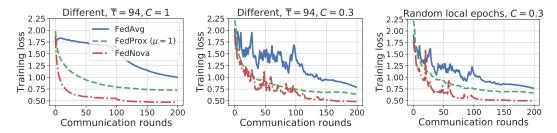


Figure 5: Results on the synthetic dataset constructed in [38] under three different settings. *Left*: All clients perform $E_i = 5$ local epochs; *Middle*: Only C = 0.3 fraction of clients are randomly selected per round to perform $E_i = 5$ local epochs; *Right*: Only C = 0.3 fraction of clients are randomly selected per round to perform random and time-varying local epochs $E_i(t) \sim U(1, 5)$.

Table 1: Results comparing FedAvg and FedNova with various client optimizers (*i.e.*, local solvers) trained on non-IID CIFAR-10 dataset. FedProx and SCAFFOLD correspond to FedAvg with proximal SGD updates and cross-client variance-reduction (VR), respectively.

Local Epochs	Client Opt.	Test Accuracy $\%$	
		FedAvg	FedNova
$E_i = 2$ $(16 \le \tau_i \le 408)$	Vanilla Momentum Proximal [38]	$\begin{array}{c} 60.68{\pm}1.05\\ 65.26{\pm}2.42\\ 60.44{\pm}1.21\end{array}$	66.31 ±0.86 73.32 ±0.29 69.92 ±0.34
$E_i^{(t)} \sim \mathcal{U}(2,5) \\ _{(16 \le \tau_i^{(t)} \le 1020)}$	Vanilla Momentum Proximal [38] VR [20] Momen.+VR	$\begin{array}{c} 64.22{\pm}1.06\\ 70.44{\pm}2.99\\ 63.74{\pm}1.44\\ 74.72{\pm}0.34\\ \text{Not Defined} \end{array}$	73.22 ±0.32 77.07 ±0.12 73.41 ±0.45 74.72 ±0.19 79.19 ±0.17

communication), FedNova-based method preserves the same test accuracy. Furthermore, combining local momentum and variance-reduction can be easily achieved in FedNova. It yields the highest test accuracy among all other local solvers. This kind of combination is non-trivial and has not appeared yet in the literature. We provide its pseudocode in Appendix H.

Effectiveness of Local Momentum. From Table 1, it is worth noting that using momentum SGD as the local solver is an effective way to improve the performance. It generally achieves 3-7% higher test accuracy than vanilla SGD. This local momentum scheme can be further combined with server momentum [25, 42, 40]. When $E_i(t) \sim \mathcal{U}(2, 5)$, the hybrid momentum scheme achieves test accuracy $81.15 \pm 0.38\%$ As a reference, using server momentum alone achieves $77.49 \pm 0.25\%$.

7 Concluding Remarks

In federated learning, the participated clients (*e.g.*, IoT sensors, mobile devices) are typically highly heterogeneous, both in the size of their local datasets as well as their computation speeds. Clients can also join and leave the training at any time according to their availabilities. Therefore, it is common that clients perform different amount of works within one round of local computation. However, previous analyses on federated optimization algorithms are limited to the homogeneous case where all clients have the same local steps, hyper-parameters, and client optimizers. In this paper, we develop a novel theoretical framework to analyze the challenging heterogeneous setting. We show that original FedAvg algorithm will converge to stationary points of a mismatched objective function which can be arbitrarily different from the true objective. To the best of our knowledge, we provide the first fundamental understanding of how the convergence rate and bias in the final solution of federated optimization algorithms are influenced by the heterogeneity in clients' local progress. The new framework naturally allows clients to have different local steps and local solvers, such as GD, SGD with momentum, proximal updates, etc. Inspired by the theoretical analysis, we propose FedNova, which can automatically adjust the aggregated weight and effective local steps according to the local progress. We validate the effectiveness of FedNova both theoretically and empirically.

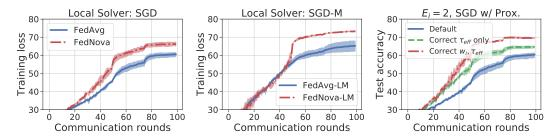


Figure 6: Training curves on non-IID partitioned CIFAR10 dataset. All clients perform 2 local epochs of training and the number of local steps varies from 16 to 408. *Left*: Client optimizer is vanilla SGD; *Middle*: Client optimizer is SGD with momentum. 'LM' represents for local momentum (*i.e.*, using momentum locally); *Right*: Client Optimizer is SGD with proximal updates. 'Default' (blue curve) corresponds to FedProx algorithm. In the green curve, we set τ_{eff} to be $\sum_{i=1}^{m} p_i \tau_i$ instead of its default value $\sum_{i=1}^{m} p_i [1 - (1 - \alpha)^{\tau_i}]/\alpha$. In the red curve, we use FedNova with proximal updates and it gives both higher accuracy and faster convergence than the original FedProx.

On a non-IID version of CIFAR-10 dataset, FedNova generally achieves 6-9% higher test accuracy than FedAvg. Future directions include extending the theoretical framework to adaptive optimization methods or gossip-based training methods.

8 Acknowledgements

This research was generously supported in part by NSF grants CCF-1850029, the 2018 IBM Faculty Research Award, and the Qualcomm Innovation fellowship (Jianyu Wang). We thank Anit Kumar Sahu, Tian Li, Zachary Charles, Zachary Garrett, and Virginia Smith for helpful discussions.

References

- H Brendan McMahan, Eider Moore, Daniel Ramage, Seth Hampson, et al. Communicationefficient learning of deep networks from decentralized data. In *International Conference on Artificial Intelligence and Statistics (AISTATS)*, 2017.
- [2] Peter Kairouz, H Brendan McMahan, Brendan Avent, Aurélien Bellet, Mehdi Bennis, Arjun Nitin Bhagoji, Keith Bonawitz, Zachary Charles, Graham Cormode, Rachel Cummings, et al. Advances and open problems in federated learning. *arXiv preprint arXiv:1912.04977*, 2019.
- [3] Jakub Konečnỳ, H Brendan McMahan, Felix X Yu, Peter Richtárik, Ananda Theertha Suresh, and Dave Bacon. Federated learning: Strategies for improving communication efficiency. *arXiv* preprint arXiv:1610.05492, 2016.
- [4] Jakub Konečný, Brendan McMahan, and Daniel Ramage. Federated optimization: Distributed optimization beyond the datacenter. *arXiv preprint arXiv:1511.03575*, 2015.
- [5] Wei Yang Bryan Lim, Nguyen Cong Luong, Dinh Thai Hoang, Yutao Jiao, Ying-Chang Liang, Qiang Yang, Dusit Niyato, and Chunyan Miao. Federated learning in mobile edge networks: A comprehensive survey. *IEEE Communications Surveys & Tutorials*, 2020.
- [6] Mu Li, David G Andersen, Jun Woo Park, Alexander J Smola, Amr Ahmed, Vanja Josifovski, James Long, Eugene J Shekita, and Bor-Yiing Su. Scaling distributed machine learning with the parameter server. In OSDI, volume 14, pages 583–598, 2014.
- [7] Angelia Nedić, Alex Olshevsky, and Michael G Rabbat. Network topology and communicationcomputation tradeoffs in decentralized optimization. *Proceedings of the IEEE*, 106(5):953–976, 2018.
- [8] Jianyu Wang and Gauri Joshi. Cooperative SGD: A unified framework for the design and analysis of communication-efficient SGD algorithms. *arXiv preprint arXiv:1808.07576*, 2018.

- [9] Sebastian U Stich. Local SGD converges fast and communicates little. In *International Conference on Learning Representations (ICLR)*, 2019.
- [10] Fan Zhou and Guojing Cong. On the convergence properties of a k-step averaging stochastic gradient descent algorithm for nonconvex optimization. In *Proceedings of the 27th International Joint Conference on Artificial Intelligence (IJCAI)*, pages 3219–3227, 2018.
- [11] Hao Yu, Sen Yang, and Shenghuo Zhu. Parallel restarted sgd with faster convergence and less communication: Demystifying why model averaging works for deep learning. In *Proceedings* of the AAAI Conference on Artificial Intelligence, volume 33, pages 5693–5700, 2019.
- [12] Xiang Li, Kaixuan Huang, Wenhao Yang, Shusen Wang, and Zhihua Zhang. On the convergence of FedAvg on non-IID data. In *International Conference on Learning Representations*, 2020.
- [13] Farzin Haddadpour and Mehrdad Mahdavi. On the convergence of local descent methods in federated learning. arXiv preprint arXiv:1910.14425, 2019.
- [14] Farzin Haddadpour, Mohammad Mahdi Kamani, Mehrdad Mahdavi, and Viveck Cadambe. Trading redundancy for communication: Speeding up distributed SGD for non-convex optimization. In *International Conference on Machine Learning*, pages 2545–2554, 2019.
- [15] Farzin Haddadpour, Mohammad Mahdi Kamani, Mehrdad Mahdavi, and Viveck Cadambe. Local SGD with periodic averaging: Tighter analysis and adaptive synchronization. In Advances in Neural Information Processing Systems, pages 11080–11092, 2019.
- [16] A Khaled, K Mishchenko, and P Richtárik. Tighter theory for local SGD on identical and heterogeneous data. In *The 23rd International Conference on Artificial Intelligence and Statistics* (AISTATS 2020), 2020.
- [17] Sebastian U Stich and Sai Praneeth Karimireddy. The error-feedback framework: Better rates for SGD with delayed gradients and compressed communication. arXiv preprint arXiv:1909.05350, 2019.
- [18] Shiqiang Wang, Tiffany Tuor, Theodoros Salonidis, Kin K Leung, Christian Makaya, Ting He, and Kevin Chan. Adaptive federated learning in resource constrained edge computing systems. *IEEE Journal on Selected Areas in Communications*, 37(6):1205–1221, 2019.
- [19] Jianyu Wang and Gauri Joshi. Adaptive communication strategies to achieve the best errorruntime trade-off in local-update SGD. *arXiv preprint arXiv:1810.08313*, 2018.
- [20] Sai Praneeth Karimireddy, Satyen Kale, Mehryar Mohri, Sashank J Reddi, Sebastian U Stich, and Ananda Theertha Suresh. SCAFFOLD: Stochastic controlled averaging for on-device federated learning. In *International Conference on Machine Learning*, 2020.
- [21] Xianfeng Liang, Shuheng Shen, Jingchang Liu, Zhen Pan, Enhong Chen, and Yifei Cheng. Variance reduced local SGD with lower communication complexity. *arXiv preprint arXiv:1912.12844*, 2019.
- [22] Blake Woodworth, Kumar Kshitij Patel, Sebastian U Stich, Zhen Dai, Brian Bullins, H Brendan McMahan, Ohad Shamir, and Nathan Srebro. Is local SGD better than minibatch SGD? In *International Conference on Machine Learning*, 2020.
- [23] Anastasia Koloskova, Nicolas Loizou, Sadra Boreiri, Martin Jaggi, and Sebastian U Stich. A unified theory of decentralized SGD with changing topology and local updates. In *International Conference on Machine Learning*, 2020.
- [24] Hao Yu, Rong Jin, and Sen Yang. On the linear speedup analysis of communication efficient momentum SGD for distributed non-convex optimization. In *International Conference on Machine Learning*, 2019.
- [25] Jianyu Wang, Vinayak Tantia, Nicolas Ballas, and Michael Rabbat. SlowMo: Improving communication-efficient distributed SGD with slow momentum. In *International Conference* on Learning Representations, 2020.

- [26] Zhouyuan Huo, Qian Yang, Bin Gu, Lawrence Carin Huang, et al. Faster on-device training using new federated momentum algorithm. *arXiv preprint arXiv:2002.02090*, 2020.
- [27] Fan Zhou and Guojing Cong. A distributed hierarchical SGD algorithm with sparse global reduction. *arXiv preprint arXiv:1903.05133*, 2019.
- [28] Xinwei Zhang, Mingyi Hong, Sairaj Dhople, Wotao Yin, and Yang Liu. FedPD: A federated learning framework with optimal rates and adaptivity to non-IID data. *arXiv preprint arXiv:2005.11418*, 2020.
- [29] Reese Pathak and Martin J Wainwright. FedSplit: An algorithmic framework for fast federated optimization. arXiv preprint arXiv:2005.05238, 2020.
- [30] Ahmed Khaled, Konstantin Mishchenko, and Peter Richtárik. First analysis of local GD on heterogeneous data. *arXiv preprint arXiv:1909.04715*, 2019.
- [31] Blake E Woodworth, Jialei Wang, Adam Smith, Brendan McMahan, and Nati Srebro. Graph oracle models, lower bounds, and gaps for parallel stochastic optimization. In Advances in neural information processing systems, pages 8496–8506, 2018.
- [32] Yue Zhao, Meng Li, Liangzhen Lai, Naveen Suda, Damon Civin, and Vikas Chandra. Federated learning with non-IID data. arXiv preprint arXiv:1806.00582, 2018.
- [33] Cong Xie, Oluwasanmi Koyejo, Indranil Gupta, and Haibin Lin. Local AdaAlter: Communication-efficient stochastic gradient descent with adaptive learning rates. *arXiv preprint arXiv:1911.09030*, 2019.
- [34] Tao Lin, Sebastian U Stich, and Martin Jaggi. Don't use large mini-batches, use local SGD. In International Conference on Learning Representations (ICLR), 2020.
- [35] Grigory Malinovsky, Dmitry Kovalev, Elnur Gasanov, Laurent Condat, and Peter Richtarik. From local SGD to local fixed point methods for federated learning. *arXiv preprint arXiv:2004.01442*, 2020.
- [36] Jianyu Wang, Hao Liang, and Gauri Joshi. Overlap local-SGD: An algorithmic approach to hide communication delays in distributed SGD. In ICASSP 2020-2020 IEEE International Conference on Acoustics, Speech and Signal Processing (ICASSP), pages 8871–8875. IEEE, 2020.
- [37] Aymeric Dieuleveut and Kumar Kshitij Patel. Communication trade-offs for local-SGD with large step size. In Advances in Neural Information Processing Systems, pages 13579–13590, 2019.
- [38] Tian Li, Anit Kumar Sahu, Manzil Zaheer, Maziar Sanjabi, Ameet Talwalkar, and Virginia Smith. Federated optimization in heterogeneous networks. In *Conference on Machine Learning and Systems*, 2020.
- [39] Tian Li, Anit Kumar Sahu, Manzil Zaheer, Maziar Sanjabi, Ameet Talwalkar, and Virginia Smithy. Feddane: A federated newton-type method. In 2019 53rd Asilomar Conference on Signals, Systems, and Computers, pages 1227–1231. IEEE, 2019.
- [40] Sashank Reddi, Zachary Charles, Manzil Zaheer, Zachary Garrett, Keith Rush, Jakub Konečný, Sanjiv Kumar, and H Brendan McMahan. Adaptive federated optimization. *arXiv preprint arXiv:2003.00295*, 2020.
- [41] Cong Xie, Sanmi Koyejo, and Indranil Gupta. Asynchronous federated optimization. arXiv preprint arXiv:1903.03934, 2019.
- [42] Tzu-Ming Harry Hsu, Hang Qi, and Matthew Brown. Measuring the effects of non-identical data distribution for federated visual classification. arXiv preprint arXiv:1909.06335, 2019.
- [43] Amirhossein Reisizadeh, Aryan Mokhtari, Hamed Hassani, Ali Jadbabaie, and Ramtin Pedarsani. Fedpaq: A communication-efficient federated learning method with periodic averaging and quantization. arXiv preprint arXiv:1909.13014, 2019.

- [44] Debraj Basu, Deepesh Data, Can Karakus, and Suhas Diggavi. Qsparse-local-SGD: Distributed SGD with quantization, sparsification and local computations. In Advances in Neural Information Processing Systems, pages 14668–14679, 2019.
- [45] Hongyi Wang, Scott Sievert, Shengchao Liu, Zachary Charles, Dimitris Papailiopoulos, and Stephen Wright. Atomo: Communication-efficient learning via atomic sparsification. In Advances in Neural Information Processing Systems, pages 9850–9861, 2018.
- [46] Felix Sattler, Simon Wiedemann, Klaus-Robert Müller, and Wojciech Samek. Robust and communication-efficient federated learning from non-IID data. *IEEE transactions on neural networks and learning systems*, 2019.
- [47] Zhize Li, Dmitry Kovalev, Xun Qian, and Peter Richtárik. Acceleration for compressed gradient descent in distributed and federated optimization. arXiv preprint arXiv:2002.11364, 2020.
- [48] Feijie Wu, Shiqi He, Yutong Yang, Haozhao Wang, Zhihao Qu, and Song Guo. On the convergence of quantized parallel restarted sgd for serverless learning. *arXiv preprint arXiv:2004.09125*, 2020.
- [49] Tian Li, Maziar Sanjabi, and Virginia Smith. Fair resource allocation in federated learning. *arXiv preprint arXiv:1905.10497*, 2019.
- [50] Mehryar Mohri, Gary Sivek, and Ananda Theertha Suresh. Agnostic federated learning. arXiv preprint arXiv:1902.00146, 2019.
- [51] Léon Bottou, Frank E Curtis, and Jorge Nocedal. Optimization methods for large-scale machine learning. SIAM Review, 60(2):223–311, 2018.
- [52] Jianyu Wang, Anit Kumar Sahu, Zhouyi Yang, Gauri Joshi, and Soummya Kar. MATCHA: Speeding up decentralized SGD via matching decomposition sampling. *arXiv preprint arXiv:1905.09435*, 2019.
- [53] Karen Simonyan and Andrew Zisserman. Very deep convolutional networks for large-scale image recognition. *arXiv preprint arXiv:1409.1556*, 2014.
- [54] Alex Krizhevsky. Learning multiple layers of features from tiny images. Technical report, Citeseer, 2009.
- [55] Hongyi Wang, Mikhail Yurochkin, Yuekai Sun, Dimitris Papailiopoulos, and Yasaman Khazaeni. Federated learning with matched averaging. In *International Conference on Learning Representations (ICLR)*, 2020.

A Proof of Lemma 1: Objective Inconsistency in Quadratic Model

Formulation. Consider a simple setting where each local objective function is strongly convex and defined as follows:

$$F_i(\boldsymbol{x}) = \frac{1}{2} \boldsymbol{x}^\top \boldsymbol{H}_i \boldsymbol{x} - \boldsymbol{e}_i^\top \boldsymbol{x} + \frac{1}{2} \boldsymbol{e}_i^\top \boldsymbol{H}_i^{-1} \boldsymbol{e}_i \ge 0$$
(13)

where $H_i \in \mathbb{R}^{d \times d}$ is an invertible matrix and $e_i \in \mathbb{R}^d$ is an arbitrary vector. It is easy to show that the optimum of the *i*-th local function is $x_i^* = H_i^{-1}e_i$. Without loss of generality, we assume the global objective function to be a weighted average across all local functions, that is:

$$F(\boldsymbol{x}) = \sum_{i=1}^{m} p_i F_i(\boldsymbol{x}) = \frac{1}{2} \boldsymbol{x}^\top \overline{\boldsymbol{H}} \boldsymbol{x} - \overline{\boldsymbol{e}}^\top \boldsymbol{x} + \frac{1}{2} \sum_{i=1}^{m} p_i \boldsymbol{e}_i^\top \boldsymbol{h}_i^{-1} \boldsymbol{e}_i$$
(14)

where $\overline{H} = \sum_{i=1}^{m} p_i H_i$ and $\overline{e} = \sum_{i=1}^{m} p_i e_i$. As a result, the global minimum is $x^* = \overline{H}^{-1} \overline{e}$. Now, let us study whether previous federated optimization algorithms can converge to this global minimum.

Local Update Rule. The local update rule of FedProx for the *i*-th device can be written as follows:

$$\boldsymbol{x}_{i}^{(t,k+1)} = \boldsymbol{x}_{i}^{(t,k)} - \eta \left[\boldsymbol{H}_{i} \boldsymbol{x}_{i}^{(t,k)} - \boldsymbol{e}_{i} + \mu (\boldsymbol{x}_{i}^{(t,k)} - \boldsymbol{x}^{(t,0)}) \right]$$
(15)

$$= (\boldsymbol{I} - \eta \boldsymbol{\mu} \boldsymbol{I} - \eta \boldsymbol{H}_i) \boldsymbol{x}_i^{(t,k)} + \eta \boldsymbol{e}_i + \eta \boldsymbol{\mu} \boldsymbol{x}^{(t,0)}$$
(16)

where $\boldsymbol{x}_{i}^{(t,k)}$ denotes the local model parameters at the k-th local iteration after t communication rounds, η denotes the local learning rate and μ is a tunable hyper-parameter in FedProx. When $\mu = 0$, the algorithm will reduce to FedAvg. We omit the device index in $\boldsymbol{x}^{(t,0)}$, since it is synchronized and the same across all devices.

After minor arranging (16), we obtain

$$\boldsymbol{x}_{i}^{(t,k+1)} - \boldsymbol{c}_{i}^{(t)} = (\boldsymbol{I} - \eta \mu \boldsymbol{I} - \eta \boldsymbol{H}_{i}) \left(\boldsymbol{x}_{i}^{(t,k)} - \boldsymbol{c}_{i}^{(t)} \right).$$
(17)

where $c_i^{(t)} = (H_i + \mu I)^{-1} (e_i + \mu x^{(t,0)})$. Then, after performing τ_i steps of local updates, the local model becomes

$$\boldsymbol{x}_{i}^{(t,\tau_{i})} = (\boldsymbol{I} - \eta \mu \boldsymbol{I} - \eta \boldsymbol{H}_{i})^{\tau_{i}} \left(\boldsymbol{x}^{(t,0)} - \boldsymbol{c}_{i}^{(t)} \right) + \boldsymbol{c}_{i}^{(t)},$$
(18)

$$\boldsymbol{x}_{i}^{(t,\tau_{i})} - \boldsymbol{x}^{(t,0)} = \left(\boldsymbol{I} - \eta \mu \boldsymbol{I} - \eta \boldsymbol{H}_{i}\right)^{\tau_{i}} \left(\boldsymbol{x}^{(t,0)} - \boldsymbol{c}_{i}^{(t)}\right) + \boldsymbol{c}_{i}^{(t)} - \boldsymbol{x}^{(t,0)}$$
(19)

$$= \left[\left(\boldsymbol{I} - \eta \boldsymbol{\mu} \boldsymbol{I} - \eta \boldsymbol{H}_{i} \right)^{\tau_{i}} - \boldsymbol{I} \right] \left(\boldsymbol{x}^{(t,0)} - \boldsymbol{c}_{i}^{(t)} \right)$$
(20)

$$= \left[\boldsymbol{I} - \left(\boldsymbol{I} - \eta \boldsymbol{\mu} \boldsymbol{I} - \eta \boldsymbol{H}_i \right)^{\tau_i} \right] \left(\boldsymbol{H}_i + \boldsymbol{\mu} \boldsymbol{I} \right)^{-1} \left(\boldsymbol{e}_i - \boldsymbol{H}_i \boldsymbol{x}^{(t,0)} \right).$$
(21)

For the ease of writing, we define $K_i(\eta, \mu) = [I - (I - \eta \mu I - \eta H_i)^{\tau_i}] (H_i + \mu I)^{-1}$.

Server Aggregation. For simplicity, we only consider the case when all devices participate in the each round. In FedProx, the server averages all local models according to the sample size:

$$\boldsymbol{x}^{(t+1,0)} - \boldsymbol{x}^{(t,0)} = \sum_{i=1}^{m} p_i \left(\boldsymbol{x}_i^{(t,\tau_i)} - \boldsymbol{x}^{(t,0)} \right)$$
(22)

$$=\sum_{i=1}^{m} p_i \boldsymbol{K}_i(\eta, \mu) \left(\boldsymbol{e}_i - \boldsymbol{H}_i \boldsymbol{x}^{(t,0)} \right).$$
(23)

Accordingly, we get the following update rule for the central model:

$$\boldsymbol{x}^{(t+1,0)} = \left[\boldsymbol{I} - \sum_{i=1}^{m} p_i \boldsymbol{K}_i(\eta, \mu) \boldsymbol{H}_i \right] \boldsymbol{x}^{(t,0)} + \sum_{i=1}^{m} p_i \boldsymbol{K}_i(\eta, \mu) \boldsymbol{e}_i.$$
(24)

It is equivalent to

$$\boldsymbol{x}^{(t+1,0)} - \widetilde{\boldsymbol{x}} = \left[\boldsymbol{I} - \sum_{i=1}^{m} p_i \boldsymbol{K}_i(\eta, \mu) \boldsymbol{H}_i \right] \left[\boldsymbol{x}^{(t,0)} - \widetilde{\boldsymbol{x}} \right].$$
(25)

where

$$\widetilde{\boldsymbol{x}} = \left(\sum_{i=1}^{m} p_i \boldsymbol{K}_i(\eta, \mu) \boldsymbol{H}_i\right)^{-1} \left(\sum_{i=1}^{m} p_i \boldsymbol{K}_i(\eta, \mu) \boldsymbol{e}_i\right).$$
(26)

After T communication rounds, one can get

$$\boldsymbol{x}^{(T,0)} = \left[\boldsymbol{I} - \sum_{i=1}^{m} p_i \boldsymbol{K}_i(\eta, \mu) \boldsymbol{H}_i\right]^T \left[\boldsymbol{x}^{(t,0)} - \widetilde{\boldsymbol{x}}\right] + \widetilde{\boldsymbol{x}}.$$
(27)

Accordingly, when $\|I - \sum_{i=1}^{m} p_i K_i(\eta, \mu) H_i\|_2 < 1$, the iterates will converge to

$$\lim_{T \to \infty} \boldsymbol{x}^{(T,0)} = \widetilde{\boldsymbol{x}} = \left(\sum_{i=1}^{m} p_i \boldsymbol{K}_i(\eta, \mu) \boldsymbol{H}_i\right)^{-1} \left(\sum_{i=1}^{m} p_i \boldsymbol{K}_i(\eta, \mu) \boldsymbol{e}_i\right).$$
(28)

Recall that $\mathbf{K}_i(\eta, \mu) = [\mathbf{I} - (\mathbf{I} - \eta\mu\mathbf{I} - \eta\mathbf{H}_i)^{\tau_i}](\mathbf{H}_i + \mu\mathbf{I})^{-1}.$

Concrete Example in Lemma 1. Now let us focus on a concrete example where $p_1 = p_2 = \cdots = p_m = 1/m$, $H_1 = H_2 = \cdots = H_m = I$ and $\mu = 0$. Then, in this case, $K_i = 1 - (1 - \eta)^{\tau_i}$. As a result, we have

$$\lim_{T \to \infty} \boldsymbol{x}^{(T,0)} = \frac{\sum_{i=1}^{m} \left[1 - (1 - \eta)^{\tau_i}\right] \boldsymbol{e}_i}{\sum_{i=1}^{m} \left[1 - (1 - \eta)^{\tau_i}\right]}.$$
(29)

Furthermore, when the learning rate is sufficiently small (*e.g.*, can be achieved by gradually decaying the learning rate), according to L'Hospital's rule, we obtain

$$\lim_{\eta \to 0} \lim_{T \to \infty} \boldsymbol{x}^{(T,0)} = \frac{\sum_{i=1}^{m} \tau_i \boldsymbol{e}_i}{\sum_{i=1}^{m} \tau_i}.$$
(30)

Here, we complete the proof of Lemma 1.

B Detailed Derivations for Various Local Solvers

In this section, we will derive the specific expression of the vector a_i when using different local solvers. Recall that the local change at client i is $\Delta_i^{(t)} = -\eta G_i^{(t)} a_i$ where $G_i^{(t)}$ stacks all stochastic gradients in the current round and a is a non-negative vector.

B.1 SGD with Proximal Updates

In this case, we can write the update rule of local models as follows:

$$\boldsymbol{x}_{i}^{(t,\tau_{i})} = \boldsymbol{x}_{i}^{(t,\tau_{i}-1)} - \eta \left[g_{i}(\boldsymbol{x}_{i}^{(t,\tau_{i}-1)}) + \mu \left(\boldsymbol{x}_{i}^{(t,\tau_{i}-1)} - \boldsymbol{x}^{(t,0)} \right) \right].$$
(31)

Subtracting $\pmb{x}_i^{(t,0)}$ on both sides, we obtain

$$\boldsymbol{x}_{i}^{(t,\tau_{i})} - \boldsymbol{x}^{(t,0)} = \boldsymbol{x}_{i}^{(t,\tau_{i}-1)} - \boldsymbol{x}^{(t,0)} - \eta \left[g_{i}(\boldsymbol{x}_{i}^{(t,\tau_{i}-1)}) + \mu \left(\boldsymbol{x}_{i}^{(t,\tau_{i}-1)} - \boldsymbol{x}^{(t,0)} \right) \right]$$
(32)

$$= (1 - \eta \mu) \left(\boldsymbol{x}_{i}^{(t,\tau_{i}-1)} - \boldsymbol{x}^{(t,0)} \right) - \eta g_{i}(\boldsymbol{x}_{i}^{(t,\tau_{i}-1)}).$$
(33)

Repeating the above procedure, it follows that

$$\Delta_i^{(t)} = \boldsymbol{x}_i^{(t,\tau_i)} - \boldsymbol{x}^{(t,0)} = -\eta \sum_{k=0}^{\tau_i - 1} (1 - \eta \mu)^{\tau_i - 1 - k} g_i(\boldsymbol{x}_i^{(t,k)}).$$
(34)

According to the definition, we have $a_i = [(1 - \alpha)^{\tau_i - 1}, (1 - \alpha)^{\tau_i - 2}, \dots, (1 - \alpha), 1]$ where $\alpha = \eta \mu$.

B.2 SGD with Local Momentum

Let us firstly write down the update rule of the local models. Suppose that ρ denotes the local momentum factor and u_i is the local momentum buffer at client *i*. Then, the update rule of local momentum SGD is:

$$\boldsymbol{u}_{i}^{(t,\tau_{i})} = \rho \boldsymbol{u}_{i}^{(t,\tau_{i}-1)} + g_{i}(\boldsymbol{x}_{i}^{(t,\tau_{i}-1)}),$$
(35)

$$\boldsymbol{x}_{i}^{(t,\tau_{i})} = \boldsymbol{x}_{i}^{(t,\tau_{i}-1)} - \eta \boldsymbol{u}_{i}^{(t,\tau_{i})}.$$
(36)

One can expand the expression of local momentum buffer as follows:

$$\boldsymbol{u}_{i}^{(t,\tau_{i})} = \rho \boldsymbol{u}_{i}^{(t,\tau_{i}-1)} + g_{i}(\boldsymbol{x}_{i}^{(t,\tau_{i}-1)})$$
(37)

$$=\rho^{2}\boldsymbol{u}_{i}^{(t,\tau_{i}-2)} + \rho g_{i}(\boldsymbol{x}_{i}^{(t,\tau_{i}-2)}) + g_{i}(\boldsymbol{x}_{i}^{(t,\tau_{i}-1)})$$
(38)

$$=\sum_{k=0}^{\tau_i-1} \rho^{\tau_i-1-k} g_i(\boldsymbol{x}_i^{(t,k)})$$
(39)

where the last equation comes from the fact $u_i^{(t,0)} = 0$. Substituting (39) into (36), we have

$$\boldsymbol{x}_{i}^{(t,\tau_{i})} = \boldsymbol{x}_{i}^{(t,\tau_{i}-1)} - \eta \sum_{k=0}^{\tau_{i}-1} \rho^{\tau_{i}-1-k} g_{i}(\boldsymbol{x}_{i}^{(t,k)})$$
(40)

$$= \boldsymbol{x}_{i}^{(t,\tau_{i}-2)} - \eta \sum_{k=0}^{\tau_{i}-2} \rho^{\tau_{i}-2-k} g_{i}(\boldsymbol{x}_{i}^{(t,k)}) - \eta \sum_{k=0}^{\tau_{i}-1-k} \rho^{\tau_{i}-1-k} g_{i}(\boldsymbol{x}_{i}^{(t,k)}).$$
(41)

Repeating the above procedure, it follows that

$$\boldsymbol{x}_{i}^{(t,\tau_{i})} - \boldsymbol{x}^{(t,0)} = -\eta \sum_{s=0}^{\tau_{i}-1} \sum_{k=0}^{s} \rho^{s-k} g_{i}(\boldsymbol{x}_{i}^{(t,k)})$$
(42)

Then, the coefficient of $g_i(\pmb{x}_i^{(t,k)})$ is

$$\sum_{s \ge k}^{\tau_i - 1} \rho^{s - k} = 1 + \rho + \rho^2 + \dots + \rho^{\tau_i - 1 - k} = \frac{1 - \rho^{\tau_i - k}}{1 - \rho}.$$
(43)

That is, $a_i = [1 - \rho^{\tau_i}, 1 - \rho^{\tau_i - 1}, \dots, 1 - \rho]/(1 - \rho)$. In this case, the ℓ_1 norm of a_i is

$$\|\boldsymbol{a}_{i}\|_{1} = \frac{1}{1-\rho} \sum_{k=0}^{\tau_{i}-1} \left(1-\rho^{\tau_{i}-k}\right) = \frac{1}{1-\rho} \left(\tau_{i} - \sum_{k=0}^{\tau_{i}-1} \rho^{\tau_{i}-k}\right)$$
(44)

$$= \frac{1}{1-\rho} \left[\tau_i - \frac{\rho(1-\rho^{\tau_i})}{1-\rho} \right].$$
 (45)

C Proof of Theorem 1: Convergence of Surrogate Objective

C.1 Preliminaries

For the ease of writing, let us define a surrogate objective function $\widetilde{F}(\mathbf{x}) = \sum_{i=1}^{m} w_i F_i(\mathbf{x})$, where $\sum_{i=1}^{m} w_i = 1$, and define the following auxiliary variables

Normalized Stochastic Gradient:
$$\boldsymbol{d}_{i}^{(t)} = \frac{1}{a_{i}} \sum_{k=0}^{\tau_{i}-1} a_{i,k} g_{i}(\boldsymbol{x}_{i}^{(t,k)}),$$
 (46)

Normalized Gradient:
$$\boldsymbol{h}_{i}^{(t)} = \frac{1}{a_{i}} \sum_{k=0}^{\tau_{i}-1} a_{i,k} \nabla F_{i}(\boldsymbol{x}_{i}^{(t,k)})$$
 (47)

where $a_{i,k} \ge 0$ is an arbitrary scalar, $\mathbf{a}_i = [a_{i,0}, \ldots, a_{i,\tau_i-1}]^{\top}$, and $a_i = \|\mathbf{a}_i\|_1$. Besides, one can show that $\mathbb{E}[\mathbf{d}_i^{(t)} - \mathbf{h}_i^{(t)}] = 0$. In addition, since workers are independent to each other, we have $\mathbb{E}\left\langle \mathbf{d}_i^{(t)} - \mathbf{h}_i^{(t)}, \mathbf{d}_j^{(t)} - \mathbf{h}_j^{(t)} \right\rangle = 0, \forall i \neq j$. Recall that the update rule of the global model can be written as follows:

$$\boldsymbol{x}^{(t+1,0)} - \boldsymbol{x}^{(t,0)} = -\tau_{\text{eff}} \eta \sum_{i=1}^{m} w_i \boldsymbol{d}_i^{(t)}.$$
(48)

According to the Lipschitz-smooth assumption, it follows that

$$\mathbb{E}\left[\widetilde{F}(\boldsymbol{x}^{(t+1,0)})\right] - \widetilde{F}(\boldsymbol{x}^{(t,0)}) \\
\leq -\tau_{\text{eff}}\eta \underbrace{\mathbb{E}\left[\left\langle \nabla\widetilde{F}(\boldsymbol{x}^{(t,0)}), \sum_{i=1}^{m} w_i \boldsymbol{d}_i^{(t)}\right\rangle\right]}_{T_1} + \frac{\tau_{\text{eff}}^2 \eta^2 L}{2} \underbrace{\mathbb{E}\left[\left\|\sum_{i=1}^{m} w_i \boldsymbol{d}_i^{(t)}\right\|^2\right]}_{T_2} \underbrace{\left[\left\|\sum_{i=1}^{m} w_i \boldsymbol{d}_i^{(t)}\right\|^2\right]}_{T_2}\right]$$
(49)

where the expectation is taken over mini-batches $\xi_i^{(t,k)}$, $\forall i \in \{1, 2, ..., m\}$, $k \in \{0, 1, ..., \tau_i - 1\}$. Before diving into the detailed bounds for T_1 and T_2 , we would like to firstly introduce several useful lemmas.

Lemma 2. Suppose $\{A_k\}_{k=1}^T$ is a sequence of random matrices and $\mathbb{E}[A_k|A_{k-1}, A_{k-2}, \dots, A_1] = \mathbf{0}, \forall k.$ Then,

$$\mathbb{E}\left[\left\|\sum_{k=1}^{T} A_{k}\right\|_{F}^{2}\right] = \sum_{k=1}^{T} \mathbb{E}\left[\left\|A_{k}\right\|_{F}^{2}\right].$$
(50)

Proof.

$$\mathbb{E}\left[\left\|\sum_{k=1}^{T} A_{k}\right\|_{\mathrm{F}}^{2}\right] = \sum_{k=1}^{T} \mathbb{E}\left[\left\|A_{k}\right\|_{\mathrm{F}}^{2}\right] + \sum_{i=1}^{T} \sum_{j=1, j \neq i}^{T} \mathbb{E}\left[\mathrm{Tr}\{A_{i}^{\top}A_{j}\}\right]$$
(51)

$$=\sum_{k=1}^{T} \mathbb{E}\left[\left\|A_k\right\|_{\mathrm{F}}^2\right] + \sum_{i=1}^{T} \sum_{j=1, j \neq i}^{T} \operatorname{Tr}\left\{\mathbb{E}\left[A_i^{\top} A_j\right]\right\}$$
(52)

Assume i < j. Then, using the law of total expectation,

$$\mathbb{E}\left[A_i^{\top}A_j\right] = \mathbb{E}\left[A_i^{\top}\mathbb{E}\left[A_j|A_i,\dots,A_1\right]\right] = \mathbf{0}.$$
(53)

C.2 Bounding First term in (49)

For the first term on the right hand side (RHS) in (49), we have

$$T_{1} = \mathbb{E}\left[\left\langle \nabla \widetilde{F}(\boldsymbol{x}^{(t,0)}), \sum_{i=1}^{m} w_{i}\left(\boldsymbol{d}_{i}^{(t)} - \boldsymbol{h}_{i}^{(t)}\right)\right\rangle\right] + \mathbb{E}\left[\left\langle \nabla \widetilde{F}(\boldsymbol{x}^{(t,0)}), \sum_{i=1}^{m} w_{i}\boldsymbol{h}_{i}^{(t)}\right\rangle\right]$$
(54)
$$\left[\left\langle -\widetilde{F}(\boldsymbol{x}^{(t,0)}), \sum_{i=1}^{m} w_{i}\boldsymbol{h}_{i}^{(t)}\right\rangle\right]$$

$$= \mathbb{E}\left[\left\langle \nabla \widetilde{F}(\boldsymbol{x}^{(t,0)}), \sum_{i=1}^{m} w_{i} \boldsymbol{h}_{i}^{(t)} \right\rangle\right]$$
(55)

$$=\frac{1}{2}\left\|\nabla\widetilde{F}(\boldsymbol{x}^{(t)})\right\|^{2}+\frac{1}{2}\mathbb{E}\left[\left\|\sum_{i=1}^{m}w_{i}\boldsymbol{h}_{i}^{(t)}\right\|^{2}\right]-\frac{1}{2}\mathbb{E}\left[\left\|\nabla\widetilde{F}(\boldsymbol{x}^{(t,0)})-\sum_{i=1}^{m}w_{i}\boldsymbol{h}_{i}^{(t)}\right\|^{2}\right]$$
(56)

where the last equation uses the fact: $2\langle a, b \rangle = \|a\|^2 + \|b\|^2 - \|a - b\|^2$.

C.3 Bounding Second term in (49)

For the second term on the right hand side (RHS) in (49), we have

$$T_2 = \mathbb{E}\left[\left\|\sum_{i=1}^m w_i \left(\boldsymbol{d}_i^{(t)} - \boldsymbol{h}_i^{(t)}\right) + \sum_{i=1}^m w_i \boldsymbol{h}_i^{(t)}\right\|^2\right]$$
(57)

$$\leq 2\mathbb{E}\left[\left\|\sum_{i=1}^{m} w_i \left(\boldsymbol{d}_i^{(t)} - \boldsymbol{h}_i^{(t)}\right)\right\|^2\right] + 2\mathbb{E}\left[\left\|\sum_{i=1}^{m} w_i \boldsymbol{h}_i^{(t)}\right\|^2\right]$$
(58)

$$=2\sum_{i=1}^{m}w_{i}^{2}\mathbb{E}\left[\left\|\boldsymbol{d}_{i}^{(t)}-\boldsymbol{h}_{i}^{(t)}\right\|^{2}\right]+2\mathbb{E}\left[\left\|\sum_{i=1}^{m}w_{i}\boldsymbol{h}_{i}^{(t)}\right\|^{2}\right]$$
(59)

where (58) follows the fact: $||a + b||^2 \leq 2 ||a||^2 + 2 ||b||^2$ and (59) uses the special property of $d_i^{(t)}, h_i^{(t)}$, that is, $\mathbb{E}\left\langle d_i^{(t)} - h_i^{(t)}, d_j^{(t)} - h_j^{(t)} \right\rangle = 0, \forall i \neq j$. Then, let us expand the expression of $d_i^{(t)}$ and $h_i^{(t)}$, we obtain that

$$T_{2} \leq \sum_{i=1}^{m} \frac{2w_{i}^{2}}{a_{i}^{2}} \sum_{k=0}^{\tau_{i}-1} [a_{i,k}]^{2} \mathbb{E}\left[\left\|g_{i}(\boldsymbol{x}_{i}^{(t,k)}) - \nabla F_{i}(\boldsymbol{x}_{i}^{(t,k)})\right\|^{2}\right] + 2\mathbb{E}\left[\left\|\sum_{i=1}^{m} w_{i}\boldsymbol{h}_{i}^{(t)}\right\|^{2}\right]$$
(60)

$$\leq 2\sigma^{2} \sum_{i=1}^{m} \frac{w_{i}^{2} \|\boldsymbol{a}_{i}\|^{2}}{\|\boldsymbol{a}_{i}\|^{2}_{1}} + 2\mathbb{E}\left[\left\|\sum_{i=1}^{m} w_{i} \boldsymbol{h}_{i}^{(t)}\right\|^{2}\right]$$
(61)

where (60) is derived using Lemma 2, (61) follows Assumption 2.

C.4 Intermediate Result

Plugging (56) and (61) back into (49), we have

$$\mathbb{E}\left[\widetilde{F}(\boldsymbol{x}^{(t+1,0)})\right] - \widetilde{F}(\boldsymbol{x}^{(t,0)}) \leq -\frac{\tau_{\text{eff}}\eta}{2} \left\|\nabla\widetilde{F}(\boldsymbol{x}^{(t,0)})\right\|^{2} - \frac{\tau_{\text{eff}}\eta}{2} \left(1 - 2\tau_{\text{eff}}\eta L\right) \mathbb{E}\left[\left\|\sum_{i=1}^{m} w_{i}\boldsymbol{h}_{i}^{(t)}\right\|^{2}\right] + \tau_{\text{eff}}^{2}\eta^{2}L\sigma^{2}\sum_{i=1}^{m}\frac{w_{i}^{2} \left\|\boldsymbol{a}_{i}\right\|_{2}^{2}}{\left\|\boldsymbol{a}_{i}\right\|_{1}^{2}} + \frac{\tau_{\text{eff}}\eta}{2}\mathbb{E}\left[\left\|\nabla\widetilde{F}(\boldsymbol{x}^{(t,0)}) - \sum_{i=1}^{m} w_{i}\boldsymbol{h}_{i}^{(t)}\right\|^{2}\right]$$
(62)

When $\tau_{\rm eff}\eta L \leq 1/2$, it follows that

$$\frac{\mathbb{E}\left[\widetilde{F}(\boldsymbol{x}^{(t+1,0)})\right] - \widetilde{F}(\boldsymbol{x}^{(t,0)})}{\eta\tau_{\text{eff}}} \leq -\frac{1}{2} \left\|\nabla\widetilde{F}(\boldsymbol{x}^{(t,0)})\right\|^{2} + \tau_{\text{eff}}\eta L\sigma^{2} \sum_{i=1}^{m} \frac{w_{i}^{2} \|\boldsymbol{a}_{i}\|_{2}^{2}}{\|\boldsymbol{a}_{i}\|_{1}^{2}} \\
+ \frac{1}{2}\mathbb{E}\left[\left\|\nabla\widetilde{F}(\boldsymbol{x}^{(t,0)}) - \sum_{i=1}^{m} w_{i}\boldsymbol{h}_{i}^{(t)}\right\|^{2}\right] \qquad (63)$$

$$\leq -\frac{1}{2} \left\|\nabla\widetilde{F}(\boldsymbol{x}^{(t,0)})\right\|^{2} + \tau_{\text{eff}}\eta L\sigma^{2} \sum_{i=1}^{m} \frac{w_{i}^{2} \|\boldsymbol{a}_{i}\|_{2}^{2}}{\|\boldsymbol{a}_{i}\|_{1}^{2}} \\
+ \frac{1}{2} \sum_{i=1}^{m} w_{i}\mathbb{E}\left[\left\|\nabla F_{i}(\boldsymbol{x}^{(t,0)}) - \boldsymbol{h}_{i}^{(t)}\right\|^{2}\right] \qquad (64)$$

where the last inequality uses the fact $\widetilde{F}(x) = \sum_{i=1}^{m} w_i F_i(x)$ and Jensen's Inequality: $\left\|\sum_{i=1}^{m} w_i z_i\right\|^2 \le \sum_{i=1}^{m} w_i \left\|z_i\right\|^2$. Next, we will focus on bounding the last term in (64).

C.5 Bounding the Difference Between Server Gradient and Normalized Gradient

Recall the definition of $oldsymbol{h}_i^{(t)}$, one can derive that

$$\mathbb{E}\left[\left\|\nabla F_i(\boldsymbol{x}^{(t,0)}) - \boldsymbol{h}_i^{(t)}\right\|^2\right] = \mathbb{E}\left[\left\|\nabla F_i(\boldsymbol{x}^{(t,0)}) - \frac{1}{a_i}\sum_{k=0}^{\tau_i-1} a_{i,k}\nabla F_i(\boldsymbol{x}_i^{(t,k)})\right\|^2\right]$$
(65)

$$= \mathbb{E}\left[\left\| \frac{1}{a_i} \sum_{k=0}^{\tau_i - 1} a_{i,k} \left(\nabla F_i(\boldsymbol{x}^{(t,0)}) - \nabla F_i(\boldsymbol{x}^{(t,k)}_i) \right) \right\|^2 \right]$$
(66)

$$\leq \frac{1}{a_i} \sum_{k=0}^{\tau_i - 1} \left\{ a_{i,k} \mathbb{E} \left[\left\| \nabla F_i(\boldsymbol{x}^{(t,0)}) - \nabla F_i(\boldsymbol{x}_i^{(t,k)}) \right\|^2 \right] \right\}$$
(67)

$$\leq \frac{L^2}{a_i} \sum_{k=0}^{\tau_i - 1} \left\{ a_{i,k} \mathbb{E} \left[\left\| \boldsymbol{x}^{(t,0)} - \boldsymbol{x}_i^{(t,k)} \right\|^2 \right] \right\}$$
(68)

where (67) uses Jensen's Inequality again: $\|\sum_{i=1}^{m} w_i z_i\|^2 \leq \sum_{i=1}^{m} w_i \|z_i\|^2$, and (68) follows Assumption 1. Now, we turn to bounding the difference between the server model $\boldsymbol{x}^{(t,0)}$ and the local model $\boldsymbol{x}^{(t,k)}_i$. Plugging into the local update rule and using the fact $\|\boldsymbol{a} + b\|^2 \leq 2 \|\boldsymbol{a}\|^2 + 2 \|b\|^2$,

$$\mathbb{E}\left[\left\|\boldsymbol{x}^{(t,0)} - \boldsymbol{x}_{i}^{(t,k)}\right\|^{2}\right] = \eta^{2} \cdot \mathbb{E}\left[\left\|\sum_{s=0}^{k-1} a_{i,s}g_{i}(\boldsymbol{x}_{i}^{(t,s)})\right\|^{2}\right]$$
(69)

$$\leq 2\eta^2 \mathbb{E}\left[\left\|\sum_{s=0}^{k-1} a_{i,s}\left(g_i(\boldsymbol{x}_i^{(t,s)}) - \nabla F_i(\boldsymbol{x}_i^{(t,s)})\right)\right\|^2\right] \tag{70}$$

$$+ 2\eta^{2} \mathbb{E}\left[\left\|\sum_{s=0}^{k-1} a_{i,s} \nabla F_{i}(\boldsymbol{x}_{i}^{(t,s)})\right\|^{2}\right]$$
(71)

Applying Lemma 2 to the first term,

$$\mathbb{E}\left[\left\|\boldsymbol{x}^{(t,0)} - \boldsymbol{x}_{i}^{(t,k)}\right\|^{2}\right] = 2\eta^{2} \sum_{s=0}^{k-1} [a_{i,s}]^{2} \mathbb{E}\left[\left\|g_{i}(\boldsymbol{x}_{i}^{(t,s)}) - \nabla F_{i}(\boldsymbol{x}_{i}^{(t,s)})\right\|^{2}\right] + 2\eta^{2} \mathbb{E}\left[\left\|\sum_{s=0}^{k-1} a_{i,s} \nabla F_{i}(\boldsymbol{x}_{i}^{(t,s)})\right\|^{2}\right]$$
(72)

$$\leq 2\eta^2 \sigma^2 \sum_{s=0}^{k-1} [a_{i,s}]^2 + 2\eta^2 \mathbb{E} \left[\left\| \sum_{s=0}^{k-1} a_{i,s} \nabla F_i(\boldsymbol{x}_i^{(t,s)}) \right\|^2 \right]$$
(73)

$$\leq 2\eta^2 \sigma^2 \sum_{s=0}^{k-1} [a_{i,s}]^2 + 2\eta^2 \left[\sum_{s=0}^{k-1} a_{i,s} \right] \sum_{s=0}^{k-1} a_{i,s} \mathbb{E} \left[\left\| \nabla F_i(\boldsymbol{x}_i^{(t,s)}) \right\|^2 \right]$$
(74)

$$\leq 2\eta^{2}\sigma^{2}\sum_{s=0}^{k-1}[a_{i,s}]^{2} + 2\eta^{2}\left[\sum_{s=0}^{k-1}a_{i,s}\right]\sum_{s=0}^{\tau_{i}-1}a_{i,s}\mathbb{E}\left[\left\|\nabla F_{i}(\boldsymbol{x}_{i}^{(t,s)})\right\|^{2}\right]$$
(75)

where (74) follows from Jensen's Inequality. Furthermore, note that

$$\frac{1}{\|\boldsymbol{a}_i\|_1} \sum_{k=0}^{\tau_i - 1} a_{i,k} \left[\sum_{s=0}^{k-1} [a_{i,s}]^2 \right] \le \frac{1}{a_i} \sum_{k=0}^{\tau_i - 1} a_{i,k} \left[\sum_{s=0}^{\tau_i - 2} [a_{i,s}]^2 \right]$$
(76)

$$=\sum_{s=0}^{\tau_i=2} [a_{i,s}]^2 = \|\boldsymbol{a}_i\|_2^2 - [a_{i,-1}]^2,$$
(77)

$$\frac{1}{\|\boldsymbol{a}_i\|_1} \sum_{k=0}^{\tau_i - 1} a_{i,k} \left[\sum_{s=0}^{k-1} [a_{i,s}] \right] \le \frac{1}{a_i} \sum_{k=0}^{\tau_i - 1} a_{i,k} \left[\sum_{s=0}^{\tau_i - 2} [a_{i,s}] \right]$$
(78)

$$=\sum_{s=0}^{T_{i}-2} [a_{i,s}] = \|\boldsymbol{a}_{i}\|_{1} - a_{i,-1}$$
(79)

where $a_{i,-1}$ is the last element in the vector a_i . As a result, we have

$$\frac{1}{\|\boldsymbol{a}_{i}\|_{1}} \sum_{k=0}^{\tau_{i}-1} a_{i,k} \mathbb{E}\left[\left\|\boldsymbol{x}^{(t,0)} - \boldsymbol{x}_{i}^{(t,k)}\right\|^{2}\right] \leq 2\eta^{2} \sigma^{2} \left(\left\|\boldsymbol{a}_{i}\right\|_{2}^{2} - [a_{i,-1}]^{2}\right) +2\eta^{2} \left(\left\|\boldsymbol{a}_{i}\right\|_{1}^{2} - a_{i,-1}\right) \sum_{k=0}^{\tau_{i}-1} a_{i,s} \mathbb{E}\left[\left\|\nabla F_{i}(\boldsymbol{x}_{i}^{(t,k)})\right\|^{2}\right]$$
(80)

In addition, we can bound the second term using the following inequality:

$$\mathbb{E}\left[\left\|\nabla F_{i}(\boldsymbol{x}_{i}^{(t,k)})\right\|^{2}\right] \leq 2\mathbb{E}\left[\left\|\nabla F_{i}(\boldsymbol{x}_{i}^{(t,k)}) - \nabla F_{i}(\boldsymbol{x}^{(t,0)})\right\|^{2}\right] + 2\mathbb{E}\left[\left\|\nabla F_{i}(\boldsymbol{x}^{(t,0)})\right\|^{2}\right]$$
(81)

$$\leq 2L^{2}\mathbb{E}\left[\left\|\boldsymbol{x}^{(t,0)} - \boldsymbol{x}_{i}^{(t,k)}\right\|^{2}\right] + 2\mathbb{E}\left[\left\|\nabla F_{i}(\boldsymbol{x}^{(t,0)})\right\|^{2}\right].$$
(82)

Substituting (82) into (75), we get

$$\frac{1}{\|\boldsymbol{a}_{i}\|_{1}} \sum_{k=0}^{\tau_{i}-1} a_{i,k} \mathbb{E}\left[\left\|\boldsymbol{x}^{(t,0)} - \boldsymbol{x}_{i}^{(t,k)}\right\|^{2}\right] \\
\leq 2\eta^{2} \sigma^{2} \left(\left\|\boldsymbol{a}_{i}\right\|_{2}^{2} - [a_{i,-1}]^{2}\right) + 4\eta^{2} L^{2} \left(\left\|\boldsymbol{a}_{i}\right\|_{1} - a_{i,-1}\right) \sum_{k=0}^{\tau_{i}-1} a_{i,k} \mathbb{E}\left[\left\|\boldsymbol{x}^{(t,0)} - \boldsymbol{x}_{i}^{(t,k)}\right\|^{2}\right] \\
+ 4\eta^{2} \left(\left\|\boldsymbol{a}_{i}\right\|_{1} - a_{i,-1}\right) \sum_{k=0}^{\tau_{i}-1} a_{i,k} \mathbb{E}\left[\left\|\nabla F_{i}(\boldsymbol{x}_{i}^{(t,0)})\right\|^{2}\right] \tag{83}$$

After minor rearranging, it follows that

$$\frac{1}{\|\boldsymbol{a}_{i}\|_{1}} \sum_{k=0}^{\tau_{i}-1} a_{i,k} \mathbb{E}\left[\left\|\boldsymbol{x}^{(t,0)} - \boldsymbol{x}_{i}^{(t,k)}\right\|^{2}\right] \leq \frac{2\eta^{2}\sigma^{2}}{1 - 4\eta^{2}L^{2} \|\boldsymbol{a}_{i}\|_{1} \left(\|\boldsymbol{a}_{i}\|_{1} - a_{i,-1}\right)} \left(\left\|\boldsymbol{a}_{i}\right\|_{2}^{2} - [a_{i,-1}]^{2}\right) + \frac{4\eta^{2} \|\boldsymbol{a}_{i}\|_{1} \left(\|\boldsymbol{a}_{i}\|_{1} - a_{i,-1}\right)}{1 - 4\eta^{2}L^{2} \|\boldsymbol{a}_{i}\|_{1} \left(\|\boldsymbol{a}_{i}\|_{1} - a_{i,-1}\right)} \mathbb{E}\left[\left\|\nabla F_{i}(\boldsymbol{x}^{(t,0)})\right\|^{2}\right] \tag{84}$$

Define $D = 4\eta^2 L^2 \max_i \{ \| \boldsymbol{a}_i \|_1 (\| \boldsymbol{a}_i \|_1 - a_{i,-1}) \} < 1$. We can simplify (84) as follows

$$\frac{L^2}{a_i} \sum_{k=0}^{\tau_i - 1} a_{i,k} \mathbb{E}\left[\left\| \boldsymbol{x}^{(t,0)} - \boldsymbol{x}_i^{(t,k)} \right\|^2 \right] \le \frac{2\eta^2 L^2 \sigma^2}{1 - D} \left(\left\| \boldsymbol{a}_i \right\|_2^2 - [a_{i,-1}]^2 \right) + \frac{D}{1 - D} \mathbb{E}\left[\left\| \nabla F_i(\boldsymbol{x}^{(t,0)}) \right\|^2 \right].$$
(85)

Taking the average across all workers and applying Assumption 3, one can obtain

$$\frac{1}{2} \sum_{i=1}^{m} w_{i} \mathbb{E} \left[\left\| \nabla F_{i}(\boldsymbol{x}^{(t,0)}) - \boldsymbol{h}_{i}^{(t)} \right\|^{2} \right] \leq \frac{\eta^{2} L^{2} \sigma^{2}}{1 - D} \sum_{i=1}^{m} w_{i} \left(\left\| \boldsymbol{a}_{i} \right\|_{2}^{2} - [a_{i,-1}]^{2} \right) + \frac{D}{2(1 - D)} \sum_{i=1}^{m} w_{i} \mathbb{E} \left[\left\| \nabla F_{i}(\boldsymbol{x}^{(t,0)}) \right\|^{2} \right]$$

$$\leq \frac{\eta^{2} L^{2} \sigma^{2}}{1 - D} \sum_{i=1}^{m} w_{i} \left(\left\| \boldsymbol{a}_{i} \right\|_{2}^{2} - [a_{i,-1}]^{2} \right) + \frac{D \beta^{2}}{2(1 - D)} \mathbb{E} \left[\left\| \nabla \widetilde{F}(\boldsymbol{x}^{(t,0)}) \right\|^{2} \right] + \frac{D \kappa^{2}}{2(1 - D)}.$$
(86)

Now, we are ready to derive the final result.

C.6 Final Results

Plugging (87) back into (64), we have

$$\frac{\mathbb{E}\left[\widetilde{F}(\boldsymbol{x}^{(t+1,0)})\right] - \widetilde{F}(\boldsymbol{x}^{(t,0)})}{\eta\tau_{\text{eff}}} \leq -\frac{1}{2} \left\|\nabla\widetilde{F}(\boldsymbol{x}^{(t,0)})\right\|^{2} + \tau_{\text{eff}}\eta L\sigma^{2} \sum_{i=1}^{m} \frac{w_{i}^{2} \left\|\boldsymbol{a}_{i}\right\|_{2}^{2}}{\left\|\boldsymbol{a}_{i}\right\|_{1}^{2}} \\
+ \frac{\eta^{2}L^{2}\sigma^{2}}{1 - D} \sum_{i=1}^{m} w_{i} \left(\left\|\boldsymbol{a}_{i}\right\|_{2}^{2} - [a_{i,-1}]^{2}\right) \\
+ \frac{D\kappa^{2}}{2(1 - D)} + \frac{D\beta^{2}}{2(1 - D)} \mathbb{E}\left[\left\|\nabla\widetilde{F}(\boldsymbol{x}^{(t,0)})\right\|^{2}\right] \qquad (88)$$

$$= -\frac{1}{2} \left(\frac{1 - D(1 + \beta^{2})}{1 - D}\right) \left\|\nabla\widetilde{F}(\boldsymbol{x}^{(t,0)})\right\|^{2} + \tau_{\text{eff}}\eta L\sigma^{2} \sum_{i=1}^{m} \frac{w_{i}^{2} \left\|\boldsymbol{a}_{i}\right\|_{2}^{2}}{\left\|\boldsymbol{a}_{i}\right\|_{1}^{2}} + \\
+ \frac{\eta^{2}L^{2}\sigma^{2}}{1 - D} \sum_{i=1}^{m} w_{i} \left(\left\|\boldsymbol{a}_{i}\right\|_{2}^{2} - [a_{i,-1}]^{2}\right) + \frac{D\kappa^{2}}{2(1 - D)}. \qquad (89)$$

If $D \leq \frac{1}{2\beta^2+1}$, then it follows that $\frac{1}{1-D} \leq 1 + \frac{1}{2\beta^2}$ and $\frac{D\beta^2}{1-D} \leq \frac{1}{2}$. These facts can help us further simplify inequality (89).

$$\frac{\mathbb{E}\left[\widetilde{F}(\boldsymbol{x}^{(t+1,0)})\right] - \widetilde{F}(\boldsymbol{x}^{(t,0)})}{\eta\tau_{\text{eff}}} \leq -\frac{1}{4} \left\|\nabla\widetilde{F}(\boldsymbol{x}^{(t,0)})\right\|^{2} + \tau_{\text{eff}}\eta L\sigma^{2}\sum_{i=1}^{m}\frac{w_{i}^{2} \|\boldsymbol{a}_{i}\|_{2}^{2}}{\|\boldsymbol{a}_{i}\|_{1}^{2}} \\
+ \eta^{2}L^{2}\sigma^{2}\left(1 + \frac{1}{2\beta^{2}}\right)\sum_{i=1}^{m}w_{i}\left(\|\boldsymbol{a}_{i}\|_{2}^{2} - [a_{i,-1}]^{2}\right) \\
+ 2\eta^{2}L^{2}\max_{i}\{\|\boldsymbol{a}_{i}\|_{1}\left(\|\boldsymbol{a}_{i}\|_{1} - a_{i,-1}\right)\}\kappa^{2}\left(1 + \frac{1}{2\beta^{2}}\right) \quad (90) \\
\leq -\frac{1}{4}\left\|\nabla\widetilde{F}(\boldsymbol{x}^{(t,0)})\right\|^{2} + \tau_{\text{eff}}\eta L\sigma^{2}\sum_{i=1}^{m}\frac{w_{i}^{2} \|\boldsymbol{a}_{i}\|_{2}^{2}}{\|\boldsymbol{a}_{i}\|_{1}^{2}} \\
+ \frac{3}{2}\eta^{2}L^{2}\sigma^{2}\sum_{i=1}^{m}w_{i}\left(\|\boldsymbol{a}_{i}\|_{2}^{2} - [a_{i,-1}]^{2}\right) \\
+ 3\eta^{2}L^{2}\kappa^{2}\max_{i}\{\|\boldsymbol{a}_{i}\|_{1}\left(\|\boldsymbol{a}_{i}\|_{1} - a_{i,-1}\right)\} \quad (91)$$

Taking the average across all rounds, we get

$$\frac{1}{T} \sum_{t=0}^{T-1} \mathbb{E} \left[\left\| \nabla \widetilde{F}(\boldsymbol{x}^{(t,0)}) \right\|^{2} \right] \leq \frac{4 \left[\widetilde{F}(\boldsymbol{x}^{(0,0)}) - \widetilde{F}_{\inf} \right]}{\eta \tau_{\text{eff}} T} + 4 \tau_{\text{eff}} \eta L \sigma^{2} \sum_{i=1}^{m} \frac{w_{i}^{2} \left\| \boldsymbol{a}_{i} \right\|_{2}^{2}}{\left\| \boldsymbol{a}_{i} \right\|_{1}^{2}} \\
+ 6 \eta^{2} L^{2} \sigma^{2} \sum_{i=1}^{m} w_{i} \left(\left\| \boldsymbol{a}_{i} \right\|_{2}^{2} - [a_{i,-1}]^{2} \right) \\
+ 12 \eta^{2} L^{2} \kappa^{2} \max_{i} \left\{ \left\| \boldsymbol{a}_{i} \right\|_{1} \left(\left\| \boldsymbol{a}_{i} \right\|_{1}^{2} - a_{i,-1} \right) \right\}.$$
(92)

For the ease of writing, we define the following auxiliary variables:

$$A = m\tau_{\text{eff}} \sum_{i=1}^{m} \frac{w_i^2 \|\boldsymbol{a}_i\|_2^2}{\|\boldsymbol{a}_i\|_1^2},$$
(93)

$$B = \sum_{i=1}^{m} w_i \left(\|\boldsymbol{a}_i\|_2^2 - [a_{i,-1}]^2 \right),$$
(94)

$$C = \max_{i} \{ \|\boldsymbol{a}_{i}\|_{1} (\|\boldsymbol{a}_{i}\|_{1} - a_{i,-1}) \}.$$
(95)

It follows that

$$\frac{1}{T}\sum_{t=0}^{T-1} \mathbb{E}\left[\left\|\nabla \widetilde{F}(\boldsymbol{x}^{(t,0)})\right\|^2\right] \leq \frac{4\left[\widetilde{F}(\boldsymbol{x}^{(0,0)}) - \widetilde{F}_{\inf}\right]}{\eta\tau_{\text{eff}}T} + \frac{4\eta L\sigma^2 A}{m} + 6\eta^2 L^2 \sigma^2 B + 12\eta^2 L^2 \kappa^2 C$$
(96)

Since
$$\min \mathbb{E}\left[\left\|\nabla \widetilde{F}(\boldsymbol{x}^{(t,0)})\right\|^2\right] \leq \frac{1}{T} \sum_{t=0}^{T-1} \mathbb{E}\left[\left\|\nabla \widetilde{F}(\boldsymbol{x}^{(t,0)})\right\|^2\right]$$
, we have

$$\min_{t\in[T]} \mathbb{E}\left[\left\|\nabla \widetilde{F}(\boldsymbol{x}^{(t,0)})\right\|^2\right] \leq \frac{4\left[\widetilde{F}(\boldsymbol{x}^{(0,0)}) - \widetilde{F}_{\inf}\right]}{\eta\tau_{\text{eff}}T} + \frac{4\eta L\sigma^2 A}{m} + 6\eta^2 L^2 \sigma^2 B + 12\eta^2 L^2 \kappa^2 C.$$
(97)

C.7 Constraint on Local Learning Rate

Here, let us summarize the constraints on local learning rate:

$$\eta L \le \frac{1}{2\tau_{\rm eff}},\tag{98}$$

$$4\eta^{2}L^{2}\max_{i}\{\|\boldsymbol{a}_{i}\|_{1}(\|\boldsymbol{a}_{i}\|_{1}-a_{i,-1})\} \leq \frac{1}{2\beta^{2}+1}.$$
(99)

For the second constraint, we can further tighten it as follows:

$$4\eta^{2}L^{2}\max_{i}\{\|\boldsymbol{a}_{i}\|_{1}(\|\boldsymbol{a}_{i}\|_{1}-a_{i,-1})\} \le 4\eta^{2}L^{2}\max_{i}\|\boldsymbol{a}_{i}\|_{1}^{2} \le \frac{1}{2\beta^{2}+1}$$
(100)

That is,

$$\eta L \le \frac{1}{2} \min\left\{\frac{1}{\max_{i} \|\boldsymbol{a}_{i}\|_{1} \sqrt{2\beta^{2} + 1}}, \frac{1}{\tau_{\text{eff}}}\right\}.$$
(101)

C.8 Further Optimizing the Bound

By setting $\eta = \sqrt{\frac{m}{\overline{\tau}T}}$ where $\overline{\tau} = \frac{1}{m} \sum_{i=1}^{m} \tau_i$, we have $\min_{t \in [T]} \mathbb{E} \left\| \nabla \widetilde{F}(\boldsymbol{x}^{(t,0)}) \right\|^2 \leq \mathcal{O}\left(\frac{\overline{\tau}/\tau_{\text{eff}}}{\sqrt{m\overline{\tau}T}}\right) + \mathcal{O}\left(\frac{A\sigma^2}{\sqrt{m\overline{\tau}T}}\right) + \mathcal{O}\left(\frac{mB\sigma^2}{\overline{\tau}T}\right) + \mathcal{O}\left(\frac{mC\kappa^2}{\overline{\tau}T}\right).$ (102) Here, we complete the proof of Theorem 1.

Proof of Theorem 2: Including Bias in the Error Bound D

Lemma 3. For any model parameter x, the difference between the gradients of F(x) and $\widetilde{F}(x)$ can be bounded as follows:

$$\|\nabla F(\boldsymbol{x}) - \nabla \widetilde{F}(\boldsymbol{x})\|^2 \le \chi^2_{\boldsymbol{p}\|\boldsymbol{w}} \left[(\beta^2 - 1) \|\nabla \widetilde{F}(\boldsymbol{x})\|^2 + \kappa^2 \right]$$
(103)

where $\chi^2_{p\parallel w}$ denotes the chi-square distance between p and w, i.e., $\chi^2_{p\parallel w} = \sum_{i=1}^m (p_i - w_i)^2 / w_i$.

Proof. According to the definition of F(x) and $\widetilde{F}(x)$, we have

$$\nabla F(x) - \nabla \widetilde{F}(x) = \sum_{i=1}^{m} (p_i - w_i) \nabla F_i(x)$$
(104)

$$=\sum_{i=1}^{m} (p_i - w_i) \left(\nabla F_i(\boldsymbol{x}) - \nabla \widetilde{F}(\boldsymbol{x})\right)$$
(105)

$$=\sum_{i=1}^{m} \frac{p_i - w_i}{\sqrt{w_i}} \cdot \sqrt{w_i} \left(\nabla F_i(\boldsymbol{x}) - \nabla \widetilde{F}(\boldsymbol{x})\right).$$
(106)

Applying Cauchy-Schwarz inequality, it follows that

$$\left\|\nabla F(x) - \nabla \widetilde{F}(\boldsymbol{x})\right\|^{2} \leq \left[\sum_{i=1}^{m} \frac{(p_{i} - w_{i})^{2}}{w_{i}}\right] \left[\sum_{i=1}^{m} w_{i} \left\|\nabla F_{i}(x) - \nabla \widetilde{F}(\boldsymbol{x})\right\|^{2}\right]$$
(107)

$$\leq \chi_{\boldsymbol{p} \parallel \boldsymbol{w}}^{2} \left[(\beta^{2} - 1) \left\| \nabla \widetilde{F}(\boldsymbol{x}) \right\|^{2} + \kappa^{2} \right].$$
(108)
Assumption 3.

where the last inequality uses Assumption 3.

Note that

$$\left\|\nabla F(\boldsymbol{x})\right\|^{2} \leq 2\left\|\nabla F(\boldsymbol{x}) - \nabla \widetilde{F}(\boldsymbol{x})\right\|^{2} + 2\left\|\nabla \widetilde{F}(\boldsymbol{x})\right\|^{2}$$
(109)

$$\leq 2 \left[\chi_{\boldsymbol{p} \parallel \boldsymbol{w}}^2 (\beta^2 - 1) + 1 \right] \left\| \nabla \widetilde{F}(\boldsymbol{x}) \right\|^2 + 2 \chi_{\boldsymbol{p} \parallel \boldsymbol{w}}^2 \kappa^2.$$
(110)

As a result, we obtain

$$\min_{t \in [T]} \left\| \nabla F(\boldsymbol{x}^{(t,0)}) \right\|^2 \le \frac{1}{T} \sum_{t=0}^{T-1} \left\| \nabla F(\boldsymbol{x}^{(t,0)}) \right\|^2$$
(111)

$$\leq 2 \left[\chi^2_{\boldsymbol{p} \parallel \boldsymbol{w}} (\beta^2 - 1) + 1 \right] \frac{1}{T} \sum_{t=0}^{T-1} \left\| \nabla \widetilde{F}(\boldsymbol{x}^{(t,0)}) \right\|^2 + 2 \chi^2_{\boldsymbol{p} \parallel \boldsymbol{w}} \kappa^2$$
(112)

$$\leq 2 \left[\chi_{\boldsymbol{p} \parallel \boldsymbol{w}}^2 (\beta^2 - 1) + 1 \right] \epsilon_{\text{opt}} + 2 \chi_{\boldsymbol{p} \parallel \boldsymbol{w}}^2 \kappa^2$$
(113)

where ϵ_{opt} denotes the optimization error.

D.1 Constructing a Lower Bound

In this subsection, we are going to construct a lower bound of $\mathbb{E} \|\nabla F(\boldsymbol{x}^{(t,0)})\|^2$, showing that (10) is tight and the non-vanishing error term in Theorem 2 is not an artifact of our analysis.

Lemma 4. One can manually construct a strongly convex objective function such that FedAvg with heterogeneous local updates cannot converge to its global optimum. In particular, the gradient norm of the objective function does not vanish as learning rate approaches to zero. We have the following lower bound:

$$\lim_{T \to \infty} \mathbb{E} \left\| \nabla F(\boldsymbol{x}^{(T,0)}) \right\|^2 = \Omega(\chi_{\boldsymbol{p} \parallel \boldsymbol{w}}^2 \kappa^2)$$
(114)

where $\chi^2_{p\parallel w}$ denotes the chi-square divergence between weight vectors and κ^2 quantifies the dissimilarities among local objective functions and is defined in Assumption 3.

Proof. Suppose that there are only two clients with local objectives $F_1(x) = \frac{1}{2}(x-a)^2$ and $F_2(x) = \frac{1}{2}(w+a)^2$. The global objective is defined as $F(x) = \frac{1}{2}F_1(x) + \frac{1}{2}F_2(x)$. For any set of weights $w_1, w_2, w_1 + w_2 = 1$, we define the surrogate objective function as $\widetilde{F}(x) = w_1F_1(x) + w_2F_2(x)$. As a consequence, we have

$$\sum_{i=1}^{m} w_i \|\nabla F_i(x) - \nabla \widetilde{F}(x)\|^2$$

= $w_1[(x-a) - [x - (w_1 - w_2)a]]^2 + w_2[(x+a) - [x - (w_1 - w_2)a]]^2$ (115)
= $w_1[2w_2a]^2 + w_2[2w_1a]^2 = 2(w_1 + w_2)(w_1w_2a^2) = 2w_1w_2a^2$ (116)

$$=w_1[2w_2a]^2 + w_2[2w_1a]^2 = 2(w_1 + w_2)(w_1w_2a^2) = 2w_1w_2a^2$$
(116)

Comparing with Assumption 3, we can define $\kappa^2 = 2w_1w_2a^2$ and $\beta^2 = 1$ in this case. Furthermore, according to the derivations in Appendix A, the iterate of FedAvg can be written as follows:

$$\lim_{T \to \infty} x^{(T,0)} = \frac{\tau_1 a - \tau_2 a}{\tau_1 + \tau_2} \quad \text{and} \quad w_1 = \tau_1 / (\tau_1 + \tau_2), w_2 = \tau_2 / (\tau_1 + \tau_2).$$
(117)

As a results, we have

$$\lim_{T \to \infty} \left\| \nabla F(x^{(T,0)}) \right\|^2 = \lim_{T \to \infty} \left[\frac{1}{2} (x^{(T,0)} - a) + \frac{1}{2} (x^{(T,0)} + a) \right]^2$$
(118)

$$=\lim_{T\to\infty} \left[x^{(T,0)}\right]^2 \tag{119}$$

$$\left(\frac{\tau_1 - \tau_2}{\tau_1 + \tau_2}\right)^2 a^2 = \frac{(\tau_2 - \tau_1)^2}{2\tau_1 \tau_2} \kappa^2 = \Omega(\chi^2_{\boldsymbol{p}||\boldsymbol{w}} \kappa^2).$$
(120)

where $\chi^2_{\boldsymbol{p}\parallel\boldsymbol{w}} = \sum_{i=1}^m (p_i - w_i)^2 / w_i = (w_1 - 1/2)^2 / w_1 + (w_2 - 1/2)^2 / w_2 = (\tau_2 - \tau_1)^2 / (2\tau_1 \tau_2).$

E Special Cases of Theorem 1

Here, we provide several instantiations of Theorem 1 and check its consistency with previous results.

E.1 FedAvg

In FedAvg, $\boldsymbol{a}_i = [1, 1, \dots, 1]^\top \in \mathbb{R}^{\tau_i}$, $\|\boldsymbol{a}_i\|_2^2 = \tau_i$, and $\|\boldsymbol{a}_i\|_1 = \tau_i$. In addition, we have $w_i = p_i \tau_i / (\sum_{i=1}^m p_i \tau_i)$. Accordingly, we get the closed-form expressions of the following quantities:

$$\tau_{\text{eff}} = \sum_{i=1}^{m} p_i \tau_i = \mathbb{E}_{\boldsymbol{p}}[\boldsymbol{\tau}], \tag{121}$$

$$A_{\text{FedAvg}} = m\tau_{\text{eff}} \sum_{i=1}^{m} \frac{w_i^2 \|\boldsymbol{a}_i\|_2^2}{\|\boldsymbol{a}_i\|_1^2} = \frac{m\sum_{i=1}^{m} p_i^2 \tau_i}{\sum_{i=1}^{m} p_i \tau_i},$$
(122)

$$B_{\text{FedAvg}} = \sum_{i=1}^{m} w_i \left(\|\boldsymbol{a}_i\|_2^2 - [a_{i,-1}]^2 \right) = \frac{\sum_{i=1}^{m} p_i \tau_i(\tau_i - 1)}{\sum_{i=1}^{m} p_i \tau_i} = \mathbb{E}_{\boldsymbol{p}}[\boldsymbol{\tau}] - 1 + \frac{\operatorname{var}_{\boldsymbol{p}}[\boldsymbol{\tau}]}{\mathbb{E}_{\boldsymbol{p}}[\boldsymbol{\tau}]}, \quad (123)$$

$$C_{\text{FedAvg}} = \max_{i} \{ \|\boldsymbol{a}_{i}\|_{1} (\|\boldsymbol{a}_{i}\|_{1} - a_{i,-1}) \} = \tau_{\max}(\tau_{\max} - 1).$$
(124)

In the case where all clients have the same local dataset size, *i.e.*, $p_i = 1/m$, $\forall i$. It follows that

$$\tau_{\rm eff} = \overline{\tau}, \ A_{\rm FedAvg} = 1, \ B_{\rm FedAvg} = \overline{\tau} - 1 + \frac{\operatorname{var}[\tau]}{\overline{\tau}}, \ C_{\rm FedAvg} = \tau_{\rm max}(\tau_{\rm max} - 1).$$
(125)

Substituting (125) into Theorem 1, we get the convergence guarantee for FedAvg. We formally state it in the following corollary.

Corollary 1 (Convergence of FedAvg). Under the same conditions as Theorem 1, if $p_i = 1/m$, then FedAvg algorithm (vanilla SGD with fixed local learning rate as local solver) will converge to the stationary point of a surrogate objective $\widetilde{F}(\mathbf{x}) = \sum_{i=1}^{m} \tau_i F_i(\mathbf{x}) / \sum_{i=1}^{m} \tau_i$. The optimization error will be bounded as follows:

$$\min_{t\in[T]} \mathbb{E} \left\|\nabla \widetilde{F}(\boldsymbol{x})\right\|^2 \leq \mathcal{O}\left(\frac{1+\sigma^2}{\sqrt{m\overline{\tau}T}}\right) + \mathcal{O}\left(\frac{m\sigma^2(\overline{\tau}-1+\operatorname{var}[\boldsymbol{\tau}]/\overline{\tau})}{\overline{\tau}T}\right) + \mathcal{O}\left(\frac{m\kappa^2\tau_{max}(\tau_{max}-1)}{\overline{\tau}T}\right)$$
(126)

where \mathcal{O} swallows all constants (including L), and $\operatorname{var}[\boldsymbol{\tau}] = \sum_{i=1}^{m} \tau_i^2 / m - \overline{\tau}^2$ denotes the variance of local steps.

Consistent with Previous Results. When all clients perform the same local steps, *i.e.*, $\tau_i = \tau$, then $var[\tau] = 0$ and the above error bound (126) recovers previous results [8, 24, 20]. When $\tau_i = 1$, then FedAvg reduces to fully synchronous SGD and the error bound (126) becomes $1/\sqrt{mT}$, which is the same as standard SGD convergence rate [51].

E.2 FedProx

In FedProx, we have $a_i = [(1 - \alpha)^{\tau_i - 1}, \dots, (1 - \alpha), 1]^{\top} \in \mathbb{R}^{\tau_i}$. Accordingly, the norms of a_i can be written as:

$$\|\boldsymbol{a}_i\|_2^2 = \frac{1 - (1 - \alpha)^{2\tau_i}}{1 - (1 - \alpha)^2}, \ \|\boldsymbol{a}_i\|_1 = \frac{1 - (1 - \alpha)^{\tau_i}}{\alpha}, \ w_i = \frac{p_i [1 - (1 - \alpha)^{\tau_i}]}{\sum_{i=1}^m p_i [1 - (1 - \alpha)^{\tau_i}]}.$$
 (127)

As a consequence, we can derive the closed-form expression of τ_{eff} , A, B, C as follows:

$$\tau_{\rm eff} = \frac{1}{\alpha} \sum_{i=1}^{m} p_i [1 - (1 - \alpha)^{\tau_i}], \tag{128}$$

$$A_{\text{FedProx}} = \frac{m\alpha}{\sum_{i=1}^{m} p_i (1 - (1 - \alpha)^{\tau_i})} \sum_{i=1}^{m} p_i^2 \frac{1 - (1 - \alpha)^{2\tau_i}}{1 - (1 - \alpha)^2},$$
(129)

$$B_{\text{FedProx}} = \sum_{i=1}^{m} \frac{p_i [1 - (1 - \alpha)^{\tau_i}]}{\sum_{i=1}^{m} p_i [1 - (1 - \alpha)^{\tau_i}]} \left[\frac{1 - (1 - \alpha)^{2\tau_i}}{1 - (1 - \alpha)^2} - 1 \right],$$
(130)

$$C_{\text{FedProx}} = \frac{1 - (1 - \alpha)^{\tau_{\text{max}}}}{\alpha} \left(\frac{1 - (1 - \alpha)^{\tau_{\text{max}}}}{\alpha} - 1\right). \tag{131}$$

Substituting A_{FedProx} , B_{FedProx} , C_{FedProx} back into Theorem 1, one can obtain the convergence guarantee for FedProx. Again, it will converge to the stationary points of a surrogate objective due to $w_i \neq p_i$.

Consistency with FedAvg. From the update rule of FedProx, we know that when $\mu = 0$ (or $\alpha = 0$), FedProx is equivalent to FedProx. This can also be validated from the expressions of A_{FedProx} , B_{FedProx} , C_{FedProx} . Using L'Hospital law, it is easy to show that

$$\lim_{\alpha \to 0} A_{\text{FedProx}} = A_{\text{FedAvg}}, \ \lim_{\alpha \to 0} B_{\text{FedProx}} = B_{\text{FedAvg}}, \ \lim_{\alpha \to 0} C_{\text{FedProx}} = C_{\text{FedAvg}}.$$
(132)

Best value of α **in FedProx.** Given the expressions of τ_{eff} and A, B, C, we can further select a best value of α that optimizes the error bound of FedProx, as stated in the following corollary.

Corollary 2. Under the same conditions as Theorem 1 and suppose $p_i = 1/m$ and $\tau_i \gg 1$, then $\alpha = \mathcal{O}(m^{\frac{1}{2}}/\tau^{\frac{1}{2}}T^{\frac{1}{6}}))$ minimizes the optimization error bound of FedProx in terms of converging to the stationary points of the surrogate objective. In particular, we have

$$\min_{t \in [T]} \mathbb{E} \|\nabla \widetilde{F}(\boldsymbol{x})\|^2 \leq \mathcal{O}\left(\frac{1}{\sqrt{m\tau T}}\right) + \mathcal{O}\left(\frac{1}{T^{\frac{2}{3}}}\right)$$
(133)

where \mathcal{O} swallows all other constants. Furthermore, if we define $K = \overline{\tau}T$ the average gradient evaluations at clients and let $\overline{\tau} \leq \mathcal{O}(K^{\frac{1}{4}}m^{-\frac{3}{4}})$ (which is equivalent to $T \geq \mathcal{O}(K^{\frac{3}{4}}m^{\frac{3}{4}})$), then it follows that $\min_{t \in [T]} \mathbb{E} \|\nabla \widetilde{F}(\boldsymbol{x})\|^2 \leq \mathcal{O}(1/\sqrt{mK})$.

Discussion: Corollary 2 shows that there exists a non-zero value of α that optimizes the error upper bound of FedProx. That is to say, FedProx ($\alpha > 0$) is better than FedAvg ($\alpha = 0$) by a constant in terms of error upper bound. However, on the other hand, it is worth noting that the minimal communication rounds of FedProx to achieve $1/\sqrt{mK}$ rate, given by Corollary 2, is exactly the same as FedAvg [24]. In this sense, FedProx has the same convergence rate as FedAvg and cannot further reduce the communication overhead.

Proof. First of all, let us relax the error terms of FedProx. Under the assumption of $\tau_i \gg 1$, the quantities A, B, C can be bounded or approximated as follows:

$$au_{\rm eff} \simeq \frac{1}{lpha},$$
(134)

$$A_{\text{FedProx}} \simeq m\alpha \sum_{i=1}^{m} \frac{p_i^2}{(2-\alpha)\alpha} = \frac{m \sum_{i=1}^{m} p_i^2}{2-\alpha} \le m \sum_{i=1}^{m} p_i^2 = 1,$$
(135)

$$B_{\text{FedProx}} \le \frac{1 - (1 - \alpha)^{2\tau_i}}{1 - (1 - \alpha)^2} - 1 \le \frac{1}{\alpha(2 - \alpha)} \le \frac{1}{\alpha} \le \frac{1}{\alpha^2},$$
(136)

$$C_{\text{FedProx}} \leq \frac{1}{\alpha^2}.$$
 (137)

Accordingly, the error upper bound of FedProx can be rewritten as follows:

$$\min_{t \in [T]} \mathbb{E} \left\| \nabla \widetilde{F}(\boldsymbol{x}) \right\|^2 \leq \mathcal{O}\left(\frac{\alpha \overline{\tau}}{\sqrt{m \overline{\tau} T}}\right) + \mathcal{O}\left(\frac{1}{\sqrt{m \overline{\tau} T}}\right) + \mathcal{O}\left(\frac{m}{\alpha^2 \overline{\tau} T}\right).$$
(138)

In order to optimize the above bound, we can simply take the derivative with respect to α . When the derivative equals to zero, we get

$$\frac{\overline{\tau}}{\sqrt{m\overline{\tau}T}} = \frac{m}{\alpha^3\overline{\tau}T} \implies \alpha = \mathcal{O}\left(\frac{m^{\frac{1}{2}}}{\overline{\tau}^{\frac{1}{2}}T^{\frac{1}{6}}}\right).$$
(139)

Plugging the expression of best α into (138), we have

$$\min_{t \in [T]} \mathbb{E} \left\| \nabla \widetilde{F}(\boldsymbol{x}) \right\|^2 \le \mathcal{O}\left(\frac{1}{\sqrt{m\tau}T}\right) + \mathcal{O}\left(\frac{1}{T^{\frac{2}{3}}}\right) = \mathcal{O}\left(\frac{1}{\sqrt{mK}}\right) + \mathcal{O}\left(\frac{\tau^{\frac{2}{3}}}{K^{\frac{2}{3}}}\right)$$
(140)

where $K = \overline{\tau}T$ denotes the average total gradient steps at clients. In order to let the first term dominates the convergence rate, it requires that

$$\frac{1}{\sqrt{mK}} \ge \frac{\overline{\tau}^{\frac{2}{3}}}{K^{\frac{2}{3}}} \implies \overline{\tau} \le \mathcal{O}\left(K^{\frac{1}{4}}m^{-\frac{3}{4}}\right).$$
(141)

As a results, the total communication rounds $T = K/\overline{\tau}$ should be greater than $\mathcal{O}(K^{\frac{3}{4}}m^{\frac{3}{4}})$.

F Proof of Theorem 3

In the case of FedNova, the aggregated weights w_i equals to p_i . Therefore, the surrogate objective $\widetilde{F}(\boldsymbol{x}) = \sum_{i=1}^{m} w_i F_i(\boldsymbol{x})$ is the same as the original objective function $F(\boldsymbol{x}) = \sum_{i=1}^{m} p_i F_i(\boldsymbol{x})$. We can directly reuse the intermediate results in the proof of Theorem 1. According to (91), we have $\mathbb{E}[F(\boldsymbol{x}^{(t+1,0)})] - F(\boldsymbol{x}^{(t,0)}) < 1 \|_{\nabla F(\boldsymbol{x}^{(t,0)})}\|^2 + \eta L \sigma^2 A^{(t)} + 3 r^2 L^2 \sigma^2 P_i(t) + 2r^2 L^2 r^2 C_i(t)$

$$\frac{\mathbb{E}[F(\boldsymbol{x}^{(t+1,0)})] - F(\boldsymbol{x}^{(t,0)})}{\eta \tau_{\text{eff}}} \le -\frac{1}{4} \left\| \nabla F(\boldsymbol{x}^{(t,0)}) \right\|^2 + \frac{\eta L \sigma^2 A^{(t)}}{m} + \frac{3}{2} \eta^2 L^2 \sigma^2 B^{(t)} + 3\eta^2 L^2 \kappa^2 C^{(t)}$$
(142)

where quantities $A^{(t)}, B^{(t)}, C^{(t)}$ are defined as follows:

$$A^{(t)} = m\tau_{\text{eff}} \sum_{i=1}^{m} \frac{w_i^2 \left\| \boldsymbol{a}_i^{(t)} \right\|_2^2}{\left\| \boldsymbol{a}_i^{(t)} \right\|_1^2},$$
(143)

$$B^{(t)} = \sum_{i=1}^{m} p_i \left(\left\| \boldsymbol{a}_i^{(t)} \right\|_2^2 - [a_{i,-1}^{(t)}]^2 \right),$$
(144)

$$C^{(t)} = \max_{i} \left\{ \left\| \boldsymbol{a}_{i}^{(t)} \right\|_{1} \left(\left\| \boldsymbol{a}_{i}^{(t)} \right\|_{1} - a_{i,-1}^{(t)} \right) \right\}.$$
(145)

Taking the total expectation and averaging over all rounds, it follows that

$$\frac{\mathbb{E}[F(\boldsymbol{x}^{(T,0)})] - F(\boldsymbol{x}^{(0,0)})}{\eta \tau_{\text{eff}} T} \leq -\frac{1}{4T} \sum_{t=0}^{T-1} \mathbb{E} \left\| \nabla F(\boldsymbol{x}^{(t,0)}) \right\|^2 + \frac{\eta L \sigma^2 \widetilde{A}}{m} + \frac{3}{2} \eta^2 L^2 \sigma^2 \widetilde{B} + 3\eta^2 L^2 \kappa^2 \widetilde{C}$$
(146)

where $\widetilde{A} = \sum_{t=0}^{T-1} A^{(t)}/T$, $\widetilde{B} = \sum_{t=0}^{T-1} B^{(t)}/T$, and $\widetilde{C} = \sum_{t=0}^{T-1} C^{(t)}/T$. After minor rearranging, we have

$$\frac{1}{T} \sum_{t=0}^{T-1} \mathbb{E} \left[\left\| \nabla F(\boldsymbol{x}^{(t,0)}) \right\|^2 \right] \le \frac{4 \left[F(\boldsymbol{x}^{(0,0)}) - F_{\inf} \right]}{\eta \tau_{\inf} T} + \frac{4\eta L \sigma^2 \widetilde{A}}{m} + 6\eta^2 L^2 \sigma^2 \widetilde{B} + 12\eta^2 L^2 \kappa^2 \widetilde{C}.$$
(147)

Bt setting $\eta = \sqrt{\frac{m}{\tilde{\tau}T}}$ where $\tilde{\tau} = \sum_{t=0}^{T-1} \overline{\tau}^{(t)}/T$, the above upper bound can be further optimized as follows:

$$\min_{t\in[T]} \mathbb{E}\left[\left\|\nabla F(\boldsymbol{x}^{(t,0)})\right\|^{2}\right] \leq \frac{1}{T} \sum_{t=0}^{T-1} \mathbb{E}\left[\left\|\nabla F(\boldsymbol{x}^{(t,0)})\right\|^{2}\right] \tag{148}$$

$$4\widetilde{r}/\tau = \left[F(\boldsymbol{x}^{(0,0)}) - F_{t-1}\right] - 4L - 2\widetilde{A} - 6mL^{2} - 2\widetilde{R} - 12mL^{2} - 2\widetilde{C}\right]$$

$$\leq \frac{4\tau/\tau_{\rm eff} \cdot [F(\boldsymbol{x}^{(3,0)}) - F_{\rm inf}]}{\sqrt{m\tilde{\tau}T}} + \frac{4L\sigma^2 A}{\sqrt{m\tilde{\tau}T}} + \frac{6mL^2\sigma^2 B}{\tilde{\tau}T} + \frac{12mL^2\kappa^2 C}{\tilde{\tau}T}$$
(149)
$$= \mathcal{O}\left(\frac{\tilde{\tau}/\tau_{\rm eff}}{\sqrt{m\tilde{\tau}T}}\right) + \mathcal{O}\left(\frac{\tilde{A}\sigma^2}{\sqrt{m\tilde{\tau}T}}\right) + \mathcal{O}\left(\frac{m\tilde{B}\sigma^2}{\tilde{\tau}T}\right) + \mathcal{O}\left(\frac{m\tilde{C}\kappa^2}{\tilde{\tau}T}\right).$$
(150)

Here, we complete the proof of Theorem 3.

Moreover, it is worth mentioning the constraints on the local learning rate. Recall that, at the t-th round, we have the following constraint:

$$\eta L \le \frac{1}{2} \min\left\{ \frac{1}{\max_{i} \left\| \boldsymbol{a}_{i}^{(t)} \right\|_{1} \sqrt{2\beta^{2} + 1}}, \frac{1}{\tau_{\text{eff}}} \right\}.$$
(151)

In order to guarantee the convergence, the above inequality should hold in every round. That is to say,

$$\eta L \le \frac{1}{2} \min \left\{ \frac{1}{\max_{i \in [m], t \in [T]} \left\| \boldsymbol{a}_i^{(t)} \right\|_1 \sqrt{2\beta^2 + 1}}, \frac{1}{\tau_{\text{eff}}} \right\}.$$
(152)

G Extension: Incorporating Client Sampling

In this section, we extend the convergence guarantee of FedNova to the case of client sampling. Following previous works [38, 12, 20, 15], we assume the sampling scheme guarantees that the update rule (12) hold in expectation. This can be achieved by sampling with replacement from $\{1, 2, \ldots, m\}$ with probabilities $\{p_i\}$, and averaging local updates from selected clients with equal weights. Specifically, we have

$$\boldsymbol{x}^{(t+1,0)} - \boldsymbol{x}^{(t,0)} = -\tau_{\text{eff}} \sum_{j=1}^{q} \frac{1}{q} \cdot \eta \boldsymbol{d}_{l_{j}}^{(t)} \quad \text{where } \boldsymbol{d}_{l_{j}}^{(t)} = \boldsymbol{G}_{l_{j}}^{(t)} \boldsymbol{a}_{l_{j}} / \|\boldsymbol{a}_{l_{j}}\|_{1}$$
(153)

where q is the number of selected clients per round, and l_j is a random index sampled from $\{1, 2, \dots, m\}$ satisfying $\mathbb{P}(l_j = i) = p_i$. Recall that $p_i = n_i/n$ is the relative sample size at client *i*. For the ease of presentation, let a_i to be fixed across rounds. One can directly validate that

$$\mathbb{E}_{S}\left[\frac{1}{q}\sum_{j=1}^{q}\boldsymbol{d}_{l_{j}}^{(t)}\right] = \frac{1}{q}\sum_{j=1}^{q}\mathbb{E}_{S}\left[\boldsymbol{d}_{l_{j}}^{(t)}\right] = \mathbb{E}_{S}\left[\boldsymbol{d}_{l_{j}}^{(t)}\right] = \sum_{i=1}^{m}p_{i}\boldsymbol{d}_{i}^{(t)}$$
(154)

where \mathbb{E}_S represents the expectation over random indices at current round.

Corollary 3. Under the same condition as Theorem 1, suppose at each round, the server randomly selects $q(\leq m)$ clients with replacement to perform local computation. The probability of choosing the *i*-th client is $p_i = n_i/n$. In this case, FedNova will converge to the stationary points of the global objective $F(\mathbf{x})$. If we set $\eta = \sqrt{q/\tilde{\tau}T}$ where $\tilde{\tau}$ is the average local updates across all rounds, then the expected gradient norm is bounded as follows:

$$\min_{t \in [T]} \mathbb{E} \left\| \nabla F(\boldsymbol{x}^{(t,0)}) \right\|^2 \leq \mathcal{O}\left(\frac{\widetilde{\tau}/\tau_{eff}}{\sqrt{q\widetilde{\tau}T}}\right) + \mathcal{O}\left(\frac{\tau_{eff}/\widetilde{\tau}}{\sqrt{q\widetilde{\tau}T}}\right) + \mathcal{O}\left(\frac{q(B+C)}{\widetilde{\tau}T}\right)$$
(155)

where \mathcal{O} swallows all other constants (including L, σ^2, κ^2).

Proof. According to the Lipschitz-smooth assumption, it follows that

$$\mathbb{E}\left[F(\boldsymbol{x}^{(t+1,0)})\right] - F(\boldsymbol{x}^{(t,0)}) \leq -\tau_{\text{eff}}\eta \underbrace{\mathbb{E}\left[\left\langle \nabla F(\boldsymbol{x}^{(t,0)}), \sum_{j=1}^{q} \frac{\boldsymbol{d}_{l_{j}}^{(t)}}{q}\right\rangle\right]}_{T_{3}} + \frac{\tau_{\text{eff}}^{2}\eta^{2}L}{2} \underbrace{\mathbb{E}\left[\left\|\sum_{j=1}^{q} \frac{\boldsymbol{d}_{l_{j}}^{(t)}}{q}\right\|^{2}\right]}_{T_{4}}_{T_{4}}$$
(156)

where the expectation is taken over randomly selected indices $\{l_j\}$ as well as mini-batches $\xi_i^{(t,k)}, \forall i \in \{1, 2, ..., m\}, k \in \{0, 1, ..., \tau_i - 1\}.$

For the first term in (156), we can first take the expectation over indices and obtain

$$T_{3} = \mathbb{E}\left[\left\langle \nabla F(\boldsymbol{x}^{(t,0)}), \mathbb{E}_{S}\left[\sum_{j=1}^{q} \frac{\boldsymbol{d}_{l_{j}}^{(t)}}{q}\right]\right\rangle\right]$$
(157)

$$= \mathbb{E}\left[\left\langle \nabla F(\boldsymbol{x}^{(t,0)}), \sum_{i=1}^{m} p_i \boldsymbol{d}_i^{(t)} \right\rangle\right].$$
(158)

This term is exactly the same as the first term in (49). We can directly reuse previous results in the proof of Theorem 1. Comparing with (56), we have

$$T_{3} = \frac{1}{2} \left\| \nabla F(\boldsymbol{x}^{(t)}) \right\|^{2} + \frac{1}{2} \mathbb{E} \left[\left\| \sum_{i=1}^{m} p_{i} \boldsymbol{h}_{i}^{(t)} \right\|^{2} \right] - \frac{1}{2} \mathbb{E} \left[\left\| \nabla F(\boldsymbol{x}^{(t,0)}) - \sum_{i=1}^{m} p_{i} \boldsymbol{h}_{i}^{(t)} \right\|^{2} \right]$$
(159)

$$\geq \frac{1}{2} \left\| \nabla F(\boldsymbol{x}^{(t)}) \right\|^{2} + \frac{1}{2} \mathbb{E} \left[\left\| \sum_{i=1}^{m} p_{i} \boldsymbol{h}_{i}^{(t)} \right\|^{2} \right] - \frac{1}{2} \sum_{i=1}^{m} p_{i} \mathbb{E} \left[\left\| \nabla F_{i}(\boldsymbol{x}^{(t,0)}) - \boldsymbol{h}_{i}^{(t)} \right\|^{2} \right].$$
(160)

For the second term in (156),

$$T_{4} \leq 2\mathbb{E}\left[\left\|\frac{1}{q}\sum_{j=1}^{q}(\boldsymbol{d}_{l_{j}}^{(t)}-\boldsymbol{h}_{l_{J}}^{(t)})\right\|^{2}\right] + 2\mathbb{E}\left[\left\|\frac{1}{q}\sum_{j=1}^{q}\boldsymbol{h}_{l_{j}}^{(t)}\right\|^{2}\right]$$
(161)

$$= \frac{1}{q} \sum_{i=1}^{m} p_{i} \mathbb{E} \left[\left\| \boldsymbol{d}_{i}^{(t)} - \boldsymbol{h}_{i}^{(t)} \right\|^{2} \right] + 2 \mathbb{E} \left[\left\| \frac{1}{q} \sum_{j=1}^{q} \boldsymbol{h}_{l_{j}}^{(t)} \right\|^{2} \right]$$
(162)

$$\leq \frac{2\sigma^2}{q} \sum_{i=1}^m p_i \frac{\|\boldsymbol{a}_i\|_2^2}{\|\boldsymbol{a}_i\|_1^2} + 2\mathbb{E}\left[\left\| \frac{1}{q} \sum_{j=1}^q \boldsymbol{h}_{l_j}^{(t)} \right\|^2 \right]$$
(163)

$$\leq \frac{2\sigma^{2}}{q} \sum_{i=1}^{m} p_{i} \frac{\|\boldsymbol{a}_{i}\|_{2}^{2}}{\|\boldsymbol{a}_{i}\|_{1}^{2}} + 6 \sum_{i=1}^{m} p_{i} \mathbb{E}\left[\left\|\nabla F_{i}(\boldsymbol{x}^{(t,0)}) - \boldsymbol{h}_{i}^{(t)}\right\|^{2}\right] + \frac{6}{q} \left(\beta^{2} \|\nabla F(\boldsymbol{x}^{(t,0)})\|^{2} + \kappa^{2}\right) \\ + 6 \left\|\nabla F(\boldsymbol{x}^{(t,0)})\right\|^{2}$$
(164)

where the last inequality comes from Lemma 5, stated below.

Lemma 5. Suppose we are given $z_1, z_2, ..., z_m, x \in \mathbb{R}^d$ and let $l_1, l_2, ..., l_q$ be i.i.d. sampled from a multinomial distribution \mathcal{D} supported on $\{1, 2, ..., m\}$ satisfying $\mathbb{P}(l = i) = p_i$ and $\sum_{i=1}^m p_i = 1$. We have

$$\mathbb{E}\left[\frac{1}{q}\sum_{j=1}^{q} \boldsymbol{z}_{l_j}\right] = \sum_{i=1}^{m} p_i \boldsymbol{z}_i,\tag{165}$$

$$\mathbb{E}\left[\|\frac{1}{q}\sum_{j=1}^{q}\boldsymbol{z}_{l_{j}}\|^{2}\right] \leq 3\sum_{i=1}^{m}p_{i}\|\boldsymbol{z}_{i}-\nabla F_{i}(\boldsymbol{x})\|^{2}+3\|\nabla F(\boldsymbol{x})\|^{2}+\frac{3}{q}\left(\beta^{2}\|\nabla F(\boldsymbol{x})\|^{2}+\kappa^{2}\right).$$
 (166)

Proof. First, we have

$$\mathbb{E}[\|\frac{1}{q}\sum_{j=1}^{q} \boldsymbol{z}_{l_{j}}\|^{2}] = \mathbb{E}\left[\left\|\left(\frac{1}{q}\sum_{j=1}^{q} \boldsymbol{z}_{l_{j}} - \frac{1}{q}\sum_{j=1}^{q} \nabla F_{l_{j}}(\boldsymbol{x})\right) + \left(\frac{1}{q}\sum_{j=1}^{q} \nabla F_{l_{j}}(\boldsymbol{x}) - \nabla F(\boldsymbol{x})\right) + \nabla F(\boldsymbol{x})\right\|^{2}\right] \quad (167) \le 3\mathbb{E}[\|\frac{1}{q}\sum_{j=1}^{q} \boldsymbol{z}_{l_{j}} - \frac{1}{q}\sum_{j=1}^{q} \nabla F_{l_{j}}(\boldsymbol{x})\|^{2}] + 3\mathbb{E}[\|\frac{1}{q}\sum_{j=1}^{q} \nabla F_{l_{j}}(\boldsymbol{x}) - \nabla F(\boldsymbol{x})\|^{2}] + 3\|\nabla F(\boldsymbol{x})\|^{2}.$$

$$(168)$$

For the first term, by Cauchy-Schwarz inequality, we have

$$\mathbb{E}[\|\frac{1}{q}\sum_{j=1}^{q} \boldsymbol{z}_{l_{j}} - \frac{1}{q}\sum_{j=1}^{q} \nabla F_{l_{j}}(\boldsymbol{x})\|^{2}] \leq \frac{1}{q}\sum_{j=1}^{q} \mathbb{E}_{l_{j}\sim\mathcal{D}}[\|\boldsymbol{z}_{l_{j}} - \nabla F_{l_{j}}(\boldsymbol{x})\|^{2}] = \sum_{i=1}^{m} p_{i}\|\boldsymbol{z}_{i} - \nabla F_{i}(\boldsymbol{x})\|^{2}.$$
(169)

The second term can be bounded as following

$$\mathbb{E}[\|\frac{1}{q}\sum_{j=1}^{q}\nabla F_{l_j}(\boldsymbol{x}) - \nabla F(\boldsymbol{x})\|^2] = \frac{1}{q}\mathbb{E}_{l_j \sim \mathcal{D}}[\|\nabla F_{l_j}(\boldsymbol{x}) - \nabla F(\boldsymbol{x})\|^2]$$
(170)

$$= \frac{1}{q} \sum_{i=1}^{m} p_i \|\nabla F_i(\boldsymbol{x}) - \nabla F(\boldsymbol{x})\|^2$$
(171)

$$\leq \frac{1}{q} \left[(\beta^2 - 1) \| \nabla F(\boldsymbol{x}) \|^2 + \kappa^2 \right].$$
(172)

where the first identity follows from $\mathbb{E}_{i \sim \mathcal{D}}[F_i(x)] = \nabla F(x)$ and the independence between l_1, \ldots, l_q , and the last inequality is a direct application of Assumption 3.

Substituting (169) and (170) into (167) completes the proof.

(174)

When
$$\eta L \leq 1/(2\tau_{\text{eff}})$$
 and $6\tau_{\text{eff}}\eta L + 6\tau_{\text{eff}}\eta L\beta^2/q \leq \frac{1}{2}$, it follows that

$$\frac{\mathbb{E}\left[F(\boldsymbol{x}^{(t+1,0)})\right] - F(\boldsymbol{x}^{(t,0)})}{\eta\tau_{\text{eff}}} \leq -\frac{1}{4} \left\|\nabla F(\boldsymbol{x}^{(t,0)})\right\|^2 + \frac{\tau_{\text{eff}}\eta L\sigma^2}{q} \sum_{i=1}^m p_i \frac{\|\boldsymbol{a}_i\|_2^2}{\|\boldsymbol{a}_i\|_1^2} + \frac{3}{2} \sum_{i=1}^m p_i \mathbb{E}\left[\left\|\nabla F_i(\boldsymbol{x}^{(t,0)}) - \boldsymbol{h}_i^{(t)}\right\|^2\right] + \frac{3\tau_{\text{eff}}\eta L\kappa^2}{q}.$$
(175)

Recall that the third term in (175) can be bounded as follows (see (87)):

$$\frac{1}{2}\sum_{i=1}^{m} p_{i}\mathbb{E}\left[\left\|\nabla F_{i}(\boldsymbol{x}^{(t,0)}) - \boldsymbol{h}_{i}^{(t)}\right\|^{2}\right] \leq \frac{\eta^{2}L^{2}\sigma^{2}}{1 - D}\sum_{i=1}^{m} p_{i}\left(\left\|\boldsymbol{a}_{i}\right\|_{2}^{2} - [a_{i,-1}]^{2}\right) + \frac{D\beta^{2}}{2(1 - D)}\left\|\nabla F(\boldsymbol{x}^{(t,0)})\right\|^{2} + \frac{D\kappa^{2}}{2(1 - D)}$$
(176)

where $D = 4\eta^2 L^2 \max_i \{ \|\boldsymbol{a}_i\|_1 (\|\boldsymbol{a}_i\|_1 - a_{i,-1}) \} < 1$. If $D \leq \frac{1}{12\beta^2+1}$, then it follows that $\frac{1}{1-D} \leq 1 + \frac{1}{12\beta^2} \leq 2$ and $\frac{3D\beta^2}{1-D} \leq \frac{1}{4}$. These facts can help us further simplify inequality (176). One can obtain

$$\frac{3}{2} \sum_{i=1}^{m} p_{i} \mathbb{E} \left[\left\| \nabla F_{i}(\boldsymbol{x}^{(t,0)}) - \boldsymbol{h}_{i}^{(t)} \right\|^{2} \right] \leq 6\eta^{2} L^{2} \sigma^{2} \sum_{i=1}^{m} p_{i} \left(\|\boldsymbol{a}_{i}\|_{2}^{2} - [a_{i,-1}]^{2} \right) + \frac{1}{8} \left\| \nabla F(\boldsymbol{x}^{(t,0)}) \right\|^{2} + 12\eta^{2} L^{2} \kappa^{2} \max_{i} \{ \|\boldsymbol{a}_{i}\|_{1} \left(\|\boldsymbol{a}_{i}\|_{1}^{2} - a_{i,-1} \right) \right)$$
(177)

$$= 6\eta^{2}L^{2}\sigma^{2}B + \frac{1}{8} \left\|\nabla F(\boldsymbol{x}^{(t,0)})\right\|^{2} + 12\eta^{2}L^{2}\kappa^{2}C \qquad (178)$$

Substituting (178) into (175), we have

$$\frac{\mathbb{E}\left[F(\boldsymbol{x}^{(t+1,0)})\right] - F(\boldsymbol{x}^{(t,0)})}{\eta\tau_{\text{eff}}} \leq -\frac{1}{8} \left\|\nabla F(\boldsymbol{x}^{(t,0)})\right\|^{2} + \frac{\tau_{\text{eff}}\eta L\sigma^{2}}{q} \sum_{i=1}^{m} p_{i} \frac{\|\boldsymbol{a}_{i}\|_{2}^{2}}{\|\boldsymbol{a}_{i}\|_{1}^{2}} + \frac{3\tau_{\text{eff}}\eta L\kappa^{2}}{q} + 6\eta^{2}L^{2}\sigma^{2}B + 12\eta^{2}L^{2}\kappa^{2}C \qquad (179)$$
$$\leq -\frac{1}{8} \left\|\nabla F(\boldsymbol{x}^{(t,0)})\right\|^{2} + \frac{\tau_{\text{eff}}\eta L\sigma^{2}}{q} + \frac{3\tau_{\text{eff}}\eta L\kappa^{2}}{q} + 6\eta^{2}L^{2}\sigma^{2}B + 12\eta^{2}L^{2}\kappa^{2}C \qquad (180)$$

where the last inequality uses the fact that $\|a\|_2 \le \|a\|_1$, for any vector a. Taking the total expectation and averaging all rounds, one can obtain

$$\frac{\mathbb{E}\left[F(\boldsymbol{x}^{(T,0)})\right] - F(\boldsymbol{x}^{(0,0)})}{\eta \tau_{\text{eff}} T} \leq -\frac{1}{8T} \sum_{t=0}^{T-1} \mathbb{E}\left[\left\|\nabla F(\boldsymbol{x}^{(t,0)})\right\|^{2}\right] + \frac{\tau_{\text{eff}} \eta L(\sigma^{2} + 3\kappa^{2})}{q} + 6\eta^{2} L^{2} \sigma^{2} B + 12\eta^{2} L^{2} \kappa^{2} C.$$
(181)

After minor rearranging, the above inequality is equivalent to

$$\frac{1}{T} \sum_{t=0}^{T-1} \mathbb{E} \left[\left\| \nabla F(\boldsymbol{x}^{(t,0)}) \right\|^{2} \right] \\
\leq \frac{8 \left[F(\boldsymbol{x}^{(0,0)}) - F_{\inf} \right]}{\eta \tau_{\text{eff}} T} + \frac{8 \tau_{\text{eff}} \eta L(\sigma^{2} + 3\kappa^{2})}{q} + 48 \eta^{2} L^{2} \sigma^{2} B + 96 \eta^{2} L^{2} \kappa^{2} C. \quad (182)$$

If we set the learning rate to be small enough, *i.e.*, $\eta = \sqrt{\frac{q}{\tilde{\tau}T}}$ where $\tilde{\tau} = \sum_{t=0}^{T-1} \overline{\tau}/T$, then we get

$$\frac{1}{T} \sum_{t=0}^{T-1} \mathbb{E}\left[\left\| \nabla F(\boldsymbol{x}^{(t,0)}) \right\|^2 \right] \leq \mathcal{O}\left(\frac{\tilde{\tau}/\tau_{\text{eff}}}{\sqrt{q\tilde{\tau}T}}\right) + \mathcal{O}\left(\frac{\tau_{\text{eff}}/\tilde{\tau}}{\sqrt{q\tilde{\tau}T}}\right) + \mathcal{O}\left(\frac{q(B+C)}{\tilde{\tau}T}\right)$$
(183)
 \mathcal{O} swallows all other constants.

where \mathcal{O} swallows all other constants.

H Pseudo-code of FedNova

Here we provide a pseudo-code of FedNova (see Algorithm 1) as a general algorithmic framework. Then, as an example, we show the pseudo-code of a special case of FedNova, where the local solver is specified as momentum SGD with cross-client variance reduction [21, 20] (see Algorithm 2). Note that when the server updates the global model, we set τ_{eff} to be the same as FedAvg, *i.e.*, $\tau_{\text{eff}} = \sum_{i \in S_t} p_i ||a_i^{(t)}||_1$ where S_t denotes the randomly selected subset of clients. Alternatively, the server can also choose other values of τ_{eff} .

Algorithm 1: FedNova Framework

Input: Client learning rate η ; Client momentum factor ρ .1for $t \in \{0, 1, \dots, T-1\}$ do2Randomly sample a subset of clients S_t 3Communication: Broadcast global model $x^{(t,0)}$ to selected clients4Clients perform local updates5Communication: Receive $||a_i^{(t)}||_1$ and $d_i^{(t)}$ from clients6Update global model: $x^{(t+1,0)} = x^{(t,0)} - \frac{\sum_{i \in S_t} p_i ||a_i^{(t)}||_1}{\sum_{i \in S_t} p_i} \sum_{i \in S_t} \frac{\eta p_i d_i^{(t)}}{\sum_{i \in S_t} p_i}$ 7end

Algorithm 2: FedNova with Client-side Momentum SGD + Cross-client Variance Reduction **Input:** Client learning rate η ; Client momentum factor ρ . 1 for $t \in \{0, 1, \dots, T-1\}$ at cleint *i* in parallel do Zero client optimizer buffers $\boldsymbol{u}_i^{(t,0)} = 0$ 2 **Communication:** Receive $\boldsymbol{x}^{(t,0)} = \boldsymbol{x}^{(t-1,0)} - (\sum_{i=1}^{m} p_i a_i) \eta \sum_{i=1}^{m} p_i \boldsymbol{d}_i^{(t-1)}$ from server 3 **Communication:** Receive $\sum_{i=1}^{m} p_i d_i^{(t-1)}$ from server Update gradient correction term: $c_i^{(t)} = -d_i^{(t-1)} + \sum_{i=1}^{m} p_i d_i^{(t-1)}$ 4 5 for $k \in \{0, 1, \dots, \tau_i - 1\}$ do 6 Compute: $\tilde{g}_i(\boldsymbol{x}^{(t,k)}) = g_i(\boldsymbol{x}^{(t,k)}) + \boldsymbol{c}_i^{(t)}$ 7 Update momentum buffer: $\boldsymbol{u}_{i}^{(t,k)} = \rho \boldsymbol{u}_{i}^{(t,k-1)} + \tilde{g}_{i}(\boldsymbol{x}^{(t,k)})$ Update local model: $\boldsymbol{x}_{i}^{(t,k)} = \boldsymbol{x}_{i}^{(t,k-1)} - \eta \boldsymbol{u}_{i}^{(t,k)}$ 8 9 end 10 Compute: $a_i = [\tau_i - \rho(1 - \rho^{\tau_i})/(1 - \rho)]/(1 - \rho)$ 11 Compute normalized gradient: $d_i^{(t)} = (\boldsymbol{x}^{(t,0)} - \boldsymbol{x}^{(t,\tau_i)})/(\eta a_i)$ 12 **Communication:** Send $p_i a_i$ and $p_i d_i^{(t)}$ to the server 13 14 end

I More Experiments Details

Platform. All experiments in this paper are conducted on a cluster of 16 machines, each of which is equipped with one NVIDIA TitanX GPU. The machines communicate (*i.e.*, transfer model parameters) with each other via Ethernet. We treat each machine as one client in the federated learning setting. The algorithms are implemented by PyTorch. We run each experiments for 3 times with different random seeds.

Hyper-parameter Choices. On non-IID CIFAR10 dataset, we fix the mini-batch size per client as 32. When clients use momentum SGD as the local solver, the momentum factor is 0.9; when clients use proximal SGD, the proximal parameter μ is selected from $\{0.0005, 0.001, 0.005, 0.01\}$. It turns out that when $E_i = 2$, $\mu = 0.005$ is the best and when $E_i(t) \sim \mathcal{U}(2, 5)$, $\mu = 0.001$ is the best. The client learning rate η is tuned from $\{0.005, 0.01, 0.02, 0.05, 0.08\}$ for FedAvg with each local solver separately. When using the same local solver, FedNova uses the same client learning rate as FedAvg.

Specifically, if the local solver is momentum SGD, then we set $\eta = 0.02$. In other cases, $\eta = 0.05$ consistently performs the best. On the synthetic dataset, the mini-batch size per client is 20 and the client learning rate is 0.02.

Training Curves on Non-IID CIFAR10. The training curves of FedAvg and FedNova are presented in Figure 7. Observe that FedNova (red curve) outperforms FedAvg (blue curve) by a large margin. FedNova only requires about half of the total rounds to achieve the same test accuracy as FedAvg. Besides, note that in [55], the test accuracy of FedAvg is higher than ours. This is because the authors of [55] let clients to perform 20 local epochs per round, which is 10 times more than our setting. In [55], after 100 communication rounds, FedAvg equivalently runs $100 \times 20 = 2000$ epochs.

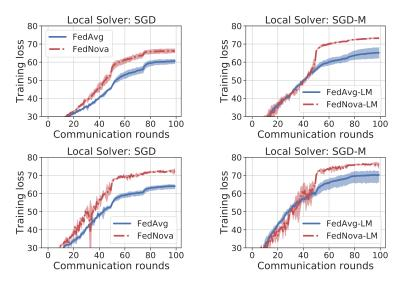


Figure 7: Training curves on non-IID partitioned CIFAR10 dataset. In these curves, the only difference between FedAvg and FedNova is the weights when aggregating normalized gradients. 'LM' represents for local momentum. *First row*: All clients perform $E_i = 2$ local epochs; *Second row*: All clients perform random and time-varying local epochs $E_i(t) \sim U(2, 5)$.

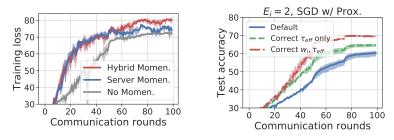


Figure 8: *Left*: Comparison of different momentum schemes in FedNova. 'Hybrid momentum' corresponds to the combination of server momentum and client momentum. *Right*: How FedNova-prox outperform vanilla FedProx (blue curve). By setting $\tau_{\text{eff}} = \sum_{i=1}^{m} p_i \tau_i$ instead of its default value, the accuracy of FedProx can be improved by 5% (see the green curve). By further correcting the aggregated weights, FedNova-prox (red curves) achieves around 10% higher accuracy than FedProx.