Failure Modes of Variational Autoencoders and Their Effects on Downstream Tasks

Yaniv Yacoby Weiwei Pan Finale Doshi-Velez John A. Paulson School of Fi YANIVYACOBY@G.HARVARD.EDU WEIWEIPAN@G.HARVARD.EDU FINALE@SEAS.HARVARD.EDU

Finale Doshi-Velez John A. Paulson School of Engineering and Applied Sciences Harvard University Cambridge, MA 02138, USA

Abstract

Variational Auto-encoders (VAEs) are deep generative latent variable models that are widely used for a number of downstream tasks. While it has been demonstrated that VAE training can suffer from a number of pathologies, existing literature lacks characterizations of exactly *when* these pathologies occur and *how* they impact downstream task performance. In this paper, we concretely characterize conditions under which VAE training exhibits pathologies and connect these failure modes to undesirable effects on specific downstream tasks, such as learning compressed and disentangled representations, adversarial robustness, and semi-supervised learning.

Keywords: Variational Autoencoder, Variational Inference, Approximate Inference, Latent Variable Models

1. Introduction

Variational Auto-encoders (VAEs) are deep generative latent variable models that transform simple distributions over a latent space to model complex data distributions (Kingma and Welling, 2013). They have been used for a wide range of downstream tasks, including, generating realistic-looking synthetic data (e.g Pu et al. (2016)), learning compressed representations (e.g., Alemi et al. (2018)), adversarial defense using de-noising (Ghosh et al., 2019), and, when expert knowledge is available, generating counter-factual data using weak or semi-supervision (e.g., Kingma et al. (2014); Siddharth et al. (2017); Klys et al. (2018a)). Variational auto-encoders are widely used by practitioners due to the ease of their implementation and simplicity of their training. In particular, the common choice of mean-field Gaussian (MFG) approximate posteriors for VAEs (MFG-VAE) results in an inference procedure that is straightforward to implement and stable in training.

Unfortunately, a growing body of work has demonstrated that MFG-VAEs suffer from a variety of pathologies, including learning un-informative latent codes (e.g. van den Oord et al. (2017); Kim et al. (2018)) and unrealistic data distributions (e.g., Tomczak and Welling

(2018)). When the data consists of images or text, rather than evaluating the model based on metrics alone, we often rely on "gut checks" to make sure that the quality of the latent representations the model learns and the synthetic data (as well as counterfactual data) generated by the model is high (e.g., by reading generated text / inspecting generated images visually (Chen et al., 2018; Klys et al., 2018a)). However, as VAEs are increasingly being used in applications where the data is numeric, e.g., in medical or financial domains (Pfohl et al., 2019), these intuitive qualitative checks no longer apply. For example, in many medical applications, the original data features themselves (e.g., biometric reading) are difficult to analyze by human experts in raw form. In these cases, in which the application touches human lives and potential model errors are particularly consequential, we need to have a clear understanding of the failure modes of our models as well as the potential negative consequences on downstream tasks.

Recent work (Yacoby et al., 2020; Stühmer et al., 2020) attributes a number of the pathologies of MFG-VAEs to properties of the training objective: the objective may compromise learning a good generative model in order to learn a good inference model – or in other words, the inference model "over-regularizes" the generative model. While this pathology has been noted in literature (Burda et al., 2016; Zhao et al., 2017; Cremer et al., 2018), no prior work characterizes *conditions* under which the MFG-VAE objective compromises learning a good generative model in order to learn a good inference model; moreover, no prior work relates MFG-VAE pathologies with the performance on *downstream tasks*. Rather, existing literature focuses on mitigating the regularizing effect of the inference model on the VAE generative model by using richer variational families (e.g., Kingma et al. (2016); Nowozin (2018): Luo et al. (2020)). While promising, these methods potentially introduce significant additional computational costs to training (Agrawal et al., 2020), as well as new training issues (e.g., noisy gradients Roeder et al. (2017); Tucker et al. (2018); Rainforth et al. (2018)). As such, it is important to understand precisely when MFG-VAEs exhibit pathologies and when alternative training methods are worth the computational trade-off. In this paper, we characterize the conditions under which MFG-VAEs perform poorly and link these failures to effects on a range of downstream tasks. While we might expect that methods designed to mitigate VAE training pathologies (e.g., methods with richer variational families (Kingma et al., 2016)), will also alleviate the negative downstream effects, we find that this is not always so. Our observations point to reasons for further studying the performance of VAE alternatives in these applications. Our contributions are:

I. When VAE pathologies occur: (1) We characterize concrete conditions under which learning the inference model will compromise learning the generative model for MFG-VAEs. More problematically, we show that these bad solutions are *globally optimal* for the training objective, the ELBO. (2) We demonstrate that using the ELBO to select the output noise variance and the latent dimension results in biased estimates. (3) We propose synthetic data-sets that trigger these two pathologies and can be used to test future proposed inference methods.

II. *Effects* on tasks: (4) Using novel synthetic data-sets, we demonstrate ways in which these pathologies affect key downstream tasks, including learning compressed, disentangled representations, adversarial robustness, and semi-supervised learning. In semi-supervised learning, we are the first to document the instance of "functional collapse", in which the data conditionals problematically collapse to the same distribution. (5) We show that while the

use of richer variational families alleviate VAE pathologies on unsupervised learning tasks, they introduce new ones in the semi-supervised tasks. Lastly, (6) we provide guidelines to avoid these failure modes in practice.

These contributions help identify when MFG-VAEs suffice, and when advanced methods are needed.

2. Related Work

Characterizing pathologies of MFG-VAEs occurring at local optima of the training objective. Existing works that characterize MFG-VAEs pathologies largely focus on relating *local optima* of the training objective to a single pathology: the un-informativeness of the learned latent codes (posterior collapse) (He et al., 2019; Lucas et al., 2019; Dai et al., 2020). In contrast, there has been little work to characterize pathologies at the *global optima* of the MFG-VAE's training objective. Yacoby et al. (2020) show that, when the decoder's capacity is restricted, posterior collapse and the mismatch between aggregated posterior and prior can occur at the global optima of the training objective. In contrast, we focus on global optima of the MFG-VAE objective in a fully general setting: with fully flexible generative and inference models, as well as with and without learned observation noise. In this work, we therefore do not discuss posterior collapse, since as a global optima, posterior collapse only occurs under restricted conditions, in which the true posterior equals the prior and is thus perfectly modeled by an MFG (Zhao et al., 2017; He et al., 2019; Dai et al., 2020). For this condition to occur as a global optima, the likelihood must completely ignore the latent code, and must therefore use the observation noise (assumed to be Gaussian) to explain the data distribution. Thus, posterior collapse cannot occur as a global optima on non-Gaussian data (see Appendix A).

Characterizing pathologies of MFG-VAEs occurring at global optima of the variational training objective. Our work follows a long line of research that examines whether the global optima of the variational training objective retains properties necessary for good downstream performance. For example, previous work shows that, with an inflexible variational family, variational inference is inconsistent for the drift coefficient in linear state-space models (Wang and Titterington, 2004), that it fails to propagate uncertainty through time in time-series models (Turner and Sahani, 2011), that it underestimates uncertainty in data-scarce regions of the input space in Bayesian Neural Networks (Foong et al., 2020), and that it inappropriately prunes additional degrees of freedom in mixture models (MacKay, 2001).

Whereas previous work has focused on other probabilistic models, in this work, we focus on VAEs; previous works on VAEs (e.g., Yacoby et al. (2020); Stühmer et al. (2020)) have connected pathologies, such as posterior collapse, to the over-regularizing effect of the variational family on the generative model. However while there are many works that note / mitigate the over-regularization issue (e.g. Burda et al. (2016); Zhao et al. (2017); Cremer et al. (2018); Shu et al. (2018)), none have given a full characterization of *when* the learned generative model is over-regularized, and few related the quality of the learned model to its performance on *downstream tasks*. In particular, many of these works have shown that their proposed methods have higher test log-likelihood relative to an MFG-VAEs, but as we show in this paper, high test log-likelihood is not the only property needed for good performance

on downstream tasks. Lastly, these works propose fixes that require a potentially significant computational overhead. For instance, works that use complex variational families, such as normalizing flows (Kingma et al., 2016), require a significant number of parameters to scale (Kingma and Dhariwal, 2018). In the case of the Importance Weighted Autoencoder (IWAE) objective (Burda et al., 2016), which can be interpreted as having a more complex variational family (Cremer et al., 2017; Domke and Sheldon, 2018), the complexity of the posterior scales with the number of importance samples used. Lastly, works that de-bias existing bounds (Nowozin, 2018; Luo et al., 2020) require several evaluations of the objective.

Given that MFG-VAEs remain popular today due to the ease of their implementation, speed of training, and their connections to other dimensionality reduction approaches like probabilistic PCA (Stühmer et al., 2020; Rolinek et al., 2019; Dai et al.; Lucas et al., 2019), it is important to characterize the training pathologies of MFG-VAE, as well as the concrete connections between these pathologies and downstream tasks. More importantly, this characterization will help clarify for which tasks and data-sets an MFG-VAE suffices and for which the computational tradeoffs are worth it.

3. Background

Unsupervised VAEs (Kingma and Welling, 2013). A VAE assumes the following generative process:

$$p(z) = \mathcal{N}(0, I), \quad p_{\theta}(x|z) = \mathcal{N}(f_{\theta}(z), \sigma_{\epsilon}^2 \cdot I)$$
(1)

where x in \mathbb{R}^D , $z \in \mathbb{R}^K$ is a latent variable and f_{θ} is a neural network parametrized by θ . We learn the likelihood parameters θ while jointly approximating the posterior $p_{\theta}(z|x)$ with $q_{\phi}(z|x)$:

$$\max_{\theta} \mathbb{E}_{p(x)} \left[\log p_{\theta}(x) \right] \ge \max_{\theta, \phi} \underbrace{\mathbb{E}_{p(x)} \left[\mathbb{E}_{q_{\phi}(z|x)} \left[\log \frac{p_{\theta}(x|z)p(z)}{q_{\phi}(z|x)} \right] \right]}_{\text{ELBO}(\theta, \phi)}$$
(2)

where p(x) is the true data distribution, $p_{\theta}(x)$ is the learned data distribution, and $q_{\phi}(z|x)$ is an MFG with mean and variance $\mu_{\phi}(x), \sigma_{\phi}^2(x)$, parameterized by neural network with parameters ϕ . The VAE ELBO can alternately be written as a sum of two objectives – the "MLE objective" (MLEO), which maximizes the $p_{\theta}(x)$, and the "posterior matching objective" (PMO), which encourages variational posteriors to match posteriors of the generative model. That is, we can write $\operatorname{argmin}_{\theta,\phi}$ – ELBO(θ, ϕ) as follows (Zhao et al., 2017):

$$\operatorname{argmin}_{\theta,\phi}(\underbrace{D_{\mathrm{KL}}[p(x)||p_{\theta}(x)]}_{\mathrm{MLEO}} + \underbrace{\mathbb{E}_{p(x)}\left[D_{\mathrm{KL}}[q_{\phi}(z|x)||p_{\theta}(z|x)]\right]}_{\mathrm{PMO}})$$
(3)

This decomposition allows for a more intuitive interpretation of VAE training and illustrates the tension between approximating the true posteriors and approximating p(x).

Semi-Supervised VAEs. We extend the VAE model and inference to incorporate partial labels, allowing for some supervision of the latent space dimensions. For this, we use the

semi-supervised model introduced by Kingma et al. (2014) as the "M2 model", which assumes the generative process,

$$z \sim \mathcal{N}(0, I), \quad y \sim p(y), \quad \epsilon \sim \mathcal{N}(0, \sigma_{\epsilon}^2 \cdot I), \quad x|z, y = f_{\theta}(z, y) + \epsilon,$$
 (4)

where y is observed only a portion of the time. The inference objective for this model is typically written as a sum of three objectives: a lower bound for the likelihood of M labeled observations, a lower bound for the likelihood for N unlabeled observations, and a term encouraging the discriminative powers of the variational posterior:

$$\mathcal{J}(\theta,\phi) = \sum_{n=1}^{N} \mathcal{U}(x_n;\theta,\phi) + \gamma \cdot \sum_{m=1}^{M} \mathcal{L}(x_m,y_m;\theta,\phi) + \alpha \cdot \sum_{m=1}^{M} \log q_\phi(y_m|x_m)$$
(5)

where the \mathcal{U} and \mathcal{L} lower bound $p_{\theta}(x)$ and $p_{\theta}(x, y)$, respectively (see Appendix B); the last term in the sum is included to explicitly increase discriminative power of the posteriors $q_{\phi}(y_m|x_m)$ (Kingma et al. (2014) and Siddharth et al. (2017)); α , γ controls the relative weights of the last two terms. Note that $\mathcal{J}(\theta, \phi)$ is only a lower bound of the observed data log-likelihood only when $\gamma = 1, \alpha = 0$, but in practice, γ, α are tuned as hyper-parameters. Following Kingma et al. (2014), we assume an MFG variational family for each of the unlabeled and labeled objectives.

Additional Notation. Let $\theta_{\rm GT}$ denote the ground-truth generative model parameters (for which the MLEO is 0), and let $\phi_{\rm GT} = \operatorname{argmin}_{\phi} - \operatorname{ELBO}(\theta_{\rm GT}, \phi)$ be the best corresponding variational posterior. Let $\theta^*, \phi^* = \operatorname{argmin}_{\theta,\phi} - \operatorname{ELBO}(\theta, \phi)$ be the global optima of the ELBO. Lastly, let \mathcal{F} represent all functions f_{θ} realizable under the generative model's function class.

4. Methodology

In this section, we provide an overview of the experimental philosophy and setup used in the remainder of the paper.

When VAEs fail on downstream tasks, at a high-level. Previous work has shown that, at the global optima of the VAE training objective, failures to perform well on downstream tasks generally occur due to the non-identifiability of the generative model, and/or due to the inductive bias of the variational family (Yacoby et al., 2020; Stühmer et al., 2020). Specifically, Yacoby et al. (2020) argue that when the ELBO is tight, all generative models that explain the observed data well are preferred equally by the ELBO (non-identifiability). As such, it is highly unlikely that the learned model retains any properties of the ground-truth model (like the meaning behind each latent dimension). When the ELBO is not tight, Yacoby et al. (2020) argue that the ELBO will select one of the many generative models that explain the observed data well – specifically, it will select the one for which the posterior is most easily captured by the variational family (the inductive bias of the variational family). In this case, it is again unlikely that the model selected by the ELBO will be the one appropriate for the downstream task.

In this work, we extend this analysis, but unlike existing work, we focus our analysis on the case in which f_{θ} is arbitrarily flexible, and on shedding intuition on the types of data-sets that trigger these failure modes on a large variety of common downstream tasks. Unless noted otherwise, in the examples considered in this paper, we fix a set of realizable likelihood functions \mathcal{F} , implied by our choice of the generative model network architecture. We choose \mathcal{F} to be significantly more expressive than necessary to contain any smooth function, including the ground-truth generating function. Thus, we emphasize that all results demonstrating failure modes of VAE in this paper are not due to a lack of generative model capacity.

Roadmap. We begin by showing when and how the inductive bias of the variational family biases the learned VAE towards models that misestimate the target data density, as well as how this affects downstream tasks that require accurate density estimation (Section 5). While the goal of VAE inference is, by design, to maximize the likelihood of the observed data, many downstream tasks do not use the estimated data density at all, and instead use the latent codes. We next show when and how non-identifiability and the inductive bias of the variational family compromise performance on tasks that require the learned latent space dimensions to retain the same meaning as those of the ground-truth model (Section 6). While one may be tempted to incorporate additional knowledge (or inductive bias), e.g. in the form of partial labels, to guide latent space to have its desired properties, in Section 7 we show how, when this additional information conflicts with the inductive bias of the variational family, performance on downstream tasks is similarly compromised. Lastly, we unfold the consequence of using the ELBO for model selection on tasks requiring an accurate decomposition between signal and noise (Section 8). Each of these sections shares a common approach to designing datasets, evaluation, and experimental setup. We describe these shared elements below before describing each failure mode. Following the sections about failure modes, we highlight implications for best practice (Section 9).

Evaluation. Every downstream task requires the learned model to recover some property of the ground-truth model that generated the observed data. Some tasks, like learning disentangled representations, require the learned model's latent dimensions to align with those of the ground-truth model; tasks like defenses against adversarial perturbations, require the learned model to exhibit the ground-truth model's decomposition between "signal" and "noise" (or between $f_{\theta}(z)$ and ϵ); and tasks like out-of-distribution (OOD) detection, simply require the learned model to accurately model ground-truth data distribution p(x). As such, success in every task will be measured according to task-specific metrics (described along with each downstream task in the following sections of the paper).

Data-sets. Ideally, we want to compare the learned models with the ground-truth models to measure how inference affects downstream tasks. Thus, in this work, in addition to using real-world data-sets, we rely heavily on synthetic data (for which we know the ground-truth model). Using knowledge of the ground-truth model, we can benchmark when traditional inference successfully is able to recover the necessary property of the ground-truth model, and when it cannot, how the downstream task's performance will be impacted. Furthermore, although many works in literature observe various failures of VAEs, there does not exist a collection of benchmark data-sets in current literature known to *causally* trigger failure modes of VAEs on common downstream tasks. That is, when VAE failures are observed in practice, it is often unknown whether it is the fault of the inference method (e.g. choice of gradient estimator), parameters of the optimizer, initialization, etc. In this work, we propose a collection of such synthetic benchmark data-sets for which we know that the global optima

of the ELBO correspond to models with undesirable properties. For each data-set we propose, we additionally provide intuition explaining what properties of this data-set trigger the failure on the downstream task, as well as how to construct additional data-sets with similar properties. We consider our proposed data-sets (as well as the intuition for constructing these data-sets) as a contribution of this paper; these data-sets can help future researchers and practitioners to test their proposed inference methods with concrete downstream tasks in mind, to sanity-check their implementations, etc., and the intuition behind the construction of these data-sets can further help future researchers construct new benchmark data-sets that trigger VAE failure modes on new tasks. We summarize all proposed benchmark data-sets in Appendix G (unsupervised) and Appendix H (semi-supervised), as well as explain why we expect them to trigger a failure mode.

In addition to proposing synthetic benchmarks that trigger VAE failures on common downstream tasks, we also describe how these benchmarks typify real classes of data-sets. For some tasks (e.g. semi-supervised learning), we can even develop metrics that will a priori tell us whether a failure mode is likely to occur. However, for many of the other tasks, this is not possible, since the characterization of the failure mode is a function of the ground-truth model and not the data. While it would be ideal to have such metrics for all tasks, we emphasize that knowledge of the general characteristics of a data-set that may trigger a failure mode is still useful. Much like incorporating our beliefs about the data-set into our probabilistic model, such knowledge (of how our approximate inference assumptions affect our downstream tasks) needs to be accounted for with equal care. For example, as we show in Section 5, MFG-VAEs will misestimate the true p(x) given noisy samples off of a curvy manifold. Since estimating the curvature of the manifold may be as expensive as training an MFG-VAE, it may not be possible to know a priori whether an MFG-VAE will fail to estimate p(x) well; however, if you believe your data lies on such a curvy manifold, it is best to use a richer variational family.

Experimental setup. In this paper, we are concerned with failures that occur at the global optima of the VAE training objective. However, proving properties about the global optima of the ELBO evaluated on arbitrary data-sets is difficult. We thus take an empirical approach. To ensure that the solutions recovered via traditional inference are as close as possible to the global optima, we take the following measures:

- We give the optimizer access to the ground-truth parameters $\theta_{\rm GT}$, $\phi_{\rm GT}$ (described in Section 3). That is, we use 10 random restarts – 5 initialized at $\theta_{\rm GT}$, $\phi_{\rm GT}$ and 5 initialized randomly – and select the model with the highest ELBO on a validation set. When the highest ELBO does not correspond to the ground-truth model, we know that the model corresponding to the global optima of the ELBO may not retain the desired properties needed for the downstream task.
- Unless otherwise specified, we fix the model's hyper-parameters the observation noise variation σ_{ϵ}^2 and the latent space's dimensionality K at the ground-truth.
- Unless noted otherwise, we ensure that the generative model's architecture is significantly more expressive than necessary to contain any smooth function, including the ground-truth generating function. In this way, we ensure that the failures we observe are not caused by a lack of generative model capacity.

- We compare traditional VAE inference against two baselines. First, we compare against Lagging Inference Networks (LIN) training (He et al., 2019), an alternative training method for VAEs designed to better escape problematic local optima. By showing that even when initialized at the ground-truth, LIN does not improve on traditional training, we confirm that our initialization scheme gets us close to the global optima. Second, we compare against IWAE as a representative example of a VAE with a more complex variational family. By showing that IWAE does not suffer from the same failures as an MFG-VAE, we can attribute the failure to our choice of variational family. We specifically choose IWAE as a baseline since we can easily control the complexity of the implied variational family using the number of importance samples S, and in doing so we encompass other types of variational families.
- Lastly, we ensure that all baselines do not suffer from training issues by constructing all synthetic data to be low dimensional (most have a 1D latent space and a 2D data space).

All details about the experimental setup are in Appendix D.

5. When VAEs explain the observed data poorly

Since the goal of VAE inference is to maximize the likelihood of the observed data, we first examine tasks that require accurate density estimation: generating realistic-looking synthetic data (which requires sampling from p(x)), and OOD detection (which requires finding samples for which p(x) is relatively small). In Section 5.1 we characterize two conditions of the ground-truth generative model under which the global optima of the ELBO prefers models that significantly compromise learning p(x). In Section 5.2 we then provide intuition for these two conditions. Next (in Section 5.3), since in practice one does not know the ground-truth generative model (and thus one cannot verify these two conditions), we demonstrate how to construct synthetic data-sets that trigger this failure. Using the insights used to construct these synthetic data-sets, we translate the original two conditions into properties of real data that we would expect to trigger this failure. Lastly, we unfold the consequences of misestimating p(x) on the two aforementioned tasks.

5.1 Conditions under which VAE inference will meaningfully compromise learning p(x)

Intuitively, the global optima of the ELBO correspond to incorrect generative models under two conditions (that must both be satisfied):

Condition 1: The true posterior for the ground-truth $f_{\theta_{\text{GT}}}$ is difficult to approximate by an MFG for a large portion of x's.

Condition 2: There does not exist a likelihood function $f_{\theta} \in \mathcal{F}$ with simpler posteriors that approximates p(x) well.

For completeness, we formalize these conditions in a theorem in Appendix C.1 and prove that under these conditions, the global optima of the VAE corresponds to a model that misestimates p(x). However, we emphasize that just because p(x) is learned incorrectly,

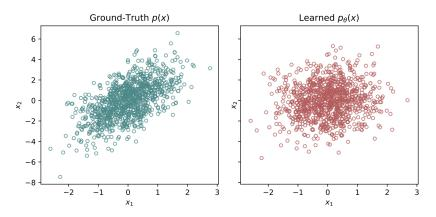


Figure 1: The model at the global optima of the ELBO fails to capture the most salient feature of the true data distribution – the correlation between the covariates. Left: samples from the ground-truth model in Equation 6 (left). Right: samples from the model at the global optima of the ELBO (right).

it does not mean that the quality of the generative model is *meaningfully* compromised; in fact, there are many conditions that can lead to the ELBO learning a model that does not recover p(x) exactly, but for which the compromise in the quality of the learned p(x)is imperceptible in downstream tasks. Here we conjecture that conditions (1) and (2) are necessary for *significant* compromises in the quality of the learned p(x). While we do not provide a proof of this conjecture, we verify it both quantitatively and qualitatively in this section. We furthermore provide examples where only one of the conditions is met and show, as a result, that the learned p(x) differs in non-significant ways from the true data distribution, again by qualitative evaluations. Before empirically verifying that under these conditions, the quality of p(x) is meaningfully compromised, however, we provide the intuition behind these conditions.

5.2 The Intuition Behind the Two Conditions

While the over-regularizing effect of the posterior on the generative model has served as a motivation to develop more sophisticated inference methods (e.g. Burda et al. (2016); Zhao et al. (2017); Cremer et al. (2018)), there has been few synthetic examples and data-sets constructed to trigger this pathology. In this section, we will use simple, low-dimensional examples to build intuition why the two conditions are necessary, as well as for the remainder of the section, which describes when (or on what types of data-sets) VAEs fail to estimate p(x) accurately. We begin by reviewing an example constructed by Yacoby et al. (2020) to exploit the form of the ELBO in Equation 3 so that at the global optima of the ELBO, the MLEO is high and the PMO is low (i.e. p(x) was approximated poorly in order to learn simpler posteriors).

Trade-off between the MLEO and PMO when f_{θ} is inflexible. Consider the following model (Yacoby et al., 2020):

$$x|z = \underbrace{\operatorname{Cholesky}\left(AA^{\mathsf{T}} + B\right) \cdot z}_{f_{\theta}(z)} + \epsilon, \quad z \sim \mathcal{N}\left(0, I\right), \quad \epsilon \sim \mathcal{N}\left(0, I \cdot \sigma_{\epsilon}^{2} - B\right) \tag{6}$$

where B, σ_{ϵ}^2 are fixed¹, and $\theta = A$ is learned². In this example, the global optima of the ELBO corresponds to a model that explains the true data distribution poorly: at the ground-truth model, $-\text{ELBO}(\theta_{\text{GT}}, \phi_{\text{GT}}) = 0.532$, while at the global optima, $-\text{ELBO}(\theta^*, \phi^*) = 0.196$. corresponding to a model that explains p(x) poorly. Namely, as shown in Figure 1, the learned $p_{\theta}(x)$ misses the only salient feature of the true p(x) – the correlation between the two covariates. Why did the global optima of the ELBO prefer a model that explains the data so poorly? Because, as we will show, for this model both conditions from Section 5.1 hold.

The model in Equation 6 was specifically constructed such that it cannot simultaneously have a low MLEO and PMO. At the ground-truth, we have,

$$-\text{ELBO}(\theta_{\text{GT}}, \phi_{\text{GT}}) + \text{const} = \underbrace{\text{MLEO}}_{0} + \underbrace{\text{PMO}}_{\text{large}} = 0.532.$$

This is because, for this model, $f_{\theta}(z)$ is linear in z; as such, for every x, the true posterior $p_{\theta_{\rm GT}}(z|x)$ is a full-covariance Gaussian (poorly approximated by an MFG), causing PMO at the ground-truth to be high. On the other hand, at the global optima of the ELBO, we have,

$$-\text{ELBO}(\theta^*, \phi^*) + \text{const} = \underbrace{\text{MLEO}}_{\text{small}} + \underbrace{\text{PMO}}_{\text{small}} = 0.196.$$

Why did the ELBO compromise the MLEO to lower the PMO? Recall that in general for MFG-VAEs with a linear f_{θ} , the ELBO recovers a likelihood $f_{\theta^*}(z)$ that is a rotation of the ground-truth likelihood $f_{\theta_{GT}}(z)$ (Tipping and Bishop, 1999; Lucas et al., 2019); that is, $f_{\theta^*}(z) = f_{\theta_{\text{GT}}}(R \cdot z)$, where R is selected so that the best-fitting approximate posterior $q_{\phi^*}(z|x)$ is an MFG. For linear MFG-VAEs, at the global optima of the ELBO, the MLEO is 0, since the prior is rotationally invariant, and the PMO is also 0, since there always exists a rotation for which $q_{\phi^*}(z|x)$ is an MFG. However, in this example, since $f_{\theta}(z)$ is restricted to be a triangular matrix by the Cholesky decomposition, not all rotations of the ground-truth function $f_{\theta_{GT}}(z)$ can be represented by the likelihood: $f_{\theta_{GT}}(R \cdot z) \notin \mathcal{F}$. As such, both conditions from Section 5.1 are satisfied: for every x, the posterior (full-covariance Gaussian) is poorly approximated by an MFG (satisfying condition 1), and since f_{θ} is restricted to be a triangular matrix, there does not exist an alternative $f_{\theta} \in \mathcal{F}$ that explains the observed data and has easy-to-approximate posteriors (satisfying condition 2).

This example assumes a linear and restricted f_{θ} to force a tradeoff between the MLEO and the PMO; however, when f_{θ} is arbitrarily complex (e.g., a neural network), as is most commonly found in VAE applications, does the ELBO still need to compromise the MLEO in order to have a lower PMO? And if so, under what conditions? This is the subject of Section 5.3. Before diving in, however, we provide one more toy example to illustrate why it is so difficult to characterize when (or on what types of data) an MFG-VAE will fail to approximate the data density well: generative model non-identifiability.

A trade-off between the MLEO and PMO is not always necessary due to nonidentifiability. While the model in Equation 6 was constructed so that having a low

^{1.} In this example, $\sigma_{\epsilon}^2 = 0.01$, $B = \begin{bmatrix} 0.006 & 0\\ 0 & 0.006 \end{bmatrix}$ are fixed. 2. The ground-truth model parameter $\theta_{\text{GT}} = A_{\text{GT}} = \begin{bmatrix} 0.75 & 0.25\\ 1.5 & -1.0 \end{bmatrix}$

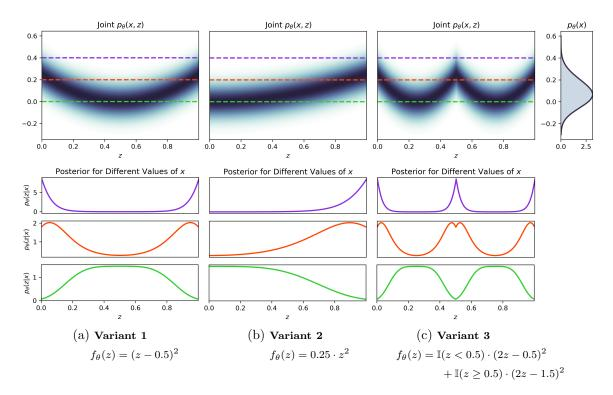


Figure 2: VAE non-identifiability: three models with the same $p_{\theta}(x)$ and p(z) but different posteriors $p_{\theta}(z|x)$. Consider three models with the prior $z \sim \mathcal{U}(0,1)$ and likelihood $x|z \sim \mathcal{N}(f_{\theta}(z), \sigma_{\epsilon}^2)$, but different $f_{\theta}(z)$. The top-row visualizes the joint distributions $p_{\theta}(x, z)$, in which each dotted cross-section represents a posterior for a different value of x, visualized on the bottom row. All models have the same marginal $p_{\theta}(x)$ (top-right), but have very different posteriors.

MLEO and a low PMO is mutually exclusive, when f_{θ} can express any likelihood function, are there data-sets for which the same happens? As we show here, this is a difficult question to answer due to non-identifiability in the generative model. When f_{θ} is fully flexible, there may exist an alternative model that explains the observed data equally well as the ground-truth model and has simpler posteriors. However, it is non-trivial to determine when there exists such an alternative model, and whether for this alternative model the "simpler" posteriors are still poorly approximated by an MFG, causing the learned $p_{\theta}(x)$ to be significantly compromised.

We illustrate this using the three models depicted in Figure 2, all assuming a model of the form,

$$x|z \sim \mathcal{N}(f_{\theta}(z), \sigma_{\epsilon}^2), \quad z \sim \mathcal{U}(0, 1),$$

but each with a different f_{θ} . For all three models, summing the joint density along a horizontal cross-section (or "projecting onto the vertical axis") yields the same data marginal $p_{\theta}(x)$, depicted in the top right corner. As such, one may intuitively assume that the ELBO would select any one of them arbitrarily (depending on the random initialization of the optimizer); however, as we show next, this is not the case. Plotting the joint density along horizontal cross-sections (depicted in the dotted lines) reveals that each variant has different posteriors $p_{\theta}(z|x)$ (visualized in the bottom row).

Looking at the shapes of the posteriors for Variant 1, many are multi-modal and thus poorly approximated by an MFG. Variant 1 will thereby have an MLEO of 0 but a high PMO. Intuitively, one might therefore think that, like in the example in Equation 6, in order to lower the PMO, the MLEO must increase, causing the VAE objective to compromise learning the data distribution. But this is actually not the case: by looking at the geometry of f_{θ} , notice that both low and high values of z yield the same likelihood (e.g., $p_{\theta}(x|z=0) = p_{\theta}(x|z=1)$). This causes multimodality in the posterior, since cross-sections (e.g., purple and orange lines) intersect the joint density in multiple separate regions of high-density. Since $p_{\theta}(x)$ is computed via projection onto the vertical axis, it is not affected by the location of the high-mass regions in the joint density, so long as summing the joint along all horizontal cross-sections yields the same values of $p_{\theta}(x)$. We can therefore construct a joint density that "consolidates" the areas of high mass for large and small z's into one side of the plot, so that any cross-section / posterior will intersect the high-mass regions of the joint density only once. Variant 2 is exactly such a function (e.g., instead of $p_{\theta}(x|z=0)$ and $p_{\theta}(x|z=1)$ each contributing equal mass to $p_{\theta}(x=0.4)$, in Variant 2 $p_{\theta}(x=0.4|z=1)$ contributes all of the mass). In comparison to Variant 1, Variant 2 has the same data marginal $p_{\theta}(x)$ (so its MLEO will be 0), and has posteriors that are significantly more MFG-looking (and thus have a low PMO). As such, given data generated by Variant 1, the VAE objective will always prefer Variant 2.

Even though we have established that the ELBO will prefer Variant 2 over the other variants, the posteriors of Variant 2 are still not exactly MFG; that is for Variant 2, the MLEO is 0 and the PMO is non-zero (but lower than it is for the other variants). For Variant 2, it is not immediately obvious whether the PMO is high enough to cause the ELBO to tradeoff the quality of the learned p(x) for even simpler posteriors.

To summarize, as shown in this example, due to generative model non-identifiability, for some data-sets it may possible to learn an alternative non ground-truth model that recovers p(x) almost perfectly and has simpler posteriors. This observation necessitates condition (2), and generally renders the theoretical analysis of VAE failure modes difficult. So on what types of data-sets, even with a fully-flexible generative model, the VAE objective will be forced to compromise learning p(x) in order to learn a model with simpler posteriors? And how do we construct such benchmark data-sets to test VAE inference methods? We discuss this next.

5.3 Constructing synthetic data for which MFG-VAEs misestimate p(x) significantly

Based on the analysis of model non-identifiability in Figure 2, we argue that even in the "simplest parameterization" of f_{θ} , the posteriors need to be approximated poorly by an MFG for the VAE to significantly misestimate p(x). That is, if we consider all likelihood functions f_{θ} that capture the true data distribution p(x) (e.g. if we consider all variants in Figure 2) and select the one that has the easiest-to-approximate posteriors, when these posteriors are still sufficiently difficult to approximate, the learned p(x) will be compromised.

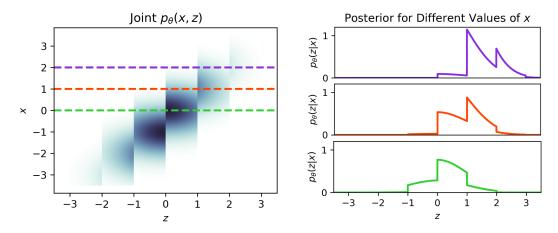


Figure 3: Rapid changes in f_{θ} lead to multi-modal posterior. Consider the model in Equation 7. Left: joint distribution. Right: posterior for different values of x. Posteriors are multimodal since horizontal cross-sections of the joint density alternate passing through low and high mass regions.

We create such data-sets in two ways. Our first way to create such a data-set is to choose a likelihood function f_{θ} that interleaves areas of high slope and low slope; for example, consider,

$$z \sim \mathcal{N}(0,1), \quad x|z \sim \mathcal{N}(f_{\theta}(z), \sigma_{\epsilon}^2), \quad f_{\theta}(z) = \lfloor z \rfloor,$$
(7)

visualized in Figure 3. The figure shows precisely how the posterior, computed as horizontal cross-sections of $p_{\theta}(x, z)$ (on the left), intersects the joint density p(x, z) in multiple locations, and is therefore skewed and multi-modal (on the right). Using this mechanism, we propose the "Clusters Example" (visualized in Figure 4, described in Appendix G.4), which is a smoothed step-function embedded on a circle. The flat regions of the step function yield the "clusters". For this data-set, we verify that both conditions from Section 5.1 hold: (1) as 4 shows, a large portion of the data points has posteriors that are poorly approximated by an MFG, and (2) there does not exist a simpler parameterization of the same f_{θ} (all would have interleaved areas of high and low slopes, resulting in these complex posteriors).

Instead of interleaving areas of high and low gradient in f_{θ} , we can alternatively create a ground-truth model that has non-MFG posteriors by selecting a likelihood function f_{θ} that curves close to itself. The "Figure-8 Example" (visualized in Figure 4 described in Appendix G.1) is an example of such a model. When f_{θ} curves close to itself, for may x's there will exist several different z that could have generated it, leading to a multi-modal posterior. To see this in the "Figure-8 Example", consider the starred points in Figure 4, each of which could have been generated by different areas on $f_{\theta}(z)$ by different z's, and for which the true posterior is therefore multi-modal, satisfying condition (1). We also verify condition (2) is satisfied by considering all continuous parameterizations of the "Figure-8" curve: any such parametrization of f_{θ} will curve close to itself and thus result in multi-modal posteriors.

VAEs approximate p(x) poorly when conditions (1) and (2) of Section 5.1 hold. To show that these issues occur because the MFG variational family over-regularizes the

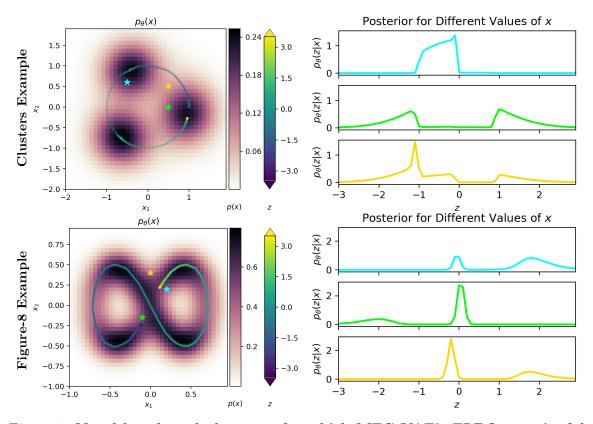


Figure 4: Novel benchmark data-sets for which MFG-VAE's ELBO meaningful compromises learning p(x). Top-row: the "Figure-8 Example". Bottom-row: "Clusters Example". Left-column: data marginal $p_{\theta}(x)$, with $f_{\theta}(z)$ overlaid on-top, colored by its corresponding value of z. Right-column: posteriors corresponding to the x's starred on the density plots. At these starred points, the posterior is multi-modal and therefore poorly approximated by an MFG.

generative model, we follow the experimental setup described in Section 4: that is, we give the initialized access to the ground-truth parameters, and we compare VAE inference with LIN and IWAE. As expected, IWAE learns p(x) better than LIN, which outperforms the VAE (Figure 5a). Like the VAE, LIN compromises learning the data distribution in order to learn simpler posteriors, since it also uses an MFG variational family. In contrast, IWAE is able to learn more complex posteriors and thus compromises p(x) far less. However, note that with S = 20 importance samples, IWAE still does not learn p(x) perfectly. For the full analysis (both quantitative and qualitative), see Appendix E.1.

What happens if the portion of observations with highly non-MFG posterior was small? or if there exists an alternative function that explains p(x) well? In Appendix E.2, we present two benchmarks – one for which only condition (1) is satisfied (Figure 5d), and one for which only condition (2) is satisfied (Figure 5c) – and demonstrate that in both cases an MFG-VAE estimates p(x) well.

Proposed benchmarks typify classes of real data. The "Figure-8" Example generalizes to any data manifold with high curvature (e.g., images from videos showing continuous

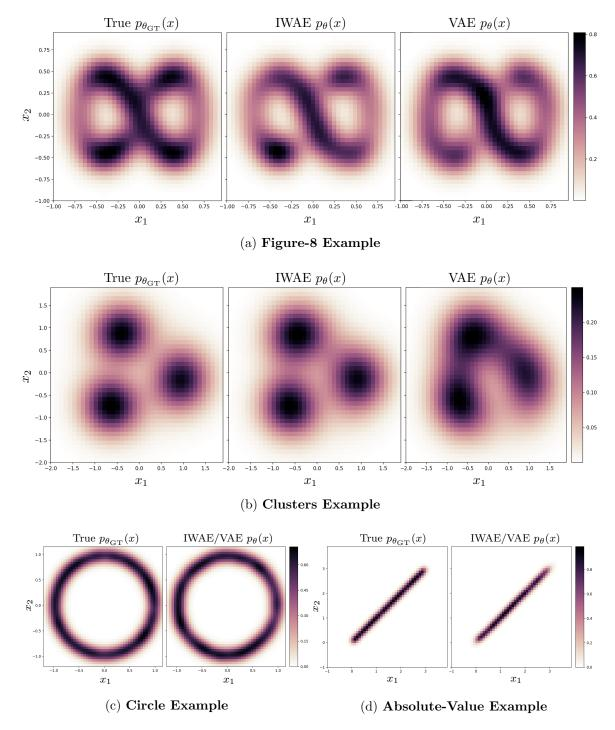


Figure 5: VAE approximates p(x) poorly when conditions from Section 5.1 hold. This figure comprises the true data distributions with the corresponding distributions learned by the global optima of the VAE and IWAE objectives. When conditions are satisfied, in examples (a) and (b), VAE training approximates p(x) poorly and IWAE performs better. When one of the conditions is not met, in examples (c) and (d), then the VAE can learn p(x) as well as IWAE.

physical transformations of objects), i.e. where the Euclidean distance between two points in a high-density region on the manifold is (A) less than the length of the geodesic connecting these points and (B) within 2 standard deviations of observation noise. The "Clusters" Example in Figure 5b generalizes to cases where we are learning very low-dimensional representations of multimodal data distributions (e.g., popular image data-sets where similar images lie in clusters). On these data-sets, we expect the ELBO to prefer compromising the quality of the generative model for posteriors that are easy to approximate. We note that it is difficult (and perhaps even impossible) to verify these conditions on real data, since on real data, the global optima of the ELBO may not be the largest bottleneck for good performance; in fact, recent work shows that other choices – such as the choice of gradient estimator and optimizer's step size – may play just as big of a role as the choice of variational family (Agrawal et al., 2020). However, it is still helpful to keep in mind the types of data-sets mentioned here, to ensure our modeling assumptions are consistent with the data. Just like one would not apply a linear model to non-linear data, it is best not to use a vanilla MFG-VAE on the aforementioned types of data-sets.

Effect on downstream tasks: generating synthetic data & OOD detection. The effects of misestimating p(x) on generating synthetic data and on OOD detection are clear; when the learned model under-estimates p(x) in one region, it must over-estimate it in another region. For example, in Figure 5b, at the global optima of the ELBO, the corresponding VAE "smears" the data distribution across the three modes, placing mass where it ought not to. As a result, samples from the regions between modes will be incorrectly labeled as "within distribution", as opposed to as OOD. Similarly, generating synthetic data from this model will inevitably yield samples from these problematic regions.

Proposed benchmarks question whether the inflexibility of the prior causes the **misestimation of** p(x). Recent work (Tomczak and Welling, 2018; Falorsi et al., 2018; Davidson et al., 2018; Bauer and Mnih, 2019) attributes the failure to generate high-quality synthetic data to the inflexibility of the prior. For example, recent work (Falorsi et al., 2018; Davidson et al., 2018; Miao et al., 2021) argues that when the topology of the data manifold is non-trivial (e.g. when the data lies on a figure-8, circle, or cluster shaped manifold), the Gaussian prior over-regularizes the generative model, causing it to under-fit. In contrast to these works, our "Figure-8", "Circle" and "Clusters" examples all tell a different story: they show that the VAE's generative model is perfectly capable of expressing data distributions with complex topologies, and that any estimation error is caused by the choice of an inexpressive variational family and/or local optima during inference. Similarly, recent work (e.g. Tomczak and Welling (2018); Bauer and Mnih (2019)) attributes the failure to generate high-quality synthetic data to the inflexibility of the prior, arguing that the prior creates "holes" in the latent space, which lead to a mismatch between the aggregated posterior $\frac{1}{N}\sum_{n=1}^{N}q_{\phi}(z|x)$ and the prior p(z). Due to this mismatch, the generative model does not learn to decode samples from the "holes", causing it to generate unrealistic samples. Here, however, we argue that this mismatch is not the cause, but a symptom of the problem. That is, when the global optima of the ELBO corresponds to a model that misestimates p(x), we can no longer expect the aggregated posterior to recover the prior (Yacoby et al., 2020):

$$p(z) = \mathbb{E}_{p(x)}[p_{\theta_{\rm GT}}(z|x)] \neq \mathbb{E}_{p(x)}[p_{\theta^*}(z|x)] \approx \mathbb{E}_{p(x)}[q_{\phi^*}(z|x)] \approx \frac{1}{N} \sum_{n=1}^N q_{\phi^*}(z_n|x_n)$$
(8)

So how do existing works estimate p(x) better using a more sophisticated prior? A more sophisticated prior allows for a simpler f_{θ} , thereby simplifying the posterior; for example, in the "Clusters Example", having a mixture-of-Gaussians prior would obviate the need for f_{θ} to alternate between flat and steep regions, thereby allowing for a better MFG approximation of the posterior.

To improve the quality of the learned p(x), practitioners are now faced with a choice: either to increase the flexibility of the prior or that of the variational family. Based on our results, we recommend choosing a prior based on domain knowledge (e.g. using a mixture-of-Gaussians prior if your data contains several "subtypes" of observations), and increasing the flexibility of the variational family sufficiently to learn p(x) well (but not too to avoid overfitting and/or increasing the difficulty of optimization (Shu et al., 2018; Rosca et al., 2018)).

6. When VAEs learn models with undesirable latent spaces

Whereas in Section 5, we focus on tasks that require accurate estimatation of the data distribution p(x), in this section, we investigate tasks (like learning disentangled representations) that require the learned model's latent dimensions to align with those of the ground-truth model. In disentangled representation learning, we suppose that each dimension of the latent space corresponds to a task-meaningful concept (Ridgeway, 2016: Chen et al., 2018). We aim to infer these meaningful ground-truth latent dimensions. It is noted in literature that this inference problem is ill-posed – there are an infinite number of likelihood functions (and hence latent codes) that can capture p(x) equally well (Locatello et al., 2019). Previous work therefore advocates that with random restarts, one can hopefully find a model with the correct disentangled representation, and then select that model via human input (Sercu et al., 2019), via a new metric (Duan et al., 2019), or alternatively one can align the latent representation with the desired latent concepts with side-information or inductive bias (Siddharth et al., 2017; Locatello et al., 2019). In contrast to these works, Stühmer et al. (2020) argue that these approaches will not mitigate the issue; they show that even when f_{θ} is linear, the ELBO already exhibits a specific inductive bias towards models that have easy-to-approximate posteriors, which "entangle" the latent representations (i.e. does not recover the ground-truth latent space).

Conditions under which VAEs will learn models with a non ground-truth latent space. In this section, we conjecture that VAE inference will fail to recover the ground-truth model's latent space under the following two conditions:

Condition 1: The true posterior for the ground-truth $f_{\theta_{\text{GT}}}$ is difficult to approximate by an MFG for a large portion of x's.

Condition 2: There exists a likelihood function $f_{\theta} \in \mathcal{F}$ with simpler posteriors that approximates p(x) well.

Note that condition (1) is the same as the one from Section 5.1, while condition (2) is the opposite. The intuition behind these two conditions is simple: when condition (1) is satisfied on the ground-truth model, the MLEO will be 0 while the PMO will be high, but when condition (2) is satisfied, VAE inference will recover a model different than that of the ground-truth. We now present two illustrative examples – we recap the linear example provided by Stühmer et al. (2020) and relate it two our two above conditions, and propose a new non-linear example.

A Linear Example. Our analysis follows that of Stühmer et al. (2020). Consider data generated by the ground-truth model $f_{\theta_{\rm GT}}(z) = Az + b$. If A is non-diagonal, then the posteriors of this model are correlated Gaussians (poorly approximated by MFGs). Since for every x the true posterior $p_{\theta}(z|x)$ the same non-diagonal covariance matrix, condition (1) is satisfied: for all x's, the true posterior cannot be well-captured by an MFG. Let A' = AR, where we define $R = (\Sigma V^{\top})^{-1} (\Lambda - \sigma^2 I)^{1/2}$ with an arbitrary diagonal matrix Λ and matrices Σ, V taken from the SVD of $A, A = U\Sigma V^{\top}$. In this case, $f_{\theta} = A'z + b$ has the same marginal likelihood as $f_{\theta_{\rm GT}}$, that is, $p_{\theta}(x) = p_{\theta_{\rm GT}}(x) = \mathcal{N}(b, \sigma_{\epsilon}^2 \cdot I + AA^{\dagger})$. Condition (2) is thereby also satisfied. As a result, since the posteriors of f_{θ} are uncorrelated, the ELBO will prefer f_{θ} over $f_{\theta_{\rm GT}}$. However, in the latent space corresponding to f_{θ} , the original interpretations of the latent dimensions are now entangled.

A Non-Linear Example. As in the linear example, for more complicated likelihood functions, we expect the ELBO to prefer learning models with simpler posteriors, which are not necessarily ones that are useful for learning disentangled representations. Suppose, for instance, that we observe data from "Variant 1" in Figure 2. Variant 1 has two regions of the latent space that both map to the same region of the input space. If x represents patient symptoms and z represents the underlying condition of the patient, Variant 1 describes a model in which two patients with two different underlying conditions exhibit the same symptoms. As we already show in Section 5.2, if our goal is to recover a model with the same latent space as Variant 1, when using a uni-modal variational family, the VAE will actually prefer learning Variant 2. For the medical task in question, however, Variant 2 will not suffice, since in the latent space of Variant 2, all patients that exhibit the same symptoms are mapped to the same region of the latent space, preventing us from characterizing the relationship between underlying condition and symptoms. Therefore, just as in the linear example, the inductive bias in our choice of variational family may cause us to recover models in which the latent space is not meaningful for our downstream task. Even if this inductive bias is reduced by using a more flexible variational family, we are still left with the issue of non-identifiability, in which we leave which model we recover in practice up to chance (e.g. we recover Variant 3, which has even more complex posteriors).

Proposed benchmark on which MFG-VAEs will learn an undesirable latent space. Based on these insights, we propose the "Absolute Value Example" (described in Appendix G). Since in this example, $f_{\theta}(z) = |z|$, there are two values of z that could have generated every x. As such, the ground-truth posteriors are all bimodal. However, for this model, there also exists a simpler function that explains p(x) and has unimodal posteriors (see Figure 9b). We empirically verify that, indeed, traditional inference recovers a model with unimodal posteriors while still explaining p(x) well (see Figure 9d). **Proposed benchmarks typify classes of real data.** The linear example above trivially generalizes to all data-sets, since the MFG-VAE prior is rotationally invariant. The Non-linear example (as well as the "Absolute Value Example") both generalize to data-sets generated by models for which f_{θ} is two-to-one, or alternatively, to data-sets in which we a priori believe several regions of the latent space all map to the same regions of the input space. We note that while a priori it is not possible to know which data-set was generated by such a function, one can treat the choice of MFG variational family (an inference assumption) as a generative model assumption that f_{θ} is not two-to-one. If one believes this assumption is inappropriate for a task, do not use an MFG-VAE.

7. When VAEs ignore additional inductive bias from semi-supervision

Since model non-identifiability and the inductive bias of the variational family both present challenges for learning disentangled representations (Section 6), one may hope that with additional information about the true latent space, one can recover it. One way of doing this is using semi-supervision: by incorporating partial labels on the latent space, we can guide some latent dimensions towards their desired meaning (Kingma et al., 2014; Siddharth et al., 2017). However, as we show here, when this additional information conflicts with the inductive bias of the variational family, it may be ignored.

In semi-supervised VAEs, we partition the latent space into two parts, y and z, and assume that for some portion of the data we observe labels for y ("M2 model" proposed by Kingma et al. (2014)). These VAEs have been used for tasks such as generating synthetic cohorts (sampling from p(x|y=1), p(x|y=0) respectively), and for generating counterfactuals (generating a synthetic data x' with label y = 0 that is similar to a real observation x with y = 1). For these tasks, it is important to accurately model the data conditional p(x|y). Surprisingly, as we show here, for certain types of data-sets we observe a phenomenon we call "functional collapse": the model ignores the partial labels given by the semi-supervision, causing the learned conditionals to collapse onto a single distribution, $p_{\theta}(x) \approx p_{\theta}(x|y=0) \approx p_{\theta}(x|y=1)$. While one might expect that increasing the flexibility of the variational family will fix this issue, doing so actually causes the model to overfit to the few partial labels, causing it to perform no better than an MFG-VAE. In this section, we characterize when functional collapse occurs, as well as how it impacts the task of generating realistic counterfactuals.

Conditions under which MFG-VAEs trade-off between generating realistic data and realistic counterfactuals. Let x|y = 0 represent cohort 0 and let x|y = 1 represent cohort 1. We identify two conditions under which functional collapse occur:

Condition 1: A large portion of the x's in cohort 0 lies on the same manifold as the x's in cohort 1 (or vice versa).

Condition 2: When the two cohorts lie on the same manifold, they are distributed differently.

Intuition behind conditions. When the above conditions hold, the ground-truth model's posterior for the unlabeled data $p_{\theta_{\text{GT}}}(z|x) = \int_y p_{\theta_{\text{GT}}}(z, y|x) dy$ will be multi-modal, since for each value of y there are a number of different likely z's, each from a different cohort.

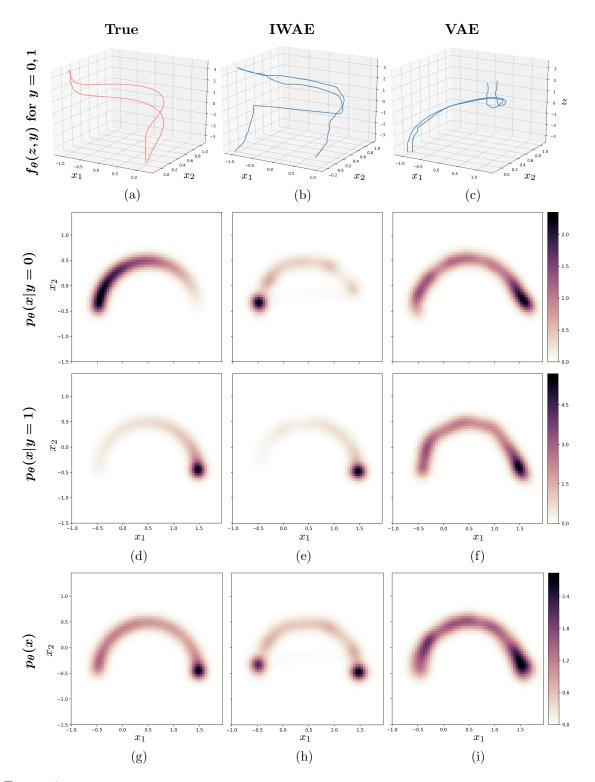


Figure 6: Semi-supervised VAE exhibits "functional collapse" on the Discrete Semi-Circle Example. Comparison of VAE and IWAE on a semi-supervised example (left column: true, middle column: IWAE, right-column: VAE). The ground-truth likelihood function $f_{\theta_{GT}}(z, y)$ shows two distinct functions, one for each y = 0, 1. The VAE's $f_{\theta}(z, y)$ is over-regularized by an MFG variational family and learns two nearly identical functions ("functional collapse"). The IWAE's $f_{\theta}(z,y)$ function is un-regularized and learns two distinct but overfitted functions. As a result, both the VAE and IWAE fail to learn p(x) and p(x|y). The VAE learns p(x) better while IWAE learns p(x|y) better.

As such, using an MFG variational family for the unlabeled portion of the semi-supervised objective (\mathcal{U} in Equation 11) will encourage inference to either compromise learning the data distribution in order to better approximate the posterior, or to learn the data distribution well but approximate the posterior poorly, depending on our prioritization of the two objectives (indicated by our the choice of the hyperparameter γ in Equation 11). In the first case, data generation will be compromised because the model will overfit to the partial labels; however, the model will at least be able to generate from two distinct data conditionals p(x|y=0) and p(x|y=1). In contrast, in the latter case, the learned model will be able to generate realistic data but not realistic cohorts since the model will over over-regularize the likelihood function $f_{\theta}(z, y)$ to collapse to the same function for all values of y (functional collapse). thereby collapsing the data conditionals $p_{\theta}(x|y) \approx p(x)$. That is, p(x|y) will generate identical-looking cohort regardless of our choice of y.

Proposed benchmark on MFG-VAEs exhibit functional collapse. We empirically demonstrate the trade-off between realistic data and realistic counterfactuals generation on the "Discrete Semi-Circle" Example in Figure 6 (full details in Appendix H.1). In this benchmark, the ground-truth functions $f_{\theta}(z, y = 0)$ and $f_{\theta}(z, y = 0)$ both lie on the same manifold (a semi-circle), but each has different slopes. As such, p(x|y=0) and p(x|y=1)represent two different distributions on the same manifold. In this data-set, we show that the MFG-VAE is able to learn the data manifold and distribution well. However, the ELBO prefers a model with a simple posterior (in comparison to the true posterior), causing the learned $f_{\theta}(z, y)$ to collapse to the same function for all values of y (Figure 6c). As a result, $p_{\theta}(x|y) \approx p_{\theta}(x)$ under the learned model. As expected, functional collapse occurs when training with LIN as well. In contrast, IWAE is able to learn two distinct data conditionals $p_{\theta}(x|y=0), p_{\theta}(x|y=1)$, but it does so at a cost. IWAE does not regularize the generative model, and thus overfits to the few partial labels (notice in Figure 6b, $f_{\theta}(z, y)$ juts out from one side to the other instantaneously). Lastly, IWAE learns p(x) considerably worse than the VAE, while learning p(x|y) significantly better. In Appendix E.3, we provide a full quantitative and qualitative analysis of the above on synthetic and real data-sets.

When y is discrete, we can lower-bound the number of modes of $p_{\theta}(z|x)$ by the number of distinct values of y, and choose a variational family that is sufficiently expressive. But when y is continuous, we cannot easily bound the complexity of $p_{\theta}(z|x)$. In this case, an *additional* pathology is introduced by the discriminator $q_{\phi}(y|x)$ (Equation 11), whereby predictive accuracy increases at the cost of collapsing $p_{\theta}(x|y)$ towards $p_{\theta}(x)$. We present the full analysis of this failure using a continuous version of the benchmark proposed here in Appendix E.3.

Naive adaptation of IWAE for semi-supervision introduces new pathologies. The discriminator ensures that the approximate posterior of y|x is predictive, as it would be under the true posterior. The approximate posterior implied by the IWAE objective, however, is not the one given by the IWAE encoder $q_{\phi}(z|x)$, and has a rather complex and uninterpretable form, $q_{IW}(z|x)$ (Cremer et al., 2017). Incorporating the approximate posterior of y|x induced by the IWAE objective into the semi-supervised objective would require an intractable marginalization of $q_{IW}(z|x)$ over z. Although some work proposes to use with lower bounds (Siddharth et al., 2017) on $q_{\phi}(z, y|x)$ marginalized over z, the discriminator in these cases is nonetheless different from the approximate posterior induced

by the IWAE objective. This may be an additional factor of the poor performance of IWAE in the semi-supervised setting with continuous y.

Proposed benchmarks typify classes of real data. In real data-sets, we often have samples from multiple cohorts of the population. General characteristics of the population hold for all cohorts, but each cohort may have different distributions of these characteristics (Klys et al., 2018b). Formally, this means that all of the cohorts lie on a shared manifold but each has a different distribution on that manifold (that is x|y = 0 and x|y = 1 lie on the same manifold but $p(x|y = 0) \neq p(x|y = 1)$). In order to check whether a data-set contains this structure, one can run a simple check: we train a classifier to predict y|x. Difficulty in training a good classifier indicates that x|y = 0 and x|y = 1 lie roughly on the same manifold, and are difficult to distinguish, leading to the aforementioned failure mode. More formally, we expect this failure mode to occur when the classifier's average entropy $\mathbb{E}_{p(x,y)}$ [$\mathbb{H}[p(y|x)$] is high. In Appendix E.3, we selected 3 UCI data-sets – Diabetic Retinopathy Debrecen (Antal and Hajdu, 2014), Contraceptive Method Choice (Alcala-Fdez et al., 2010; Dua and Graff, 2017) and the Titanic (Alcala-Fdez et al., 2010; Simonoff, 1997) data-sets – that exhibit high class overlap, and show that semi-supervised VAE training struggles to accurately recover the data conditionals p(x|y).

8. When VAEs misestimate the decomposition between signal and noise

Whereas so far, we were concerned with tasks requiring accurate estimation of p(x) and of the ground-truth latent codes, in this Section, we are concerned with tasks that require an accurate decomposition between $f_{\theta}(z)$ and ϵ (or "signal" and "noise"): learning compressed representations, and defenses against adversarial perturbations.

Conditions under which VAEs misestimate decomposition between signal and noise. There are two mechanisms that may cause traditional inference to misestimate the decomposition between signal and noise, both occurring under the same conditions identified in Section 5.1:

• Case A: In practice, it is common to select the observation noise variance σ_{ϵ}^2 that maximizes the ELBO (since selecting it using log-likelihood directly is intractable). Here, we show that learning σ_{ϵ}^2 , either via hyper-parameter search or via direct optimization of the ELBO, can be biased; for an observation set of size N, we have that,

$$\underset{\sigma_{\epsilon}^{(d)^{2}}}{\operatorname{argmin}} - \operatorname{ELBO}\left(\theta, \phi, \sigma_{\epsilon}^{(d)^{2}}\right) = \frac{1}{N} \sum_{n=1}^{N} \mathbb{E}_{q_{\phi}(z|x_{n})} \left[\left(x_{n}^{(d)} - f_{\theta}(z)^{(d)} \right)^{2} \right], \tag{9}$$

where d is the dimension (derivation in Appendix C.2). Equation 9 shows that the variance σ_{ϵ}^2 that minimizes the negative ELBO depends on the approximate posterior $q_{\phi}(z|x)$, and thus when the learned generative model does not capture p(x) well (due to the conditions from Section 5.1), the learned σ_{ϵ}^2 may be biased.

• Case B: In practice, if the task does not require a specific latent space dimensionality, K, one chooses a K that maximizes the ELBO or log-likelihood. We show that on

data generated from a model for which conditions (1) and (2) from Section 5.1 are satisfied, using a model with a larger K and a smaller σ_{ϵ}^2 than those used by the ground-truth model no longer satisfied condition (2). That is, we can now capture the data distribution with a simpler function $f_{\theta}(z)$ and hence get simpler posteriors. Thus, increasing K and decreasing σ_{ϵ}^2 alleviates the need to compromise the generative model in order to improve the inference model and leads to a better approximation of p(x).

Proposed benchmarks on which MFG-VAEs misestimate signal-to-noise decomposition. For Case A, we propose the "Spiral Dots" Example (details in Appendix G.5) and perform two experiments. In the first, we fix the noise variance ground-truth ($\sigma_{\epsilon}^2 = 0.01$), we initialize and train θ , ϕ following the experimental setup from Section 4, and finally, we recompute σ_{ϵ}^2 that maximizes the ELBO for the learned θ , ϕ . In the second experiment, we do the same, but train the ELBO jointly over σ_{ϵ}^2 , θ and ϕ . Using these two methods of learning the noise, we get 0.014 ± 0.001 and 0.020 ± 0.003 , respectively. The ELBO therefore over-estimates the noise variance by 50% and 100%, respectively. We will argue later that this behavior is undesirable for tasks such as defenses against adversarial perturbations.

For Case B, we propose two benchmarks based on the "Figure-8" and "Clusters" Examples proposed in Section 5.3 to show how hyper-parameter selection on σ_{ϵ}^2 and K may prevent learning compressed representations. Specifically, we apply a linear transform to the output of the function $A \cdot f_{\theta}(z)$ to embed it in 5D³. We then train a VAE with latent dimensionality $K \in \{1, 2, 3\}$, with K = 1 corresponding to the ground-truth model. Training for K = 1is initialized at the ground-truth model (GT), and for K > 2 we initialize randomly; in each case we optimize σ_{ϵ}^2 per-dimension to minimize the negative ELBO. We find that the ELBO prefers models with larger K over the ground-truth model (K = 1), and with smaller σ_{ϵ}^2 (Table 1). We confirm that the posteriors become simpler as K increases, lessening the incentive for the VAE to compromise on approximating p(x) (Figure 24). Lastly, we confirm that while LIN also shows a preference for higher K's, IWAE does not (Table 1). In preferring larger values of K, MFG-VAE inference therefore hinders learning compressed representations. Furthermore, as K increases, we find that the learned latent codes are, on average, less informative (Table 1 shows that the average mutual information between each latent dimension and the inputs decreases). To accommodate larger values of K, MFG-VAE also selects smaller values of σ_{ϵ}^2 . This, again, hinders performance on tasks such as defenses against adversarial perturbations.

Intuition behind ELBO's preference for a larger K and smaller σ_{ϵ}^2 . So on these data-sets, why does the ELBO prefer models that do not compress the data and are on average less informative? When increasing the latent dimensionality K and decreasing the observation noise variance σ_{ϵ}^2 , condition (2) from Section 5.1 no longer holds, since now there exist alternative generative models that explain p(x) well but have simpler posteriors. This happens for two different reasons on the two archetypical pathological data-sets we identify in Section 5.3. On "Figure-8"-like data, the high σ_{ϵ}^2 causes the posterior for the ground-truth model to be multi-modal; an observation x near the crossing of the Figure-8 could have been generated by z's from very different regions in the 1-D latent space (Figure 10a). On the other hand, for a model that captures p(x) equally well but with a smaller σ_{ϵ}^2 .

^{3.} We use the following linear transformation: $A = \begin{pmatrix} 1.0 & 0.0 & 0.5 & 0.2 & -0.8 \\ 0.0 & 1.0 & -0.5 & 0.3 & -0.1 \end{pmatrix}$

| VAE | Figure-8 Example | | | Clusters Example | | |
|--|--|--|---------------------------------------|--|--|---|
| | $\mid K = 1 \text{ (GT)}$ | K = 2 | K = 3 | $\mid K = 1 \text{ (GT)}$ | K = 2 | K = 3 |
| Test $-\text{ELBO}$ Test $\operatorname{avg}_i I(x; z_i)$ | | $\begin{array}{c} -0.260 \pm 0.040 \\ 1.816 \pm 0.037 \end{array}$ | $-0.234 \pm 0.050 \\ 1.296 \pm 0.064$ | $ \begin{vmatrix} 4.433 \pm 0.049 \\ 1.530 \pm 0.011 \end{vmatrix} $ | | $\frac{4.377 \pm 0.024}{1.077 \pm 0.105}$ |
| IWAE | Figure-8 Example | | | Clusters Example | | |
| | K = 1 (GT) | K = 2 | K = 3 | $\mid K = 1 \text{ (GT)}$ | K=2 | K = 3 |
| Test $-$ ELBO Test $\operatorname{avg}_i I(x; z_i$ | $ -0.388 \pm 0.04]$ 2.159 ± 0.088 | | | | 4.298 ± 0.054 1.321 ± 0.033 | 4.295 ± 0.049 3 1.135 ± 0.110 |

Table 1: The ELBO prefers learning models with more latent dimensions (and smaller σ_{ϵ}^2) over the ground-truth (GT) model (k = 1). Although the models preferred by the ELBO have higher mutual information between the data and learned z's, the average mutual information between dimensions of z and the data decreases since with more latent dimensions, the latent space learns ϵ . In contrast, IWAE does not suffer from this pathology. LIN was not included here because it was not able to minimize the negative ELBO as well as the VAE on these data-sets.

the posterior will be less multi-modal (the inverse mapping from x to z will be less ill-posed) and thus be preferred by the ELBO. As the latent dimension K increases, the latent space has more capacity and increasingly models both $f_{\theta}(z)$ as well as observation noise (as the estimated σ_{ϵ}^2 decreases). We observe exactly this phenomenon empirically in Figure 24. On the other hand, to generate the "Clusters"-like data with a 1D latent space, f_{θ} contracts regions of the latent space – mapping many different z's to nearby x's (Figure 13b). In this case, the posteriors have high skew and bi-modality (see Figure 13c). By increasing K and decreasing σ_{ϵ}^2 , one can learn an $f_{\theta}(z)$ that becomes more distance preserving. In this case, the posteriors will be unimodal and without skew (see Figure 23), i.e. easily approximated with an MFG.

Effect on successful defenses against adversarial perturbations. Manifold-based defenses against adversarial attacks (e.g., Jalal et al. (2017); Meng and Chen (2017); Samangouei et al. (2018); Hwang et al. (2019); Jang et al. (2019)) require both accurate estimates of the noise as well as of the intrinsic dimensionality of the data (i.e. the ground-truth latent dimensionality); however, as we show here, since the ELBO is unable to identify the correct σ_{ϵ}^2 and correct latent dimensionality K, and incorrect compression may further result in incorrect noise estimates due to incorrect ground-truth latent space dimensionality. See Appendix F for full analysis.

Proposed benchmarks typify classes of real data. Since the failures to accurately decompose a given data distribution into signal and noise occurs when the ELBO can explain the data better using a non ground-truth setting of σ_{ϵ}^2 and K, the data-sets on which we expect this failure to occur are the same ones described in Section 5.3, i.e. data-sets on which MFG-VAEs misestimate p(x).

9. Implications for Practice

In this paper, we present two contributions that advance our understanding of VAEs: (1) we describe when pathologies occur and introduced benchmarks to expose them; (2) we describe the *impact* of these pathologies on common downstream tasks. Now, we connect these insights with implications for using VAEs in practice. We make three simple guidelines for practitioners when using MFG-VAEs in order to avoid the pathologies described in this work. While the guidelines are simple, we provide empirical and formal rationales for why these practices matter (and we note that these best practices are not always used – e.g., it is common to set $\sigma_{\epsilon}^2 = 1$ without examining the data-set, or to learn it by optimizing jointly with model parameters (Lucas et al., 2019)). Finally, as others have noted (Finke and Thiery, 2019; Agrawal et al., 2020), a single methodological innovation is unlikely to fix all issues – each innovation makes a specific tradeoff; thus, improvements will need to be task/data specific. Our guidelines are:

- 1. On semi-supervised tasks, before selecting a variational class, check to see if classes are not easily separable. If they are not (i.e. if a simple neural network predicts y|xwith low balanced-accuracy), use a rich variational family for $q_{\phi}(z|x)$ in the unlabeled data objective (\mathcal{U} in Equation 11) (and use an MFG family otherwise).
- 2. Set the noise variance σ_{ϵ}^2 using domain expertise, or by hyper-parameter selection with an unbiased low-variance log-likelihood estimator.
- 3. Investigate the topology of the data (e.g., using topological data analysis, dimensionality reduction) before choosing a variational family. If the data lies on a manifold in distorted Euclidean space (e.g., "Figure-8" Example), or if the data is clustered (e.g., "Clusters" Example), use a rich variational family if you need to learn a very low-dimensional latent space.
- 4. If performing some topological analysis is intractable, determine if a richer variational family is needed by separately checking if (i) the manifold or (ii) the density was misestimated by an MFG-VAE. For (i), given a learned model, find the $f_{\theta}(z)$ is closest to each x, compute the residual $R = x f_{\theta}(z)$, and use a statistical test for normality on R. If p(R) is not Gaussian, the manifold may have been misestimated. Checking for (ii) is more difficult: one can do so by checking whether log-likelihood increases significantly when using a rich variational family. These tests are, of course, not perfect, since there are many factors independent of the ELBO's global optima that may lead to poor performance (Agrawal et al., 2020).
- 5. Whenever using a rich variational family, apply regularization to the decoder network weights to prevent overfitting.

10. Conclusion

In this work, we characterize conditions under which global optima of the MFG-VAE objective exhibit pathologies and connect these failure modes to undesirable effects on specific downstream tasks. We find that while performing inference with richer variational families (which increases training time) can alleviate these issue on unsupervised tasks,

the use of complex variational families introduce unexpected new pathologies in semisupervised settings. Finally, we provide a set of synthetic data-sets on which MFG-VAE exhibits pathologies. We hope that these examples contribute to a benchmarking data-set of "edge-cases" to test future VAE models and inference methods.

Acknowledgments

WP acknowledges support from the Harvard Institute of Applied Computational Sciences. YY acknowledges support from NIH 5T32LM012411-04 and from the IBM Faculty Research Award.

References

- Abhinav Agrawal, Daniel R Sheldon, and Justin Domke. Advances in black-box vi: Normalizing flows, importance weighting, and optimization. Advances in Neural Information Processing Systems, 33:17358–17369, 2020.
- Jesus Alcala-Fdez, Alberto Fernández, Julián Luengo, J. Derrac, S Garcia, Luciano Sanchez, and Francisco Herrera. Keel data-mining software tool: Data set repository, integration of algorithms and experimental analysis framework. *Journal of Multiple-Valued Logic and Soft Computing*, 17:255–287, 01 2010.
- Alexander Alemi, Ben Poole, Ian Fischer, Joshua Dillon, Rif A Saurous, and Kevin Murphy. Fixing a broken elbo. In *International Conference on Machine Learning*, pages 159–168. PMLR, 2018.
- Bálint Antal and András Hajdu. An ensemble-based system for automatic screening of diabetic retinopathy. *Knowledge-based systems*, 60:20–27, 2014.
- Matthias Bauer and Andriy Mnih. Resampled priors for variational autoencoders. In The 22nd International Conference on Artificial Intelligence and Statistics, pages 66–75. PMLR, 2019.
- Yuri Burda, Roger Grosse, and Ruslan Salakhutdinov. Importance Weighted Autoencoders. arXiv:1509.00519 [cs, stat], November 2016. arXiv: 1509.00519.
- Ricky TQ Chen, Xuechen Li, Roger B Grosse, and David K Duvenaud. Isolating sources of disentanglement in variational autoencoders. Advances in neural information processing systems, 31, 2018.
- Xi Chen, Diederik P. Kingma, Tim Salimans, Yan Duan, Prafulla Dhariwal, John Schulman, Ilya Sutskever, and Pieter Abbeel. Variational Lossy Autoencoder. arXiv:1611.02731 [cs, stat], March 2017. arXiv: 1611.02731.
- Chris Cremer, Quaid Morris, and David Duvenaud. Reinterpreting Importance-Weighted Autoencoders. arXiv:1704.02916 [stat], August 2017. arXiv: 1704.02916.

- Chris Cremer, Xuechen Li, and David Duvenaud. Inference suboptimality in variational autoencoders. In *International Conference on Machine Learning*, pages 1078–1086. PMLR, 2018.
- Bin Dai, Yu Wang, John Aston, Gang Hua, and David Wipf. Connections with Robust PCA and the Role of Emergent Sparsity in Variational Autoencoder Models. page 42.
- Bin Dai, Ziyu Wang, and David Wipf. The usual suspects? reassessing blame for vae posterior collapse. In *International Conference on Machine Learning*, pages 2313–2322. PMLR, 2020.
- Tim R. Davidson, Luca Falorsi, Nicola De Cao, Thomas Kipf, and Jakub M. Tomczak. Hyperspherical Variational Auto-Encoders. *arXiv:1804.00891 [cs, stat]*, September 2018. arXiv: 1804.00891.
- Josip Djolonga and Andreas Krause. Learning Implicit Generative Models Using Differentiable Graph Tests. arXiv e-prints, art. arXiv:1709.01006, Sep 2017.
- Justin Domke and Daniel R Sheldon. Importance Weighting and Variational Inference. In S. Bengio, H. Wallach, H. Larochelle, K. Grauman, N. Cesa-Bianchi, and R. Garnett, editors, *Advances in Neural Information Processing Systems 31*, pages 4470–4479. Curran Associates, Inc., 2018.
- Dheeru Dua and Casey Graff. UCI machine learning repository, 2017.
- Sunny Duan, Loic Matthey, Andre Saraiva, Nicholas Watters, Christopher P. Burgess, Alexander Lerchner, and Irina Higgins. Unsupervised Model Selection for Variational Disentangled Representation Learning. arXiv e-prints, art. arXiv:1905.12614, May 2019.
- Luca Falorsi, Pim de Haan, Tim R. Davidson, Nicola De Cao, Maurice Weiler, Patrick Forré, and Taco S. Cohen. Explorations in Homeomorphic Variational Auto-Encoding. arXiv:1807.04689 [cs, stat], July 2018. arXiv: 1807.04689.
- Axel Finke and Alexandre H. Thiery. On importance-weighted autoencoders. arXiv:1907.10477 [cs, stat], September 2019. arXiv: 1907.10477 version: 2.
- Andrew Foong, David Burt, Yingzhen Li, and Richard Turner. On the expressiveness of approximate inference in bayesian neural networks. In H. Larochelle, M. Ranzato, R. Hadsell, M. F. Balcan, and H. Lin, editors, Advances in Neural Information Processing Systems, volume 33, pages 15897–15908. Curran Associates, Inc., 2020. URL https://proceedings.neurips.cc/paper/2020/file/b6dfd41875bc090bd31d0b1740eb5b1b-Paper.pdf.
- Partha Ghosh, Arpan Losalka, and Michael J Black. Resisting adversarial attacks using gaussian mixture variational autoencoders. In *Proceedings of the AAAI Conference on Artificial Intelligence*, volume 33, pages 541–548, 2019.
- Junxian He, Daniel Spokoyny, Graham Neubig, and Taylor Berg-Kirkpatrick. Lagging Inference Networks and Posterior Collapse in Variational Autoencoders. arXiv:1901.05534 [cs, stat], January 2019. arXiv: 1901.05534.

- Uiwon Hwang, Jaewoo Park, Hyemi Jang, Sungroh Yoon, and Nam Ik Cho. Puvae: A variational autoencoder to purify adversarial examples. *IEEE Access*, 7:126582–126593, 2019.
- Ajil Jalal, Andrew Ilyas, Constantinos Daskalakis, and Alexandros G. Dimakis. The Robust Manifold Defense: Adversarial Training using Generative Models. arXiv e-prints, art. arXiv:1712.09196, December 2017.
- Eric Jang, Shixiang Gu, and Ben Poole. Categorical Reparameterization with Gumbel-Softmax. arXiv e-prints, art. arXiv:1611.01144, November 2016.
- Uyeong Jang, Susmit Jha, and Somesh Jha. On the Need for Topology-Aware Generative Models for Manifold-Based Defenses. *arXiv e-prints*, art. arXiv:1909.03334, September 2019.
- Yoon Kim, Sam Wiseman, Andrew Miller, David Sontag, and Alexander Rush. Semiamortized variational autoencoders. In *International Conference on Machine Learning*, pages 2678–2687. PMLR, 2018.
- Diederik P Kingma and Jimmy Ba. Adam: A method for stochastic optimization. arXiv preprint arXiv:1412.6980, 2014.
- Diederik P Kingma and Max Welling. Auto-Encoding Variational Bayes. arXiv e-prints, art. arXiv:1312.6114, December 2013.
- Durk P Kingma and Prafulla Dhariwal. Glow: Generative flow with invertible 1x1 convolutions. Advances in neural information processing systems, 31, 2018.
- Durk P Kingma, Shakir Mohamed, Danilo Jimenez Rezende, and Max Welling. Semisupervised learning with deep generative models. Advances in neural information processing systems, 27, 2014.
- Durk P Kingma, Tim Salimans, Rafal Jozefowicz, Xi Chen, Ilya Sutskever, and Max Welling. Improved variational inference with inverse autoregressive flow. Advances in neural information processing systems, 29, 2016.
- Jack Klys, Jake Snell, and Richard Zemel. Learning latent subspaces in variational autoencoders. Advances in Neural Information Processing Systems, 31, 2018a.
- Jack Klys, Jake Snell, and Richard Zemel. Learning latent subspaces in variational autoencoders. In Advances in Neural Information Processing Systems, pages 6444–6454, 2018b.
- Alexander Kraskov, Harald Stögbauer, and Peter Grassberger. Estimating mutual information. Physical review E, 69(6):066138, 2004.
- Francesco Locatello, Stefan Bauer, Mario Lucic, Gunnar Raetsch, Sylvain Gelly, Bernhard Schölkopf, and Olivier Bachem. Challenging common assumptions in the unsupervised learning of disentangled representations. In *international conference on machine learning*, pages 4114–4124. PMLR, 2019.

- James Lucas, George Tucker, Roger B Grosse, and Mohammad Norouzi. Don't blame the elbo! a linear vae perspective on posterior collapse. *Advances in Neural Information Processing Systems*, 32, 2019.
- Yucen Luo, Alex Beatson, Mohammad Norouzi, Jun Zhu, David Duvenaud, Ryan P. Adams, and Ricky T. Q. Chen. SUMO: Unbiased Estimation of Log Marginal Probability for Latent Variable Models. arXiv:2004.00353 [cs, stat], April 2020. arXiv: 2004.00353.
- David MacKay. Local minima, symmetry-breaking, and model pruning in variational free energy minimization. 01 2001.
- Dongyu Meng and Hao Chen. Magnet: a two-pronged defense against adversarial examples. In Proceedings of the 2017 ACM SIGSAC conference on computer and communications security, pages 135–147, 2017.
- Ning Miao, Emile Mathieu, N Siddharth, Yee Whye Teh, and Tom Rainforth. On incorporating inductive biases into vaes. In *International Conference on Learning Representations*, 2021.
- Sebastian Nowozin. Debiasing evidence approximations: On importance-weighted autoencoders and jackknife variational inference. In *International conference on learning representations*, 2018.
- Stephen R Pfohl, Tony Duan, Daisy Yi Ding, and Nigam H Shah. Counterfactual reasoning for fair clinical risk prediction. In *Machine Learning for Healthcare Conference*, pages 325–358. PMLR, 2019.
- Yunchen Pu, Zhe Gan, Ricardo Henao, Xin Yuan, Chunyuan Li, Andrew Stevens, and Lawrence Carin. Variational autoencoder for deep learning of images, labels and captions. In D. D. Lee, M. Sugiyama, U. V. Luxburg, I. Guyon, and R. Garnett, editors, Advances in Neural Information Processing Systems 29, pages 2352–2360. Curran Associates, Inc., 2016.
- Tom Rainforth, Adam Kosiorek, Tuan Anh Le, Chris Maddison, Maximilian Igl, Frank Wood, and Yee Whye Teh. Tighter variational bounds are not necessarily better. In International Conference on Machine Learning, pages 4277–4285. PMLR, 2018.
- Karl Ridgeway. A Survey of Inductive Biases for Factorial Representation-Learning. arXiv e-prints, art. arXiv:1612.05299, December 2016.
- Geoffrey Roeder, Yuhuai Wu, and David K Duvenaud. Sticking the landing: Simple, lowervariance gradient estimators for variational inference. Advances in Neural Information Processing Systems, 30, 2017.
- Michal Rolinek, Dominik Zietlow, and Georg Martius. Variational autoencoders pursue pca directions (by accident). In Proceedings of the IEEE/CVF Conference on Computer Vision and Pattern Recognition, pages 12406–12415, 2019.
- Mihaela Rosca, Balaji Lakshminarayanan, and Shakir Mohamed. Distribution matching in variational inference. arXiv preprint arXiv:1802.06847, 2018.

- Pouya Samangouei, Maya Kabkab, and Rama Chellappa. Defense-GAN: Protecting Classifiers Against Adversarial Attacks Using Generative Models. *arXiv e-prints*, art. arXiv:1805.06605, May 2018.
- Tom Sercu, Sebastian Gehrmann, Hendrik Strobelt, Payel Das, Inkit Padhi, Cicero Dos Santos, Kahini Wadhawan, and Vijil Chenthamarakshan. Interactive visual exploration of latent space (ivels) for peptide auto-encoder model selection. 2019.
- Rui Shu, Hung H Bui, Shengjia Zhao, Mykel J Kochenderfer, and Stefano Ermon. Amortized Inference Regularization. In S. Bengio, H. Wallach, H. Larochelle, K. Grauman, N. Cesa-Bianchi, and R. Garnett, editors, *Advances in Neural Information Processing Systems 31*, pages 4393–4402. Curran Associates, Inc., 2018.
- N. Siddharth, Brooks Paige, Jan-Willem van de Meent, Alban Desmaison, Noah D. Goodman, Pushmeet Kohli, Frank Wood, and Philip H. S. Torr. Learning disentangled representations with semi-supervised deep generative models. *Advances in neural information processing* systems, 30, 2017.
- Jeffrey Simonoff. The "unusual episode" and a second statistics course. Journal of Statistics Education, 5, 03 1997. doi: 10.1080/10691898.1997.11910524.
- Jan Stühmer, Richard Turner, and Sebastian Nowozin. Independent subspace analysis for unsupervised learning of disentangled representations. In *International Conference on Artificial Intelligence and Statistics*, pages 1200–1210. PMLR, 2020.
- Lucas Theis, Aaron van den Oord, and Matthias Bethge. A note on the evaluation of generative models. arXiv:1511.01844 [cs, stat], April 2016. arXiv: 1511.01844.
- Michael E Tipping and Christopher M Bishop. Probabilistic principal component analysis. Journal of the Royal Statistical Society: Series B (Statistical Methodology), 61(3):611–622, 1999.
- Jakub Tomczak and Max Welling. Vae with a vampprior. In International Conference on Artificial Intelligence and Statistics, pages 1214–1223. PMLR, 2018.
- George Tucker, Dieterich Lawson, Shixiang Gu, and Chris J. Maddison. Doubly Reparameterized Gradient Estimators for Monte Carlo Objectives. arXiv:1810.04152 [cs, stat], November 2018. arXiv: 1810.04152.
- Richard Eric Turner and Maneesh Sahani. Two problems with variational expectation maximisation for time series models, page 104–124. Cambridge University Press, 2011. doi: 10.1017/CBO9780511984679.006.
- Aaron van den Oord, Oriol Vinyals, and Koray Kavukcuoglu. Neural discrete representation learning. Advances in neural information processing systems, 30, 2017.
- Bo Wang and D.M. Titterington. Lack of consistency of mean field and variational bayes approximations for state space models. *Neural Process. Lett.*, 20:151–170, 11 2004. doi: 10.1007/s11063-004-2024-6.

- Yuhuai Wu, Yuri Burda, Ruslan Salakhutdinov, and Roger Grosse. On the Quantitative Analysis of Decoder-Based Generative Models. arXiv:1611.04273 [cs], June 2017. arXiv: 1611.04273.
- Yaniv Yacoby, Weiwei Pan, and Finale Doshi-Velez. Characterizing and avoiding problematic global optima of variational autoencoders. In Cheng Zhang, Francisco Ruiz, Thang Bui, Adji Bousso Dieng, and Dawen Liang, editors, *Proceedings of The 2nd Symposium on Advances in Approximate Bayesian Inference*, volume 118 of *Proceedings of Machine Learning Research*, pages 1–17. PMLR, 08 Dec 2020. URL https://proceedings.mlr. press/v118/yacoby20a.html.
- Shengjia Zhao, Jiaming Song, and Stefano Ermon. Towards Deeper Understanding of Variational Autoencoding Models. arXiv:1702.08658 [cs, stat], February 2017. arXiv: 1702.08658.

Appendix

Table of Contents

| Α | Posterior Collapse as a Global Optima of the ELBO | 33 | | | |
|--------------|---|----|--|--|--|
| в | The Semi-Supervised VAE Training Objective | 33 | | | |
| \mathbf{C} | C Theorems and Derivations | | | | |
| | C.1 Proof that under conditions from Section 5.1, a VAE will misestimate $p(x)$ | 34 | | | |
| | C.2 Derivation of the observation noise variation that maximizes the ELBO $$. | 35 | | | |
| D | Experimental Details | 36 | | | |
| \mathbf{E} | Quantitative Results | 38 | | | |
| | E.1 Approximation of $p(x)$ is poor when both conditions from Section 5.1 hold | 38 | | | |
| | E.2 Approximation of $p(x)$ is un-compromised when only one condition from Section 5.1 holds $\dots \dots \dots$ | 39 | | | |
| | E.3 VAEs trade-off between generating realistic data and realistic counterfactu- als in semi-supervision | 40 | | | |
| F | F Defense Against Adversarial Perturbations Requires the True Observation Noise and Latent Dimensionality | | | | |
| \mathbf{G} | Unsupervised Pedagogical Examples | 43 | | | |
| | G.1 Figure-8 Example | 44 | | | |
| | G.2 Circle Example | 44 | | | |
| | G.3 Absolute-Value Example | 45 | | | |
| | G.4 Clusters Example | 45 | | | |
| | G.5 Spiral Dots Example | 46 | | | |
| н | Semi-Supervised Pedagogical Examples | 46 | | | |
| | H.1 Discrete Semi-Circle Example | 46 | | | |
| | H.2 Continuous Semi-Circle Example | 47 | | | |
| Ι | Qualitative Results | 47 | | | |

Appendix A. Posterior Collapse as a Global Optima of the ELBO

Posterior collapse occurs when the posteriors under both the generative model and approximate posterior learned by the inference model are equal to the prior (He et al., 2019); that is, $p(z) = p_{\theta}(z|x) = q_{\phi}(z|x)$. In this regime, posterior collapse occurs as a global optima of the ELBO, and surprisingly, the model is still able to generate samples from p(x), despite the latent codes retaining no information about the data (e.g. Chen et al. (2017); Zhao et al. (2017)). This is often attributed to the fact the generative model is very powerful and is therefore able to maximize the log data marginal likelihood without the help of the auxiliary latent codes (van den Oord et al., 2017).

However, as we briefly show here, posterior collapse for MFG-VAEs only occurs when p(x) is Gaussian, so we do not consider it in the remainder of the paper. Specifically, for the prior to equal both the true and approximate posteriors, the decoder must ignore z. Let $Y = f_{\theta}(z)$ be a random variable. X is thus a sum of two independent random variables: $X = Y + \epsilon$. If the decoder ignores z, then Y must be constant; thus, the variance of X and ϵ must be equal. Since in MFG-VAEs ϵ is Gaussian, p(x) must also be Gaussian. Furthermore, in this case, p(x) will still be learned perfectly.

Appendix B. The Semi-Supervised VAE Training Objective

We extend VAE model and inference to incorporate partial labels, allowing for some supervision of the latent space dimensions. For this, we use the semi-supervised model first introduced by Kingma et al. (2014) as the "M2 model". We assume the following generative process:

$$z \sim \mathcal{N}(0, I), \quad \epsilon \sim \mathcal{N}(0, \sigma_{\epsilon}^2 \cdot I), \quad y \sim p(y), \quad x|z, y = f_{\theta}(z, y) + \epsilon$$
 (10)

where y is observed only a portion of the time. Inference objective for this model can be written as a sum of two objectives, a lower bound for the likelihood of M labeled observations and a lower bound for the likelihood for N unlabeled observations:

$$\mathcal{J}(\theta,\phi) = \sum_{n=1}^{N} \mathcal{U}(x_n;\theta,\phi) + \gamma \cdot \sum_{m=1}^{M} \mathcal{L}(x_m,y_m;\theta,\phi)$$
(11)

where \mathcal{U} and \mathcal{L} lower bound $p_{\theta}(x)$ and $p_{\theta}(x, y)$, respectively:

$$\log p_{\theta}(x,y) \ge \underbrace{\mathbb{E}_{q_{\phi}(z|x,y)}\left[-\log p_{\theta}(x|z,y)\right] - \log p(y) + D_{\mathrm{KL}}\left[q_{\phi}(z|x,y)||p(z)\right]}_{\mathcal{L}(x,y;\theta,\phi)} \tag{12}$$

$$\log p_{\theta}(x) \ge \underbrace{\mathbb{E}_{q_{\phi}(y|x)q_{\phi}(z|x)}\left[-\log p_{\theta}(x|z,y)\right] + D_{\mathrm{KL}}\left[q_{\phi}(y|x)||p(y)\right] + D_{\mathrm{KL}}\left[q_{\phi}(z|x)||p(z)\right]}_{\mathcal{U}(x;\theta,\phi)}$$
(13)

and γ controls their relative weight (as done by Siddharth et al. (2017)). When using IWAE, we substitute the IWAE lower bounds for \mathcal{U} and \mathcal{L} as follows:

$$\log p_{\theta}(x,y) \geq \underbrace{\mathbb{E}_{z_1,\dots,z_S \sim q_{\phi}(z|x,y)} \left[\log \frac{1}{S} \frac{p_{\theta}(x,z_s,y)}{q_{\phi}(z_s|x,y)} \right]}_{\mathcal{L}(x,y;\theta,\phi)}$$

$$\log p_{\theta}(x) \geq \mathbb{E}_{(y_1,z_1),\dots,(y_S,z_S) \sim q_{\phi}(y|x)q_{\phi}(z|x)} \left[\log \frac{1}{S} \sum_{s=1}^{S} \frac{p_{\theta}(x,z_s,y_s)}{q_{\phi}(y_s|x)q_{\phi}(z_s|x)} \right]$$

$$(14)$$

 $\mathcal{U}(x;\theta,\phi)$

Appendix C. Theorems and Derivations

C.1 Proof that under conditions from Section 5.1, a VAE will misestimate p(x)

For completeness, we formalize the intuitive conditions from Section 5.1 in the theorem below and prove that under these conditions the global optima of the VAE corresponds to a model that misestimates p(x). However, we emphasize that just because p(x) is learned incorrectly, it does not mean that the quality of the generative model is *meaningfully* compromised; in fact, there are many conditions that can lead to the ELBO learning a model that does not recover p(x) exactly, but for which the compromise in the quality of the learned p(x) is imperceptible in downstream tasks. In this work, we conjecture that conditions (1) and (2) are necessary for *significant* compromises in the quality of the learned p(x). While we do not provide a proof of this conjecture, in Appendix E.1 we show that conditions (1) and (2) are satisfied on actual data-sets and provide evidence that when the two conditions are met the learned p(x) differs significantly from the true data distribution, by qualitative and quantitative evaluations.

To formalize conditions (1) and (2), first recall the decomposition of the negative ELBO in Equation 3. In this discussion, we always set ϕ to be optimal for our choice of θ . Assuming that p(x) is continuous, then for any $\eta \in \mathbb{R}_{>0}$, we can decompose the PMO as:

$$\mathbb{E}_{p(x)} \left[D_{\mathrm{KL}}[q_{\phi}(z|x)||p_{\theta}(z|x)] \right] = \Pr[\mathcal{X}_{\mathrm{Lo}}(\theta)] \mathbb{E}_{p(x)|_{\mathcal{X}_{\mathrm{Lo}}}} \left[D_{\mathrm{KL}}[q_{\phi}(z|x)||p_{\theta}(z|x)] \right] \\ + \Pr[\mathcal{X}_{\mathrm{Hi}}(\theta)] \mathbb{E}_{p(x)|_{\mathcal{X}_{\mathrm{Hi}}}} \left[D_{\mathrm{KL}}[q_{\phi}(z|x)||p_{\theta}(z|x)] \right]$$
(16)

where $D_{\mathrm{KL}}[q_{\phi}(z|x)||p_{\theta}(z|x)] \leq \eta$ on $\mathcal{X}_{\mathrm{Lo}}(\theta)$, $D_{\mathrm{KL}}[q_{\phi}(z|x)||p_{\theta}(z|x)] > \eta$ on $\mathcal{X}_{\mathrm{Hi}}(\theta)$, with $\mathcal{X}_{i}(\theta) \subseteq \mathcal{X}$; where $\mathbb{E}_{p(x)|_{\mathcal{X}_{i}}}$ is the expectation over p(x) restricted to $\mathcal{X}_{i}(\theta)$ and renormalized, and $\Pr[\mathcal{X}_{i}]$ is the probability of $\mathcal{X}_{i}(\theta)$ under p(x). Let us denote the expectation in the first term on the right of Equation 16 as $D_{\mathrm{Lo}}(\theta)$ and the expectation in the second term as $D_{\mathrm{Hi}}(\theta)$.

Let $f_{\theta_{\text{GT}}} \in \mathcal{F}$ be the ground-truth likelihood function (for which the MLE objective, MLEO, is zero). Now conditions (1) and (2) above may be rewritten more formally as:

Theorem 1 Suppose that there is an $\eta \in \mathbb{R}_{\geq 0}$ such that $\Pr[\mathcal{X}_{\text{Hi}}(\theta_{\text{GT}})] D_{\text{Hi}}(\theta_{\text{GT}})$ is greater than $\Pr[\mathcal{X}_{\text{Lo}}(\theta_{\text{GT}})] D_{\text{Lo}}(\theta_{\text{GT}})$. Suppose the following two conditions: (1) [True posterior often

difficult there exist an $f_{\theta} \in \mathcal{F}$ with $D_{\text{Lo}}(\theta_{\text{GT}}) \geq D_{\text{Lo}}(\theta)$ and

$$\Pr[\mathcal{X}_{\mathrm{Hi}}(\theta_{\mathrm{GT}})] \left(D_{\mathrm{Hi}}(\theta_{\mathrm{GT}}) - D_{\mathrm{Lo}}(\theta_{\mathrm{GT}}) \right) > \Pr[\mathcal{X}_{\mathrm{Hi}}(\theta)] D_{\mathrm{Hi}}(\theta) + D_{KL}[p(x)]|p_{\theta}(x)];$$

and (2) [No good, simpler alternative] that for no such $f_{\theta} \in \mathcal{F}$ is the MLEO $D_{KL}[p(x)||p_{\theta}(x)]$ equal to zero. Then at the global minima (θ^*, ϕ^*) of the negative ELBO, the MLEO will be non-zero.

Proof

The proof is straightforward. Condition (1) of the theorem implies that the negative ELBO of f_{θ} will be lower than that of $f_{\theta_{GT}}$. That is, we can write:

$$-\text{ELBO}(\theta_{\text{GT}}, \phi_{\text{GT}}) = \Pr[\mathcal{X}_{\text{Hi}}(\theta_{\text{GT}})] D_{\text{Hi}}(\theta_{\text{GT}}) + \Pr[\mathcal{X}_{\text{Lo}}(\theta_{\text{GT}})] D_{\text{Lo}}(\theta_{\text{GT}})$$
(17)

$$= \Pr[\mathcal{X}_{\mathrm{Hi}}(\theta_{\mathrm{GT}})] D_{\mathrm{Hi}}(\theta_{\mathrm{GT}}) + (1 - \Pr[\mathcal{X}_{\mathrm{Hi}}(\theta_{\mathrm{GT}})]) D_{\mathrm{Lo}}(\theta_{\mathrm{GT}})$$
(18)

$$= \Pr[\mathcal{X}_{\mathrm{Hi}}(\theta_{\mathrm{GT}})] \left(D_{\mathrm{Hi}}(\theta_{\mathrm{GT}}) - D_{\mathrm{Lo}}(\theta_{\mathrm{GT}}) \right) + D_{\mathrm{Lo}}(\theta_{\mathrm{GT}})$$
(19)

$$> \Pr[\mathcal{X}_{\mathrm{Hi}}(\theta)] D_{\mathrm{Hi}}(\theta) + \Pr[\mathcal{X}_{\mathrm{Lo}}(\theta)] D_{\mathrm{Lo}}(\theta) + D_{\mathrm{KL}}[p(x)||p_{\theta}(x)]$$
(20)

$$-\text{ELBO}(\theta,\phi)$$

So we have that $-\text{ELBO}(\theta_{\text{GT}}, \phi_{\text{GT}}) > -\text{ELBO}(\theta, \phi)$. Note again that by construction ϕ_{GT} and ϕ are both optimal for θ_{GT} and θ , respectively.

Furthermore, if there is an $f_{\theta'} \in \mathcal{F}$ such that $-\text{ELBO}(\theta', \phi') < -\text{ELBO}(\theta, \phi)$, then it must also satisfy the conditions in assumption (1) and, hence, the global minima of the negative ELBO satisfy the conditions in assumption (1). By assumption (2), at the global minima of the negative ELBO, the MLEO $D_{\text{KL}}[p(x)||p_{\theta}(x)]$ cannot be equal to zero.

Theorem 1 shows that under conditions (1) and (2) the ELBO can prefer learning likelihood functions f_{θ} that reconstruct p(x) incorrectly, even when learning the ground-truth likelihood is possible. We again emphasize that this theorem is included for completeness, and that the main focus of the paper is to empirically demonstrate that under these two conditions, the VAE's performance *significantly* degrades on a variety of downstream tasks, as well as to provide novel benchmark data-sets that trigger this pathology.

C.2 Derivation of the observation noise variation that maximizes the ELBO

In practice, the noise variance of the data-set is unknown and it is common to estimate the variance as a hyper-parameter. Here, we show that learning the variance of ϵ either via hyper-parameter search or via direct optimization of the ELBO can be biased. We rewrite the negative ELBO:

$$\underset{\sigma_{\epsilon}^{(d)^2}}{\operatorname{argmin-ELBO}(\theta, \phi, \sigma_{\epsilon}^2)}$$
(21)

$$= \underset{\sigma_{\epsilon}^{(d)^2}}{\operatorname{argmin}} \quad \mathbb{E}_{p(x)} \left[\mathbb{E}_{q_{\phi}(z|x)} \left[-\log p_{\theta}(x|z) \right] + D_{\mathrm{KL}} \left[q_{\phi}(z|x) || p(z) \right] \right]$$
(22)

$$= \underset{\sigma_{\epsilon}^{(d)^{2}}}{\operatorname{argmin}} \quad \mathbb{E}_{p(x)} \left[\mathbb{E}_{q_{\phi}(z|x)} \left[-\log p_{\theta}(x|z) \right] \right]$$
(23)

$$= \underset{\sigma_{\epsilon}^{(d)^{2}}}{\operatorname{argmin}} \quad \mathbb{E}_{p(x)} \left[\mathbb{E}_{q_{\phi}(z|x)} \left[-\sum_{d=1}^{D} \log \left(\frac{1}{\sqrt{2\pi\sigma_{\epsilon}^{(d)^{2}}}} \cdot \exp \left(\frac{-(x^{(d)} - f_{\theta}(z)^{(d)})^{2}}{2\sigma_{\epsilon}^{(d)^{2}}} \right) \right) \right] \right]$$
(24)

$$= \underset{\sigma_{\epsilon}^{(d)^2}}{\operatorname{argmin}} \quad \sum_{d=1}^{D} \mathbb{E}_{p(x)} \left[\mathbb{E}_{q_{\phi}(z|x)} \left[\log \left(\sqrt{2\pi\sigma_{\epsilon}^{(d)^2}} \right) + \frac{(x^{(d)} - f_{\theta}(z)^{(d)})^2}{2\sigma_{\epsilon}^{(d)^2}} \right] \right]$$
(25)

$$= \underset{\sigma_{\epsilon}^{(d)^{2}}}{\operatorname{argmin}} \sum_{d=1}^{D} \mathbb{E}_{p(x)} \left[\mathbb{E}_{q_{\phi}(z|x)} \left[\log \left(\sigma^{(d)}_{\epsilon} \right) + \frac{(x^{(d)} - f_{\theta}(z)^{(d)})^{2}}{2\sigma_{\epsilon}^{(d)^{2}}} \right] \right]$$
(26)

$$= \underset{\sigma_{\epsilon}^{(d)^{2}}}{\operatorname{argmin}} \sum_{d=1}^{D} \log\left(\sigma^{(d)}_{\epsilon}\right) + \frac{1}{2\sigma_{\epsilon}^{(d)^{2}}} \cdot \underbrace{\mathbb{E}_{p(x)}\left[\mathbb{E}_{q_{\phi}(z|x)}\left[\left(x^{(d)} - f_{\theta}(z)^{(d)}\right)^{2}\right]\right]}_{C(\theta,\phi,d)}$$
(27)

Setting the gradient of the above with respect to σ_{ϵ}^2 equal to zero yields the following:

$$0 = -\frac{\partial}{\partial \sigma_{\epsilon}^{(d)}} \text{ELBO}(\theta, \phi, \sigma_{\epsilon}^{(d)})$$
(28)

$$=\frac{\sigma_{\epsilon}^{(d)^2} - C(\theta, \phi, d)}{\sigma^{(d)}_{\epsilon}^3}.$$
(29)

Thus, we can write,

$$\sigma_{\epsilon}^{(d)^2} = C(\theta, \phi, d) = \mathbb{E}_{p(x)} \left[\mathbb{E}_{q_{\phi}(z|x)} \left[(x^{(d)} - f_{\theta}(z)^{(d)})^2 \right] \right]$$
(30)

$$\approx \frac{1}{N} \sum_{n=1}^{N} \mathbb{E}_{q_{\phi}(z|x_n)} \left[(x_n^{(d)} - f_{\theta}(z)^{(d)})^2 \right].$$
(31)

Appendix D. Experimental Details

Initialization at Global Optima of the VAE Objective. The decoder function f_{θ} is initialized to the ground-truth using full supervision given the ground-truth z's and $f_{\theta_{\rm GT}}$. The encoder is initialized to $\phi_{\rm GT}$ by fixing the decoder at the ground-truth and maximizing the ELBO (with the 10 random restarts). We fix the observation error σ_{ϵ}^2 to that of the ground-truth model, and we fix a sufficiently flexible architecture – one that is significantly more expressive than needed to capture $f_{\theta_{\rm GT}}$ – to ensure that, if there exists an f_{θ} with simpler posteriors, it would be included in our feasible set \mathcal{F} . Lastly, we select the restart that yields the lowest value of the objective function.

Synthetic Data-sets. We use 4 synthetic data-sets for unsupervised VAEs (described in Appendix G), and 2 synthetic data-sets for semi-supervised VAEs (described in Appendix H), and generate 5 versions of each data-set (each with 5000/2000/2000 train/validation/test points). We use 3 real semi-supervised data-sets: Diabetic Retinopathy Debrecen (Antal and Hajdu, 2014), Contraceptive Method Choice (Alcala-Fdez et al., 2010; Dua and Graff, 2017) and the Titanic (Alcala-Fdez et al., 2010; Simonoff, 1997) data-sets, each with 10% observed labels, split in 5 different ways equally into train/validation/test.

Real Data-sets. We consider 3 UCI data-sets: Diabetic Retinopathy Debrecen (Antal and Hajdu, 2014), Contraceptive Method Choice (Alcala-Fdez et al., 2010; Dua and Graff, 2017) and the Titanic (Alcala-Fdez et al., 2010; Simonoff, 1997) data-sets. In these, we treat the outcome as a partially observed label (observed 10% of the time). We split the data 5 different ways into equally sized train/validation/test. On each split of the data, we run 5 random restarts and select the run that yielded the best value on the training objective, computed on the validation set.

Evaluation Metrics. To evaluate the quality of the generative model, we use the smooth kNN test statistic (Djolonga and Krause, 2017) on samples from the learned model vs. samples from the training set / ground-truth model as an alternative to log-likelihood, since log-likelihood has been shown to be problematic for evaluation because of its numerical instability / high variance (Theis et al., 2016; Wu et al., 2017). In the semi-supervised case, we also use the smooth kNN test statistic to compare p(x|y) with the learned $p_{\theta}(x|y)$. Finally, in cases where we may have model mismatch, we also evaluate the mutual information between x and each dimension of the latent space z, using the estimator presented in (Kraskov et al., 2004).

Architectures. On the synthetic data-sets, we use a leaky-ReLU encoder/decoder with 3 hidden layers, each 50 nodes. On the UCI data-sets, we use a leaky-ReLU encoder/decoder with 3 hidden layers, each 100 nodes.

Optimization. For optimization, we use the Adam optimizer (Kingma and Ba, 2014) with a learning rate of 0.001 and a mini-batch size of 100. We train for 100 epochs on synthetic data and for 20000 on real data (and verified convergence). We trained 5 random restarts on each of the split of the data. For semi-supervised data-sets with discrete labels, we used continuous relaxations of the categorical distribution with temperature 2.2 (Jang et al., 2016) as the variational family in order to use the reparameterization trick (Kingma and Welling, 2013).

Baselines. For our baselines, we compare the performance of an MFG MFG-VAE with that of a VAE trained with the Lagging Inference Networks (LIN) algorithm (still with an MFG variational family), since the algorithm claims to be able to escape local optima in training. Since the pathologies we describe are global optima, we do not expect LIN to mitigate the issues. We use Importance Weighted Autoencoders (IWAE) as an example of an inference algorithm that uses a more complex variational family. Since the pathologies described are exacerbated by a limited variational family, we expect IWAE to out-perform

the other two approaches. For each method, we select the hyper-parameters for which the best restart yields the best log-likelihood (using the smooth kNN test-statistic, described below).

Hyper-parameters. When using IWAE, let S be the number of importance samples used. When using the Lagging Inference Networks, let T be the threshold for determining whether the inference network objective has converged, and let R be the number of training iterations for which the loss is averaged before comparing with the threshold. When using semi-supervision, α determines the weight of the discriminator, and γ determines the weight of the labeled objective, \mathcal{L} . We grid-searched over all combination of the following sets of parameters:

Unsupervised data-sets:

- IWAE: $S \in \{3, 10, 20\}$
- Lagging Inference Networks: $T \in \{0.05, 0.1\}, R \in \{5, 10\}$

Semi-supervised synthetic data-sets:

- IWAE: $S \in \{3, 10, 20\}$
- Lagging Inference Networks: $T \in \{0.05, 0.1\}, R \in \{5, 10\}$
- All methods: $\alpha \in \{0.0, 0.1, 1.0\}, \gamma \in \{0.5, 1.0, 2.0, 5.0\}$

Semi-supervised real data-sets:

- IWAE: $S \in \{3, 10, 20\}$
- Lagging Inference Networks: $T \in \{0.05, 0.1\}, R \in \{5, 10\}$
- All methods: $\alpha \in \{0.0, 0.1, 1.0\}, \gamma \in \{0.5, 1.0, 2.0, 5.0\}, \sigma_{\epsilon}^2 \in \{0.01, 0.5\}$. On Titanic dimensionality of z is $\in \{1, 2\}$, on Contraceptive and Diabetic Retinopathy $\in \{2, 5\}$.

Hyper-parameter Selection. For each method, we selected the hyper-parameters that yielded the smallest value of the smooth kNN test statistic (indicating that they learned the p(x) best).

Appendix E. Quantitative Results

In this section, we present additional quantitative results for the paper, following the methodology described in Section 4 and experimental setup described in Appendix D.

E.1 Approximation of p(x) is poor when both conditions from Section 5.1 hold

Here we show that on data-sets for which the conditions from Section 5.1 hold, VAEs approximate p(x) poorly. First, consider the "Figure-8" Example in Figure 5a (described in Appendix G.1). For this data-set, values of z in $[-\infty, -3.0] \cup [3.0, \infty]$ map to similar values of x near (0, 0), where p(x) is high. We verify that, near x = (0, 0), the posteriors $p_{\theta_{\rm GT}}(z|x)$ are

| Data | IWAE | LIN | VAE |
|----------|-------------------|-------------------|-------------------|
| Clusters | 0.057 ± 0.028 | 0.347 ± 0.057 | 0.361 ± 0.083 |
| Figure-8 | 0.036 ± 0.013 | 0.040 ± 0.081 | 0.066 ± 0.014 |

Table 2: Comparison unsupervised learned vs. true data distributions via the smooth kNN test (lower is better). Hyper-parameters selected via smaller value of the loss function on the validation set.

multi-modal, satisfying condition (1). We verify condition (2) is satisfied by considering all continuous parameterizations of the "Figure-8" curve: any such parametrization will result in a function f_{θ} for which distant values of z map to similar values near (0,0) and thus the posterior matching objective (PMO) will be high. As predicted, the learned generative model approximates p(x) poorly, learning posteriors that are simpler than those of the ground-truth model (see Table 2). Moreover, Figure 10b shows exactly how f_{θ} was regularized to induce simpler posteriors, by curling away from itself so to reduce the number of regions in latent space that decodes to the same neighborhood of x.

Next, consider the "Clusters" Example in Figure 5b (described in Appendix G.4). For this data-set, $f_{\theta_{\text{GT}}}$ is a smooth step-function embedded on a circle. Regions in which $f_{\theta_{\text{GT}}}^{-1}/dx$ is high (i.e. the steps) correspond to regions in which p(x) is high. The interleaving of highdensity and low-density regions on the manifold yield a multi-modal posterior (see Figure 13c). Since the majority of points lie in the clusters (and have a multi-modal posterior), condition (1) is satisfied, and since there does not exist an alternative parameterization for a step-function on a circle, condition (2) is satisfied. As predicted, the learned generative model approximates p(x) poorly (see Table 2). Figure 13d shows the learned model reduces the slope of the steps in order to learn simpler posteriors, thus compromising the learned p(x).

To show that these issues occur because the MFG variational family over-regularizes the generative model, we compare VAE with LIN and IWAE (Table 2). As expected, IWAE learns p(x) better than LIN, which outperforms the VAE (Figure 5a). Like the VAE, LIN compromises learning the data distribution in order to learn simpler posteriors, since it also uses an MFG variational family. In contrast, IWAE is able to learn more complex posteriors and thus compromises p(x) far less. However, note that with 20 importance samples, IWAE still does not learn p(x) perfectly.

E.2 Approximation of p(x) is un-compromised when only one condition from Section 5.1 holds

What happens if the portion of observations with highly non-Gaussian posterior is small? or if there exists an alternative function that explains p(x) well? Here, we present two benchmarks – one for which condition (1) is not satisfied (Figure 5c) and one for which condition (2) is not satisfied (Figure 5d) – and demonstrate that in both cases an MFG-VAE estimates p(x) well.

Benchmark: approximation of p(x) may be fine when only condition (2) holds. What happens if the observations with highly non-Gaussian posterior were few in number? Consider the "Circle" Example in Figure 5c (described in Appendix G.2). Here, the regions that have non-Gaussian posteriors are near $x \approx (1.0, 0.0)$, since $z \in [-\infty, -3.0] \cup [3.0, \infty]$ map to points near (1.0, 0.0). However, since the overall number of such points is small, the VAE objective does not trade-off capturing p(x) for easy posterior approximation. Indeed, we see that VAE training is capable of recovering p(x), regardless of whether training was initialized randomly or at the ground-truth.

Benchmark: approximation of p(x) may be fine when only condition (1) holds. We now study the case where the true posterior has a high PMO for a large portion of x's, but there exists an f_{θ} in our realizable set \mathcal{F} that approximates p(x) well and has simple posteriors. Consider the "Absolute-Value" Example visualized in Figure 5d. Although the posteriors under the ground-truth generative model are complex, there is an alternative likelihood $f_{\theta}(z)$ that models p(x) equally well and has simpler posteriors, and this is the model selected by the VAE objective, regardless of whether training was initialized randomly or at the ground-truth. Details in Appendix G.3.

E.3 VAEs trade-off between generating realistic data and realistic counterfactuals in semi-supervision

Trade-offs when labels are discrete. The trade-off between realistic data and realistic counterfactuals generation is demonstrated in the "Discrete Semi-Circle" Example, visualized in Figure 6 (details in Appendix H.1). The VAE is able to learn the data manifold and distribution well (Figure 6i). However, the learned model has a simple posterior in comparison to the true posterior (Figure 17e). In fact, the learned $f_{\theta}(z, y)$ is collapsed to the same function for all values of y (Figure 6c). As a result, $p_{\theta}(x|y) \approx p_{\theta}(x)$ under the learned model (Figure 6f). We call this phenomenon "functional collapse". As expected, functional collapse occurs when training with LIN as well (Figure 18). In contrast, IWAE is able to learn two distinct data conditionals $p_{\theta}(x|y)$, but it does so at a cost. *Since IWAE does not regularize the generative model, it overfits* (Figure 6b). Table 3 shows that IWAE learns p(x) worse than the VAE, while Table 4 shows that it learns p(x|y) significantly better. We see a similar pattern in the real data-sets (see Tables 5 and 6).

Trade-offs when labels are continuous. When y is discrete, we can lower-bound the number of modes of $p_{\theta}(z|x)$ by the number of distinct values of y, and choose a variational family that is sufficiently expressive. But when y is continuous, we cannot easily bound the complexity of $p_{\theta}(z|x)$. In this case, we show that the same trade-off between realistic data and realistic counterfactuals exists, and that there is an *additional* pathology introduced by the discriminator $q_{\phi}(y|x)$ (Equation 11). Consider the "Continuous Semi-Circle" Example, visualized in Figure 20b (details in Appendix H.2). Here, since the posterior $p_{\theta}(y|x)$ is bimodal, encouraging the MFG discriminator $q_{\phi}(y|x)$ to be predictive will collapse $f_{\theta}(z, y)$ to the same function for all y (Figure 20b). So as we increase α (the priority placed on prediction), our predictive accuracy increases at the cost of collapsing $p_{\theta}(x|y)$ towards $p_{\theta}(x)$. The latter will result in low-quality counterfactuals (see Figure 20c). Like in the discrete case, γ still controls the tradeoff between realistic data and realistic counterfactuals; in the continuous case, α additionally controls the tradeoff between realistic and realistic counterfactuals and predictive accuracy. Table 4 shows that IWAE is able to learn p(x) better than VAE and LIN, as expected, but the naive addition of the discriminator to IWAE means that it

learns p(x|y) *no better than the other two models* (see below for an explanation); that is, with the naive discriminator, just like the VAE and LIN, IWAE suffers from functional collapse (see Figure 22).

Naive adaptation of IWAE for semi-supervision introduces new pathologies. The goal of the discriminator is to ensure that the approximate posterior of y|x is predictive, as it would be under the true posterior. The approximate posterior implied by the IWAE objective, however, is not the one given by the IWAE encoder $q_{\phi}(z|x)$, and has a rather complex and uninterpretable form, $q_{IW}(z|x)$ (Cremer et al., 2017). Incorporating the approximate posterior of y|x induced by the IWAE objective into the semi-supervised objective would require an intractable marginalization of $q_{IW}(z|x)$ over z. Although some work proposes to use with lower bounds (Siddharth et al., 2017) on $q_{\phi}(z, y|x)$ marginalized over z, the discriminator in these cases is nonetheless different from the approximate posterior induced by the IWAE objective. This may be an additional factor of the poor performance of IWAE in the semi-supervised setting with continuous y.

| Data | IWAE | LIN | VAE |
|------------------------|-------------------|-------------------|-------------------|
| Discrete Semi-Circle | 0.694 ± 0.096 | 0.703 ± 0.315 | 0.196 ± 0.078 |
| Continuous Semi-Circle | 0.015 ± 0.011 | 0.128 ± 0.094 | 0.024 ± 0.014 |

Table 3: Comparison of semi-supervised learned vs. true data distributions via the smooth kNN test (lower is better). Hyper-parameters selected via the smooth kNN test-statistic computed on the data marginals.

| | IWAE | | LIN | | VAE | |
|--|----------|----------|----------|----------|----------|----------|
| Data | Cohort 1 | Cohort 2 | Cohort 1 | Cohort 2 | Cohort 1 | Cohort 2 |
| Discrete Semi-Circle Continuous Semi-Circle | | | | | | |

Table 4: Comparison of semi-supervised learned $p_{\theta}(x|y)$ with ground-truth p(x|y) via the smooth kNN test statistic (smaller is better). Hyper-parameters selected via smallest smooth kNN test statistic computed on the data marginals. For the discrete data, the cohorts are p(x|y=0) and p(x|y=1), and for the continuous data, the cohorts are p(x|y=-3.5) and p(x|y=3.5).

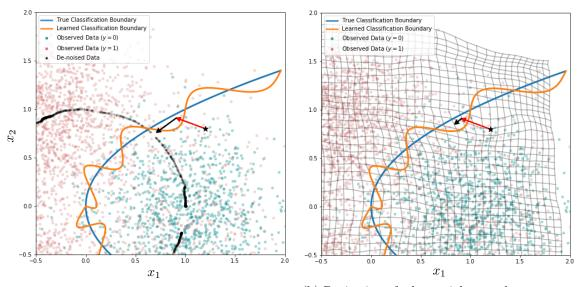
| | IWAE | VAE |
|----------------------|-------------------|-------------------|
| Diabetic Retinopathy | 3.571 ± 2.543 | 6.206 ± 1.035 |
| Contraceptive | 1.740 ± 0.290 | 2.147 ± 0.225 |
| Titanic | 2.794 ± 1.280 | 1.758 ± 0.193 |

Table 5: Comparison of semi-supervised learned vs. true data distributions via the smooth kNN test (lower is better). Hyper-parameters selected via the smooth kNN test-statistic computed on the data marginals.

| | IWAE | | VAE | | | |
|----------------------|-------------------|-------------------|-------------------|-------------------|-------------------|-----------------|
| | Cohort 1 | Cohort 2 | Cohort 3 | Cohort 1 | Cohort 2 | Cohort 3 |
| Diabetic Retinopathy | 4.240 ± 1.219 | 4.357 ± 3.417 | N/A | 5.601 ± 0.843 | 8.008 ± 1.096 | N/A |
| Contraceptive | 7.838 ± 1.138 | 5.521 ± 3.519 | 6.626 ± 2.571 | 5.388 ± 0.788 | 4.994 ± 0.932 | 3.722 ± 0.488 |
| Titanic | 3.416 ± 0.965 | 6.923 ± 1.924 | N/A | 3.730 ± 0.866 | 8.572 ± 1.766 | N/A |

Table 6: Comparison of semi-supervised learned vs. true conditional distributions p(x|y) via the smooth kNN test (lower is better). Hyper-parameters selected via the smooth kNN test-statistic computed on the data marginals.

Appendix F. Defense Against Adversarial Perturbations Requires the True Observation Noise and Latent Dimensionality



(a) Projection of adversarial example onto true manifold.

(b) Projection of adversarial example onto manifold learned given model mismatch.

Figure 7: Comparison of projection of adversarial example onto ground-truth vs. learned manifold. The star represents the original point, perturbed by the red arrow, and then projected onto the manifold by the black arrow.

As a defense against adversarial attacks, manifold-based approaches de-noise the data before feeding it into a classifier with the hope that the de-noising will remove the adversarial perturbation from the data (Jalal et al., 2017; Meng and Chen, 2017; Samangouei et al., 2018; Hwang et al., 2019; Jang et al., 2019). In this section, we argue that a correct decomposition of the data into $f_{\theta}(z)$ and ϵ (or "signal" and "noise") is necessary to prevent against certain perturbation-based adversarial attacks.

Assume that our data was generated as follows:

$$z \sim p(z)$$

$$\epsilon \sim \mathcal{N}(0, \sigma_{\epsilon}^{2} \cdot I)$$

$$x|z \sim f_{\theta_{\mathrm{GT}}}(z) + \epsilon$$

$$y|z \sim \operatorname{Cat}\left(g_{\psi} \circ f_{\theta_{\mathrm{GT}}}(z)\right)$$
(32)

Let $\mu_{\phi}(x)$ denote the mean of the encoder and let $M_{\theta,\phi}(x) = f_{\theta} \circ \mu_{\phi}(x)$ denote a projection onto the manifold. Our goal is to prevent adversarial attacks on a given discriminative classifier that predicts y|x – that is, we want to ensure that there does not exist any η such that $x_n + \eta$ is classified with a different label than y_n by the learned classifier and not by the ground-truth classifier. Since the labels y are computed as a function of the de-noised data, $f_{\theta_{\text{GT}}}(z)$, the true classifier is only defined on the manifold M (marked in blue in Figure 7). As such, any learned classifier (in orange) will intersect the true classifier on M, but may otherwise diverge from it away from the manifold. This presents a vulnerability against adversarial perturbations, since now any x can be perturbed to cross the learned classifier's boundary (in orange) to flip its label, while its true label remains the same, as determined by the true classifier (in blue). To protect against this vulnerability, existing methods de-noise the data by projecting it onto the manifold before classifying. Since the true and learned classifiers intersect on the manifold, in order to flip an x's label, the x must be perturbed to cross the true classifier's boundary (and not just the learned classifier's boundary). This is illustrated in Figure 7a: the black star represents some data point, perturbed (by the red arrow) by an adversary to cross the learned classifier's boundary but not the true classifier's boundary. When projected onto the manifold (by the black arrow), the adversarial attack still falls on the same side of the true classifier and the learned classifier, rendering the attack unsuccessful and this method successful.

However, if the manifold is not estimated correctly from the data (i.e. if the ground-truth dimensionality of the latent space and the observation noise σ_{ϵ}^2 are poorly estimated), this defense may fail. Consider, for example, the case in which $f_{\theta}(z)$ is modeled with a VAE with a larger dimensional latent space and a smaller observation noise than the ground-truth model. Figure 7b shows a uniform grid in x's space projected onto the manifold learned by this mismatched model. The figure shows that the learned manifold barely differs from the original space, since the latent space of the VAE compensates for the observation noise ϵ and thus does not de-noise the observation. When the adversarial attack is projected onto the manifold, it barely moves and is thus left perturbed. As the figure shows, the attack crosses the learned classifier's boundary but not the true boundary and is therefore successful.

Appendix G. Unsupervised Pedagogical Examples

In this section, we describe in detail the unsupervised pedagogical examples used in the paper and the properties that cause them to trigger the VAE pathologies. For each one of these example decoder functions, we fit a surrogate neural network f_{θ} using full supervision (ensuring that the MSE < 1e - 4 and use that f_{θ} to generate the actual data used in the experiments.

G.1 Figure-8 Example

Generative Process:

$$z \sim \mathcal{N}(0, 1)$$

$$\epsilon \sim \mathcal{N}(0, \sigma_{\epsilon}^{2} \cdot I)$$

$$u(z) = (0.6 + 1.8 \cdot \Phi(z)) \pi$$

$$x|z = \underbrace{\left[\frac{\sqrt{2}}{2} \cdot \frac{\cos(u(z))}{\sin(u(z))^{2} + 1}}_{\sqrt{2} \cdot \frac{\cos(u(z))\sin(u(z))}{\sin(u(z))^{2} + 1}}\right]}_{f_{\theta_{\mathrm{GT}}}(z)} + \epsilon$$
(33)

where $\Phi(z)$ is the Gaussian CDF and $\sigma_{\epsilon}^2 = 0.02$ (see Figure 10).

Properties: In this example, values of z on $[-\infty, -3.0]$, $[3.0, \infty]$ and in small neighborhoods of z = 0 all produce similar values of x, namely $x \approx 0$; as such, the true posterior $p_{\theta_{\rm GT}}(z|x)$ is multi-modal in the neighborhood of x = 0 (see Figure 10c), leading to high PMO. Additionally, in the neighborhood of $x \approx 0$, p(x) is high. Thus, condition (1) from Section 5.1 is satisfied. One can verify condition (2) is satisfied by considering all continuous parameterizations of a figure-8 curve. Any such parametrization will result in an f_{θ} for which far-away values of z lead to nearby values of x and thus in high PMO value for points near x = 0.

G.2 Circle Example

Generative Process:

$$z \sim \mathcal{N}(0, 1)$$

$$\epsilon \sim \mathcal{N}(0, \sigma_{\epsilon}^{2} \cdot I)$$

$$x|z = \underbrace{\begin{bmatrix} \cos(2\pi \cdot \Phi(z)) \\ \sin(2\pi \cdot \Phi(z)) \end{bmatrix}}_{f_{\theta_{\mathrm{GT}}}(z)} + \epsilon$$
(34)

where $\Phi(z)$ is the Gaussian CDF and $\sigma_{\epsilon}^2 = 0.01$ (see Figure 8).

Properties: In this example, the regions of the data-space that have a non-Gaussian posterior are near $x \approx [1.0, 0.0]$, since in that neighborhood, $z \in [-\infty, -3.0]$ and $z \in [3.0, \infty]$ both generate nearby values of x. Thus, this model only satisfies condition (2) from Section 5.1. However, since overall the number of x's for which the posterior is non-Gaussian are few, the VAE objective does not need to trade-off capturing p(x) for easy posterior approximation. We see that traditional training is capable of recovering p(x), regardless of whether training was initialized randomly or at the ground-truth (see Figure 8).

G.3 Absolute-Value Example

Generative Process:

$$z \sim \mathcal{N}(0, 1)$$

$$\epsilon \sim \mathcal{N}(0, \sigma_{\epsilon}^{2} \cdot I)$$

$$x|z = \underbrace{\begin{bmatrix} |\Phi(z)| \\ |\Phi(z)| \end{bmatrix}}_{f_{\theta_{\mathrm{GT}}}(z)} + \epsilon$$
(35)

where $\Phi(z)$ is the Gaussian CDF and $\sigma_{\epsilon}^2 = 0.01$ (see Figure 9).

Properties: In this example, the posterior under $f_{\theta_{\text{GT}}}$ cannot be well approximated using an MFG variational family (see Figure 9c). However, there does exist an alternative likelihood function $f_{\theta}(z)$ (see 9b) that explains p(x) equally well and has simpler posterior 9d. As such, this model only satisfies condition (1) from Section 5.1.

G.4 Clusters Example

Generative Process:

$$z \sim \mathcal{N}(0, 1)$$

$$\epsilon \sim \mathcal{N}(0, \sigma_{\epsilon}^{2} \cdot I)$$

$$u(z) = \frac{2\pi}{1 + e^{-\frac{1}{2}\pi z}}$$

$$t(u) = 2 \cdot \tanh\left(10 \cdot u - 20 \cdot \lfloor u/2 \rfloor - 10\right) + 4 \cdot \lfloor u/2 \rfloor + 2$$

$$x|z = \underbrace{\left[\cos(t(u(z))) \right]}_{\text{Sin}(t(u(z)))} + \epsilon$$
(36)

where $\sigma_{\epsilon}^2 = 0.2$.

Properties: In this example, $f_{\theta_{\text{GT}}}$ is a step function embedded on a circle. Regions in which $\frac{df_{\theta_{\text{GT}}}^{-1}}{dx}$ is high (i.e. the steps) correspond to regions in which p(x) is high. The interleaving of high-density and low-density regions on the manifold yield a multi-modal posterior (see Figure 13c). For this model, both conditions from Section 5.1 hold. In this example, we again see that the VAE objective learns a model with a simpler posterior (see Figure 13d) at the cost of approximating p(x) well (see Figure 13a).

G.5 Spiral Dots Example

Generative Model:

$$z \sim \mathcal{N}(0, 1)$$

$$\epsilon \sim \mathcal{N}(0, \sigma_{\epsilon}^{2} \cdot I)$$

$$u(z) = \frac{4\pi}{1 + e^{-\frac{1}{2}\pi z}}$$

$$t(u) = \tanh\left(10 \cdot u - 20 \cdot \lfloor u/2 \rfloor - 10\right) + 2 \cdot \lfloor u/2 \rfloor + 1$$

$$x|z = \underbrace{\begin{bmatrix} t(u(z)) \cdot \cos(t(u(z))) \\ t(u(z)) \cdot \sin(t(u(z))) \end{bmatrix}}_{f_{\theta_{\mathrm{GT}}}(z)} + \epsilon$$
(37)

where $\sigma_{\epsilon}^2 = 0.01$.

Properties: In this example, $f_{\theta_{\text{GT}}}$ a step function embedded on a spiral. Regions in which $\frac{df_{\theta_{\text{GT}}}^{-1}}{dx}$ is high (i.e. the steps) correspond to regions in which p(x) is high. The interleaving of high-density and low-density regions on the manifold yield a multi-modal posterior (see Figure 16c). In this example, we again see that the VAE objective learns a model with a simpler posterior (see Figure 16d) at the cost of approximating p(x) well (see Figure 16a). Furthermore, for this model the VAE objective highly misestimates the observation noise.

Appendix H. Semi-Supervised Pedagogical Examples

In this section, we describe in detail the semi-supervised pedagogical examples used in the paper and the properties that cause them to trigger the VAE pathologies. For each one of these example decoder functions, we fit a surrogate neural network f_{θ} using full supervision (ensuring that the MSE < 1e - 4 and use that f_{θ} to generate the actual data used in the experiments.

H.1 Discrete Semi-Circle Example

Generative Process:

$$z \sim \mathcal{N}(0, 1)$$

$$y \sim \text{Bern}\left(\frac{1}{2}\right)$$

$$\epsilon \sim \mathcal{N}(0, \sigma_{\epsilon}^{2} \cdot I)$$

$$x|z, y = \underbrace{\begin{bmatrix}\cos\left(\mathbb{I}(y=0) \cdot \pi \cdot \sqrt{\Phi(z)} + \mathbb{I}(y=1) \cdot \pi \cdot \Phi(z)^{3}\right)\\\sin\left(\mathbb{I}(y=0) \cdot \pi \cdot \sqrt{\Phi(z)} + \mathbb{I}(y=1) \cdot \pi \cdot \Phi(z)^{3}\right)\\\underbrace{\sin\left(\mathbb{I}(y=0) \cdot \pi \cdot \sqrt{\Phi(z)} + \mathbb{I}(y=1) \cdot \pi \cdot \Phi(z)^{3}\right)}_{f_{\theta_{\text{GT}}}(z, y)} + \epsilon$$
(38)

where Φ is the CDF of a standard normal and $\sigma_{\epsilon}^2 = 0.01$.

Properties: We designed this data-set to specifically showcase issues with the semisupervised VAE objective. As such, we made sure that the data marginal p(x) of this example will be learned well using unsupervised VAE (trained on the x's only) This way we can focus on the new issues introduced by the semi-supervised objective.

For this ground-truth model, the posterior of the un-labeled data $p_{\theta_{\rm GT}}(z|x)$ is bimodal, since there are two functions that could have generated each x: $f_{\theta_{\rm GT}}(y=0,z)$ and $f_{\theta_{\rm GT}}(y=1,z)$. As such, approximating this posterior with an MFG will encourage the semi-supervised objective to find a model for which $f_{\theta_{\rm GT}}(y=0,z) = f_{\theta_{\rm GT}}(y=1,z)$ (see Figure 17b). When both functions collapse to the same function, $p_{\theta}(x|y) \approx p_{\theta}(x)$ (see Figure 17c). This will prevent the learned model from generating realistic counterfactuals.

H.2 Continuous Semi-Circle Example

Generative Process:

$$z \sim \mathcal{N}(0, 1)$$

$$y \sim \mathcal{N}(0, 1)$$

$$h(y) = B^{-1}(\Phi(y); 0.2, 0.2)$$

$$\epsilon \sim \mathcal{N}(0, \sigma_{\epsilon}^{2} \cdot I)$$

$$x|z, y = \underbrace{\begin{bmatrix} \cos\left(h(y) \cdot \pi \cdot \sqrt{\Phi(z)} + (1 - h(y)) \cdot \pi \cdot \Phi(z)^{3}\right) \\ \sin\left(h(y) \cdot \pi \cdot \sqrt{\Phi(z)} + (1 - h(y)) \cdot \pi \cdot \Phi(z)^{3}\right) \end{bmatrix}}_{f_{\theta_{GT}}(z, y)} + \epsilon$$
(39)

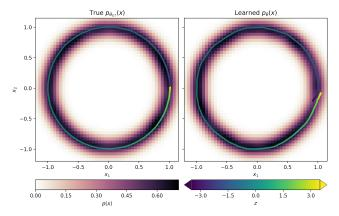
where Φ is the CDF of a standard normal and $B^{-1}(.;\alpha,\beta)$ is the inverse CDF of the beta distribution.

Properties: As in the "Discrete Semi-Circle Example", we designed this data-set to have a p(x) that the VAE objective would learn well so we can focus on the new issues introduced by the semi-supervised objective. The data-set demonstrates the same pathologies in the semi-supervised objective as shown by "Discrete Semi-Circle Example" with the addition of yet another pathology: since the posterior $p_{\theta}(y|x)$ is bimodal in this example, encouraging an MFG $q_{\phi}(y|x)$ discriminator to be predictive will collapse $f_{\theta}(z, y)$ to the same function for all values of y (see Figure 20b) As such, as we increase α , the better our predictive accuracy will be but the more $p_{\theta}(x|y) \rightarrow p_{\theta}(x)$, causing the learned model to generate poor quality counterfactuals (see Figure 20c).

Appendix I. Qualitative Results

- Qualitative results to support the need for both conditions from Section 5.1: Figures 8, 9.
- Qualitative demonstration of unsupervised VAE pathologies: Figures 10, 11, 12, 13, 14, 15, 16.
- Qualitative demonstration of semi-supervised VAE pathologies: Figures 17, 18, 19, 20, 21, 22.

• When learning compressed representations, posterior is simpler for mismatched models: Figures 23, 24.



(a) True vs. learned $p_{\theta}(x)$, and learned vs. true $f_{\theta}(z)$, colored by the value of z.

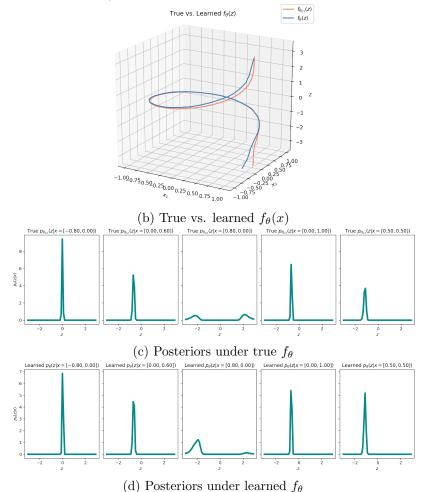


Figure 8: MFG-VAE trained on the Circle Example. In this toy data, condition (2) holds from Section 5.1 holds and condition (1) does not. To see this, notice that most examples of the posteriors are Gaussian-like, with the exception of the posteriors near x = [1.0, 0.0], which are bimodal since in that neighborhood, x could have been generated using either z > 3.0 or using z < -3.0. Since only a few training points have a high posterior matching objective, a VAE is able to learn the data distribution well.

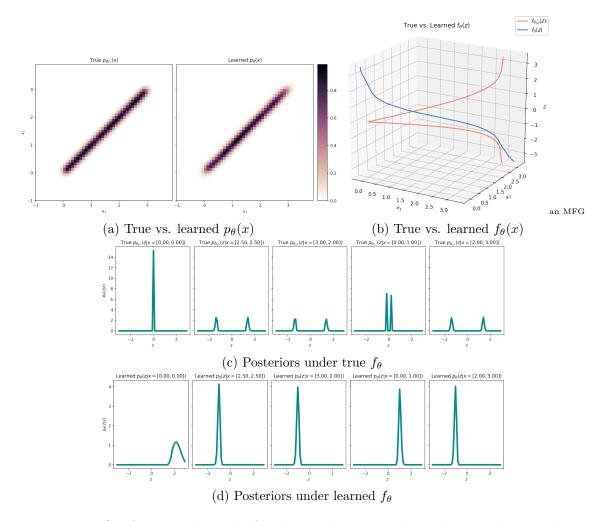
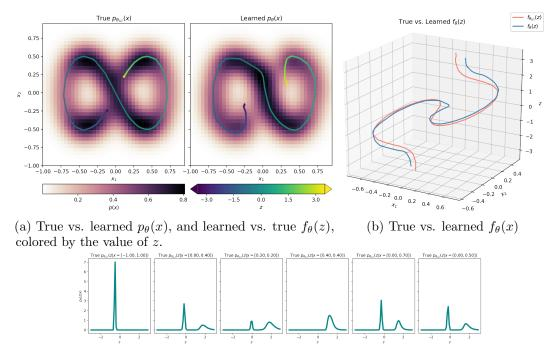
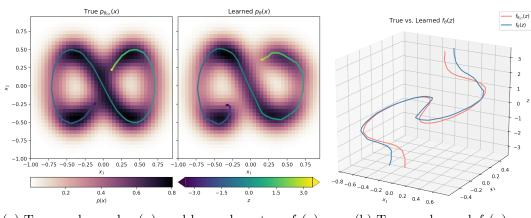


Figure 9: MFG-VAE trained on the Absolute-Value Example. In this toy data, condition (1) from Section 5.1 holds and condition (2) does not. To see this, notice that the function f_{θ} learned with a VAE is completely different than the ground-truth f_{θ} , and unlike the ground-truth f_{θ} which has bimodal posteriors, the learned f_{θ} has unimodal posteriors (which are easier to approximate with an MFG). As such, a VAE is able to learn the data distribution well.



(c) Posteriors under true f_{θ} $\int_{\frac{1}{2}} \int_{\frac{1}{2}} \int_{\frac{$

Figure 10: MFG-VAE trained on the Figure-8 Example. In this toy data, both conditions from Section 5.1 hold. The VAE learns a generative model with simpler posterior than that of the ground-truth, though it is unable to completely simplify the posterior as in the Absolute-Value Example. To learn a generative model with a simpler posterior, it curves the learned function f_{θ} at z = -3.0 and z = 3.0 away from the region where z = 0. This is because under the true generative model, the true posterior $p_{\theta}(z|x)$ in the neighborhood of $x \approx 0$ has modes around either z = 0 and z = 3.0, or around z = 0 and z = -3.0, leading to a high posterior matching objective.



(a) True vs. learned $p_{\theta}(x)$, and learned vs. true $f_{\theta}(z)$, (b) True vs. learned $f_{\theta}(x)$ colored by the value of z.

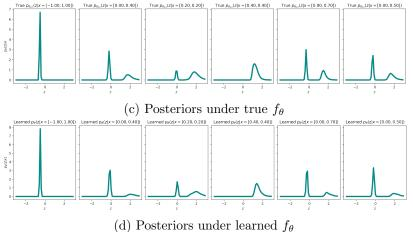
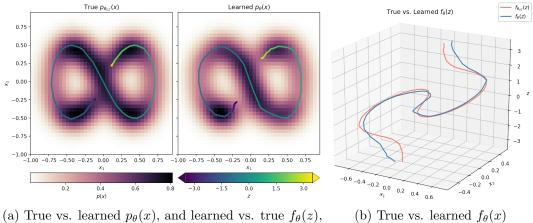


Figure 11: VAE with Lagging Inference Networks (LIN) trained on the Figure-8 Example. While LIN may help escape local optima, on this data, the training objective is still biased away from learning the true data distribution. As such, LIN fails in the same way an MFG-VAE does (see Figure 10).



(a) True vs. learned $p_{\theta}(x)$, and learned vs. true $f_{\theta}(z)$, (b) True vs. learned $f_{\theta}(x)$ colored by the value of z.

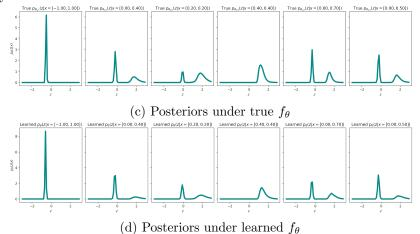
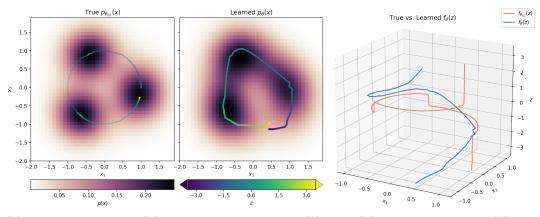


Figure 12: IWAE trained on the Figure-8 Example. In this toy data, both conditions from Section 5.1 hold. The IWAE learns a generative model with a slightly simpler posterior than that of the ground-truth. This is because even with the number of importance samples as large as S = 20, the variational family implied by the IWAE objective is not sufficiently expressive. The objective therefore prefers to learn a model with a lower data marginal likelihood. While increasing $S \to \infty$ will resolve this issue, it is not clear how large a S is necessary and whether the additional computational overhead is worth it.



(a) True vs. learned $p_{\theta}(x)$, and learned vs. true $f_{\theta}(z)$, (b) True vs. learned $f_{\theta}(x)$ colored by the value of z.

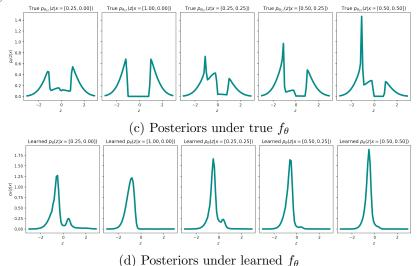
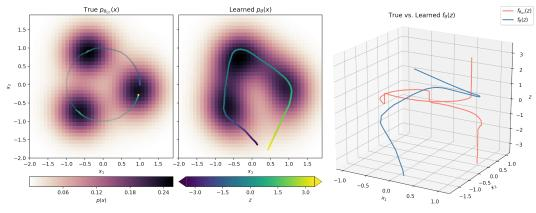


Figure 13: MFG-VAE trained on the Clusters Example. In this toy data, both conditions from Section 5.1 hold. The VAE learns a generative model with simpler posterior than that of the ground-truth, though it is unable to completely simplify the posterior as in the Absolute-Value Example. To learn a generative model with a simpler posterior, it learns a model with a function $f_{\theta}(z)$ that, unlike the ground-truth function, does not have steep areas interleaved between flat areas. As such, the learned model is generally more flat, causing the learned density to be "smeared" between the modes.



(a) True vs. learned $p_{\theta}(x)$, and learned vs. true $f_{\theta}(z)$, (b) True vs. learned $f_{\theta}(x)$ colored by the value of z.

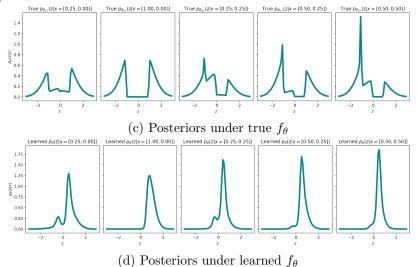
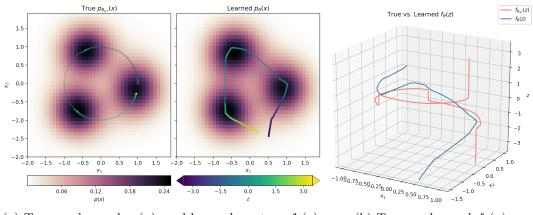


Figure 14: VAE with Lagging Inference Networks (LIN) trained on the Clusters Example. While LIN may help escape local optima, on this data, the training objective is still biased away from learning the true data distribution. As such, LIN fails in the same way an MFG-VAE does (see Figure 13).



(a) True vs. learned $p_{\theta}(x)$, and learned vs. true $f_{\theta}(z)$, (b) True vs. learned $f_{\theta}(x)$ colored by the value of z.

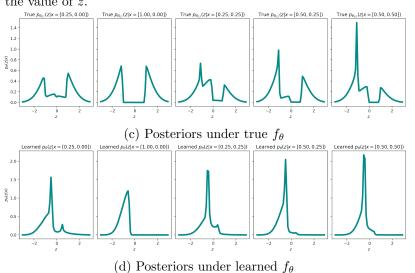
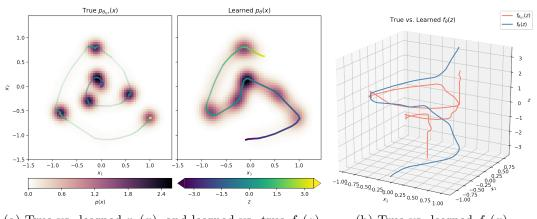


Figure 15: IWAE trained on the Clusters Example. In this toy data, both conditions from Section 5.1 hold. IWAE is able to learn the ground-truth data distribution while finding a generative model with a simpler posterior than that of the ground-truth model.



(a) True vs. learned $p_{\theta}(x)$, and learned vs. true $f_{\theta}(z)$, (b) True vs. learned $f_{\theta}(x)$ colored by the value of z.

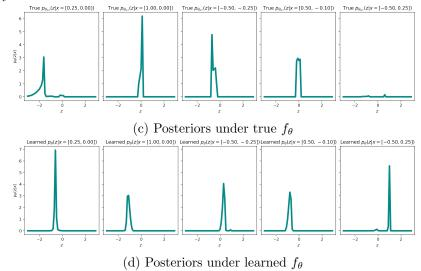


Figure 16: MFG-VAE trained on the Spiral-Dots Example jointly over $\theta, \phi, \epsilon_{\epsilon}^2$. In this toy data, the ELBO drastically misestimates the observation noise. The VAE learns a generative model with simpler posterior than that of the ground-truth, though it is unable to completely simplify the posterior as in the Absolute-Value Example. To learn a generative model with a simpler posterior, it learns a model with a function $f_{\theta}(z)$ that, unlike the ground-truth function, does not have steep areas interleaved between flat areas. As such, the learned model is generally more flat, causing the learned density to be "smeared" between the modes. Moreover due to the error in approximating the true posterior with an MFG variational family, the ELBO misestimates σ_{ϵ}^2 .

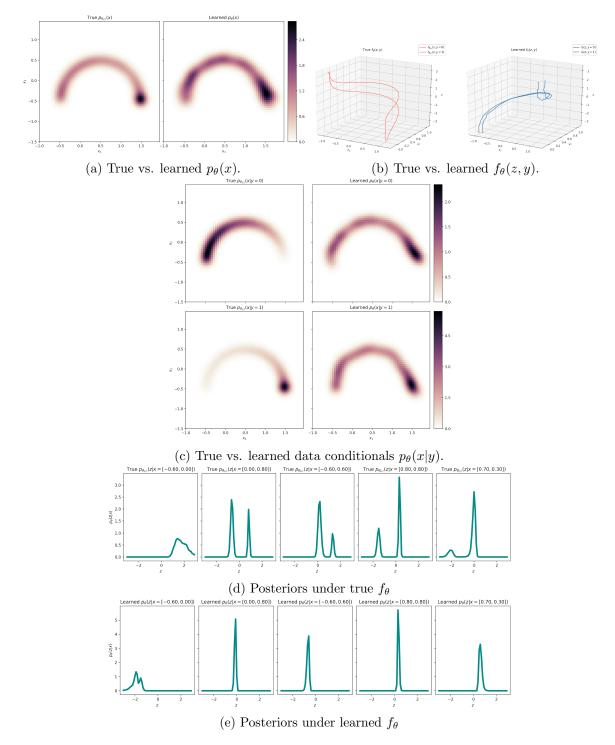


Figure 17: Semi-Supervised MFG-VAE trained on the Discrete Semi-Circle Example. While using semi-supervision, a VAE is still able to learn the p(x) relatively well. However, in this example, given x there is uncertainty as to whether it was generated from $f_{\theta}(y = 0, z)$ or from $f_{\theta}(y = 1, z)$, the posterior $p_{\theta}(z|x)$ is bimodal and will cause a high posterior matching objective. Since semi-supervised VAE objective prefers models with simpler posteriors, the VAE learns a unimodal posterior by collapsing $f_{\theta}(y = 0, z) = f_{\theta}(y = 1, z)$, causing $p(x|y = 0) \approx p(x|y = 1) \approx p(x)$. The learned model will therefore generate poor sample quality counterfactuals.

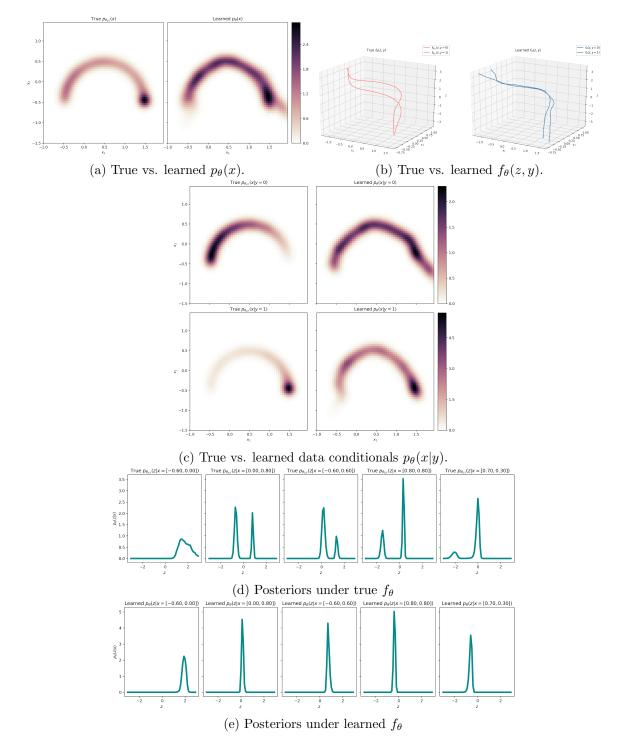


Figure 18: Semi-Supervised VAE trained with Lagging Inference Networks (LIN) trained on the Discrete Semi-Circle Example. While LIN may help escape local optima, on this data, the training objective is still biased away from learning the true data distribution. As such, LIN fails in the same way an MFG-VAE does (see Figure 17).

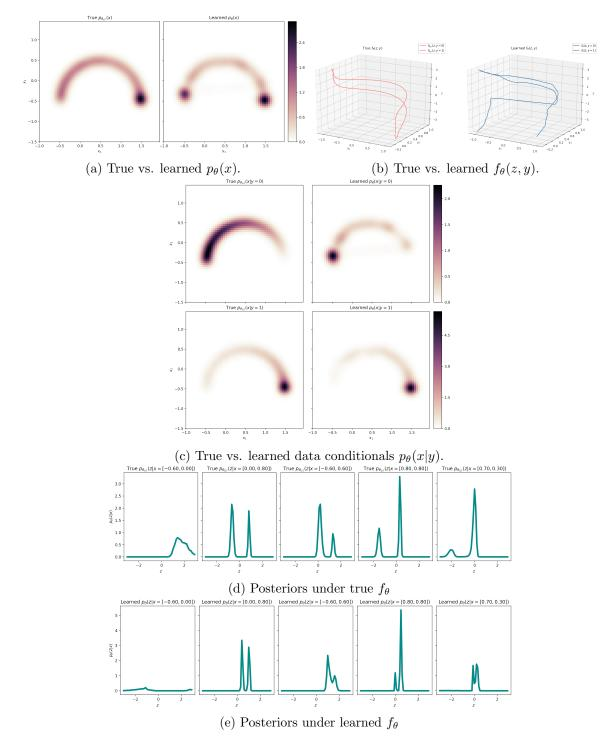


Figure 19: Semi-Supervised IWAE trained on the Discrete Semi-Circle Example. While using semi-supervision, a IWAE is still able to learn the p(x) and p(x|y) better than a VAE. This is because it allows for more complicated posteriors and therefore does not collapse $f_{\theta}(y=0,z) = f_{\theta}(y=1,z)$. However, since IWAE has a more complex variational family, the variational family no longer regularizes the function f_{θ} . As such, in order to put enough mass on the left-side of the semi-circle, f_{θ} jumps sharply from the right to the left, as opposed to preferring a simpler function such as the ground-truth function.

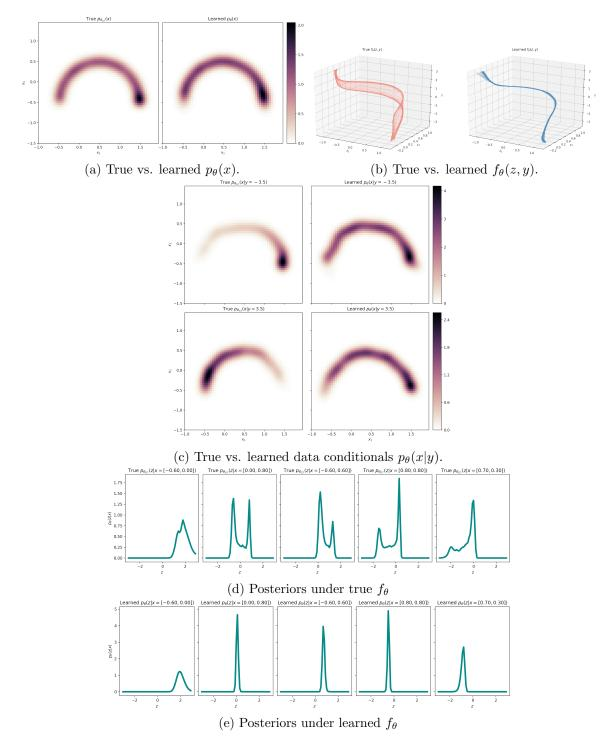


Figure 20: Semi-Supervised MFG-VAE trained on the Continuous Semi-Circle Example. In this example, the VAE exhibits the same problems as in the Discrete Semi-Circle Example (Figure 20). However, with since y is continuous, this poses an additional issue. Since $q_{\phi}(y|x)$ (the discriminator) in the objective is a Gaussian, and the ground-truth $p_{\theta}(y|x)$ is multi-modal, the objective will select a function f_{θ} under which $p_{\theta}(y|x)$ is an MFG. This, again, leads to learning a model in which $f_{\theta}(y = \cdot, z)$ are the same for all values of y, causing $p(x|y = 0) \approx p(x|y = 1) \approx p(x)$. The learned model will therefore generate poor sample quality counterfactuals.

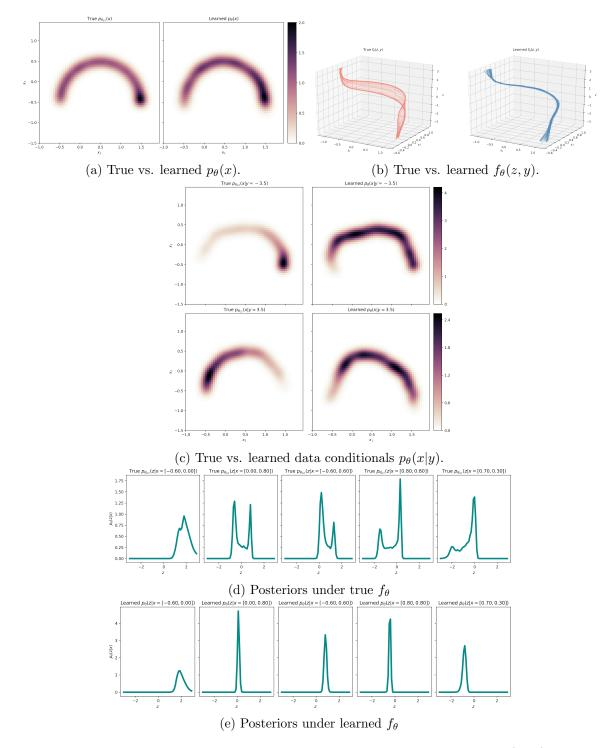


Figure 21: Semi-Supervised VAE trained with Lagging Inference Networks (LIN) trained on the Continuous Semi-Circle Example. While LIN may help escape local optima, on this data, the training objective is still biased away from learning the true data distribution. As such, LIN fails in the same way an MFG-VAE does (see Figure 20).

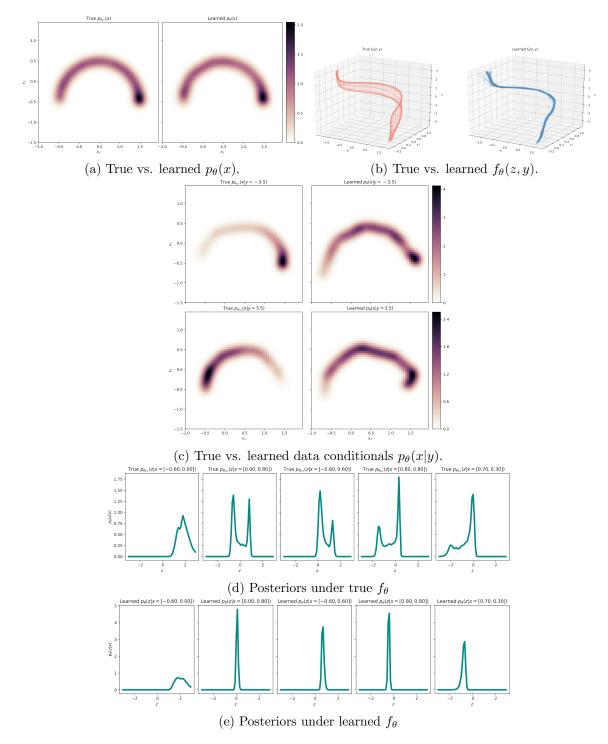


Figure 22: Semi-Supervised IWAE trained on the Continuous Semi-Circle Example. While using semi-supervision, a IWAE is still able to learn the p(x) and p(x|y) better than a VAE. However, since $q_{\phi}(y|x)$ (the discriminator) in the objective is a Gaussian, and the ground-truth $p_{\theta}(y|x)$ is multi-modal, the objective will select a function f_{θ} under which $p_{\theta}(y|x)$ is an MFG. This, again, leads to learning a model in which $f_{\theta}(y=\cdot,z)$ are the same for all values of y, causing $p(x|y=0) \approx p(x|y=1) \approx p(x)$. The learned model will therefore generate poor sample quality counterfactuals.

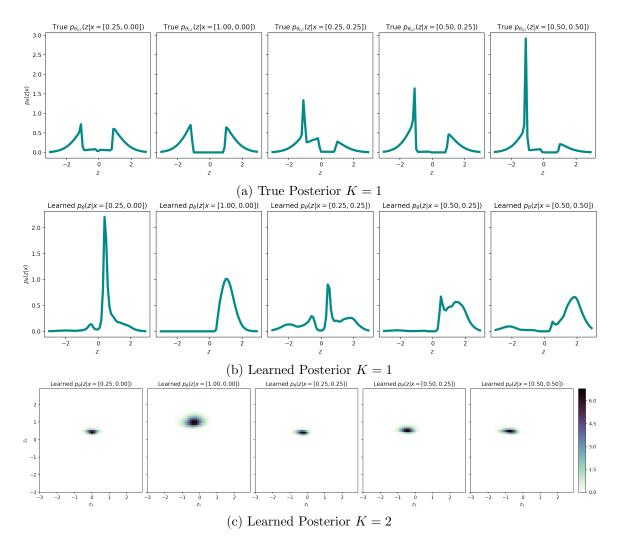


Figure 23: VAEs learn simpler posteriors as latent dimensionality K increases and as the observation noise σ_{ϵ}^2 decreases on "Clusters Example" (projected into 5D space).

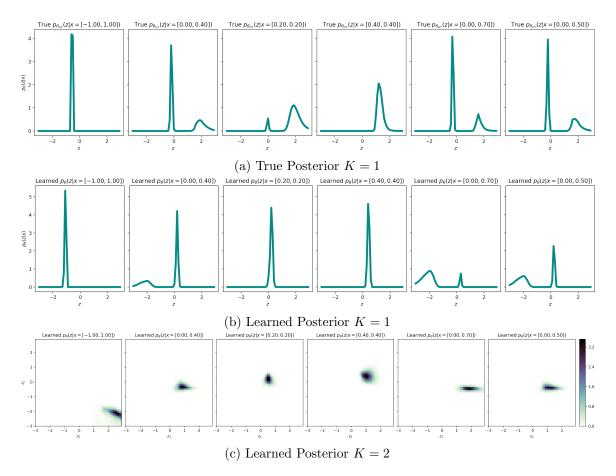


Figure 24: VAEs learn simpler posteriors as latent dimensionality K increases and as the observation noise σ_{ϵ}^2 decreases on "Figure-8 Example" (projected into 5D space).