DEEP IMAGE ORIENTATION ANGLE DETECTION

A PREPRINT

Subhadip Maji* M.Tech QROR-II Indian Statistical Institute, Kolkata Kolkata, 700108 qr1705@isical.ac.in

Smarajit Bose

Interdisciplinary Statistical Research Unit Indian Statistical Institute, Kolkata Kolkata, 700108 smarajit@isical.ac.in

July 15, 2020

ABSTRACT

Estimating and rectifying the orientation angle of any image is a pretty challenging task. Initial work used the hand engineering features for this purpose, where after the invention of deep learning using convolution based neural network showed significant improvement in this problem. However this paper shows that with the combination of CNN and a custom loss function specially designed for angles lead to state-of-the-art result. This includes the estimation of orientation angle of any image or document at any degree (0 to 360°)

Keywords Image Orientation Angle Detection · Convolutional Neural Network · Deep Learning · Angle Loss Function

1 Introduction

Image orientation angle detection is a pretty challenging task for a machine, because the machine has to learn the features of an image in such a way so that it can detect the arbitrary angle, the image is rotated. Though there are some modern cameras with inertial sensors can correct image orientation in 90 degrees step, but this function generally is not used. In this paper, we proposed a method to detect the orientation angle of a captured image: a post processing step captured in any camera (both older and newer camera models) with any tilted angle (between 0 and 359 degree). After we detect the orientation angle we reverse the angle to correct the orientation of the image.

From human perspective it is somehow easy to approximately tell the orientation angle of an image based on the elements present in the image. But for a machine an image is just a matrix with pixel values. Thanks to Convolutional Neural Networks for which it has been possible to build an Image Orientation Angle Detection Model which predicts the orientation angle so accurately that it outperforms all the image orientation techniques published in the community.

Orientation correction work has been done since long time for document analysis[19, 14, 2, 12, 1]. These methods need the special structure of the documents images i.e. precise shape of letters or text layout in lines. But for natural images there is no such boundaries available, so it is quite hard for these methods to work properly on the natural images.

However, this paper is inspired from the work of Fischer et al.[6] on image orientation angle estimation for natural images. So, for the most of the parts of this paper, we did a comparative study with Fischer et al.[6] and finally with latest CNN architecture, modified loss function and optimizing technique on the same COCO dataset[9] we resulted a better model which outperforms Fischer et al.[6] with quite a significant margin and our method gives the state-of-the-art result on this problem.

Wei et al.[18] used interpolation artifacts by applying rotation to the digital images. However, this method does not work for those images which were not taken upright. Solanki et al.[13] predicted the rotation of the printed images by analyzing the pattern of printer dots. But, this method does not work on the digital images.

Horizon detection[5, 10] is a special kind of image angle detection method but it strongly depends on the presented horizon of the image. However, most of the images do not contain horizon.

^{*}GitHub Repo: https://github.com/pidahbus











Figure 1: Sample of the discarded images from both validation and test dataset. Reasons for elimination are: slanted images, framed images, undefined oriented images, etc.

Some works on image orientation angle detection have been termed as a classification tasks[16, 15] where the estimated angle is categorical variable with four to six restricted categories. However, our problem is quite different and can be termed as a regression problem where from 0 to 359 degrees, any angle can be predicted from the given input image with the help of our Orientation Angle Detection Model.

There have been some works done on the orientation angle detection of only the face images[8, 17, 12]. But our work has been generalized to any natural images.

2 Experimental Setup

2.1 Data

Ideally for this experiment data can be collected using a camera with a sensitive tilt sensor like an accelerometer. But this process makes data collection much time consuming and expensive. For this reason, we selected Microsoft COCO dataset[9] assuming that all the images are orientated correctly i.e. 0-degree rotation. Then we applied artificial rotation to the images and split them into train, validation and test dataset. We selected 2293 images in the validation set, 1000 images in the test set after discarding images which has no orientation because the image was taken from the top, already tilted initially etc. Sample of the discarded images are shown in the Figure 1.

2.2 Tasks and Networks

Like Fischer et al.[6] we too developed our orientation estimation system in three difficulty levels: (1) all the images are rotated randomly within ± 30 , (2) all the images are rotated randomly within ± 45 and (3) all the images are fully rotated randomly i.e. between 0 to 359 degrees. We name our models for training and estimating images of these three levels as OAD-30, OAD-45 and OAD-360. For the above tasks to perform we have tried all the standard network architectures and among them Xception neual network architecture from Chollet[3] turned out to be the best. Figure 2 shows the Xception architecture in a flowchart.

Using ImageNet pre-training worked better than training the network from scratch despite the good availability of training data for our tasks. It seems that the class labels from ImageNet help learn semantic features that are useful for the task but too difficult for the network to learn from the orientation objective. Among all the models Xception outperforms others. We extracted the convolution base from the original Xception architecture and added 3 Fully Connected layers (FC) of size 512, 256 and 64 respectively with ReLU activation units. Finally, we added the prediction layer of node size 1 with linear activation unit to predict the image orientation in degree formulating it as a Regression problem as shown in Figure 3.

2.2.1 Custom Loss Function:

Though to detect angle of images randomly oriented within ± 30 and ± 45 traditional L1 loss can be used, but to detect angle of images randomly oriented between 0 to 359 degrees, the traditional L1 loss will be somewhat misleading. For example, let's assume the true orientation angle of an image is 1° and the model predicts the angle to be 359°. Then ideally the absolute loss should be 2°, but the L1 loss will give the loss = $|359-1| = 358^\circ$. This means ideally model gave good result, but the traditional L1 loss will confuse the model and thus will hinder it's learning. This motivates us to use the below loss function:

```
If the true orientation angle of the image = t(0 <= t <= 360), and predicted orientation angle by the model = p(0 <= p <= 360), then Loss for Image i, L_i = min\{|t-p|, 360-|t-p|\}
```

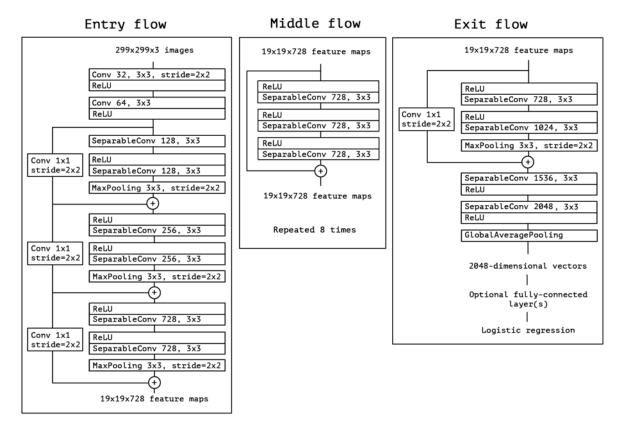


Figure 2: The Xception architecture[3]

Overall Loss, $L = mean(L_i)$

Different types of Optimization Methods have been tried on different types of ImageNet pre-trained models. Some architectures were also initialized from the scratch. It had been clearly seen that pre-trained weights converge better and faster. Also, among the optimization methods Adadelta[20] clearly outperforms others. With our custom loss function using Adadelta as optimization method with learning rate 0.1 and Xception pre-trained weights we got the validation absolute angle error to be 1.52, 1.95 and 8.38 for the three difficulty levels mentioned above. These results turned out to be significantly better with respect to Fischer et al.[6]. The rest parameters of the Adadelta optimizers were default values set in Keras.

2.3 Baseline Methods

Fischer et al.[6] in 2015 did not find any prior work regarding orientation angle estimation of natural images. Hence, for comparison purpose they chose three baseline methods built upon the "Straighten image" function from Matlab Central[11] and used two computer vision techniques: Hough transform and Fourier transform. From 2015 to today we too did not find any work in this area. So, to test the performance of our model, we are comparing all the methods described in Fischer et al.[6] (section 3.3) with ours.

3 Results

Figure 4 and Table 1 shows this comparison between our OAD model and other image orientation techniques.

We evaluated our models in test set for three different levels shown in the above graph and table. Here, in this section Figure 5, Figure 6 and Figure 7 and 8 show orientation angle adjustment by our OAD models for three levels respectively. Orientation angle adjustment means predicting the orientation angle of a rotated image and reversing that angle to correct the orientation of the image. For Test images with ± 30 and ± 45 -degree rotation, we find the MAE to be very



Figure 3: Architecture used for transfer learning model[4]

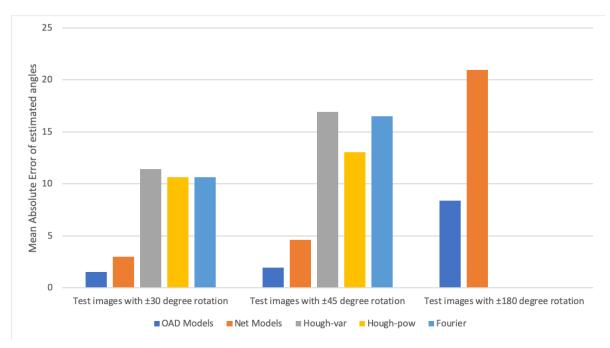


Figure 4: The comparison between our OAD model and other image orientation angle estimation techniques. For estimating orientation angle of test images with ± 30 -degree rotation we used only OAD-30 model and picked the result of Net-30 from Fischer et al. [7]. Similarly, for estimating rotation of test images with ± 45 -degree we have used OAD-45 and Net-45 models. Hough and Fourier transformation cannot estimate orientation angle for test images ± 180 -degree precisely. So, we omitted their results for test images with ± 180 -degree rotation.

low (around 2-degree). So orientation of all the test images of these two levels are predicted roughly correctly. But, predicting the orientation angle of randomly fully rotated images is a tough job and as a result we got comparatively worse MAE (8.38-degree). For this reason, figure 7 presents two sets of OAD-360 prediction results: one where the model performed very good and another where it performed comparatively bad.

4 Further Analysis on the Improvement

This section analyses the improvement over Fisher et al.[6]. Two major changes with respect to their paper are:



Figure 5: (a) Input Image (b) OAD-30 Model prediction (c) Ground Truth. These are some examples of results from the OAD-30 Model output. Some images are cropped to remove the black portion due to rotation.



Figure 6: (a) Input Image (b) OAD-45 Model prediction (c) Ground Truth. These are some examples of results from the OAD-45 Model output. Some images are cropped to remove the black portion due to rotation.




Figure 7: (a) Input Image (b) OAD-360 Model prediction (c) Ground Truth. These are some examples of good results from the OAD-360 Model output. Some images are cropped to remove the black portion due to rotation.




Figure 8: (a) Input Image (b) OAD-360 Model prediction (c) Ground Truth. These are some examples of failed results from the OAD-360 Model output. It is seen that some of the above results are hard for humans also to decide the correct orientation angle. Some images are cropped to remove the black portion due to rotation

Task		OAD-30	Net-30	OAD-45	Net-45	OAD-360	Net-360	Hough-	Hough-	Fourier
								var	pow	
Test	images	1.52	3	-	-	-	-	11.41	10.62	10.66
with	± 30									
degree rotation										
Test	images	-	-	1.95	4.63	-	-	16.92	13.06	16.51
with	± 45									
degree rotation										
Test	images	-	-	-	-	8.38	20.97	-	-	-
with	± 180									
degree rotation										

Table 1: The comparison between our OAD model and other image orientation angle estimation techniques. It is clearly seen that our OAD model outperforms other baseline methods and achieve very good results.

- We used Xception as our pre-trained network where Fisher et al.[6] used AlexNet[7].
- We used one custom loss function where they used the traditional L1 loss.

So, one argument arises that which factor has more impact on this improvement. To counter this, we did the same experiment with two combinations. One with the Xception Network and traditional L1 loss and another is with the AlexNet Network and with our custom loss. Table 2 populates the result.

For the task 1 and 2, as the model trains on angles of images between ± 30 or ± 45 , the chance of the model to predict one angle above 180 or below -180 is very rare. In that case, our custom loss function becomes identical to the traditional L1 loss function. So, the Xception with L1 loss model will become OAD-30/OAD-45 and AlexNet with custom loss model will become Net-30/Net-45. This can be seen from the results in the table.

As discussed in section 2.2.1, the scenario is completely different when images are orientated from 0° to 359° . From the table it is seen that with improved pre-trained model Xception and traditional L1 loss, we get a very little improvement over the work of Fischer et al.[6]. But with AlexNet which Fisher et al.[6] and our custom loss function we get a very good improvement (though not the best). This proves that this custom loss function has a very powerful impact on the improvement and this loss function can be used for any angle related work in future.

Task	OAD-30	Net-30	Xception with L1	AlexNet with Custom loss
Test images with ± 30	1.52	3	1.55	3.09
degree rotation				
Task	OAD-45	Net-45	Xception with L1	AlexNet with Custom loss
Test images with ± 45	1.95	4.63	1.96	4.61
degree rotation				
Task	OAD-360	Net-360	Xception with L1	AlexNet with Custom loss
Test images with	8.38	20.97	18.57	10.08
± 180 degree rotation				

Table 2: Further analysis on the improvement to check which factor is more important: improved pre-trained networks or custom loss function?

5 Conclusion

This paper shows that with a pre-trained model and a custom loss function state-of-the-art result on image orientation angle detection can be achieved. The custom loss function is a very important part of this paper. Using this loss function any angle related work can be done in future.

References

- [1] Bruno Tenório Ávila and Rafael Dueire Lins. "A Fast Orientation and Skew Detection Algorithm for Monochromatic Document Images". In: *Proceedings of the 2005 ACM Symposium on Document Engineering*. DocEng '05. Bristol, United Kingdom: Association for Computing Machinery, 2005, pp. 118–126. ISBN: 1595932402. DOI: 10.1145/1096601.1096631. URL: https://doi.org/10.1145/1096601.1096631.
- [2] Changming Sun and Deyi Si. "Skew and slant correction for document images using gradient direction". In: *Proceedings of the Fourth International Conference on Document Analysis and Recognition*. Vol. 1. Aug. 1997, 142–146 vol.1. DOI: 10.1109/ICDAR.1997.619830.
- [3] François Chollet. "Xception: Deep Learning with Depthwise Separable Convolutions". In: *arXiv e-prints*, arXiv:1610.02357 (Oct. 2016), arXiv:1610.02357. arXiv: 1610.02357 [cs.CV].
- [4] Shuyang Du, Haoli Guo, and Andrew Simpson. "Self-Driving Car Steering Angle Prediction Based on Image Recognition". In: (Dec. 2019).
- [5] S. Fefilatyev et al. "Horizon Detection Using Machine Learning Techniques". In: 2006 5th International Conference on Machine Learning and Applications (ICMLA'06). Dec. 2006, pp. 17–21. DOI: 10.1109/ICMLA. 2006.25.
- [6] Philipp Fischer, Alexey Dosovitskiy, and Thomas Brox. "Image Orientation Estimation with Convolutional Networks". In: vol. 9358. Oct. 2015, pp. 368–378. ISBN: 978-3-319-24946-9. DOI: 10.1007/978-3-319-24947-6_30.
- [7] Alex Krizhevsky, Ilya Sutskever, and Geoffrey E Hinton. "ImageNet Classification with Deep Convolutional Neural Networks". In: *Advances in Neural Information Processing Systems 25*. Ed. by F. Pereira et al. Curran Associates, Inc., 2012, pp. 1097–1105. URL: http://papers.nips.cc/paper/4824-imagenet-classification-with-deep-convolutional-neural-networks.pdf.
- [8] Liang Zhao, G. Pingali, and I. Carlbom. "Real-time head orientation estimation using neural networks". In: *Proceedings. International Conference on Image Processing*. Vol. 1. Sept. 2002, pp. I–I. DOI: 10.1109/ICIP. 2002.1038018.
- [9] Tsung-Yi Lin et al. "Microsoft COCO: Common Objects in Context". In: arXiv e-prints, arXiv:1405.0312 (May 2014), arXiv:1405.0312. arXiv: 1405.0312 [cs.CV].
- [10] Ilan Lipschutz, Evgeny Gershikov, and Benjamin Milgrom. New Methods for Horizon Line Detection in Infrared and Visible Sea Images.
- [11] Jan Motl. Straighten image. URL: https://www.mathworks.com/matlabcentral/fileexchange/40239-straighten-image. (Retrieved March 21, 2020).
- [12] G. S. Peake and T. N. Tan. "A general algorithm for document skew angle estimation". In: Proceedings of International Conference on Image Processing. Vol. 2. Oct. 1997, 230–233 vol.2. DOI: 10.1109/ICIP.1997. 638728.
- [13] K. Solanki et al. "Estimating and undoing rotation for print-scan resilient data hiding". In: 2004 International Conference on Image Processing, 2004. ICIP '04. Vol. 1. Oct. 2004, 39–42 Vol. 1. DOI: 10.1109/ICIP.2004. 1418684.
- [14] Su Chen and R. M. Haralick. "An automatic algorithm for text skew estimation in document images using recursive morphological transforms". In: *Proceedings of 1st International Conference on Image Processing*. Vol. 1. Nov. 1994, 139–143 vol.1. DOI: 10.1109/ICIP.1994.413291.
- [15] Test Test and Hongjiang Zhang. "Detecting image orientation based on low-level visual content". In: *Computer Vision and Image Understanding* 93 (Mar. 2004), pp. 328–346. DOI: 10.1016/j.cviu.2003.10.006.
- [16] A. Vailaya et al. "Automatic image orientation detection". In: *IEEE Transactions on Image Processing* 11.7 (July 2002), pp. 746–755. ISSN: 1941-0042. DOI: 10.1109/TIP.2002.801590.
- [17] Michael Voit, Kai Nickel, and Rainer Stiefelhagen. "Neural Network-Based Head Pose Estimation and Multi-view Fusion". In: May 2007, pp. 291–298. DOI: 10.1007/978-3-540-69568-4_26.
- [18] W. Wei et al. "Estimation of Image Rotation Angle Using Interpolation-Related Spectral Signatures With Application to Blind Detection of Image Forgery". In: *IEEE Transactions on Information Forensics and Security* 5.3 (Sept. 2010), pp. 507–517. ISSN: 1556-6021. DOI: 10.1109/TIFS.2010.2051254.
- [19] Hong Yan. "Skew Correction of Document Images Using Interline Cross-Correlation". In: *CVGIP: Graphical Model and Image Processing* 55 (1993), pp. 538–543.
- [20] Matthew D. Zeiler. "ADADELTA: An Adaptive Learning Rate Method". In: *arXiv e-prints*, arXiv:1212.5701 (Dec. 2012), arXiv:1212.5701. arXiv: 1212.5701 [cs.LG].