Double spike Dirichlet priors for structured weighting

Huiming Lin and Meng Li

Department of Statistics, Rice University

Abstract

Assigning weights to a large pool of objects is a fundamental task in a wide variety of applications. In this article, we introduce the concept of structured highdimensional probability simplexes, in which most components are zero or near zero and the remaining ones are close to each other. Such structure is well motivated by (i) high-dimensional weights that are common in modern applications, and (ii) ubiquitous examples in which equal weights—despite their simplicity—often achieve favorable or even state-of-the-art predictive performance. This particular structure, however, presents unique challenges partly because, unlike high-dimensional linear regression, the parameter space is a simplex and pattern switching between partial constancy and sparsity is unknown. To address these challenges, we propose a new class of double spike Dirichlet priors to shrink a probability simplex to one with the desired structure. When applied to ensemble learning, such priors lead to a Bayesian method for structured high-dimensional ensembles that is useful for forecast combination and improving random forests, while enabling uncertainty quantification. We design efficient Markov chain Monte Carlo algorithms for implementation. Posterior contraction rates are established to study large sample behaviors of the posterior distribution. We demonstrate the wide applicability and competitive performance of the proposed methods through simulations and two real data applications using the European Central Bank Survey of Professional Forecasters dataset and a UCI dataset.

Keywords: ensemble method, forecast combination puzzle, high-dimensional simplex, posterior contraction, random forests

1 Introduction

There is an immense variety of applications in which the key is to assign weights to a large pool of objects, such as in model averaging, forecast combination, and tree ensembles. High-dimensional models and sparse learning methods have gained extensive attention in the literature; however, much less focus has been placed on the simplex setting, where the entries of the unknown parameter or weights are non-negative and sum up to one. In this paper, we are interested in *structured* high-dimensional simplexes with *sparsity* and *partial constancy*, i.e., most of the weights are zero or near zero and the remaining ones are close to each other.

Such structure is well motivated by the recurrent observation in various areas that equal weights often achieve favorable or even state-of-the-art empirical performance in practice, and the weights may be high-dimensional in modern applications.

The first notable example is forecast combination in economics. There is a rich literature on how to optimally combine individual forecasts, and weights on the probability simplex are commonly used as they lead to unbiased estimation if each forecast is unbiased (Bates and Granger, 1969; Granger and Ramanathan, 1984). One remarkable observation is that the simplest combination method using equal weights constantly outperforms more complicated weighting schemes in terms of mean-squared forecast error, a phenomenon that is known as the 'forecast combination puzzle' (Clemen, 1989; Stock and Watson, 2004; Smith and Wallis, 2009; Makridakis et al., 2020). On the other hand, the number of forecasters can be large compared to the number of historical records in many applications, pointing to the high-dimensional regime where sparsity may be desired.

Another example that may benefit from such structure is the well-known random forests method (Breiman, 2001), an ensemble method that first builds then averages a large collection of de-correlated trees. Random forests have long been considered as one of the most successful general-purpose supervised machine learning methods (Svetnik et al., 2003; Segal, 2004; Palmer et al., 2007; Biau and Scornet, 2016). It is a special case of high-dimensional forecast combination if we treat the large number of trees as individual forecasters. Breiman (2001) proved that the generalization error converges almost surely to a limit as the number of trees goes to infinity, which implied that above a certain number of trees, adding more trees in the forest does not improve accuracy much. This has invited discussions on whether a subset of individual trees can outperform the whole forest in prediction (Kulkarni and Sinha, 2012), in addition to its apparent advantage of improved parsimony. For example, Zhang and Wang (2009) and Bernard et al. (2009) developed methods to reduce the forest size while maintaining the prediction accuracy comparable to the initial forest. However, they did not incorporate both sparsity and partial constancy into ensemble methods such as random forests, which may lead to substantial predictive gain using real world data. Furthermore, the joint statistical inference on this constrained high-dimensional space with uncertainty quantification has not been studied in the literature.

Such structure, high-dimensional simplex with partial constancy and sparsity, is indeed ubiquitous as equal weights and high-dimensional settings that necessitate sparsity are routinely encountered in modern applications, and convex combination often enjoys stability and theoretical guarantees (Bunea et al., 2007; Polley and Van der Laan, 2010). Throughout this article, we assume the true parameter obeys this structure. While structured simplexes can be integrated into any model or flexible loss functions beyond the likelihood as long as the parameter space is a probability simplex, we will focus on high-dimensional ensemble learning for concreteness. This setting has wide applications; for example, it is a common framework in forecast combination (Granger and Ramanathan, 1984; Diebold and Pauly, 1990), and it serves as a main building block for *super learner* in the model aggregation literature (Van der Laan et al., 2007; Polley and Van der Laan, 2010).

When the high-dimensional parameters are constrained on a simplex, the popular ℓ_1 penalty for sparse learning in high-dimensional regression falls short, as the ℓ_1 norm of the parameters is equal to one. There is recent literature on simplex structure, including sparse projection onto the simplex (Kyrillidis et al., 2013) and constrained optimization (Clarkson,

2010). In the high-dimensional setting, Li et al. (2020) discussed strategies to estimate sparse simplexes, including to couple empirical risk minimization with thresholding or re-weighted ℓ_1 regularization. Conflitti et al. (2015) studied the high-dimensional forecast combination problem and found that the probability simplex constraint helped stabilize the determination of the optimal weights. However, none of these methods account for partial constancy in the parameter space that appears to be a key structure in the aforementioned examples, and uncertainty quantification remains a challenge.

A natural approach to carry out estimation constrained on the structured simplex space is to adopt a two-step strategy of 'sparsity first, then partial constancy': first select a subset of forecasts, then shrink the remaining ones toward a constant while maintaining the simplex constraint. There is a rich menu of methods for the first step, for example, lasso (Tibshirani, 1996); this approach has been implemented in Diebold and Shin (2019), and hereafter we refer to it as two-step lasso. However, such a two-step strategy suffers from the model selection error in the first step, such as false positives of lasso (Bogdan et al., 2015; Su et al., 2017), which is disruptive for estimating structured simplexes in light of the strong structure implied by partial constancy. Moreover, there is no guarantee that the selected forecasters always have non-negative coefficients, leading to ambiguity regarding whether coefficients of opposite signs should be reset to the same constant. Indeed, our simulations show that two-step lasso may yield a non-negligible estimation error even in the most ideal case when the parameter strictly follows the structure, and its performance is highly sensitive to its regularization parameter.

Using Dirichlet priors in the Bayesian framework enables a unified approach to learn simplexes with uncertainty quantification. In high-dimensional linear regression, Bhattacharya et al. (2015) used Dirichlet distributions on the scaling parameter of Laplace priors to introduce approximate sparsity; the R2-D2 shrinkage prior proposed by Zhang et al. (2020) allocates the total prior variability to covariates with weights drawn from the Dirichlet distribution. Our focus is different: the parameter space in this article is constrained simplexes rather than unconstrained regression coefficients. Along the line of weighting objects, Yang and Dunson (2014) considered convex aggregation and proposed to use symmetric Dirichlet priors on aggregation weights, and Rousseau and Mengersen (2011) studied overfitted mixture models where they advocated using Dirichlet distributions with small concentration parameters as priors for weights of densities. The commonly employed symmetric Dirichlet priors in these works do not account for partial constancy, a key characteristic of our weight parameter space that arises from the aforementioned motivation.

In this article, we propose a Bayesian method to simultaneously accommodate sparsity, partial constancy, and the simplex constraint under the high-dimensional setting, while allowing for inference. This extends the useful structure embedded in the 'forecast combination puzzle' to a broader class of applications. At the core of our method lies a new class of *double spike Dirichlet* priors, which leads to joint inference without resorting to two-step alternatives that have pitfalls.

When applied to ensemble learning, the proposed double spike Dirichlet priors lead to a principled Bayesian strategy for structured ensembles, which enables uncertainty quantification and tuning key parameters without relying on cross-validation. We establish a posterior contraction property by showing the entire posterior distribution concentrates around the desired structure, adaptive to the unknown sparsity level, which to the best of our knowledge is the first of its kind for structured high-dimensional probability simplexes. The proposed method is computationally easy to implement using Metropolis-Hastings algorithms. We illustrate through simulations and two case studies that the proposed method leads to a substantial improvement of prediction over alternatives. In particular, the proposed method complements random forecasts with improved prediction, enhanced parsimony, and easy implementation, strongly suggesting its wide applicability building on the success and popularity of random forests in practice. We provide R code at https://github.com/xylimeng/StructuredEnsemble for routine implementation.

The rest of the paper is organized as follows. Section 2 presents the proposed double

spike Dirichlet priors and compares their properties to that of the symmetric Dirichlet prior. The posterior sampling algorithm is described in Section 3. Section 4 studies properties of the coefficients' posterior distribution and gives a posterior contraction rate. Simulation studies are carried out in Section 5. In Section 6 and Section 7, the method is illustrated by real data application using the European Central Bank Survey of Professional Forecasters dataset and the concrete dataset (Yeh, 1998) from the UCI repository (Dua and Graff, 2017), respectively.

2 The double spike Dirichlet priors

For concreteness, we focus on a high-dimensional ensemble learning problem with model weights constrained on a simplex, which is a common approach to recast forecast combination (Granger and Ramanathan, 1984) and is a main building block for the so-called *super learner* (Van der Laan et al., 2007; Polley and Van der Laan, 2010). Note the methods developed in this article easily generalize to any model or risk functions in lieu of the likelihood, such as generalized linear regression, Gibbs posterior (Jiang and Tanner, 2008), etc., leading to structured counterparts.

Let $\Theta^{K-1} = \{\beta \mid \sum_{i=1}^{K} \beta_i = 1, \beta_i \ge 0, 1 \le i \le K\}$ be a probability simplex. Ensemble learning can be cast as a constrained linear regression model

$$Y = X\beta + \varepsilon,$$

where the unknown K-dimensional weight parameter β is constrained on the probability simplex Θ^{K-1} , X is the given $n \times K$ design matrix with each column being the prediction by a forecaster or learner, and $\varepsilon \sim N(0, \sigma^2 I)$ is the error term with σ^2 possibly unknown. We allow the situation $n \leq K$ and are interested in structured coefficients, i.e., we assume the ground truth β^* belongs to the set

$$\Theta(s, K) = \{ \beta \mid \beta \in \Theta^{K-1} \text{ has only } s \ge 2 \text{ nonzero elements}$$
(1)
and they all take a common value 1/s},

where the number and locations of nonzero elements are both unknown, and s is considerably smaller than K.

Motivated by the special structure in Equation (1) as well as the simplex constraint, we propose the following hierarchical class of double spike Dirichlet priors on β :

$$\beta | \gamma, \rho_1, \rho_2 \sim \text{Dir} \left(\rho_1 \gamma + \rho_2 (1 - \gamma) \right)$$

$$\gamma_i | \theta \stackrel{\text{independent}}{\sim} \text{Bernoulli}(\theta), \quad i = 1, \dots, K,$$
(2)

where $\rho_1 > \rho_2 > 0$. We use a conjugate inverse-Gamma prior on σ^2 when it is unknown, i.e., $\sigma^{-2}|a_1, a_2 \sim \text{Gamma}(a_1, a_2)$. In Equation (2), $\gamma_i = 1$ indicates β_i is associated with the larger concentration parameter ρ_1 , and otherwise a smaller concentration parameter ρ_2 . Denote $|\gamma| = \sum_{i=1}^{K} \gamma_i$. Marginalizing out $\gamma = (\gamma_1, \ldots, \gamma_K)$, the prior on β becomes

$$g(\beta;\theta,\rho_{1},\rho_{2}) = \sum_{\gamma} \frac{\Gamma(\rho_{1}|\gamma| + \rho_{2}(K - |\gamma|))}{\Gamma(\rho_{1})^{|\gamma|}\Gamma(\rho_{2})^{K - |\gamma|}} \prod_{i=1}^{K} \beta_{i}^{\rho_{1}\gamma_{i} + \rho_{2}(1 - \gamma_{i}) - 1} \theta^{|\gamma|} (1 - \theta)^{K - |\gamma|}$$

The proposed prior is a mixture of symmetric Dirichlet distributions using independent Bernoulli's supported on $\{\rho_1, \rho_2\}$ as the mixture kernel. We choose a large value for ρ_1 and a small value for ρ_2 and θ to encode the structural information formulated in Equation (1). Then conditional on γ , elementary properties of Dirichlet distributions indicate that those β_i associated with $\gamma_i = 0$ tend to be 0 and the remaining ones are nonzero and tend to be equal. Hence, we call $g(\beta; \theta, \rho_1, \rho_2)$ the double spike Dirichlet priors.

Employing the well-known relationship between Dirichlet and Gamma distributions, an

equivalent form of the double spike Dirichlet priors is:

$$\beta = (\|u\|_1)^{-1}u, \quad u = (u_1, \dots, u_p), \quad u_i \sim \text{Gamma}(\gamma_i \rho_1 + (1 - \gamma_i) \rho_2, 1),$$

$$\gamma_i | \theta \stackrel{\text{independent}}{\sim} \text{Bernoulli}(\theta), \quad i = 1, \dots, K.$$
(3)

Hence, the double spike Dirichlet prior dichotomizes the shape parameter in the Gamma distributions. This representation facilitates posterior sampling as shown in the next section.

The symmetric Dirichlet distribution $(\pi_1, \ldots, \pi_K) \sim \text{Dir}(\alpha, \ldots, \alpha)$, which can be seen as a special case of our prior with $\rho_1 = \rho_2$, is a default prior on the probability simplex. Often a very small α value is chosen to induce sparsity (Rousseau and Mengersen, 2011; Yang and Dunson, 2014). However, as indicated by the following proposition, as $\alpha \to 0$, most realizations sampled from the symmetric $\text{Dir}(\alpha, \ldots, \alpha)$ are very close to vectors containing all zeros with a single one at a random location from $1, \ldots, K$.

Proposition 1. Let $(\pi_{(1)}, \ldots, \pi_{(K)})$ be the order statistics of (π_1, \ldots, π_K) . If $(\pi_1, \ldots, \pi_K) \sim Dir(\alpha, \ldots, \alpha)$, then for any $t \in (0, 1)$ and $\alpha > 0$, we have

$$pr(\pi_{(K-1)} \le t\pi_{(K)}) \ge t^{\alpha(K-1)}.$$

Proof. See the Appendix.

Proposition 1 indicates that for any $t \in (0, 1)$ and $\alpha > 0$, we have

$$\operatorname{pr}(\pi_{(K-1)} \le t) \ge \operatorname{pr}(\pi_{(K-1)} \le t\pi_{(K)}) \ge t^{\alpha(K-1)}.$$

Therefore, if we let $\alpha \downarrow 0$, the probability $\operatorname{pr}(\pi_{(K-1)} \leq t) \to 1$, which implies that the second largest probability $\pi_{(K-1)}$ is bounded up by any fixed constant t with probability approaching 1. Furthermore, for small $\alpha \in (0, 1)$, we let $t = \alpha$ and obtain that

$$\operatorname{pr}(\pi_{(K-1)} \le \alpha) \ge \alpha^{\alpha(K-1)}$$

If $\alpha = o(1)$, it follows that

$$\operatorname{pr}(\pi_{(K-1)} \ge \alpha) \le 1 - \alpha^{\alpha(K-1)} = 1 - e^{\alpha(K-1)\log\alpha} = O(-\alpha\log\alpha) = o(\alpha^c),$$

for any positive constant c < 1. In contrast, the proposed double spike Dirichlet prior puts at least $\binom{K}{s} \theta^s (1-\theta)^{K-s}$ mass on probability vectors with any number s of nonzeros, and the expected number of nonzeros is θK . The configuration of samples from the proposed prior depends on the choice of θ , ρ_1 and ρ_2 , where a large ρ_1 together with a small ρ_2 helps shrink the nonzeros to a constant.

3 Posterior sampling and posterior summary

We adapt the stochastic search algorithm that used add, delete and swap moves for posterior sampling (Brown et al., 1998; Chapple et al., 2017). We add a stay step so that the algorithm could keep drawing samples of β to improve mixing if stabilizing around a vector of γ_i . As such, we propose a random search algorithm for posterior sampling, which we call Add/Delete/Swap/Stay (ADSS). The algorithm is essentially Metropolis-Hastings; it exploits the well-known relationship between the Dirichlet and Gamma distribution as described in (3).

The ADSS algorithm includes the following steps:

- 1. Set t=0. Initialize $(\sigma^{-2})^{(t)}$, $\gamma_i^{(t)}$, $A_i^{(t)}$ for i = 1, ..., K. Set $\beta^{(t)} = A^{(t)} / ||A^{(t)}||_1$, where $A^{(t)} = (A_1^{(t)}, ..., A_K^{(t)})$, and $||\cdot||_1$ is the ℓ_1 norm of a vector.
- 2. Set t = t + 1. Given $\gamma^{(t-1)}$, initialize a candidate vector $\tilde{\gamma} = \gamma^{(t-1)}$. Proceed to one of the following with equal probability:
 - (a) (add) randomly select a j from $J = \{j' | \gamma_{j'}^{(t-1)} = 0\}$. Set $\tilde{\gamma}_j = 1$;
 - (b) (delete) randomly select a j from $J^c = \{j' | \gamma_{j'}^{(t-1)} = 1\}$. Set $\tilde{\gamma}_j = 0$;
 - (c) (swap) randomly select a j_1 from J and j_2 from J^c . Set $\tilde{\gamma}_{j_1} = 1$, $\tilde{\gamma}_{j_2} = 0$;

(d) (stay) no actions;

Conditional on $\tilde{\gamma}$, for $i = 1, \dots, K$, propose a candidate $\tilde{A}_i \sim \text{Gamma}(\rho_1 \tilde{\gamma}_i + \rho_2(1 - \tilde{\gamma}_i), 1)$. Set $\tilde{\beta} = \tilde{A} / \|\tilde{A}\|_1$, where $\tilde{A} = (\tilde{A}_1, \dots, \tilde{A}_K)$.

3. Accept $\gamma^{(t)} = \tilde{\gamma}$ and $\beta^{(t)} = \tilde{\beta}$ with probability

$$\min\left(1, \frac{\{\theta/(1-\theta)\}^{|\tilde{\gamma}|}}{\{\theta/(1-\theta)\}^{|\gamma^{(t-1)}|}} \frac{\exp\{-(\sigma^{-2})^{(t-1)}\sum_{i=1}^{n}(y_{i}-x_{i}^{T}\tilde{\beta})^{2}/2\}}{\exp\{-(\sigma^{-2})^{(t-1)}\sum_{i=1}^{n}(y_{i}-x_{i}^{T}\beta^{(t-1)})^{2}/2\}}\right);$$

Otherwise, keep $\gamma^{(t)} = \gamma^{(t-1)}, \, \beta^{(t)} = \beta^{(t-1)}.$

4. Draw
$$(\sigma^{-2})^{(t)} \sim \text{Gamma}\left(a_1 + n/2, a_2 + \sum_{i=1}^n \left(y_i - x_i^T \beta^{(t)}\right)^2 / 2\right).$$

5. Repeat Steps 2–4 for *niter* times.

The posterior summary depends on the inferential goal. For example, if a point estimate of β is of interest, we may report the posterior mean after the burn-in period. If the uncertainty of the estimated β is also of interest, we may report a region of β based on quantiles of ℓ_1 errors. In the following simulation studies and real data applications, we mainly use the posterior mean of β to combine forecasts, unless stated otherwise.

4 Posterior properties

In this section, we study posterior properties of β , which guarantees the entire posterior distribution concentrates around the true structure and leads to insights about choosing ρ_1, ρ_2 and θ . For notational simplicity, we assume $\sigma = 1$. We first introduce a compatibility condition on the design matrix. Define the compatibility number of the model by

$$\Phi(s) = \inf \left\{ \frac{\|X\beta\|_2 \sqrt{s}}{\|X\| \|\beta\|_1} : \|\beta\|_1 \le 2 \right\},\$$

where $||X|| = \max_j ||X_{j}||_2$, and $||\beta||_q = (\sum_j |\beta_j|^q)^{1/q}$ for $1 \le q \le \infty$. We say the model satisfies the compatibility condition if $\Phi(s) > 0$. The compatibility condition ensures that

the parameter β is estimable; in fact, the model may not be identifiable when K > n if we do not add constraints to the design matrix. Similar conditions are used in the high-dimensional regression literature when β is not constrained on the simplex; for example, see Bühlmann and Van De Geer (2011); Castillo et al. (2015).

The following theorem asserts that under certain conditions, the posterior distribution concentrates around the ground truth β^* at a certain rate.

Theorem 1. Suppose s = o(K), $\rho_1 = K^{\alpha_1}$, $\rho_2 = K^{-\alpha_2}$, $\alpha_1, \alpha_2 > 0$, $\alpha_1/2 + \alpha_2 \ge 1$. Under compatibility condition $\Phi(s) > 0$, if θ is chosen such that $O(1)/K \le \theta \le s/K$, then for sufficiently large M > 0, we have

$$\sup_{\beta^* \in \Theta(s,K)} E_{\beta^*} \Pi\left(\|\beta - \beta^*\|_1 > \frac{M}{\Phi(s)} \frac{s \log K}{\min(\|X\|, \sqrt{K^{\alpha_1}})} |Y\right) \to 0.$$

Proof. See the Appendix.

Remark 1. Castillo et al. (2015) studied full Bayesian procedures for high-dimensional linear regression under sparsity constraints. Under their assumptions, they showed that

$$\sup_{\beta^*} E_{\beta^*} \prod \left(\|\beta - \beta^*\|_1 > \frac{M}{\bar{\psi}(s)^2} \frac{s\sqrt{\log K}}{\|X\| \phi(s)^2} |Y \right) \to 0,$$

where $\psi(s)$ and $\phi(s)$ are related to their compatibility conditions. Although our rate has a similar form, the proof is radically different due to the structured simplex constraint under consideration.

Remark 2. Theorem 1 reveals that both ||X|| and K^{α_1} affect the posterior contraction rate, which depicts the effect of the likelihood and prior, respectively. Indeed, it can be deduced from the proof that a larger ||X|| leads to a more profound impact on the posterior of the likelihood, while a larger K^{α_1} leads to a tighter thus stronger prior. When the likelihood is strong enough to identify the nonzero coefficients, a stronger prior helps force the nonzero coefficients to be equal. The parameter α_2 does not affect the contraction rate in Theorem 1 as long as $\alpha_2 \geq 1 - \alpha_1/2$. Remark 3. To achieve the rate in the theorem, the choice of θ can be very flexible: instead of requiring $\theta = s/K$, letting $\theta = t/K$ for any $1 \le t \le s$ leads to the established rate. That is, the proposed method is *adaptive* to the unknown sparsity level.

5 Simulations

We carry out simulations to investigate the performance of the proposed Bayesian method, including estimation accuracy, sensitivity to hyperparameters, and sensitivity to deviations from the structure.

We consider two scenarios. In the first scenario, the true simplex parameter strictly follows the sparse and partial constant structure, while the second scenario allows some deviations. We consider two alternative methods for comparison: a Bayesian method using the symmetric Dirichlet distribution and the two-step lasso method proposed by Diebold and Shin (2019).

We use the ℓ_1 error of the estimated β as the metric to evaluate the three methods. To implement our method, we use the ADSS algorithm to draw posterior samples. For the symmetric Dirichlet method, we use the algorithm in Yang and Dunson (2014). For each hyperparameter value set, we calculate the ℓ_1 error in each iteration and burn in the first 15000 of *niter* = 20000 iterations. We repeat the above simulations 100 times and report the ℓ_1 error after averaging over simulations and iterations after the burn-in period.

For the first scenario, each time we generate 80 samples from $y = x^T \beta^* + \varepsilon$, where $x \in \mathbb{R}^{40}$, $\varepsilon \sim N(0, 1.5^2)$, and $\beta^* = (1/3, 1/3, 1/3, 0, \dots, 0)$, meaning n = 80, K = 40, s = 3 in this case. Each column of the combined design matrix X is generated independently from $N(0, 3^2)$. For the proposed method, we put a weak $\text{Gamma}(a_1, a_2)$ prior on σ^{-2} where $a_1 = a_2 = 0.01$, and set θ to 1/K. We vary ρ_1 and ρ_2 for sensitivity analysis. In particular, we compare results for the combination of $\rho_1 = \{6.3, 19.1, 57.8, 174.9, 529.1, 1600\}$ and $\rho_2 = \{0.0006, 0.0021, 0.0073, 0.025\}$, which are generated by taking K to the power of an equally-spaced grid on [0.5, 2] and [-2, -1], respectively. We set the concentration parameter ρ in

symmetric Dirichlet to ρ_2 . For the regularization parameter λ in the two-step lasso, we use a grid of 80 values equally spaced on [-8, 8] for $\log \lambda$, and this gives a list of λ ranging from 0.0003 to 2981.

The upper panel of Fig. 1 shows the proposed double spike Dirichlet prior yields uniformly better estimates than symmetric Dirichlet in terms of the ℓ_1 error, which is expected since the double spike Dirichlet prior utilizes the structural information of the coefficients. Performances of the two-step lasso largely depend on the choice of λ ; in contrast, the proposed method is much less sensitive to the choice of ρ_1 and ρ_2 . The best ℓ_1 error over all hyperparameters is 0.0313, 0.4184, and 0.1393 for the proposed method, the symmetric Dirichlet prior, and the two-step lasso, respectively. This suggests the proposed estimates are more accurate than alternatives by a substantial margin, at least under this simulation setting. One may choose large ρ_1 and small ρ_2 values when the true β^* indeed follows the sparse and partial constant structure; such choices would enhance the structural information encoded in the double spike prior: the upper right panel of Fig. 1 shows the ℓ_1 error tends to decrease with larger ρ_1 values and smaller ρ_2 values. The traceplot of β_1 shown in Fig. 2 exemplifies that the posterior samples mix well.

For the second scenario, we use the same settings as in the first scenario but let β^* deviate from the exact sparsity and partial constancy. In particular, we let the last K - s entries of β^* equally share a total of 0.05 weight and set $(\beta_1, \beta_2, \beta_3) = (0.3089, 0.3672, 0.2739)$, which deviates from the original β^* used in the first scenario by 0.1677 under the ℓ_1 norm.

The lower left plot in Fig. 1 shows the proposed method still outperforms the others in terms of ℓ_1 errors, although the sparse and partial constant assumption does not strictly hold. The best ℓ_1 error achieved is 0.1922 for our method, 0.4427 for the symmetric Dirichlet prior, and 0.2978 for the two-step lasso method. Not surprisingly, both our method and the two-step lasso have a larger ℓ_1 loss than the first scenario due to the deviation of β^* from the exact structure. However, the proposed method appears to be flexible and better adapted to such cases than the two-step lasso. The lower right plot of Fig. 1 shows that a monotone

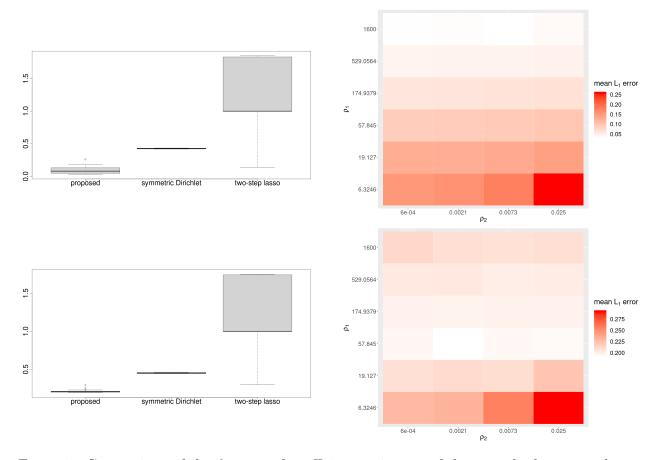


Figure 1: Comparison of the ℓ_1 error of coefficient estimates of three methods averaged over 100 simulations for Scenario 1 (upper) and Scenario 2 (lower). Left: boxplots of ℓ_1 error as hyperparameters vary (the hyperparameters are (ρ_1, ρ_2) for the proposed method, ρ for the symmetric Dirichlet prior, and λ for the two-step lasso). Right: ℓ_1 error of the proposed estimates as (ρ_1, ρ_2) vary.

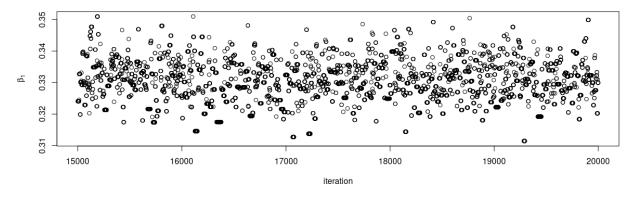


Figure 2: Traceplot of β_1 in the first scenario after burn-in. The true value is 1/3.

decreasing pattern in ℓ_1 error as ρ_1 gets larger and ρ_2 gets smaller no longer emerges, which is no surprise as the structure assumption on β^* does not strictly hold. In practice, a datadriven approach for choosing ρ_1 and ρ_2 may be favored. Alternatively, we have observed that the proposed method is not sensitive to ρ_1 and ρ_2 in both scenarios, despite small differences that might not be practically significant; in view of this, one may specify the values of hyperparameters without tuning. We illustrate these two strategies in the following two real data applications, respectively.

6 Application to survey forecast data

We use the European Central Bank's quarterly Survey of Professional Forecasters (SPF) dataset to illustrate our method. The SPF collects information on the expected rates of inflation, real GDP growth, and unemployment in the euro area at several horizons, ranging from the current year to the longer term. Here we focus on making quarterly 1-year-ahead forecasts of euro-area real GDP growth (year-on-year percentage change) using the survey data from 1999Q1 to 2016Q2. This dataset contains predictions from some forecasters of GDP growth rate for periods 1999Q3–2016Q4. The data preprocessing step, including a preliminary forecaster selection and missing data imputation procedure, follows Diebold and Shin (2019). In total, we have 70 surveys, and each quarterly survey contains forecasts from K = 23 forecasters.

We calculate the out-of-sample root-mean-squared error to measure the performance of the proposed method, the Bayesian procedure using the noninformative symmetric Dirichlet prior, and the two-step lasso method. We also include the simple average method, which leads to robust and constantly favorable performances hinted by the forecast combination puzzle. For the proposed method, we take the linear combination of individual forecasts as the final prediction, where the weights are determined by the posterior mean of the coefficient. The evaluation period starts from 1999Q4, and the root-mean-squared error is calculated for the forecasts of 69 quarters. Except for the simple average, all other methods require selection of hyperparameters. For each method, at each period we search for the optimal choice of hyperparameters that yields the smallest root-mean-squared error historically, and then use this set of hyperparameters to produce a forecast for the current period. We use an equally-spaced grid of length 100 on [1.0, 3.0] for $\log_K \rho_1$, an equally-spaced grid of length 20 on [-3.0, -1.0] for $\log_K \rho_2$ and also $\log_K \rho$, and the same grid as in Section 5 for the two-step lasso. For simplicity we fix $\theta = 0.05$, although it can also be chosen by the same data-driven approach.

Starting from period two and rolling forward, we obtain the forecasts for t = 2, ..., 70based on which the root-mean-squared error is calculated. Our method yields an out-ofsample root-mean-squared error 1.450, while the simple average gives 1.502, and the twostep lasso gives 1.542. A closer look at the squared prediction errors reveals three outliers for all methods, which occurred in 2008Q2, 2008Q3, and 2008Q4 for the GDP growth over 2007Q4-2008Q4, 2008Q1-2009Q1, and 2008Q2-2009Q2, respectively. This corresponds to the financial crisis in 2008. After removing the three outliers, the out-of-sample root-meansquared error is 1.28 for our method, 1.33 for the simple average method, and 1.38 for the two-step lasso method. The two-step lasso method, which chooses weights adaptively, does not outperform the simple average method; this is reminiscent of the forecast combination puzzle. In contrast, the proposed method reaches a middle ground by adaptively shrinking the weights toward a structure, achieving superior performances. The comparison between the proposed method and the two-step lasso confirms the advantage of a joint approach versus a two-step alternative, at least in this data application.

7 Improving random forests predictions

In this section, we use the concrete dataset from the UCI repository to demonstrate how the proposed method improves random forests. Random forests have been considered one of the most popular supervised learning methods. The high dimension of trees and the simple average structure in random forests make it particularly suitable to be complemented by the proposed method.

The concrete dataset, with 1030 samples in total, has eight quantitative predictors and one quantitative response variable. We randomly sample 515 samples as the training set and leave the rest to the test set. We first construct random forests and obtain individual tree predictions using the **randomForest** package (Liaw and Wiener, 2002) in R with the default settings for all arguments. This corresponds to K = 500 trees. We then treat the 500 trees as 500 predictors and feed them into the proposed Bayesian procedure. Since our simulations suggest the proposed method is not sensitive to hyperparameters, we set $\rho_1 = K^{1.5}$, $\rho_2 = 1/K$, and $\theta = 0.20$. In fact, we have tried a grid of values for ρ_1 and ρ_2 and found that the out-of-sample root-mean-squared errors are stable for large ρ_1 , small ρ_2 and $\theta \in [1/K, 0.5]$. We run 30000 iterations and discard the first 20000 as burn-in. We then summarize the posterior mean weight for each tree and use this weighted sum as our proposed predictions. The out-of-sample root-mean-squared error is calculated on the test set.

Figure 3 shows the out-of-sample root-mean-squared errors of the proposed method and the original random forests method, as well as their differences. The results are based on 100 replicates of the above procedure, each time generating a new train-test split. We can see that our method outperforms random forests in almost every train-test split, leading to a smaller out-of-sample root-mean-squared error. The average out-of-sample root-meansquared error over 100 replications of our method is 5.867, reducing the original random forest's 6.321 substantially by 7.18%.

To gain insights on why the proposed method improves random forests, we extract one random forest consisting of 500 trees on one training-test set and calculate the number of trees that actually contribute to the final prediction, that is, the number of trees associated with $\gamma_i = 1$, at each iteration after the burn-in period. It turns out that in this example, the number of contributing trees ranges from 10 to 18 out of 500 trees. In particular, only 18 trees are selected with a frequency higher than 0.2, only 33 trees are selected with a

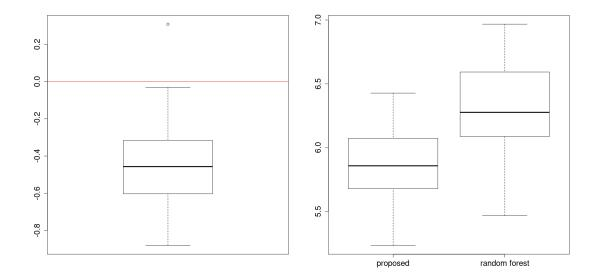


Figure 3: Comparison of the out-of-sample root-mean-squared error of the proposed method and the random forests based on 100 replications. Left: difference of prediction error of the proposed method subtracting that of random forests. Right: prediction error of each method.

frequency higher than 0.05, and the vast majority of 385 trees are never selected. Thus, the proposed method leads to extreme parsimony when applied to random forests in this dataset.

We further term the 18 trees as the 'selected group' and the rest as the 'unselected group', and contrast their performances to learn more insights. Taking the observed responses as the ground truth, for each tree, we calculate its averaged bias and variance over the samples. Figure 4 shows that the selected group generally has smaller biases and variances than the unselected group, which holds for both the training and test sets. Therefore, the proposed method indeed selects a group of better predictors and generalizes well to the test set. Interestingly, the selected group does not necessarily consist of the best 18 individual trees, which are those trees yielding the smallest mean-squared errors on the training set; in fact, the simple average of them gives a worse out-of-sample root-mean-squared error than the proposed method. Looking further into the selected group and the best 18 individual tree group suggests that this might be due to the larger correlation among members in the best 18 individual trees, which tend to bias toward the same direction, thus hampering the prediction. Indeed, we summarize tree correlations for each group by averaging all pairwise tree correlations in that group, where the pairwise tree correlation is defined as the correlation between the pair's prediction biases, and find that the selected group has an average pairwise correlation of 0.1537, while the best 18 individual trees group has 0.2346. This case study indicates that the proposed method accounts for the dependence across individual trees, which appears to be crucial to improve the prediction.

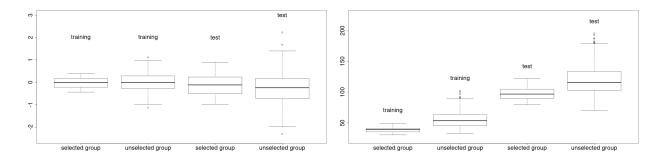


Figure 4: Comparisons of the selected group and unselected group: biases (left) and variances (right).

8 Conclusions

In this paper, we propose a novel class of double-spike Dirichlet priors for structured highdimensional probability simplexes. In particular, we accommodate the structure of sparsity and partial constancy, abstracting and extending a useful concept that emerged as the socalled 'forecast combination puzzle' in economics to a broader class of applications. The proposed priors lead to a Bayesian procedure for estimating weight parameters; we design an efficient Markov chain Monte Carlo algorithm for posterior sampling, enabling inference and uncertainty quantification. We establish posterior concentration properties for the proposed priors under mild regularity conditions and proper choice of hyperparameters, which are adaptive to the unknown sparsity level. Simulations show that our method achieves a smaller estimation error and is more robust and flexible than its competitors in both ideal and less ideal scenarios. We resort to two applications to assess the performance of the proposed method using real world data. In the context of forecast combination, the proposed method exhibits superior predictive performance in an application to the European Central Bank Survey of Professional Forecasters dataset; it further improves the prediction of random forecasts by more than 7% using a UCI dataset, suggesting its wide applicability building on the success and popularity of random forests.

Non-negative weights on the simplex that our priors are supported on are widely adopted in many applications, such as forecast combination in economics and model selection. For example, the induced convex combination is provably more stable than its non-constrained counterpart (Conflitti et al., 2015) and remains a popular choice in model aggregation (Bunea et al., 2007; Polley and Van der Laan, 2010). Nevertheless, an interesting future direction would be to relax the non-negative constraint of a simplex to mixed signs.

Acknowledgements

We thank David Dunson and Marina Vannucci for their helpful comments on an earlier version of this paper, and Minchul Shin for sharing the preprocessed SPF data used in Section 6. This work was partially supported by the grant DMS-2015569 from the National Science Foundation and a Ken Kennedy Institute 2020/21 Oil & Gas High Performance Computing Conference Graduate Fellowship.

Appendix

This section contains the proofs of Proposition 1 and Theorem 1.

Proof of Proposition 1. Let A_i be drawn independently from $\text{Gamma}(\alpha, 1)$ and $\pi_i = A_i / \sum_{i=1}^K A_i$, then it is well known that $(\pi_1, \ldots, \pi_K) \sim \text{Dir}(\alpha, \ldots, \alpha)$. Note that $\pi_{(K-1)} / \pi_{(K)} = A_{(K-1)} / A_{(K)}$, and the event $\{A_{(K-1)} \leq tA_{(K)}\}$ for given $t \in (0, 1)$ can be partitioned into K disjoint equalprobability events as follows:

$$\{A_{(K-1)} \le tA_{(K)}\} = \bigcup_{k=1}^{K} \{A_i \le tA_k, 1 \le i \le K \text{ and } i \ne k\}.$$

Therefore,

$$pr(\pi_{(K-1)} \le t\pi_{(K)}) = pr(A_{(K-1)} \le tA_{(K)})$$

$$= Kpr(A_1 \le tA_K, A_2 \le tA_K, \dots, A_{K-1} \le tA_k)$$

$$= KE \{ pr(A_1 \le tA_K, A_2 \le tA_K, \dots, A_{K-1} \le tA_K | A_K) \}$$

$$= KE \{ F^{K-1}(tA_K) \},$$
(4)

where the expectation in the last two steps is with respect to $A_K \sim \text{Gamma}(\alpha, 1)$, and $F(\cdot)$ is the cumulative distribution function of $\text{Gamma}(\alpha, 1)$. When $t \in (0, 1)$, it follows that $F(tx) \geq t^{\alpha}F(x)$ for any x > 0. This is because

$$F(tx) = \int_0^{tx} \frac{1}{\Gamma(\alpha)} x^{\alpha-1} e^{-x} dx$$

$$\stackrel{y=x/t}{=} t^{\alpha} \int_0^x \frac{1}{\Gamma(\alpha)} y^{\alpha-1} e^{-ty} dy \ge t^{\alpha} \int_0^x \frac{1}{\Gamma(\alpha)} y^{\alpha-1} e^{-y} dy$$

$$= t^{\alpha} F(x).$$

Combining this inequality with (4), we obtain that

$$\operatorname{pr}(\pi_{(K-1)} \le t\pi_{(K)}) \ge K t^{\alpha(K-1)} E\left\{F^{K-1}(A_K)\right\}.$$

This completes the proof by noting that $E\left[F^{K-1}(A_K)\right] = \int_0^\infty F^{K-1}(x)dF(x) = 1/K.$

Proof of Theorem 1. Denote by p_{β} the density of $N(X\beta, I)$ distribution, and the corresponding likelihood ratio by

$$\Lambda_{\beta,\beta^*}(Y) = \frac{p_{\beta}}{p_{\beta^*}}(Y) = \exp\left\{-\frac{1}{2} \|X(\beta - \beta^*)\|_2^2 + (Y - X\beta^*)^{\mathrm{T}}X(\beta - \beta^*)\right\}.$$

For any subset $B \subset \Theta$, by the Bayes formula, the posterior probability mass of its complement

 B^c is

$$\begin{aligned} \pi(B^c|Y) &= \frac{\int_{B^c} \Lambda_{\beta,\beta^*}(Y) g(\beta;\theta,\rho_1,\rho_2) d\beta}{\int_{\Theta} \Lambda_{\beta,\beta^*}(Y) g(\beta;\theta,\rho_1,\rho_2) d\beta} \\ &= \frac{\int_{B^c} \Lambda_{\beta,\beta^*}(Y) g(\beta;\theta,\rho_1,\rho_2) d\beta}{\int_{B^c} \Lambda_{\beta,\beta^*}(Y) g(\beta;\theta,\rho_1,\rho_2) d\beta + \int_B \Lambda_{\beta,\beta^*}(Y) g(\beta;\theta,\rho_1,\rho_2) d\beta} \\ &=: \frac{N_1}{N_1 + N_2}. \end{aligned}$$

Take $B = \{\beta \in \Theta : \|\beta - \beta^*\|_1 \leq R\}$ for some 0 < R < 2 that will be specified later. Without loss of generality, henceforth we assume that the first *s* elements of β^* are equal to 1/s and the rest are zero, while noting that the same argument applies for any $\beta^* \in \Theta(s, K)$.

We first consider to bound N_2 . For any 0 < r < R, there holds

$$N_2 \ge \int_{\|\beta-\beta^*\|_1 < r} \Lambda_{\beta,\beta^*}(Y) D(\beta;\rho^*) \theta^s (1-\theta)^{K-s} d\beta,$$

where $D(\beta; \rho^*)$ is the Dirichlet distribution density with concentration parameter ρ^* whose first s elements are ρ_1 and the rest are ρ_2 . Now under $\beta \sim \text{Dir}(\rho^*)$, for $1 \le i \le s$, we have

$$E(\beta_i) = \frac{\rho_1}{\rho_1 s + \rho_2(K - s)} = \frac{1}{s + (K - s)\rho_2/\rho_1} \in \left(1/s - s^{-2}K^{1 - (\alpha_1 + \alpha_2)}, 1/s\right).$$

By Chebyshev's inequality as well as the fact that $s \ge 2$, we have for any $\varepsilon_1 > 0$,

$$pr(|\beta_i - E(\beta_i)| > \varepsilon_1) \le \frac{s^{-1}(1 - s^{-1})}{sK^{\alpha_1} + (K - s)K^{-\alpha_2} + 1}\frac{1}{\varepsilon_1^2}$$

In view of the union bound, with probability at least $1 - \{[sK^{\alpha_1} + (K-s)K^{-\alpha_2} + 1]\varepsilon_1^2\}^{-1}$, we have $\sum_{i=1}^s |\beta_i - E(\beta_i)| \le s\varepsilon_1$. Combining this with the triangle inequality yields

$$\sum_{i=1}^{s} |\beta_i - \beta_i^*| \le \sum_{i=1}^{s} |\beta_i - E(\beta_i)| + \sum_{i=1}^{s} |E(\beta_i) - \beta_i^*| \le s\varepsilon_1 + s^{-1}K^{1-(\alpha_1 + \alpha_2)}.$$
 (5)

For $s < i \leq K$, under $\beta \sim \text{Dir}(\rho^*)$, the marginal distribution of $\sum_{i>s} \beta_j$ is Beta $(\rho_2(K-s), \rho_1 s)$. Therefore,

$$E\left(\sum_{i>s}\beta_{j}\right) = \frac{\rho_{2}(K-s)}{\rho_{2}(K-s) + \rho_{1}s} \in \left(0, s^{-1}K^{1-(\alpha_{1}+\alpha_{2})}\right).$$

Again, by Chebyshev's inequality, for any $\varepsilon_2 > 0$,

$$\Pr\left(\left|\sum_{i>s}\beta_j - E(\sum_{i>s}\beta_j)\right| > \varepsilon_2\right) \le s^{-2}K^{1-(2\alpha_1+\alpha_2)}\varepsilon_2^{-2}.$$

Following a similar argument as used to derive (5), we obtain that with probability at least $1 - s^{-2} K^{1-(2\alpha_1+\alpha_2)} \varepsilon_2^{-2}$,

$$\sum_{i>s} |\beta_i - \beta_i^*| = \sum_{i>s} \beta_i \le \left| \sum_{i>s} \beta_i - E\left(\sum_{i>s} \beta_i\right) \right| + E\left(\sum_{i>s} \beta_i\right) \le \varepsilon_2 + s^{-1} K^{1-(\alpha_1 + \alpha_2)}.$$
 (6)

Combining (5) and (6), with probability at least

$$1 - [sK^{\alpha_1} + (K - s)K^{-\alpha_2} + 1]^{-1}\varepsilon_1^{-2} - s^{-2}K^{1 - (2\alpha_1 + \alpha_2)}\varepsilon_2^{-2},$$

we have

$$\|\beta - \beta^*\|_1 \le s\varepsilon_1 + \varepsilon_2 + 2s^{-1}K^{1-(\alpha_1 + \alpha_2)}.$$
(7)

Take $r = s\varepsilon_1 + \varepsilon_2 + 2s^{-1}K^{1-(\alpha_1+\alpha_2)} < R$. Define the event $\tau_0 = \{ \|X^{\mathsf{T}}(Y - X\beta^*)\|_{\infty} \leq \delta \}$. Conditional on τ_0 , N_2 is lower bounded by a constant:

$$N_{2} \geq \int_{\|\beta-\beta^{*}\|_{1} < r} \exp\left\{-\frac{1}{2} \|X(\beta-\beta^{*})\|_{2}^{2} - \delta \|\beta-\beta^{*}\|_{1}\right\} D(\beta;\rho^{*})\theta^{s}(1-\theta)^{K-s} d\beta$$

$$\geq \exp\left(-\frac{1}{2} \|X\|^{2} r^{2} - \delta r\right) \theta^{s}(1-\theta)^{K-s}$$

$$\cdot \left\{1 - \left[sK^{\alpha_{1}} + (K-s)K^{-\alpha_{2}} + 1\right]^{-1} \varepsilon_{1}^{-2} - s^{-2}K^{1-(2\alpha_{1}+\alpha_{2})} \varepsilon_{2}^{-2}\right\}$$

$$=:L_{N_{2}}.$$
(8)

Hence, conditional on τ_0 , it holds that

$$\Pi(B^c|Y) \le \frac{N_1}{N_1 + L_{N_2}}.$$
(9)

Let $\mathbb{1}\tau_0$ and $\mathbb{1}\tau_0^c$ indicate the occurrence of events τ_0 and τ_0^c , respectively. Note that

$$E_{\beta^*} \{ \Pi(B^c|Y) \} = E_{\beta^*} \{ \Pi(B^c|Y) \mathbb{1}\tau_0 \} + E_{\beta^*} \{ \Pi(B^c|Y) \mathbb{1}\tau_0^c \} \le E_{\beta^*} \{ \Pi(B^c|Y) \mathbb{1}\tau_0 \} + E_{\beta^*} (\mathbb{1}\tau_0^c).$$
(10)

It follows from (9) that

$$E_{\beta^{*}} \{ \Pi(B^{c}|Y) \mathbb{1}\tau_{0} \} \leq E_{\beta^{*}} \left[\left(1 - \frac{L_{N_{2}}}{N_{1} + L_{N_{2}}} \right) \mathbb{1}\tau_{0} \right]$$

$$\leq 1 - L_{N_{2}} \left\{ E_{\beta^{*}} \left(\frac{1}{N_{1} + L_{N_{2}}} \right) - E_{\beta^{*}} \left(\frac{\mathbb{1}\tau_{0}^{c}}{N_{1} + L_{N_{2}}} \right) \right\}$$

$$\leq 1 - \frac{L_{N_{2}}}{E_{\beta^{*}}(N_{1}) + L_{N_{2}}} + E_{\beta^{*}}(\mathbb{1}\tau_{0}^{c}),$$
(11)

where the last line is a direct application of Jensen's inequality. Take $\delta = 2 ||X|| \sqrt{\log K}$. By Lemma 4 in Castillo et al. (2015), $E_{\beta^*}(\mathbb{1}\tau_0^c) \leq 2/K$. This combined with (10) and (11) yields

$$E_{\beta^*} \{ \Pi(B^c | Y) \} \le 1 - \frac{L_{N_2}}{E_{\beta^*}(N_1) + L_{N_2}} + \frac{4}{K}.$$

It remains to show $E_{\beta^*}(N_1) = o(L_{N_2})$. Take $\varepsilon_1 = (\log K/sK^{\alpha_1})^{1/2}$, $\varepsilon_2 = s\varepsilon_1$, and $R = s \log K/\{\Phi(s)\min(||X||, K^{\alpha_1/2})\}$. If $\alpha_1 + \alpha_2 \ge 1$,

$$sK^{\alpha_1}\varepsilon_1^2 = \log(K), \quad s^2K^{-1+(2\alpha_1+\alpha_2)}\varepsilon_2^2 = s^3K^{\alpha_1+\alpha_2-1}\log(K) > \log(K).$$

Therefore, L_{N_2} defined in (8) satisfies that

$$L_{N_2} \ge \exp\left(-\frac{1}{2} \|X\|^2 r^2 - \delta r\right) \theta^s (1-\theta)^{K-s} \frac{1}{2}$$

for sufficiently large K. On the other hand, by the definition of $\Phi(s)$, $E_{\beta^*}(N_1)$ is upper bounded by

$$E_{\beta^*}(N_1) = \int_B \exp\left(-\|X(\beta - \beta^*)\|_2^2\right) g(\beta; \rho_1, \rho_2, \theta) d\beta \le \exp\left(-\Phi^2(s) \|X\|^2 R^2 s^{-1}\right).$$

Combining these two inequalities, a sufficient condition for $E_{\beta^*}(N_1) = o(L_{N_2})$ is

$$\exp\left(-\Phi^{2}(s) \|X\|^{2} R^{2} s^{-1}\right) \ll \exp\left(-\frac{1}{2} \|X\|^{2} r^{2} - \delta r - \left\{s \log\left(\frac{1-\theta}{\theta}\right) - K \log(1-\theta)\right\}\right).$$
(12)

We next show that the left side of (12) is bounded by each component on the right side. With our specific choice of ε_1 and R, we obtain that

$$\frac{\|X\|^{2} (s\varepsilon_{1})^{2}}{\Phi^{2}(s) \|X\|^{2} R^{2} s^{-1}} = \frac{\min(\|X\|^{2}, K^{\alpha_{1}})}{K^{\alpha_{1}} \log(K)} \leq \frac{1}{\log(K)}
\frac{\delta s\varepsilon_{1}}{\Phi^{2}(s) \|X\|^{2} R^{2} s^{-1}} = \frac{2\min(\|X\|^{2}, K^{\alpha_{1}})}{\log(K) \|X\| \sqrt{K^{\alpha_{1}}} \sqrt{s}} \leq \frac{2}{\log(K) \sqrt{s}}
\frac{s\log(K)}{\Phi^{2}(s) \|X\|^{2} R^{2} s^{-1}} = \frac{\min(\|X\|^{2}, K^{\alpha_{1}})}{\|X\|^{2} \log(K)} \leq \frac{1}{\log(K)}.$$
(13)

When $\alpha_1/2 + \alpha_2 \ge 1$, it can be proved that $s^{-1}K^{1-(\alpha_1+\alpha_2)} \le s\varepsilon_1$, and thus $r \le 4s\varepsilon_1$ in view of (7). Choosing $\theta = t/K$ for $1 \le t \le s$, as $K \to \infty$, it holds that

$$s\log\{(1-\theta)/\theta\} - K\log(1-\theta) \to s\log(K-t) - s\log(t) + t \le s\log(K).$$

Combining this with (12) and (13), we arrive at $E_{\beta^*}(N_1) = o(L_{N_2})$. This completes the proof.

References

- Bates, J. M. and Granger, C. W. (1969). The combination of forecasts. Journal of the Operational Research Society, 20(4):451–468.
- Bernard, S., Heutte, L., and Adam, S. (2009). On the selection of decision trees in random forests. In 2009 International Joint Conference on Neural Networks, pages 302–307. IEEE.
- Bhattacharya, A., Pati, D., Pillai, N. S., and Dunson, D. B. (2015). Dirichlet–laplace priors for optimal shrinkage. *Journal of the American Statistical Association*, 110(512):1479– 1490.

Biau, G. and Scornet, E. (2016). A random forest guided tour. Test, 25(2):197–227.

- Bogdan, M., Van Den Berg, E., Sabatti, C., Su, W., and Candès, E. J. (2015). Slope—adaptive variable selection via convex optimization. The Annals of Applied Statistics, 9(3):1103.
- Breiman, L. (2001). Random forests. *Machine Learning*, 45(1):5–32.
- Brown, P. J., Vannucci, M., and Fearn, T. (1998). Bayesian wavelength selection in multicomponent analysis. Journal of Chemometrics: A Journal of the Chemometrics Society, 12(3):173–182.
- Bühlmann, P. and Van De Geer, S. (2011). Statistics for High-Dimensional Data: Methods, Theory and Applications. Springer Science & Business Media.
- Bunea, F., Tsybakov, A. B., Wegkamp, M. H., et al. (2007). Aggregation for gaussian regression. The Annals of Statistics, 35(4):1674–1697.
- Castillo, I., Schmidt-Hieber, J., Van der Vaart, A., et al. (2015). Bayesian linear regression with sparse priors. *The Annals of Statistics*, 43(5):1986–2018.
- Chapple, A. G., Vannucci, M., Thall, P. F., and Lin, S. (2017). Bayesian variable selection for a semi-competing risks model with three hazard functions. *Computational Statistics & Data Analysis*, 112:170–185.
- Clarkson, K. L. (2010). Coresets, sparse greedy approximation, and the Frank-Wolfe algorithm. ACM Transactions on Algorithms (TALG), 6(4):1–30.
- Clemen, R. T. (1989). Combining forecasts: A review and annotated bibliography. International Journal of Forecasting, 5(4):559–583.
- Conflitti, C., De Mol, C., and Giannone, D. (2015). Optimal combination of survey forecasts. International Journal of Forecasting, 31(4):1096–1103.

- Diebold, F. X. and Pauly, P. (1990). The use of prior information in forecast combination. International Journal of Forecasting, 6(4):503–508.
- Diebold, F. X. and Shin, M. (2019). Machine learning for regularized survey forecast combination: Partially-egalitarian lasso and its derivatives. *International Journal of Forecasting*, 35(4):1679–1691.
- Dua, D. and Graff, C. (2017). UCI machine learning repository.
- Granger, C. W. and Ramanathan, R. (1984). Improved methods of combining forecasts. Journal of Forecasting, 3(2):197–204.
- Jiang, W. and Tanner, M. A. (2008). Gibbs posterior for variable selection in highdimensional classification and data mining. *The Annals of Statistics*, 36(5):2207–2231.
- Kulkarni, V. Y. and Sinha, P. K. (2012). Pruning of random forest classifiers: A survey and future directions. In 2012 International Conference on Data Science & Engineering (ICDSE), pages 64–68. IEEE.
- Kyrillidis, A., Becker, S., Cevher, V., and Koch, C. (2013). Sparse projections onto the simplex. In *International Conference on Machine Learning*, pages 235–243.
- Li, P., Rangapuram, S. S., and Slawski, M. (2020). Methods for sparse and low-rank recovery under simplex constraints. *Statistica Sinica*, 30(2):557–577.
- Liaw, A. and Wiener, M. (2002). Classification and regression by randomforest. *R News*, 2(3):18–22.
- Makridakis, S., Spiliotis, E., and Assimakopoulos, V. (2020). The M4 Competition: 100,000 time series and 61 forecasting methods. *International Journal of Forecasting*, 36(1):54–74.
- Palmer, D. S., O'Boyle, N. M., Glen, R. C., and Mitchell, J. B. (2007). Random forest models to predict aqueous solubility. *Journal of Chemical Information and Modeling*, 47(1):150–158.

- Polley, E. C. and Van der Laan, M. J. (2010). Super learner in prediction. *Berkeley Division* of Biostatistics Working Paper Series.
- Rousseau, J. and Mengersen, K. (2011). Asymptotic behaviour of the posterior distribution in overfitted mixture models. *Journal of the Royal Statistical Society: Series B (Statistical Methodology)*, 73(5):689–710.
- Segal, M. R. (2004). Machine learning benchmarks and random forest regression. UCSF: Center for Bioinformatics and Molecular Biostatistics.
- Smith, J. and Wallis, K. F. (2009). A simple explanation of the forecast combination puzzle. Oxford Bulletin of Economics and Statistics, 71(3):331–355.
- Stock, J. H. and Watson, M. W. (2004). Combination forecasts of output growth in a seven-country data set. *Journal of Forecasting*, 23(6):405–430.
- Su, W., Bogdan, M., and Candes, E. (2017). False discoveries occur early on the lasso path. The Annals of Statistics, 45(5):2133–2150.
- Svetnik, V., Liaw, A., Tong, C., Culberson, J. C., Sheridan, R. P., and Feuston, B. P. (2003). Random forest: a classification and regression tool for compound classification and QSAR modeling. *Journal of Chemical Information and Computer Sciences*, 43(6):1947–1958.
- Tibshirani, R. (1996). Regression shrinkage and selection via the lasso. *Journal of the Royal Statistical Society: Series B (Methodological)*, 58(1):267–288.
- Van der Laan, M. J., Polley, E. C., and Hubbard, A. E. (2007). Super learner. Statistical Applications in Genetics and Molecular Biology, 6(1).
- Yang, Y. and Dunson, D. B. (2014). Minimax optimal bayesian aggregation. arXiv preprint arXiv:1403.1345.
- Yeh, I.-C. (1998). Modeling of strength of high-performance concrete using artificial neural networks. *Cement and Concrete Research*, 28(12):1797–1808.

- Zhang, H. and Wang, M. (2009). Search for the smallest random forest. Statistics and its Interface, 2(3):381.
- Zhang, Y. D., Naughton, B. P., Bondell, H. D., and Reich, B. J. (2020). Bayesian regression using a prior on the model fit: The R2-D2 shrinkage prior. *Journal of the American Statistical Association*, pages 1–13.