# Learning Branching Heuristics for Propositional Model Counting

Pashootan Vaezipoor,<sup>1\*</sup> Gil Lederman,<sup>2\*</sup> Yuhuai Wu,<sup>1,3</sup> Chris Maddison,<sup>1,3</sup>

Roger B. Grosse,<sup>1,3</sup> Sanjit A. Seshia,<sup>2</sup> Fahiem Bacchus<sup>1</sup>

<sup>1</sup> University of Toronto <sup>2</sup> UC Berkeley <sup>3</sup> Vector Institute {pashootan, ywu, cmaddis, rgrosse, fbacchus}@cs.toronto.edu {gilled, sseshia}@eecs.berkeley.edu

#### Abstract

Propositional model counting, or #SAT, is the problem of computing the number of satisfying assignments of a Boolean formula. Many problems from different application areas, including many discrete probabilistic inference problems, can be translated into model counting problems to be solved by #SAT solvers. Exact #SAT solvers, however, are often not scalable to industrial size instances. In this paper, we present Neuro#, an approach for learning branching heuristics to improve the performance of exact #SAT solvers on instances from a given family of problems. We experimentally show that our method reduces the step count on similarly distributed held-out instances and generalizes to much larger instances from the same problem family. It is able to achieve these results on a number of different problem families having very different structures. In addition to step count improvements, Neuro# can also achieve orders of magnitude wall-clock speedups over the vanilla solver on larger instances in some problem families, despite the runtime overhead of querying the model.

#### 1 Introduction

Propositional model counting is the problem of counting the number of satisfying solutions to a Boolean formula (Gomes, Sabharwal, and Selman 2009). When the Boolean formula is expressed in conjunctive normal form (CNF), this problem is known as the #SAT problem. #SAT is a #P-complete problem, and by Toda's theorem (Toda 1991) any problem in the polynomial-time hierarchy (PH) can be solved by a polynomial number of calls to a #SAT oracle. This means that effective #SAT solvers, if they could be developed, have the potential to help solve problems whose complexity lies beyond NP, from a range of applications. The tremendous practical successes achieved by encoding problems to SAT and using modern SAT solvers (Marques-Silva 2018) demonstrate the potential of such an approach.

Modern exact #SAT solvers are based on the DPLL algorithm (Davis, Logemann, and Loveland 1962) and have been successfully applied to solve certain problems, e.g., inference in Bayes Nets (Bacchus, Dalmao, and Pitassi 2003b; Li, Poupart, and van Beek 2011; Sang, Beame, and Kautz 2005b; Domshlak and Hoffmann 2007) and bounded-length probabilistic planning (Domshlak and Hoffmann 2006); however, many applications remain out of reach of current solvers. For example, in problems such as inference in Markov Chains, which have a temporal structure, exact model counters are still generally inferior to earlier methods such as Binary Decision Diagrams (BDDs). In this paper we show that machine learning methods can be used to greatly enhance the performance of exact #SAT solvers.

In particular, we learn problem family specific branching heuristics for the 2012 version of the DPLL-based #SAT solver SharpSAT (Thurley 2006) which uses a state-of-theart search procedure. We cast the problem as a Markov Decision Process (MDP) in which the task is to select the best literal to branch on next. We use a Graph Neural Network (GNN) (Scarselli et al. 2009) to represent the particular component of the residual formula the solver is currently working on. The model is trained end-to-end via Evolution Strategies (ES), with the objective of minimizing the mean number of branching decisions required to solve instances from *a given distribution of problems*. In other words, given a training set of instances drawn from a problem distribution, the aim is to automatically tailor the solver's branching decisions for better performance on unseen problems of that distribution.

We found that our technique, which we call Neuro#, can generalize not only to unseen problem instances of similar size but also to much larger instances than those seen at training time. Furthermore, despite Neuro#'s considerable runtime overhead from querying the learnt model, on some problem domains Neuro# can achieve orders-of-magnitude improvements in the solver's wall-clock runtime. This is quite remarkable in the context of prior related work (Yolcu and Póczos 2019; Selsam and Bjørner 2019; Balcan et al. 2018; Gasse et al. 2019; Khalil et al. 2016; Hansknecht, Joormann, and Stiller 2018; Lederman et al. 2020), where using ML to improve combinatorial solvers has at best yielded modest wall-clock time improvements (less than a factor of two), and positions this line of research as a viable path towards improving the practicality of exact model counters.<sup>1</sup>

<sup>\*</sup>Equal Contribution

Copyright © 2021, Association for the Advancement of Artificial Intelligence (www.aaai.org). All rights reserved.

<sup>&</sup>lt;sup>1</sup>Our code and the extended version of the paper (with the appendix) are available at: github.com/NeuroSharp.

### 1.1 Related Work

The first successful application of machine learning to propositional satisfiability solvers was the *portfolio-based* SAT solver SATZilla (Xu et al. 2008). Equipped with a set of standard SAT solvers, a classifier was trained offline to map a given SAT instance to the solver best suited to solve it.

Recent work has been directed along two paths: heuristic improvement (Selsam and Bjørner 2019; Kurin et al. 2019; Lederman et al. 2020; Yolcu and Póczos 2019), and purely ML-based solvers (Selsam et al. 2019; Amizadeh, Matusevych, and Weimer 2019). In the former, a model is trained to replace a heuristic in a standard solver, thus the model is embedded as a module within the solver's framework and guides the search process. In the latter, the aim is to train a model that acts as a stand-alone "neural" solver. These neural solvers are inherently stochastic and often incomplete, meaning that they can only provide an estimate of the satisfiability of a given instance. This is often undesirable in applications of SAT solvers where an exact answer is required, e.g., in formal verification. In terms of functionality, our work is analogous to the first group, in that we aim at improving the branching heuristics of a standard solver. More concretely, our work is similar to (Yolcu and Póczos 2019), who used Reinforcement Learning (RL) and GNNs to learn variable selection heuristics for the local search-based SAT solver WalkSAT (Selman, Kautz, and Cohen 1993). Local search cannot be used to solve exact #SAT, and empirically (Yolcu and Póczos 2019) obtained only modest improvements on much smaller problems. Our method is also related to (Lederman et al. 2020) and (Gasse et al. 2019), where similar techniques were used in solving quantified Boolean formulas and mixed integer programs, respectively.

Recently, Abboud, Ceylan, and Lukasiewicz (2020) trained GNNs as a stand-alone approximate solver for Weighted DNF Model Counting (#DNF). However, approximating #DNF is a much easier problem: it has a fully polynomial randomized approximation scheme (Karp, Luby, and Madras 1989). So the generalization to larger problem instances demonstrated in that paper is not comparable to the scaling on exact #SAT our approach achieves.

### 2 Background

**#SAT** A propositional Boolean formula consists of a set of propositional (true/false) variables composed by applying the standard operators "and" ( $\land$ ), "or" ( $\lor$ ) and "not" ( $\neg$ ). A *literal* is any variable v or its negation  $\neg v$ . A *clause* is a disjunction of literals  $\bigvee_{i=1}^{n} l_i$ . A clause is a *unit clause* if it contains only one literal. Finally, a Boolean formula is in *Conjunctive Normal Form* (CNF) if it is a conjunction of clauses. We denote the set of literals and clauses of a CNF formula  $\phi$  by  $\mathcal{L}(\phi)$  and  $\mathcal{C}(\phi)$ , respectively. We assume that all formulas are in CNF.

A *truth assignment* for any formula  $\phi$  is a mapping of its variables to  $\{0, 1\}$  (**false/true**). Thus there are  $2^n$  different truth assignments when  $\phi$  has n variables. A truth assignment  $\pi$  satisfies a literal  $\ell$  when  $\ell$  is the variable v and  $\pi(v) = 1$  or when  $\ell = \neg v$  and  $\pi(v) = 0$ . It satisfies a clause when at least one of its literals is satisfied. A CNF formula  $\phi$  is satisfied

when all of its clauses are satisfied under  $\pi$  in which case we call  $\pi$  a *satisfying assignment* for  $\phi$ .

The #SAT problem for  $\phi$  is to compute the number of satisfying assignments. If  $\ell$  is a unit clause of  $\phi$  then all of  $\phi$ 's satisfying assignments must make  $\ell$  true. If another clause  $c' = \neg \ell \lor \ell'$  is in  $\phi$ , then every satisfying assignment must also make  $\ell'$  true since  $\neg \ell \in c'$  must be false. This process of finding all literals whose truth value is forced by unit clauses is called *Unit Propagation* (UP) and is used in all SAT and #SAT solvers. Such solvers traverse the search tree by employing a branching heuristic. This heuristic selects an unforced variable and branches on it by setting it to **true** or **false**. When a literal  $\ell$  is set to **true** the formula  $\phi$  can be reduced by finding all forced literals using UP (this includes  $\ell$ ), removing all clauses containing a true literal, and finally removing all false literals from all clauses. The resulting formula is denoted by UP( $\phi, \ell$ ).

Two sets of clauses are called *disjoint* if they share no variables. A component  $C \subset C(\phi)$  is a subset of  $\phi$ 's clauses that is disjoint from its complement  $C(\phi) - C$ . A formula  $\phi$  can be efficiently broken up into a maximal number of disjoint components  $C_1, \ldots, C_k$ . Although most formulas initially consist of only one component, as variables are set by branching decisions and clauses are removed, the reduced formulas will often break up into multiple components. Components are important for improving the efficiency of #SAT solving as each component can be solved separately and their counts multiplied:  $COUNT(\phi) = \prod_{i=1}^{k} COUNT(C_i)$ . In contrast, solving the formula as a monolith takes  $2^{\Theta(n)}$  where n is the number of variables in the input formula, and so is not efficient for large n.

A formula  $\phi$  or component  $C_i$  can be represented by a *literal-clause incidence graph* (LIG). This graph contains a node for every clause and every literal of  $\phi$  (i.e., v and  $\neg v$  for every variable v of  $\phi$ ). An edge connects a clause node  $n_c$  and a literal node  $n_\ell$  if and only if  $\ell \in c$ . Note that if  $C_i$  is a component of  $\phi$ , then  $C_i$ 's LIG will be a disconnected sub-graph of  $\phi$ 's LIG (Figure 1).

Both exact (Thurley 2006; Sang et al. 2004; Oztok and Darwiche 2015), approximate (Chakraborty et al. 2014; Meel and Akshay 2020), and probabilistically correct (Sharma et al. 2019) model counters have been developed. In this paper, we focus on exact model counting using the SharpSAT solver (Thurley 2006). SharpSAT and other modern exact #SAT solvers are based on DPLL (Davis, Logemann, and Loveland 1962) augmented with *clause learning* and *component caching* (Bacchus, Dalmao, and Pitassi 2003a, 2009). A simplified version of the algorithm with the clause learning parts omitted is given in Algorithm 1.

The #DPLLCACHE algorithm works on one component at a time. If that component's model count has already been cached it returns the cached value. Otherwise it selects a literal to branch on (line 4) and computes the model count under each value of this literal by calling COUNTSIDE(). The sum of these two counts is the model count of the passed component  $\phi$ , and so is stored in the cache (line 7). The COUNTSIDE function first unit propagates the input literal. If an empty clause is found, then the current formula  $\phi_{\ell}$  is

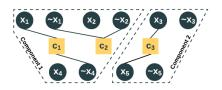


Figure 1: An example Literal-Clause Incidence Graph (LIG) for formula:  $(x_1 \lor \neg x_4) \land (\neg x_1 \lor \neg x_2) \land (x_3 \lor x_5)$ .

Algorithm 1 Component Caching DPLL						
1: <b>function #DPLLC</b> ACHE( $\phi$ )						
2:	if INCACHE( $\phi$ ) then					
3:	<b>return</b> CACHELOOKUP( $\phi$ )					
4:	Pick a literal $\ell \in \mathcal{L}(\phi)$					
5:	$#\ell = \text{COUNTSIDE}(\phi, \ell)$					
6:	$\#\neg \ell = \text{COUNTSIDE}(\phi, \neg \ell)$					
7:	ADDTOCACHE( $\phi$ , # $\ell$ + # $\neg \ell$ )					
8:	return # $\ell$ + # $\neg \ell$					
9: <b>function</b> COUNTSIDE( $\phi$ , $\ell$ )						
10:	$\phi_{\ell} = \operatorname{UP}(\phi, \ell)$					
11:	if $\phi_\ell$ contains an empty clause then					
12:	return 0					
13:	if $\phi_{\ell}$ contains no clauses then					
14:	k = # of unset variables					
15:	return $2^k$					
16:	$K = \text{findComponents}(\phi_{\ell})$					
17:	return $\prod_{\kappa \in K}$ #DPLLCACHE $(\kappa)$					

unsatisfiable and has zero models. Otherwise,  $\phi_{\ell}$  is divided into its sub-components which are independently solved and the product of their model counts is returned. Critical to the performance of the algorithm is the choice of which literal from the current formula  $\phi$  to branch on. This choice affects the efficiency of clause learning and the effectiveness of component generation and caching lookup success. SharpSAT uses the VSADS heuristic (Sang, Beame, and Kautz 2005a) which is a linear combination of a heuristic aimed at making clause learning effective (VSIDS) and a count of the number of times a variable appears in the current formula.

**Graph Neural Networks** Graph Neural Networks (GNNs) are a class of neural networks used for representation learning over graphs (Gori, Monfardini, and Scarselli 2005; Scarselli et al. 2009). Utilizing a neighbourhood aggregation (or message passing) scheme, GNNs map the nodes of the input graph to a vector space. Let G = (V, E) be an undirected graph with node feature vectors  $h_v^{(0)}$  for each node  $v \in V$ . GNNs use the graph structure and the node features to learn an embedding vector  $h_v$  for every node. This is done through iterative applications of a neighbourhood aggregation function. In each iteration k, the embedding of a node  $h_v^{(k)}$  is updated by aggregating the embeddings of its neighbours from iteration k - 1 and passing the result through a nonlin-

ear aggregation function A parameterized by  $W^{(k)}$ :

$$h_v^{(k)} = \mathbf{A}\Big(h_v^{(k-1)}, \sum_{u \in \mathcal{N}(v)} h_u^{(k-1)}; W^{(k)}\Big), \qquad (1)$$

where  $\mathcal{N}(v) = \{u | u \in V \land (v, u) \in E\}$ . After K iterations,  $h_v^{(K)}$  is extracted as the final node embedding  $h_v$  for node v. Through this scheme, v's node embedding at step k incorporates the structural information of all its k-hop neighbours.

**Evolution Strategies** *Evolution Strategies* (ES) are a class of zeroth order black-box optimization algorithms (Beyer and Schwefel 2002; Wierstra et al. 2014). Inspired by natural evolution, a population of parameter vectors (genomes) is perturbed (mutated) at every iteration, giving birth to a new generation. The resulting offspring are then evaluated by a predefined fitness function. Those offspring with higher fitness score will be selected for producing the next generation.

We adopt a version of ES that has shown to achieve great success in the standard RL benchmarks (Salimans et al. 2017): Let  $f : \Theta \to \mathbb{R}$  denote the fitness function for a parameter space  $\Theta$ , e.g., in an RL environment, f computes the stochastic episodic reward of a policy  $\pi_{\theta}$ . To produce the new generation of parameters of size n, (Salimans et al. 2017) uses an additive Gaussian noise with standard deviation  $\sigma$ to perturb the current generation:  $\theta_{t+1}^{(i)} = \theta_t + \sigma \epsilon^{(i)}$ , where  $\epsilon^{(i)} \sim \mathcal{N}(0, I)$ . We then evaluate every new generation with fitness function  $f(\theta_{t+1}^{(i)})$  for all  $i \in [1, \ldots, n]$ . The update rule of the parameter is as follows,

$$\theta_{t+1} = \theta_t + \eta \nabla_{\theta} \mathbb{E}_{\theta \sim \mathcal{N}(\theta_t, \sigma^2 I)} [f(\theta)]$$
  
$$\approx \theta_t + \eta \frac{1}{n\sigma} \sum_{i=1}^n f(\theta_{t+1}^{(i)}) \epsilon^{(i)},$$

where  $\eta$  is the learning rate. The update rule is intuitive: each perturbation  $\epsilon^{(i)}$  is weighted by the fitness of the corresponding offspring  $\theta_{t+1}^{(i)}$ . We follow the rank-normalization and mirror sampling techniques of (Salimans et al. 2017) to scale the reward function and reduce the variance of the gradient, respectively.

#### 3 Method

We formalize the problem of learning the branching heuristic for #DPLLCACHE as a *Markov Decision Process* (MDP). In our setting, the environment is SharpSAT, which is deterministic except for the initial state, where an instance (CNF formula) is chosen randomly from a given distribution. A time step t is equivalent to an invocation of the branching heuristic by the solver (Algorithm 1: line 4). At time step t the agent observes state  $s_t$ , consisting of the component  $\phi_t$ that the solver is operating on, and performs an action from the action space  $A_t = \{l | l \in \mathcal{L}(\phi_t)\}$ . The objective function is to reduce the number of decisions the solver makes, while solving the counting problem. In detail, the reward function is defined by:

$$R(s) = \begin{cases} if s \text{ is a terminal state with "instance} \\ 1 & \text{solved" status} \\ -r_{penalty} & otherwise \end{cases}$$

If not finished, episodes are aborted after a predefined max number of steps, without receiving the termination reward.

**Training with Evolution Strategies** With the objective defined, we observe that for our task, the potential action space as well as the horizon of the episode can be quite large (up to 20,000 and 1,000, respectively). As Vemula, Sun, and Bagnell (2019) show, the exploration complexity of an action-space exploration RL algorithm (e.g, Q-Learning, Policy Gradient) increases with the size of the action space and the problem horizon. On the other hand, a parameter-space exploration algorithm like ES is independent of these two factors. Therefore, we choose to use a version of ES proposed by Salimans et al. (2017) for optimizing our agent.

**SharpSAT Components as GNNs** As the task for the neural network agent is to pick a literal l from the component  $\phi$ , we opt for a LIG representation of the component (see Section 2) and we use GNNs to compute a literal selection heuristic based on that representation. In detail, given the LIG G = (V, E) of a component  $\phi$ , we denote the set of clause nodes as  $C \subset V$ , and the set of literal nodes as  $L \subset V$ ,  $V = C \cup L$ . The initial vector representation is denoted by  $h_c^{(0)}$  for each clause  $c \in C$  and  $h_l^{(0)}$  for each literal  $l \in L$ , both of which are learnable model parameters. We run the following message passing steps iteratively:

- Literal to Clause (L2C):

$$h_{c}^{(k+1)} = \mathcal{A}\Big(h_{c}^{(k)}, \sum_{l \in c} [h_{l}^{(k)}, h_{\bar{l}}^{(k)}]; W_{C}^{(k)}\Big), \quad \forall c \in C,$$

- Clause to Literal (C2L):

$$h_l^{(k+1)} = \mathcal{A}\left(h_l^{(k)}, \sum_{c,l \in c} h_c^{(k)}; W_L^{(k)}\right), \quad \forall l \in L,$$

where  $\mathcal{A}$  is a nonlinear aggregation function, parameterized by  $W_C^{(k)}$  for clause aggregation and  $W_L^{(k)}$  for literal aggregation at the  $k^{th}$  iteration. Following Selsam et al. (2019); Lederman et al. (2020), to ensure negation invariance (i.e. that the graph representation is invariant under literal negation), we concatenate the literal representations corresponding to the same variable  $h_l^{(k)}, h_{\bar{l}}^{(k)}$  when running L2C message passing. After K iterations, we obtain a d-dimensional vector representation for every literal in the graph. We pass each representation for every literal in the graph. We pass each representation through a policy network, a Multi-Layer Perceptron (MLP), to obtain a score, and we choose the literal with the highest score. Recently, Xu et al. (2019) developed a GNN architecture named *Graph Isomorphism Network* (GIN), and proved that it achieves maximum expressiveness among the class of GNNs. We hence choose GIN for the parameterization of  $\mathcal{A}$ . Specifically,  $\mathcal{A}(x, y; W) = \text{MLP}((1+\epsilon)x+y; W)$ , where  $\epsilon$  is a hyperparameter.

**Sequential Semantics** Many problems, such as dynamical systems and bounded model checking, are iterative in nature, with a distinct temporal dimension to them. In the original problem domain, there is often a state that is evolved through time via repeated applications of a state transition function. A structured CNF encoding of such problems usually maps every state  $s_t$  to a set of variables, and adds sets of clauses to represent the dynamical constraints between every transition  $(s_t, s_{t+1})$ . Normally, all temporal information is lost in reduction to CNF. However, with a learning-based approach, the time-step feature from the original problem can be readily incorporated as an additional input to the network, effectively annotating each variable with its time-step. In our experiments, we represented time by appending to each literal embedding a scalar value (representing the normalized time-step t) before passing it through the output MLP. We perform an ablation study to investigate the impact of this additional feature in Section 5.

**Engineering Trade-offs and Constraints** Directly training on challenging #SAT instances of enormous size is computationally infeasible. We tackle this issue by training Neuro# on small instances of a problem (fast rollouts) and relying on generalization to solve the more challenging instances from the same problem domain. Thus the main requirement is the availability of the generative process that lets us sample problems with desired level of difficulty. Access to such generative process is not an unreasonable assumption in industry and research.

Although reducing the number of branching steps is itself interesting, to beat SharpSAT in wall-clock time, Neuro#'s lead needs to be wide enough to justify the imposed overhead of querying the GNN. Since the time-perstep ratio is relatively constant, for the method to be effective it is desirable that the step count reduction be *superlinear*, meaning it becomes more effective compared to the vanilla heuristic the larger the problem becomes.

#### **4** Data Generation

Our goal was to evaluate our method on more structured and much larger instances than the small random instances typically used in other related works (Yolcu and Póczos 2019; Selsam et al. 2019; Kurin et al. 2019). To that end, we searched SAT and planning benchmarks for problems whose generative processes were publicly available or feasible to implement. To test the versatility of our method, we made sure that these problems cover a diverse set of domains: sudoku, blocked n-queens, cell (*combinatorial*); sha-1 preimage attack (*cryptography*); island, grid\_wrld (*planning*), bv\_expr, it\_expr (*circuits*). For brevity, we explain two of the problems that we will use in later sections to discuss the behaviour of our trained model and provide a more detailed description of the other datasets and their generation process in Appendix B:

 cell(R, n, r): Elementary (i.e., one-dimensional, binary) Cellular Automata are simple systems of computation where the cells of an n-bit binary state vector are progressed through time by repeated applications of a rule R (seen as a function on the state space). Figure 2a shows the evolution grid of rules 9, 35 and 49 for 20 iterations.

Reversing Elementary Cellular Automata: Given a randomly sampled state T, compute the number of initial

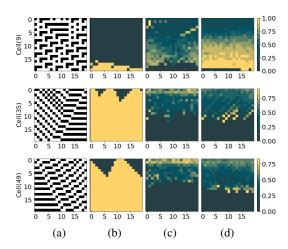


Figure 2: Contrary to SharpSAT, Neuro# branches earlier on variables of the bottom rows. (a) Evolution of a bit-vector through repeated applications of Cellular Automata rules. The result of applying the rule at each iteration is placed under the previous bit-vector, creating a two-dimensional, topdown representation of the system's evolution; (b) The initial formula simplification on a *single* formula. Yellow indicates the regions of the formula that this process prunes; (c & d) Variable selection ordering by SharpSAT and Neuro# averaged over the entire dataset. Lighter colours show that the corresponding variable is selected earlier on average.

states *I* that would lead to that terminal state *T* in *r* applications of *R*, i.e.,  $|\{I : R^r(I) = T\}|$ . The entire *r*-step evolution grid is encoded by mapping each cell to a Boolean variable ( $n \times r$  in total). The clauses impose the constraints between cells of consecutive rows as given by *R*. The variables corresponding to *T* (last row of the evolution grid) are assigned as unit clauses. This problem was taken from SATCOMP 2018 (Heule, Järvisalo, and Suda 2018).

 grid\_wrld(s, t): This bounded horizon planning problem from (Vazquez-Chanlatte et al. 2018; Vazquez-Chanlatte, Rabe, and Seshia 2019) is based on encoding a grid world with different types of squares (e.g., lava, water, recharge), and a formal specification such as "Do not recharge while wet" or "avoid lava". We randomly sample a grid world of size s and a starting position I for an agent. We encode to CNF the problem of counting the number of trajectories of length t beginning from I that always avoid lava.

### 5 Experiments

To evaluate our method, we designed experiments to answer the following questions: 1) I.I.D. Generalization: Can a model trained on instances from a given distribution generalize to unseen instances of the same distribution? 2) Upward Generalization: Can a model trained on small instances generalize to larger ones? 3) Wall-Clock Improvement: Can the model improve the runtime substantially? 4) Interpretation: Does the sequence of actions taken by the model exhibit any discernible pattern at the problem level? Our baseline

Dataset	# vars	# clause	Rando	m <sub>Shar</sub>	pSAT Neuro#
sudoku(9, 25)	182	3k	338	220	195(1.1x
n-queens $(10, 20)$	100	1.5k	981	466	261(1.7x
sha-1(28)	3k	13.5k	2,911	52	24(2.1x)
island(2,5)	1k	34k	155	86	<b>30(1.8x)</b>
cell(9, 20, 20)	210	1k	957	370	184(2.0x
cell(35, 128, 110)	6k	25k	867	353	198(1.8x
cell(49, 128, 110)	6k	25k	843	338	206(1.6x
grid_wrld(10, 5)	329	967	220	195	66(3.0x)
$bv_expr(5, 4, 8)$	90	220	1,316	328	205(1.6x
$it_expr(2, 2)$	82	264	772	412	266(1.5x

Table 1: Neuro# generalizes to unseen i.i.d. test problems often with a large margin compared to SharpSAT.

Dataset	# vars	# clause	s <sub>Random</sub>	SharpSl	AT Neuro#
sudoku(16, 105)	1k	31k	7,654	2,373	2,300 (1.03x)
n-queens(12, 20)	144	2.6k	31,728	12,372	6,272 (1.9x)
sha-1(40)	5k	25k	15k	387	83 (4.6x)
island(2,8)	1.5k	73.5k	1,335	193	46 (4.1x)
cell(9, 40, 40)	820	4k	39,000	53,349	42,325(1.2x)
cell(35, 192, 128)	12k	49k	36,186	21,166	1,668 (12.5x)
cell(35, 256, 200)	25k	102k	41,589	26,460	2,625 (10x)
cell(35, 348, 280)	48k	195k	54,113	33,820	2,938 (11.5x)
cell(49, 192, 128)	12k	49k	35,957	24,992	1,829 (13.6x)
cell(49, 256, 200)	25k	102k	47,341	30,817	2,276 (13.5x)
cell(49, 348, 280)	48k	195k	53,779	37,345	2,671 (13.9x)
grid_wrld(10, 10)	740	2k	22,054	13,661	367 (37x)
$grid_wrld(10, 12)$	2k	6k	$100k \le$	93,093	1,320 (71x)
$grid_wrld(10, 14)$	2k	7k	$100k \le$	$100k \le$	2,234 (-)
$grid_wrld(12, 14)$	2k	8k	$100k \le$	$100k \le$	2,782 (-)
$bv_expr(7, 4, 12)$	187	474	35,229	5,865	2,139 (2.7x)
$it_expr(2,4)$	162	510	51,375	7,894	2,635 (3x)

Table 2: Neuro# generalizes to much larger problems than what it was trained on, sometimes achieving orders of magnitude improvements over SharpSAT.

in all comparisons is SharpSAT's heuristic. Also, to make sure that our model's improvements are not trivially attainable without training we tested a Random policy that simply chooses a literal uniformly at random. We also studied the impact of the trained model on a variety of solver-specific quality metrics (e.g., cache-hit rate, ...), the results of which are in Appendix D.

The grid\_wrld, being a problem of an iterative nature (i.e., steps in the planning problem), was a natural candidate for testing our hypothesis regarding the effect of adding the "time" feature of Section 3, so we report the results for grid\_wrld with that feature included and later in this section we perform an ablation study on that feature.

**Experimental Setup** For each dataset, we sampled 1,800 instances for training and 200 for testing. We trained for 1000 ES iterations. At each iteration, we sampled 8 formulas and 48 perturbations ( $\sigma = 0.02$ ). With mirror sampling, we obtained in total 96 = 48 × 2 perturbations. For each

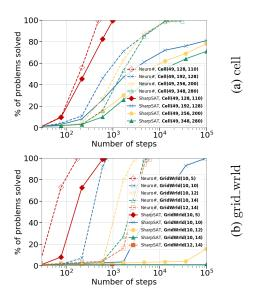


Figure 3: Neuro# generalizes well to larger problems. Compare the robustness of Neuro# vs. SharpSAT as the problem sizes increase. Solid and dashed lines correspond to SharpSAT and Neuro#, respectively. All episodes are capped at 100k steps.

perturbation, we ran the agent on the 8 formulas (in parallel), to a total of  $768 = 96 \times 8$  episodes per parameter update. All episodes, unless otherwise mentioned, were capped at 1k steps during training and 100k during testing. The agent received a negative reward of  $r_{penalty} = 10^{-4}$  at each step. We used the Adam optimizer (Kingma and Ba 2015) with default hyperparameters, a learning rate of  $\eta = 0.01$  and a weight decay of 0.005.

GNN messages were implemented by an MLP with ReLU non-linearity. The size of literal and clause embeddings were 32 and the dimensionality of C2L (*resp. L2C*) messages was  $32 \times 32 \times 32$  (*resp.*  $64 \times 32 \times 32$ ). We used T = 2 message passing iterations and final literal embeddings were passed through the MLP policy network of dimensions  $32 \times 256 \times 64 \times 1$  to get the final score. When using the extra "time" feature, the first dimension of the decision layer was 33 instead of 32. The initial (T = 0) embeddings of both literals and clauses were trainable model parameters.

### 5.1 Results

**I.I.D. Generalization** Table 1 summarizes the results of the i.i.d. generalization over the problem domains of Section 4. We report the average number of branching steps on the test set. Neuro# outperformed the baseline across all datasets. Most notably, on grid\_wrld, it reduced the number of branching steps by a factor of 3.0 and on cell, by an average factor of 1.8 over the three cellular rules.

**Upward Generalization** We created instances of larger sizes (up to an order of magnitude more clauses and variables) for each of the datasets in Section 4. We took the models trained from the previous i.i.d. setting and directly

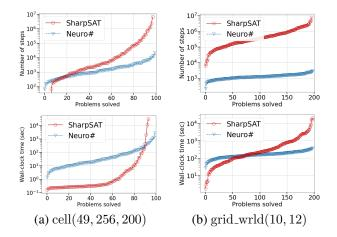


Figure 4: Cactus plots comparing Neuro# to SharpSAT on cell and grid\_wrld. Lower and to the right is better: for any point t on the y axis, the plot shows the number of benchmark problems that are individually solvable by the solver, within t steps (top) and seconds (bottom).

evaluated on these larger instances without further training. The evaluation results in Table 2 show that Neuro# generalized to the larger instances across all datasets and in almost all of them achieved substantial gains compared to the baseline as we increased the instance sizes. Figure 3 shows this effect for multiple sizes of cell(49) and grid\_wrld by plotting the percentage of the problems solved within a number of steps. The superlinear gaps get more pronounced once we remove the cap of  $10^5$  steps, i.e., let the episodes run to completion. In that case, on grid\_wrld(10, 12), Neuro# took an average of 1,320 branching decisions, whereas SharpSAT took 809,408 (613x improvement).

Wall-Clock Improvement Given the scale of improvements on the upward generalization benchmark, in particular cell(49) and grid\_wrld, we measured the runtime of Neuro# vs. SharpSAT on those datasets (Figure 4). On both problems we observe that as Neuro# widens the gap in the number of steps, it manages to beat SharpSAT in wallclock. Note that the query overhead could still be greatly reduced in our implementation through GPU utilization, loading the model in the solver's code in C++ instead of making out-of-process calls to Python, etc.

#### 5.2 Model Interpretation

Formal analysis of the learned policy and its performance improvements is difficult, however we can form some high-level conjectures regarding the behaviour of Neuro# by how well it decomposes the problem. Here we look at cell. The reason is that this problem has a straightforward encoding that directly relates the CNF representation to an easy-to-visualize evolution grid that coincides with the standard representation of Elementary Cellular Automata. The natural way to decompose this problem is to start from the known state T (bottom row) and to "guess" the preimage, row by row from the bottom up through variable assignment. Different preimages can

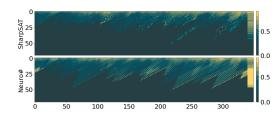


Figure 5: Full-sized variable selection heatmap on dataset cell(35, 348, 280). We show the 99th percentile for each row of the heatmap in the last column.

be computed independently upwards, and indeed, this is how a human would approach the problem. Heat maps in Figure 2 (c & d) depict the behaviour under SharpSAT and Neuro# respectively. The heat map aligns with the evolution grid, with the terminal state T at the bottom. The hotter coloured cells indicate that, on average, the corresponding variable is branched on earlier by the policy. The cooler colours show that the variable is often selected later or not at all, meaning that its value is often inferred through UP either initially or after some variable assignments. That is why the bottom row T and adjacent rows are completely dark, because they are simplified by the solver before any branching happens. We show the effect of this early simplification on a single formula per dataset in Figure 2 (b). Notice that in cell(35&49)the simplification shatters the problem space into few small components (dark triangles), while in cell(9) which is a more challenging problem, it only chips away a small region of the problem space, leaving it as a single component. Regardless of this, as conjectured, we can see a clear trend with Neuro# focusing more on branching early on variables of the bottom rows in cell(9) and in a less pronounced way in cell(35&49). Moreover, as more clearly seen in the heatmap for the larger problem in Figure 5, Neuro# actually branches early according to the pattern of the rule.

#### 5.3 Ablation Study

We tested the degree to which the "time" feature contributed to the upward generalization performance of grid\_wrld. We compared three architectures with SharpSAT as the baseline: **1**. *GNN*: The standard architecture proposed in Section 3, **2**. *GNN+Time*: Same as *GNN* but with the variable embeddings augmented with the "time" feature and **3**. *Time*: Where no variable embedding is computed and only the "time" feature is fed into the policy network. As depicted in Figure 6, we discovered that "time" is responsible for most of the improvement over SharpSAT. This fact is encouraging, because it demonstrates the potential gains that could be achieved by simply utilizing problem-level data, such as "time", that otherwise would have been lost during the CNF encoding.

### 5.4 Discussions

We observed varying degrees of success on different problem families. This raises the question of what traits make a problem more amenable for improvement via Neuro#. One of the main contributing factors is the model's ability to observe similar components many times during training. In other

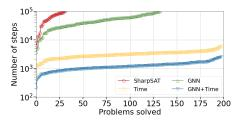


Figure 6: Ablation study on the impact of the "time" feature on upward generalization on  $grid_wrld(10, 12)$ .

words, if a problem gets shattered into smaller components either by the initial simplification (e.g., UP) or after a few variable assignments, there is a high chance that the model fits to such distribution of components. If larger problems of the same domain also break down into similar component structures, then Neuro# can generalize well on them. This explains why sequential problems like grid\_wrld benefit from our method, as they are naturally decomposable into similar iterations and addition of the "time" feature demarcates the boundaries between iterations even more clearer.

Recently (Bliem and Järvisalo 2019) showed branching according to the centrality scores of variable nodes of the CNF graph leads to significant performance improvements. We obtained their centrality enhanced version of SharpSAT and compared it with Neuro# trained on specific problem family. We found that, although centrality enhanced SharpSAT, Neuro# retained its orders of magnitude superiority over it. This indicates that whatever structure Neuro# is exploiting from the graph, it is not exclusively centrality. Also we compared the performance of Neuro# against the state-of-the-art probabilistic model counter GANAK (Sharma et al. 2019). Note that this solver performs the easier task of providing a model count that is only probably correct within a given error tolerance. Thus to make the comparison more fair we set the error tolerance of GANAK to a small value of  $10^{-3}$  and observed that its performance was again inferior to Neuro#. An interesting future direction would be to investigate if our method could also be used to customize GANAK's heuristics. Appendix C includes cactus plots for every problem in our dataset along with comparison to both centrality and GANAK.

## 6 Conclusion

We studied the feasibility of enhancing the branching heuristic in propositional model counting via learning. We used solver's branching steps as a measure of its performance and trained our model to minimize that measure. We demonstrated experimentally that the resulting model not only is capable of generalizing to the unseen instances from the same problem distribution, but also maintains its lead relative to SharpSAT on larger problems. For certain problems, this lead widens to a degree that the trained model achieves wallclock time improvement over the standard heuristic, in spite of the imposed runtime overhead of querying the model. This is an exciting first step and it positions this line of research as a potential path towards building better model counters and thus broadening their application horizon. Acknowledgements Dr. Seshia's contribution to this work was funded by DARPA contract FA8750-20-C-0156 (LOGiCS), NSF grant CNS-1545126 (VeHICaL), Microsoft and Intel. Gil Lederman's work was partially funded by NSF award CNS-1836601.

#### References

Abboud, R.; Ceylan, İ. İ.; and Lukasiewicz, T. 2020. Learning to Reason: Leveraging Neural Networks for Approximate DNF Counting. In *The Thirty-Fourth AAAI Conference on Artificial Intelligence, AAAI 2020, The Thirty-Second Innovative Applications* of *Artificial Intelligence Conference*, 3097–3104. AAAI Press. URL https://aaai.org/ojs/index.php/AAAI/article/view/5705.

Amizadeh, S.; Matusevych, S.; and Weimer, M. 2019. Learning To Solve Circuit-SAT: An Unsupervised Differentiable Approach. In 7th International Conference on Learning Representations, ICLR 2019, New Orleans, LA, USA, May 6-9, 2019. OpenReview.net. https://openreview.net/forum?id=BJxgz2R9t7.

Bacchus, F.; Dalmao, S.; and Pitassi, T. 2003a. Algorithms and Complexity Results for #SAT and Bayesian Inference. In 44th Symposium on Foundations of Computer Science (FOCS 2003), 11-14 October 2003, Cambridge, MA, USA, Proceedings, 340–351. IEEE Computer Society. doi:10.1109/SFCS.2003.1238208. https: //doi.org/10.1109/SFCS.2003.1238208.

Bacchus, F.; Dalmao, S.; and Pitassi, T. 2003b. Value Elimination: Bayesian Interence via Backtracking Search. In UAI '03, Proceedings of the 19th Conference in Uncertainty in Artificial Intelligence, Acapulco, Mexico, August 7-10 2003. Morgan Kaufmann. https://dslpitt.org/uai/displayArticleDetails.jsp?mmnu=1& smnu=2&article\_id=909&proceeding\_id=19.

Bacchus, F.; Dalmao, S.; and Pitassi, T. 2009. Solving #SAT and Bayesian Inference with Backtracking Search. *J. Artif. Intell. Res.* 34. doi:10.1613/jair.2648. https://doi.org/10.1613/jair.2648.

Balcan, M.; Dick, T.; Sandholm, T.; and Vitercik, E. 2018. Learning to Branch. In *Proceedings of the 35th International Conference on Machine Learning, ICML 2018, Stockholmsmässan, Stockholm, Sweden, July 10-15, 2018*, volume 80 of *Proceedings of Machine Learning Research*. PMLR. http://proceedings.mlr.press/v80/balcan18a. html.

Bayardo, Jr., R. J.; and Pehoushek, J. D. 2000. Counting Models Using Connected Components. In *Proceedings of the Seventeenth National Conference on Artificial Intelligence and Twelfth Conference on on Innovative Applications of Artificial Intelligence, July 30 - August 3, 2000, Austin, Texas, USA*, 157–162. AAAI Press / The MIT Press. http://www.aaai.org/Library/AAAI/2000/aaai00-024.php.

Beyer, H.; and Schwefel, H. 2002. Evolution strategies - A Comprehensive Introduction. *Nat. Comput.* 1(1): 3–52. https://doi.org/10.1023/A:1015059928466.

Birnbaum, E.; and Lozinskii, E. L. 1999. The Good Old Davis-Putnam Procedure Helps Counting Models. *J. Artif. Intell. Res.* 10: 457–477. https://doi.org/10.1613/jair.601.

Bliem, B.; and Järvisalo, M. 2019. Centrality Heuristics for Exact Model Counting. In *31st IEEE International Conference on Tools with Artificial Intelligence, ICTAI 2019, Portland, OR, USA, November 4-6, 2019*, 59–63. IEEE. URL https://doi.org/10.1109/ICTAI. 2019.00017.

Chakraborty, S.; Fremont, D. J.; Meel, K. S.; Seshia, S. A.; and Vardi, M. Y. 2014. Distribution-Aware Sampling and Weighted Model Counting for SAT. In *Proceedings of the Twenty-Eighth AAAI Conference on Artificial Intelligence, July 27 -31, 2014, Québec City, Québec, Canada*, 1722–1730. AAAI Press. Davis, M.; Logemann, G.; and Loveland, D. W. 1962. A machine program for theorem-proving. *Commun. ACM* 5(7): 394–397. doi:10.1145/368273.368557. URL https://doi.org/10.1145/368273. 368557.

Domshlak, C.; and Hoffmann, J. 2006. Fast Probabilistic Planning through Weighted Model Counting. In *Proceedings of the Sixteenth International Conference on Automated Planning and Scheduling, ICAPS 2006, Cumbria, UK, June 6-10, 2006,* 243–252. AAAI. URL http://www.aaai.org/Library/ICAPS/2006/icaps06-025.php.

Domshlak, C.; and Hoffmann, J. 2007. Probabilistic Planning via Heuristic Forward Search and Weighted Model Counting. *J. Artif. Intell. Res.* 30. doi:10.1613/jair.2289. https://doi.org/10.1613/jair. 2289.

Gasse, M.; Chételat, D.; Ferroni, N.; Charlin, L.; and Lodi, A. 2019. Exact Combinatorial Optimization with Graph Convolutional Neural Networks. In Advances in Neural Information Processing Systems 32: Annual Conference on Neural Information Processing Systems 2019, NeurIPS 2019, 8-14 December 2019, Vancouver, BC, Canada. http://papers.nips.cc/paper/9690-exact-combinatorialoptimization-with-graph-convolutional-neural-networks.

Geffner, T.; and Geffner, H. 2018. Compact Policies for Fully Observable Non-Deterministic Planning as SAT. In *Proceedings of the Twenty-Eighth International Conference on Automated Planning and Scheduling, ICAPS 2018, Delft, The Netherlands, June 24-29,* 2018, 88–96. AAAI Press.

Gomes, C. P.; Sabharwal, A.; and Selman, B. 2009. Model Counting. In *Handbook of Satisfiability*, volume 185 of *Frontiers in Artificial Intelligence and Applications*, 633–654. IOS Press. https://doi.org/ 10.3233/978-1-58603-929-5-633.

Gori, M.; Monfardini, G.; and Scarselli, F. 2005. A New Model for Learning in Graph Domains. In *Proceedings*. 2005 IEEE International Joint Conference on Neural Networks, 2005., volume 2.

Hansknecht, C.; Joormann, I.; and Stiller, S. 2018. Cuts, Primal Heuristics, and Learning to Branch for the Time-Dependent Traveling Salesman Problem. Technical report, arXiv. https: //arXiv.org/abs/1805.01415.

Heule, M. J.; Järvisalo, M. J.; and Suda, M. 2018. Proceedings of SAT Competition 2018: Solver and Benchmark Descriptions http://hdl.handle.net/10138/237063.

Karp, R. M.; Luby, M.; and Madras, N. 1989. Monte-Carlo Approximation Algorithms for Enumeration Problems. *J. Algorithms* 10(3): 429–448. doi:10.1016/0196-6774(89)90038-2. URL https://doi.org/10.1016/0196-6774(89)90038-2.

Khalil, E. B.; Bodic, P. L.; Song, L.; Nemhauser, G. L.; and Dilkina, B. 2016. Learning to Branch in Mixed Integer Programming. In *Proceedings of the Thirtieth AAAI Conference on Artificial Intelligence, February 12-17, 2016, Phoenix, Arizona, USA*, 724–731. AAAI Press. http://www.aaai.org/ocs/index.php/AAAI/AAAI16/ paper/view/12514.

Kingma, D. P.; and Ba, J. 2015. Adam: A Method for Stochastic Optimization. In *3rd International Conference on Learning Representations, ICLR 2015, San Diego, CA, USA, May 7-9, 2015, Conference Track Proceedings.* http://arxiv.org/abs/1412.6980.

Kurin, V.; Godil, S.; Whiteson, S.; and Catanzaro, B. 2019. Improving SAT Solver Heuristics with Graph Networks and Reinforcement Learning. *CoRR* abs/1909.11830. http://arxiv.org/abs/1909.11830.

Lederman, G.; Rabe, M. N.; Seshia, S.; and Lee, E. A. 2020. Learning Heuristics for Quantified Boolean Formulas through Reinforcement Learning. In 8th International Conference on Learning Representations, ICLR 2020, Addis Ababa, Ethiopia, April 26-30, 2020. OpenReview.net. https://openreview.net/forum?id=BJluxREKDB. Li, W.; Poupart, P.; and van Beek, P. 2011. Exploiting Structure in Weighted Model Counting Approaches to Probabilistic Inference. *J. Artif. Intell. Res.* 40. http://jair.org/papers/papers/232.html.

Marques-Silva, J. 2018. Computing with SAT Oracles: Past, Present and Future. In *Sailing Routes in the World of Computation - 14th Conference on Computability in Europe, CiE 2018, Kiel, Germany, July 30 - August 3, 2018, Proceedings,* volume 10936 of *Lecture Notes in Computer Science.* Springer. https://doi.org/10.1007/978-3-319-94418-0\_27.

Meel, K. S.; and Akshay, S. 2020. Sparse Hashing for Scalable Approximate Model Counting: Theory and Practice. *CoRR* abs/2004.14692. https://arxiv.org/abs/2004.14692.

Oztok, U.; and Darwiche, A. 2015. A Top-Down Compiler for Sentential Decision Diagrams. In *Proceedings of the Twenty-Fourth International Joint Conference on Artificial Intelligence, IJCAI 2015, Buenos Aires, Argentina, July 25-31, 2015, 3141–3148.* AAAI Press. http://ijcai.org/Abstract/15/443.

Robertson, N.; and Seymour, P. D. 1991. Graph Minors. X. Obstructions to Tree-Decomposition. *J. Comb. Theory, Ser. B* 52(2): 153–190. https://doi.org/10.1016/0095-8956(91)90061-N.

Robertson, N.; and Seymour, P. D. 2010. Graph Minors XXIII. Nash-Williams' Immersion Conjecture. *J. Comb. Theory, Ser. B* 100(2): 181–205. https://doi.org/10.1016/j.jctb.2009.07.003.

Salimans, T.; Ho, J.; Chen, X.; and Sutskever, I. 2017. Evolution Strategies as a Scalable Alternative to Reinforcement Learning. *CoRR* abs/1703.03864. URL http://arxiv.org/abs/1703.03864.

Sang, T.; Bacchus, F.; Beame, P.; Kautz, H. A.; and Pitassi, T. 2004. Combining Component Caching and Clause Learning for Effective Model Counting. In SAT 2004 - The Seventh International Conference on Theory and Applications of Satisfiability Testing, 10-13 May 2004, Vancouver, BC, Canada, Online Proceedings. http://www.satisfiability.org/SAT04/programme/21.pdf.

Sang, T.; Beame, P.; and Kautz, H. A. 2005a. Heuristics for Fast Exact Model Counting. In *Theory and Applications of Satisfiability Testing, 8th International Conference, SAT 2005, St. Andrews, UK, June 19-23, 2005, Proceedings,* volume 3569 of *Lecture Notes in Computer Science,* 226–240. Springer. https://doi.org/10.1007/11499107\_17.

Sang, T.; Beame, P.; and Kautz, H. A. 2005b. Performing Bayesian Inference by Weighted Model Counting. In Proceedings, The Twentieth National Conference on Artificial Intelligence and the Seventeenth Innovative Applications of Artificial Intelligence Conference, July 9-13, 2005, Pittsburgh, Pennsylvania, USA. AAAI Press / The MIT Press. http://www.aaai.org/Library/AAAI/2005/aaai05-075.php.

Scarselli, F.; Gori, M.; Tsoi, A. C.; Hagenbuchner, M.; and Monfardini, G. 2009. The Graph Neural Network Model. *IEEE Trans. Neural Networks* 20(1): 61–80. https://doi.org/10.1109/TNN.2008. 2005605.

Selman, B.; Kautz, H. A.; and Cohen, B. 1993. Local Search Strategies for Satisfiability Testing. In *Cliques, Coloring, and Satisfiability, Proceedings of a DIMACS Workshop, New Brunswick, New Jersey, USA, October 11-13, 1993*, volume 26 of *DIMACS Series in Discrete Mathematics and Theoretical Computer Science*, 521–531. DIMACS/AMS. https://doi.org/10.1090/dimacs/026/25.

Selsam, D.; and Bjørner, N. 2019. NeuroCore: Guiding High-Performance SAT Solvers with Unsat-Core Predictions. *CoRR* abs/1903.04671. http://arxiv.org/abs/1903.04671.

Selsam, D.; Lamm, M.; Bünz, B.; Liang, P.; de Moura, L.; and Dill, D. L. 2019. Learning a SAT Solver from Single-Bit Supervision. In

7th International Conference on Learning Representations, ICLR 2019, New Orleans, LA, USA, May 6-9, 2019. OpenReview.net. https://openreview.net/forum?id=HJMC\_iA5tm.

Sharma, S.; Roy, S.; Soos, M.; and Meel, K. S. 2019. GANAK: A Scalable Probabilistic Exact Model Counter. In *Proceedings* of the Twenty-Eighth International Joint Conference on Artificial Intelligence, IJCAI 2019, Macao, China, August 10-16, 2019, 1169– 1176. ijcai.org. URL https://doi.org/10.24963/ijcai.2019/163.

Thurley, M. 2006. SharpSAT - Counting Models with Advanced Component Caching and Implicit BCP. In Biere, A.; and Gomes, C. P., eds., *Theory and Applications of Satisfiability Testing - SAT 2006, 9th International Conference, Seattle, WA, USA, August 12-15, 2006, Proceedings*, volume 4121 of *Lecture Notes in Computer Science*, 424–429. Springer. https://doi.org/10.1007/11814948\_38.

Toda, S. 1991. PP is as Hard as the Polynomial-Time Hierarchy. *SIAM J. Comput.* 20(5): 865–877. https://doi.org/10.1137/0220053.

Vazquez-Chanlatte, M.; Jha, S.; Tiwari, A.; Ho, M. K.; and Seshia, S. A. 2018. Learning Task Specifications from Demonstrations. In Advances in Neural Information Processing Systems 31: Annual Conference on Neural Information Processing Systems 2018, NeurIPS 2018, 3-8 December 2018, Montréal, Canada, 5372–5382. http://papers.nips.cc/paper/7782-learning-task-specifications-from-demonstrations.

Vazquez-Chanlatte, M.; Rabe, M. N.; and Seshia, S. A. 2019. A Model Counter's Guide to Probabilistic Systems. *CoRR* abs/1903.09354. http://arxiv.org/abs/1903.09354.

Vemula, A.; Sun, W.; and Bagnell, J. A. 2019. Contrasting Exploration in Parameter and Action Space: A Zeroth-Order Optimization Perspective. In *The 22nd International Conference on Artificial Intelligence and Statistics, AISTATS 2019, 16-18 April 2019, Naha, Okinawa, Japan*, volume 89 of *Proceedings of Machine Learning Research*, 2926–2935. PMLR. http://proceedings.mlr.press/v89/ vemula19a.html.

Wierstra, D.; Schaul, T.; Glasmachers, T.; Sun, Y.; Peters, J.; and Schmidhuber, J. 2014. Natural Evolution Strategies. *J. Mach. Learn. Res.* 15(1): 949–980. http://dl.acm.org/citation.cfm?id=2638566.

Xu, K.; Hu, W.; Leskovec, J.; and Jegelka, S. 2019. How Powerful are Graph Neural Networks? In 7th International Conference on Learning Representations, ICLR 2019, New Orleans, LA, USA, May 6-9, 2019. OpenReview.net. https://openreview.net/forum?id= ryGs6iA5Km.

Xu, L.; Hutter, F.; Hoos, H. H.; and Leyton-Brown, K. 2008. SATzilla: Portfolio-based Algorithm Selection for SAT. J. Artif. Intell. Res. 32: 565–606. https://doi.org/10.1613/jair.2490.

Yolcu, E.; and Póczos, B. 2019. Learning Local Search Heuristics for Boolean Satisfiability. In Advances in Neural Information Processing Systems 32: Annual Conference on Neural Information Processing Systems 2019, NeurIPS 2019, 8-14 December 2019, Vancouver, BC, Canada, 7990–8001. http://papers.nips.cc/paper/9012learning-local-search-heuristics-for-boolean-satisfiability.

### A **#SAT** Algorithms

In this section we provide some more details about exact algorithms for solving #SAT, see (Bacchus, Dalmao, and Pitassi 2009) for the full formal details including all proofs.

The simplest algorithm for #SAT is to extend the backtracking search DPLL algorithm to make it explore the full set of truth assignments. This is the basis of the CDP solver presented in (Birnbaum and Lozinskii 1999), shown in Algorithm 2. In particular, when the current formula contains an empty clause it has zero models, and when it contains no clauses each of the remaining k unset variables can be assigned **true** or **false** so there are  $2^k$  models (line 6).

This algorithm is not very efficient, running in time  $2^{\Theta(n)}$  where n is the number of variables in the input formula. Note that the algorithm is actually a class of algorithms each determined by the procedure used to select the next literal to branch on. The complexity bound is strong in the sense that no matter how the branching decisions are made, we can find a sequence of input formulas on which the algorithm will take time exponential in n as the formulas get larger.

Breaking the formula into components and solving each component separately is an approach suggested by Bayardo and Pehoushek (2000) and used in the RELSAT solver. This approach is shown in Algorithm 3. This algorithm works on one component at a time and is identical to #DPLLCACHE (Algorithm 1) except that caching is not used.

Breaking the formula into components can yield considerable speedups depending on  $n_0$ , the number of variables needed to be set before the formula is broken into components. If we consider a hypergraph in which every variable is a node and every clause is a hyperedge over the variables mentioned in the clause, then the branch-width (Robertson and Seymour 1991) of this hypergraph provides an upper bound on  $n_0$ . As a result we can obtain a better upper bound on the run time of RELSAT of  $n^{O(w)}$  where w is the branch-width of the input's hypergraph. However, this run time will only be achieved if the branching decisions are made in an order that respects the branch decomposition with width w. In particular, there exists a sequence of branching decisions achieving a run time of  $n^{O(w)}$ . Computing that sequence would require time  $n^{O(1)}2^{O(w)}$  (Robertson and Seymour 2010), hence a run time of  $n^{O(w)}$  can be achieved.

Finally, if component caching is used we obtain Algorithm 1 which has a better upper bound of  $2^{O(w)}$ . Again this run time can be achieved with a  $n^{O(1)}2^{O(w)}$  computation of an appropriate sequence of branching decisions.

In practice, the branch-width of most instances is very large, making a run time of  $2^{O(w)}$  infeasible. Computing a branching sequence to achieve that run time is also infeasible. Fortunately, in practical instances unit propagation is also very powerful. This means that making only a few decisions (< w) often allows unit propagation to set w or more variables thus breaking the formula apart into separate components. Furthermore, most instances are falsified by a large proportion of their truth assignments. This makes clause learning an effective addition to #SAT solvers, as with it the solver can more effectively traverse the non-solution space.

In sum, for #SAT solvers the branching decisions try to achieve complex and sometimes contradictory objectives. Making decisions that split the formula into larger components near the top of the search tree (i.e., after only a few decisions are made) allows greater speedups, while generating many small components near the bottom of the search trees (i.e., after many decision are made) does not help the solver. Making decisions that generate the same components

#### Algorithm 2 DPLL extended to count all solutions (CDP)

- 1: function  $CDP(\phi)$
- 2: **if**  $\phi$  contains an empty clause **then**
- 3: **return** 0
- 4: **if**  $\phi$  contains no clauses **then**
- 5: k = # of unset variables
- 6: return  $2^k$
- 7: Pick a literal  $l \in \phi$
- 8: **return** CDP(UP( $\phi$ , l)) + CDP(UP( $\phi$ ,  $\neg l$ ))

### Algorithm 3 Using Components

- 1: **function** RELSAT( $\phi$ )
- 2: Pick a literal  $l \in \phi$
- 3:  $\#l = \text{COUNTSIDE}(\phi, l)$
- 4:  $\#\neg l = \text{COUNTSIDE}(\phi, \neg l)$
- 5: **return**  $\#l + \#\neg l$

#### 6: **function** COUNTSIDE( $\phi$ , l)

- 7:  $\phi_l = \operatorname{UP}(\phi, l)$
- 8: **if**  $\phi_l$  contains an empty clause **then**
- 9: **return** 0
- 10: **if**  $\phi_l$  contains no clauses **then**
- 11: k = # of unset variables
- 12: return  $2^k$
- 13:  $K = FINDCOMPONENTS(\phi_l)$
- 14: **return**  $\prod_{\kappa \in K} \text{RELSAT}(\kappa)$

under different branches allows more effective use of the cache. And making decisions that allow the solver to learn more effective clauses allows the solver to more efficiently traverse the often large space of non-solutions.

### **B** More on Datasets

Here we provide more detailed information about the problems used in the main document:

• sudoku(n, k): Randomly generated partially filled  $n \times n$ Sudoku problems  $(n \in \{9, 16\})$  with multiple solutions, where k is the number of revealed squares.

Sudoku problems are typically designed to have only one solution but as our goal is to improve a model counter, we relaxed this requirement to count the number of solutions instead.

- n-queens(n, k): Blocked N-Queens problem of size n with k randomly blocked squares on the chess board. This is a standard SAT problem and the task is to count the number of ways to place the n queens on the remaining  $n^2 k$  squares such that no two queens attack each other.
- sha-1(n, k): SHA-1 preimage attack of randomly generated messages of size n with k randomly chosen bits fixed. This problem was taken from SATRACE 2019 and we used the CGEN<sup>2</sup> tool to generate our instances.

<sup>&</sup>lt;sup>2</sup>CGEN: https://github.com/vsklad/cgen

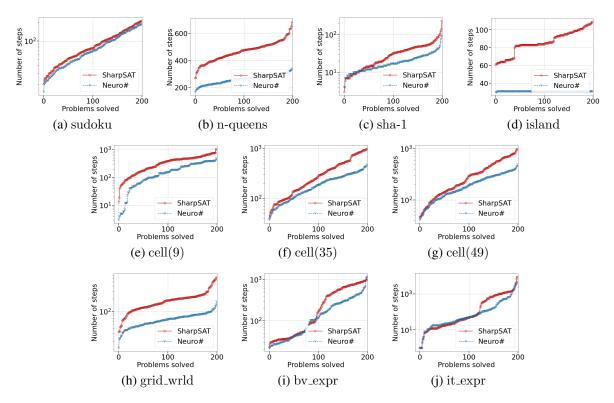


Figure 7: Cactus Plot – Neuro# outperforms SharpSAT on all i.i.d benchmarks (lower and to the right is better). A cut-off of 100k steps was imposed though both solvers managed to solve the datasets in less than that many steps.

- island(n, m): This dataset was introduced by (Geffner and Geffner 2018) as a *Fully-Observable Non-Deterministic* (FOND) planning problem. There are two grid-like islands of size n × n, each connected by a bridge. The agent is placed at a random location in island 1 and the goal is for it to go to another randomly selected location in island 2. The short (non-deterministic) way is to swim from island 1 to 2, where the agent may drown, and the long way is to go to the bridge and cross it. Crossing the bridge is only possible if no animals are blocking it, otherwise the agent has to move the animals are again randomly positioned on the two grids. We used the generative process of (Geffner and Geffner 2018) to encode compact policies for this task in SAT.
- bv\_expr(n, d, w): Randomly generated arithmetic sentences of the form e<sub>1</sub> ≺ e<sub>2</sub>, where ≺∈ {≤, ≥, <, >, =, ≠} and e<sub>1</sub>, e<sub>2</sub> are expressions of maximum depth d over n binary vector variables of size w, random constants and operators (+, -, ∧, ∨, ¬, XOR, | · |). The problem is to count the number of integer solutions to the resulting relation in ([0, 2<sup>w</sup>] ∩ Z)<sup>n</sup>.
- it\_expr(s, i): Randomly generated arithmetic expression circuits of size s (word size fixed at 8). Effectively implementing a function with input and output of a single word. This function is composed i times. We choose a random word c, and count the number of inputs such that the output is less than c. Formally, if the random circuit is denoted by

f, we compute  $|\{x|f^i(x) < c\}|$ .

# C More on the Results

In this section we present a more elaborate discussion of our results. Aggregated measures of performance, such as average number of decisions (Table 1 & 2) only give us an overall indication of Neuro#'s lead compared to SharpSAT and as such, they are incapable of showing whether it is performing better on easier or harder instances in the dataset. Cactus plots are the standard way of comparing solver performances in the SAT community. Although typically used to compare the wall-clock time (bottom row of Figure 4), here we use them to compare the number of steps (i.e., branching decisions).

**Hardware Infrastructure** We used a small cluster of 3 nodes each with an AMD Ryzen Threadripper 2990WX processor with 32 cores (64 threads) and 128GB of memory. We trained for an average of 10 hours on a dataset of 1000 instances for each problem. For testing the wall-clock time we ran the problems sequentially, to avoid any random interference due to parallelism.

**Range of Hyperparameters** The model is relatively "easy" to train. The criteria for choosing the hyperparameters was the performance of generalization on i.i.d test set, i.e, lowest possible average number of branching decisions. Once calibrated on the first dataset (cell(35)), we were able to train all models on all datasets without further hyperparameters

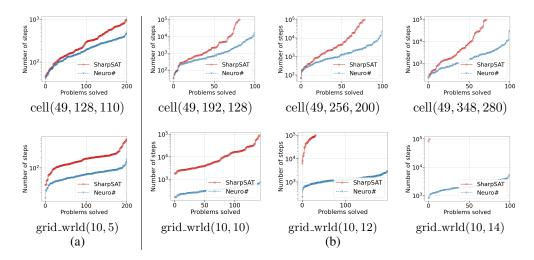


Figure 8: Cactus Plot: Neuro# maintains its lead over SharpSAT on larger datasets (lower and to the right is better). A cut-off of 100k steps was imposed. (a) i.i.d. generalization; (b) Upward generalization of the model trained on cell(49, 128, 110) (top row) and grid\_wrld(10, 5) (bottom row) over larger datasets.

tuning. The minimal number of episodes per optimization step that worked was 12. We tested a few different GNN architectures, and none was clearly superior over the others. We also varied the number of GNN message-passing iterations but going beyond 2 iterations had a negative effect (on i.i.d generalization) so we settled on 2.

### C.1 I.I.D. Generalization

Figure 7 shows cactus plots for all of the i.i.d. benchmark problems. Unsurprisingly, the improvements on sudoku are relatively modest, albeit consistent across the dataset. On all cell datasets, and grid\_wrld, a superlinear growth is observed with Neuro#'s lead over SharpSAT growing as the problems get more difficult (moving right along the x axis). The problems of the islandi.i.d dataset all had the same model counts and they were isomorphic to one another. Because Neuro# operates on the graph of the problem, it was capable of utilizing this fact and solve all problems in the same number of steps. However we observe that SharpSAT's performance is function of variable ids and clauses orderings of the input CNF, and thus isomorphic problems are solved in different number of steps. Lastly, on bv\_expr, Neuro# does better almost universally, except near the 100 problems mark and at the very end.

#### C.2 Upwards Generalization

On some datasets, namely cell(49) and grid\_wrld, Neuro#'s lead over SharpSAT becomes more pronounced as we test the upwards generalization (using the model trained on smaller instances and testing on larger ones). Cactus plots of Figure 8 show this effect clearly for these datasets. In each figure, the i.i.d. plot is included as a reference on the left and on the right the plots for test sets with progressively larger instances are depicted.

Figure 14 compares the percentage of the problems solvable by SharpSAT vs. Neuro# under a given number of steps. Notice the robustness of the learned model in

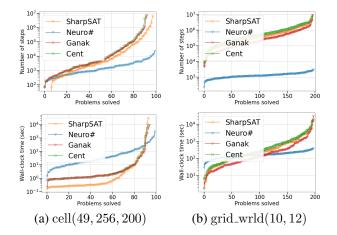


Figure 9: Orders of magnitude reduction in the number of branching steps which translates to wall-clock improvements as problems get harder. Note, as explain in the paper, Python startup overhead skews results on easy problems.

cell(35&49) and grid\_wrld. As these datasets get more difficult, SharpSAT either takes more steps or completely fails to solve the problems altogether, whereas Neuro# relatively sustains its performance.

#### C.3 Comparison with GANAK and Centrality

Figure 9 shows the results of running Bliem and Järvisalo's centrality-based solver (henceforth "Cent") and GANAK on the two datasets that we tested wall-clock time on (i.e., cell and grid\_wrld). We observe that SharpSAT, Cent and GANAK behave more or less in the same performance regime, whereas Neuro# deviates from the pack and emits the superlinear performance on the step counts. This results in wall-clock improvements for Neuro#, which again happens as the problems get more and more difficult.

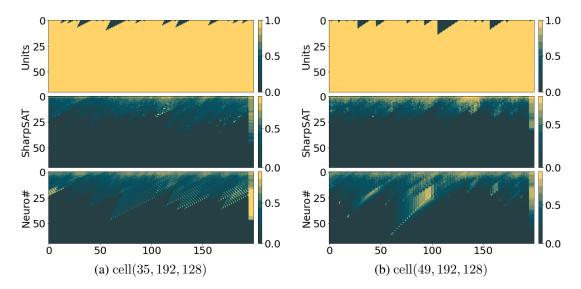


Figure 10: Clear depiction of Neuro#'s pattern of variable branching. The "Units" plots show the initial formula simplification the solvers. Yellow indicates the regions of the formula that this process prunes. Heatmaps show the variable selection ordering by SharpSAT and Neuro#. Lighter colours show that the corresponding variable is selected earlier on average across the dataset.

## C.4 Discussion

In Section 5.4 we mentioned that, one of the main contributing factors to the upward generalization success of the model is its ability to observe similar components many times during training and we connected that to how effectively a problem gets shattered by the initial simplification (unit propagation) into smaller components. We visualized this phenomena for cell via heat maps. In Figure 10 we provide full heat maps for larger problems of both cell(35) and cell(49). Not only the "shattering" effect is evident from these plots, we can also observe that in both datasets Neuro# branches on variables from the bottom going up. This matches with our conjecture presented in Section 5.4.

## D Trained Policy's Impact on Solver Performance Measures

In this section we analyze the impact of Neuro# on solver's performance through the lens of a set of solver-specific performance measures. These measures include: **1.** Number of conflict clauses that the solver encounters while solving a problem (NUM CONFLICTS), **2.** Total (hit+miss) number of cache lookups (NUM CACHE LOOKUPS), **3.** Average size of components stored on the cache (AVG(COMP SIZE STORED)), **4.** Cache hit-rate (CACHE HIT-RATE) and **5.** Average size of the components that are successfully found on the cache (AVG(COMP SIZE HIT)).

A conflict clause is generated whenever the solver encounters an empty clause, indicating that the current sub-formula has zero models. Thus the number of conflict clauses generated is a measure of the amount of work the solver spent traversing the *non-solution space* of the formula. Cache hits and the size of the cached components, on the other hand, give an indication of how effectively the solver is able to traverse the formula's solution space. In particular, when a component with k variables is found in the cache (a cache hit) the solver does not need to do any further work to count the number of solutions over those k variables. This could potentially save the solver  $2^{O(k)}$  computations. This  $2^{O(k)}$ worst case time is rarely occurs in practice; nevertheless, the number of cache hits, and the average size of the components in those cache hits give an indication of how effective the solver is in traversing the formula's solution space. Additional indicators of solver's performance in traversing the solution space are the number of components generated and their average size. Every time the solver is able to break its current sub-formula into components it is able to reduce the worst case complexity of solving that sub-formula. For example, when a sub-formula of m variables is broken up into two components of  $k_1$  and  $k_2$  variables, the worst case complexity drops from  $2^{O(m)}$  to  $2^{O(k_1)} + 2^{O(k_2)}$ . Again the worst case rarely occurs (as indicated by the fact that #SAT solvers do not display worst case performance on most inputs), so the number of components generated and their average size provide only an indication of the solver's effectiveness in traversing the formula's solution space.

In Figure 11 we plot these measures for cell(49, 256, 200) and grid\_wrld(10, 12). Looking at the individual performance measures, we see that the Neuro# encounters fewer conflicts (larger 1/NUM CONFLICTS), meaning that it is traversing the non-solution space more effectively in both datasets. The cache measures, indicate that the standard heuristic is able to traverse the solution space a bit more effectively, finding more components (NUM CACHED LOOKUPS) of similar or larger average size. However, Neuro# is able to utilize the cache as efficiently (with comparable cache hit rate) while finding components in the cache that are considerably larger than those found by the standard heuristic.

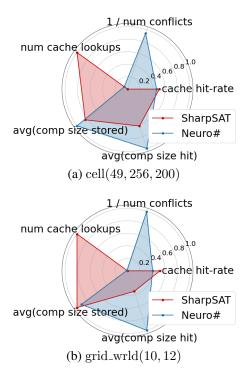


Figure 11: Radar charts showing the impact of each policy across different solver-specific performance measures.

In sum, the learnt heuristic finds an effective trade-off of learning more powerful clauses, with which the solver can more efficiently traverse the non-solution space, at the cost of a slight degradation in its efficiency traversing the solution space. The net result in an improvement in the solver's run time.

### **E** More Ablations

Variable Score We mentioned in Section 2 that SharpSAT's default way of selecting variables is based on the VSADS score which incorporates the number of times a variable v appears in the current sub-formula, and (a function of the) number of conflicts it took part in. At every branching juncture, the solver picks a variable among the ones in the current component with maximum score and branches on one of its literals (see Algorithm 1). As part of our efforts to improve the performance of our model, we performed an additional ablation study over that of Section 5.1. Concretely, we measured the effect of including the variable scores in our model. We start with a feature vector of size 2 for each literal, and pass it through an MLP of dimensions  $2 \times 32 \times 32$  to get the initial literal embedding. We tested on cell(49, 256, 200)and  $grid_wrld(10, 12)$  datasets (Figures 12 & 13). For both datasets, the inclusion of the variable scores produced results inferior to the ones achieved without them! This is surprising, though consistent with what was observed in (Lederman et al. 2020).

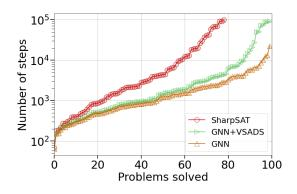


Figure 12: Cactus Plot – Inclusion of VSADS score as a feature hurts the upward generalization on cell(49, 256, 200) (lower and to the right is better). A termination cap of 100k steps was imposed on the solver.

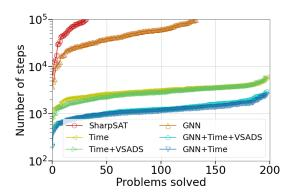


Figure 13: Cactus Plot – Ablation study on the impact of the "time" and VSADS features over upward generalization on grid\_wrld(10, 12) (lower and to the right is better). A termination cap of 100k steps was imposed on the solver.

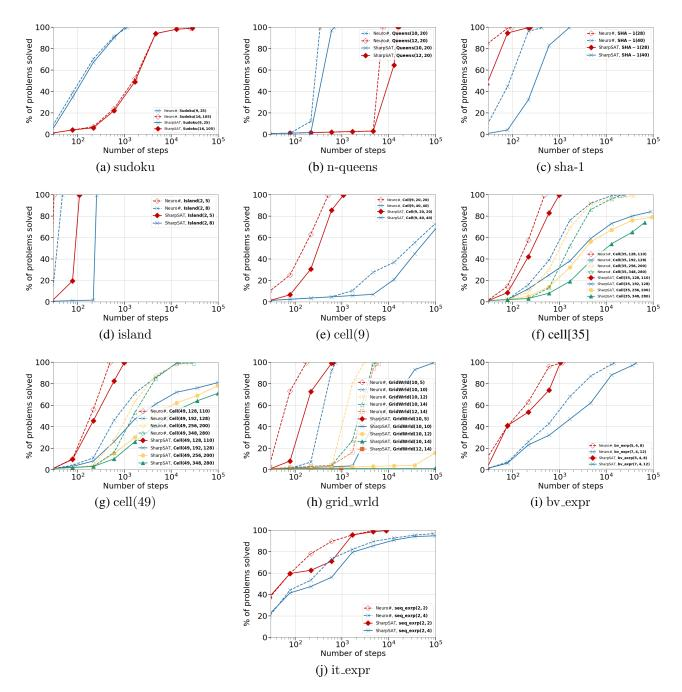


Figure 14: Neuro# generalizes well to larger problems on almost all datasets (higher and to the left is better). Compare the robustness of Neuro# vs. SharpSAT as the problem sizes increase. Solid and dashed lines correspond to SharpSAT and Neuro#, respectively. All episodes are capped at 100k steps.