Spatial Semantic Embedding Network: Fast 3D Instance Segmentation with Deep Metric Learning

Dongsu Zhang Seoul National University Seoul National University Seoul National University 96lives@snu.ac.kr

Junha Chun nikriz@snu.ac.kr

Sang Kyun Cha chask@snu.ac.kr

Young Min Kim youngmin.kim@snu.ac.kr

Abstract-We propose spatial semantic embedding network (SSEN), a simple, yet efficient algorithm for 3D instance segmentation using deep metric learning. The raw 3D reconstruction of an indoor environment suffers from occlusions, noise, and is produced without any meaningful distinction between individual entities. For high-level intelligent tasks from a large scale scene, 3D instance segmentation recognizes individual instances of objects. We approach the instance segmentation by simply learning the correct embedding space that maps individual instances of objects into distinct clusters that reflect both spatial and semantic information. Unlike previous approaches that require complex pre-processing or post-processing, our implementation is compact and fast with competitive performance, maintaining scalability on large scenes with high resolution voxels. We demonstrate the state-of-the-art performance of our algorithm in the ScanNet 3D instance segmentation benchmark on AP score.¹

I. INTRODUCTION

Scene understanding provides information on layout of multiple elements in the scene in terms of their locations, shapes, and poses in addition to possible relationship between them. The extracted information is crucial to perform subsequent stages for intelligent applications, including highlevel interaction or context-aware service [39] in addition to autonomous driving, navigation, localization, or grasping. Especially, 3D instance segmentation directly labels the measurement points in 3D as individual instances of objects, providing the exact location and extent of individual objects in the physical space.

3D instance segmentation started to gain attention relatively recently compared to the 2D instance segmentation, as the available deep learning architecture or datasets in 3D have been introduced in the past couple of years. The first 3D instance segmentation approach was suggested by [34] using the PointNet [29] architecture on a rather small scale. Larger-scale 3D scene understanding regresses bounding boxes of individual objects [37] or the centers of individual objects [28]. For 3D instance segmentation, many recent works take advantage of 3D measurements for postprocessing, mainly using the actual 3D shape of the proposed objects [38] or finding spatially connected components [20]. On the other hand, our framework does not require additional post-processing steps demonstrating that learning the correct embedding is sufficient for instance segmentation.

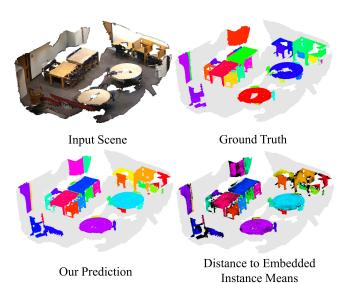


Fig. 1: Sample results of our method. Given the input scene, our method outputs labels for individual object instances. Our pipeline transforms the problem of instance segmentation into clustering in the embedded space. The bottom right image visualizes the distance to the cluster mean in the embedded space. The black points represent embedding farther from the cluster mean, and we can observe that black points are physically located when nearby objects are in close contact with each other. This shows us that our embedding captures not only semantic information of the scene but also spatial information.

We address the task of 3D semantic instance segmentation by training a deep neural network [2], [11] for metric learning, called Spatial Semantic Embedding Network (SSEN). The network is trained to embed each voxel to a feature space where embeddings from the same instance are closely located, while those from different instances are placed further away [5]. As our algorithm effectively learns both semantic and spatial information, the instance segmentation of complex geometric shapes can be converted as a problem of simple clustering in the embedding space. We adapt to the different sizes of individual instances by applying the hierarchical density-based clustering [1] in the embedded space. There is no post-processing in 3D Euclidean space, which is common in previous works, for

¹ We plan on releasing the code for reproducibility. The code will be released on https://github.com/96lives/ssen

example, iterations of multiple hypotheses, non-maximum suppression, or adaptive thresholds [20]. As a consequence, our algorithm is more than two times faster than the state-of-the-art instance segmentation approach [37].

Our embedding space contains semantic information, robust to physical contact between objects, complex 3D topology or noise including occlusions while maintaining the overall spatial structure of the 3D scene, Fig. 1. In short, our contribution can be summarized as the following: (1) We suggest a highly scalable deep metric learning approach that turns an instance segmentation problem into a simple clustering in the embedding space which is the fastest method to our knowledge; and (2) we demonstrate that our algorithm, without any fine-tuning or explicit manipulation in the original 3D space, can achieve the state-of-the-art results in the ScanNet dataset on AP [4].

II. RELATED WORKS

We first review relevant previous works on 2D object recognition with a special focus on metric learning and instance segmentation. For an extensive list of related works, we would like to refer to recent surveys on semantic segmentation [21], [9] or metric learning [16], [19]. Then we describe neural network architecture for 3D data and the recent extensions into 3D instance segmentation.

A. 2D Object Recognition via Bounding Box Regression

The mainstream method of object detection is to first create region proposals with bounding boxes and then to refine them while classifying the object inside the bounding box [10], [32], [31], [25]. For instance segmentation, He et al. [14] propose a method to perform pixel-wise masking from obtaining the bounding box of the object. While these methods result in the state-of-the-art performance for object recognition, nearby objects are sometimes misclassified as a single instance of an object, due to the overlapping of bounding boxes. These cases raise a question of whether methods based on the bounding box detection and refinement are suitable for object recognition [33].

B. 2D Instance Segmentation via Metric Learning

The approach by Fathi et al. [8] is one of the first papers to perform instance segmentation with deep metric learning. They map each pixel to an embedding space where the pixels from the same instance are closely located while pixels from different instances are far from each other. The neural network is trained extensively calculating the similarity for pairs of sampled pixels. A more scalable way to perform metric learning for instance segmentation is proposed by Branbandere et al. [5]. They propose a discriminative loss function for deep metric learning that consists of interclass loss and intra-class loss. The inter-class loss pulls the embeddings of pixels of the same instances towards the means of the corresponding instance embeddings, or cluster centers. The intra-class loss pushes the embedding centers of different instances far from each other. This work is more efficient in terms of both memory and time compared to [8].

since no pairwise similarity between the pixels needs to be computed. Also, this induces a far richer gradient using all the pixels in the image.

C. Deep Neural Networks on Point Cloud

While most of the deep learning approaches using 2D images are based on CNN-based architectures [22], [18], 3D deep neural networks process different formats of 3D data and are limited in resolution. Starting from PointNet [29], networks that directly process 3D point cloud measurements have been proposed. The networks demonstrate good performance in segmentation or recognition in small-scale scenes with relatively simple structure [30], [36], [23]. However, recent works on sparse convolution [12], [2] on voxelized point clouds have shown that neural networks in 3D data can be efficiently computed allowing the network to go deeper. Not only is this method efficient in both memory and time, but sparse convolution [12], [2] has also outperformed all other point cloud neural networks on ScanNet semantic segmentation benchmark [4].

D. 3D Point Cloud Instance Segmentation

Compared to the recognition or segmentation for images, the instance segmentation in 3D data has acquired its attention lately with the recent advance of 3D deep learning architecture. The work by Wang et al. [34] is the first deep learning algorithm to perform instance segmentation on point cloud by grouping the points based on the similarity matrix. Wang et al. [35] and Pham et al. [27] are the first to apply deep metric learning on 3D indoor instance segmentation. However, both of them divided a large scene of point cloud into small overlapping windows to apply post-processings (such as k-means, CRF or mean-shift), which required a considerable time in merging the small windows. Lahoud et al. [20] also try deep metric learning for 3D instance segmentation as a mean to obtain object proposals. In addition to object proposals obtained by feature embedding, they also obtain object proposals using connected components and center predicting networks, followed by expensive nonmaximum suppression. Our work is closely related to the work by DeBrabandere et al. [5], [20]. However, we show that only obtaining embedding space is enough to perform instance segmentation outperforming all other methods on the ScanNet benchmark [4] on AP while being simple and fast.

III. SPATIAL SEMANTIC EMBEDDING NETWORK

Our system consists of two sparse convolution networks [12], [2], one for semantic segmentation, and the other for obtaining the embedding of voxels, named *Spatial Semantic Embedding Network* (SSEN). The input to our system is voxels converted from a large-scale raw point cloud measurements of 3D scene. The individual voxels have features $\mathbf{x}_k \in \mathbb{R}^f$ such as 3-D coordinates or colors. We first use semantic segmentation network to obtain the labels of each voxels. Since the backgrounds (floors and walls) are not of interest, we filter the points that are not predicted as

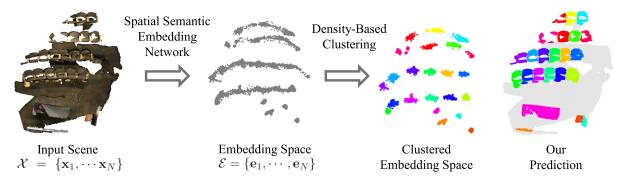


Fig. 2: **Overall pipeline of our method.** Given the set of voxelized input \mathcal{X} , the embedding network outputs the embedding of points \mathcal{E} . The embedded points are clustered using HDBSCAN algorithm, where the resulting clusters correspond to points that belong to individual instances.

p value	AP	bathtub	bed	bookshelf	cabinet	chair	counter	curtain	desk	door	other	picture	refrig	showerCurt	sink	sofa	table	toilet	window
p = 1	0.302	0.473	0.285	0.288	0.171	0.664	0.007	0.256	0.075	0.263	0.300	0.169	0.400	0.214	0.168	0.303	0.375	0.843	0.180
p = 0.5	0.299	0.337	0.317	0.252	0.174	0.682	0.004	0.152	0.057	0.272	0.304	0.174	0.426	0.258	0.279	0.255	0.399	0.826	0.209
p = 0	0.292	0.303	0.299	0.223	0.191	0.694	0.010	0.131	0.055	0.298	0.279	0.188	0.368	0.292	0.281	0.258	0.342	0.812	0.223

TABLE I: Average precision (AP) with different p weighting for the loss function (Equation (3)) on validation set after training 50k steps. The objects with large scale such as bathtub, bookshelf, curtain, sofa have significantly higher AP when p = 1. However, objects with a smaller number of points such as chair, sink, and windows tend to have higher AP when p = 0.

backgrounds and input them to SSEN. Note that this results in highly efficient training scheme, reducing the unnecessary points when training, maintaining high resolution voxels.

The overall pipeline of SSEN is depicted in Fig. 2. SSEN converts the 3D measurements into embeddings, where individual instances are mapped far from each other by metric learning (Sec. III-A). The SSEN maps the input of N voxels $\mathcal{X} = \{\mathbf{x}_1, \dots, \mathbf{x}_N\}$ into d-dimension vectors $\mathcal{E} = \{\mathbf{e}_1, \dots, \mathbf{e}_N\}$, where $\mathbf{e}_k \in \mathbb{R}^d$. Then we run an HDBSCAN [1] on \mathcal{E} where resulting clusters correspond to individual instances of objects (Sec. III-B). The semantic labels of resulting clusters are obtained from the semantic segmentation network.

A. Loss Function for 3D Deep Metric Learning

Given the labels of individual instances of objects $i \in \mathcal{I}$, the set of N embedded points \mathcal{E} can be partitioned into individual instances, namely $\mathcal{E}_1, \cdots \mathcal{E}_{|\mathcal{I}|} \subset \mathcal{E}$, where $|\mathcal{I}|$ represents the number of instances existing in the given scene. We train SSEN with the loss function combining the intra-instance loss L_{intra} and the inter-instance loss L_{inter} to learn the embedding.

$$L = L_{inter} + \gamma_{intra} L_{intra} \tag{1}$$

The intra-instance loss L_{intra} basically pushes the means μ_i of \mathcal{E}_i in the embedded space far from each other.

$$L_{intra} = \frac{1}{|\mathcal{I}|(|\mathcal{I}|-1)} \sum_{i \in \mathcal{I}} \sum_{\substack{j \in \mathcal{I} \\ j \neq i}} [2\delta_{intra} - \|\mu_i - \mu_j\|]_+ \quad (2)$$

where $[x]_{+} = \max(x, 0)$ denotes a hinge function. The hinge function enables the repulsive force between clusters when the distance between the cluster centers is below a certain threshold, given as $2\delta_{intra}$.

On the other hand, the inter-instance loss pulls the points of the same instance together.

$$L_{inter} = \frac{1}{|\mathcal{I}|} \sum_{i \in \mathcal{I}} \frac{|\mathcal{E}_i|^p}{\sum_{j \in \mathcal{I}} |\mathcal{E}_j|^p} l_i \tag{3}$$

where l_i represents the average of inter-instance loss for the *i*-th instance.

$$l_i = \frac{1}{|\mathcal{E}_i|} \sum_{\mathbf{e}_k \in \mathcal{E}_i} [\|\mu_i - \mathbf{e}_k\| - \delta_{inter}]_+$$
(4)

Similar to the hinge function in Equation (2), the average loss of an individual instance l_i is considered only for the elements that deviate farther than a threshold δ_{inter} from the cluster mean μ_i . Taking advantage of the mean instead of sampled pair-wise instances [5], the calculation is efficient in terms of required computation and memory. We did not use the regularization loss used in [5], [20], and empirically observed that the embeddings did not diverge. The regularization loss limits the magnitude of instance means, but in spirit conflicts the intuition of metric learning that generates embedding with distant, isolated clusters.

While our loss function is based on the combination of attractive and repulsive forces as other metric learning approaches [5], [20], we generalize the formulation by adjusting weights for different sizes of instances. Specifically, the average of inter-instance loss l_i is weighted by $|\mathcal{E}_i|^p$ in Equation (3), where $|\mathcal{E}_i|$ represents the number of points that belong to the instance *i* and $0 \le p \le 1$. By controlling *p*, we can stabilize the training for objects of different 3D sizes, or equivalently, clusters with different numbers of points.

If p = 0, our formulation is equivalent to previous works [5], [20], where l_i is summed up weighted equally. This formulation is widely used in the image domain, where the number of pixels of an instance does not represent the actual scale of the physical instance, and therefore scale invariance is desired. In the 3D setting, however, the number voxels reflects the actual size of an object. We observed that with p = 0, the attractive force fails to condense embedded points that belong to the instances with larger sizes, while instances with a small number of points are well condensed. On the other hand, if p = 1, L_{inter} is weighted equally for all points.

The argument is verified by comparing the performance of the instance segmentation with p = 0, p = 0.5 and p = 1(Table I). The AP is the highest at p = 1 for large objects, such as bathtub, bookshelf, curtain, and sofa while p = 0performs the best for small instances or objects that often present occluded, for example, cabinet, chair, or counter. For all of our presented results, we use p = 1 which produces the best averaged performance for object instances of various scales.

B. Clustering in the Embedded Space

After successful training, the same instance points lie close to each other separated by other instances. The instance segmentation is mere clustering in the embedded space. There are several criteria that need to be considered for the choice of the clustering algorithm:

- Clustering metric space induced by our loss function. If our network is trained perfectly, all the embeddings of the same instances must be inside a sphere centered at μ_i with a radius of δ_{inter} . The distances between means of different instances should be greater than or equal to $2\delta_{intra}$, and with triangular inequality, the distances between elements of different instances are at least $2\delta_{intra} - 2\delta_{inter} > 0$. Intuitively, the resulted embedding space is dense around the mean within the pre-defined distance threshold, with varying density depending on the sizes of objects.
- Clustering undetermined number of objects. Since the number of instances is undetermined in the testing stage, the clustering algorithm should be able to predict the number of instances from the embedding space. This criterion makes k-means clustering [13] not applicable to our set-up.
- Efficient and robust to outliers. The clustering algorithm should be efficient and be able to robustly handle outliers in case the trained network fails to learn the proper embedding for a subset of points. Although the example in Fig. 2 outputs embeddings that are dense near the mean of instance centers, outliers exist between nearby instances. The clustering algorithm should be able to handle that flexibly.

Out of various conventional clustering algorithms [13], [3], [1], [7], we select HDBSCAN [1] as our clustering algorithm. HDBSCAN is an extension of DBSCAN [7] that uses hierarchical clustering. HDBSCAN is very efficient and can robustly handle varying density clusters, and there is no need to fix the number of clusters. On the other hand, mean-shift [3] was not scalable because multiple iterations are required, and DBSCAN performed poorly since it could not adapt to different densities.

IV. EXPERIMENTAL RESULTS

Implementation Details. The input scan is converted into voxels of size 2cm. The conversion uses the hash function implemented by Choy et al. [2] with almost no overhead. Individual voxels have the 3D coordinates and the RGB color value (f = 6). The output embedding dimension d = 8, and we set the parameters of the loss function (Section III-A) as $\gamma_{intra} = 10$, $\delta_{inter} = 0.1$, $\delta_{intra} = 0.5$. We use the implementation of the Minkowski UNet34 [2] for both semantic segmentation network and SSEN. We train our network using the ADAM optimizer [17], with the learning rate of 1e-4 for the batch size of 8. The learning rate is decayed by 0.8 for every 10k iterations. We use pretrained MinkowskiNet [2] for semantic segmentation.

We used the ScanNet [4] to train, test and show various aspects of our algorithm. For data augmentation in the training phase, we randomly jitter the color of voxels with 0.03 scaled Gaussian noise. We also randomly scale the scene by [0.8, 1.2]. The scene is arbitrarily rotated around the *z*-axis, and around the *x*-axis with 5° scaled Gaussian noise, with maximum 10°.

Evaluation on ScanNet Benchmark Challenge. ScanNet contains 3D reconstructed meshes of 1513 labeled indoor scenes for instance segmentation. The benchmark challenge for 3D instance segmentation is then evaluated with unlabeled 100 test scans. The performance is evaluated in terms of the average precision score. The AP score averages scores obtained with IoU thresholds ranging from 50% to 95% with a step size of 5.

The quantitative results in Table II shows that we achieve the highest score for the average precision compared to other state-of-the-art methods, namely: MTML [20], 3D-BoNet [37], PanopticFusion [26], MASC [24], 3D-SIS [15], and DPC [6]. This is remarkable considering that our algorithm does not use additional 3D information once the network maps the points into the embedding space, whereas other competitive results include post-processing stages. In comparison, we outperform MTML (FE) by a large margin, which is the version of MTML [20] that uses only feature embedding without any post-processing using connected components.

We also carefully mention that the performance measure is partially degraded by the fact that our embedding can sometimes even learn more fine-grained instances than the instance labels are provided in the ground truth. For example, in Fig. 4 we show that our algorithm separately recognizes several instances of connected couches with little distinctive feature, which are grouped as a single instance in the ground truth. While we can discuss this as a failure case, at the same, the result shows the discriminating power of our metric learning segmentation that can distinguish objects in complex configurations with interaction, occlusion or physical contact between objects.

Method	AP	bathtub	bed	bookshelf	cabinet	chair	counter	curtain	desk	door	other	picture	refrig	showerCurt	sink	sofa	table	toilet	window
SSEN (with 10 rotations)	0.384	0.852	0.494	0.192	0.226	0.648	0.022	0.398	0.299	0.277	0.317	0.231	0.194	0.514	0.196	0.586	0.444	0.843	0.184
SSEN (without 10 rotation)	0.348	0.778	0.432	0.214	0.213	0.635	0.038	0.280	0.275	0.288	0.297	0.185	0.259	0.324	0.188	0.425	0.450	0.812	0.178
MTML	0.282	0.577	0.380	0.182	0.107	0.430	0.001	0.422	0.057	0.179	0.162	0.070	0.229	0.511	0.161	0.491	0.313	0.650	0.162
MTML (FE)	0.171	0.235	0.154	0.075	0.036	0.475	0.001	0.114	0.011	0.142	0.061	0.028	0.124	0.392	0.094	0.172	0.207	0.636	0.113
3D-BoNet	0.253	0.519	0.324	0.251	0.137	0.345	0.031	0.419	0.069	0.162	0.131	0.052	0.202	0.338	0.147	0.301	0.303	0.651	0.178
PanopticFusion	0.214	0.250	0.330	0.275	0.103	0.228	0.000	0.345	0.024	0.088	0.203	0.186	0.167	0.367	0.125	0.221	0.112	0.666	0.162
MASC	0.254	0.463	0.249	0.113	0.167	0.412	0.000	0.374	0.073	0.173	0.243	0.130	0.228	0.368	0.160	0.356	0.208	0.711	0.136
3D-SIS	0.161	0.407	0.155	0.068	0.043	0.346	0.001	0.134	0.005	0.088	0.106	0.037	0.135	0.321	0.028	0.339	0.116	0.466	0.093
DPC	0.209	0.403	0.267	0.230	0.108	0.283	0.033	0.278	0.035	0.088	0.130	0.034	0.097	0.229	0.181	0.273	0.269	0.695	0.124

TABLE II: **AP.** The average precision (**AP**) score for ScanNet 3D instance segmentation benchmark. SSEN with 10 rotations indicate semantic labels obtained with 10 rotations and then averaged. Even without the 10 rotations, we still achieve far better results

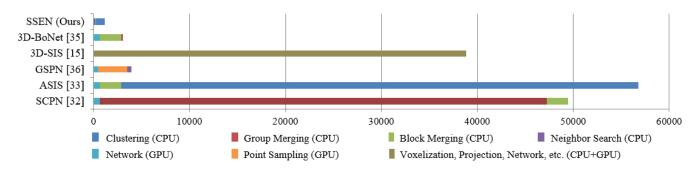


Fig. 3: **Computational time** for various methods on the validation split (312 scenes) on ScanNet [4] (in seconds). The numbers except ours are excerpted from BoNet [37]. We are at least two times faster than BoNet [37] and about 50 times faster than ASIS [35]. Our run time has been averaged from five runs, and the standard deviation is within 0.8%.

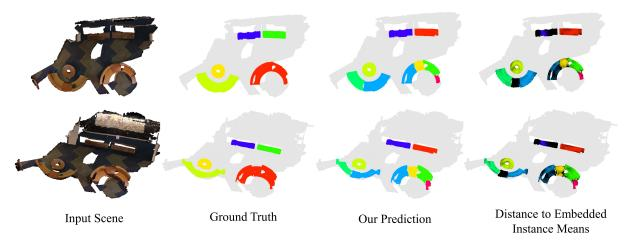


Fig. 4: **Sample failure cases of our method.** The input scenes (first column) have two round couches that are composed of little couches. Although the ground truth is labeled them as connected (second column), our network predicts as if it were partitioned (third column). The last column visualizes the distance from the mean of the corresponding instance center with a color gradient from the cluster color (close to the cluster center) to black (far from the cluster center).

As our formulation is compact and efficient, it has high potential to be employed in large-scale scenes for high-level tasks. Figure 3 compares the computational time of the entire pipeline for other compatible methods, excerpted from reported number on $[37]^2$. We are at least two times faster than that of BoNet which is the fastest algorithm reported to our knowledge and our method outperform all of the methods

that are stated in performance. As mentioned before, our algorithm does not add additional processing including group merging or block merging, which often consumes excessive power. Also, our clustering algorithm (HDBSCAN [1]) is fast compared to the mean-shift [3] used for clustering in ASIS [35], which dominates the computation. While our method only took 5 minutes to obtain results from ScanNet validation set (composed of 312 scans), replacing HDBSCAN [1] with mean-shift [3] took one day with highly degraded performance.

Figure 5 presents the qualitative results of instance segmentation compared to BoNet [37] and GSPN [38]. Our su-

²We could not reproduce their results as the trained network was not available. The included numbers are reported in their original publication [37], in which they ran on a Titan X GPU and the pre/post-processing steps on an i7 CPU core with a single thread. We run our algorithm on RTX 2080 GPU with i7 CPU core with a single thread. Note that our GPU is slightly faster, but we believe the comparison still is valid as our bottleneck is CPU.




Fig. 5: **Qualitative comparison with other methods.** We compare SSEN with other BoNet [37] and GSPN [38] on ScanNet [4] validation dataset. Our method is able to clearly distinguish different instances, predicting more precise instance labels than other methods. (Different color indicates different instance, therefore the difference in color between ground truth and prediction is not important.)

perior performance is especially noticeable when the objects are in close proximity to each other. For example, in the third and last row of the image, BoNet [37] and GSPN [38] fails to identify the aligned chairs as individual objects, marking them as a single instance or either not marking them all.

In comparison, our network clearly separates the nearby instances in the embedded space and distinguish them as different instances.

Visualization of the Spatial-Semantic Embedding. We claim that our embedding space can capture semantic context

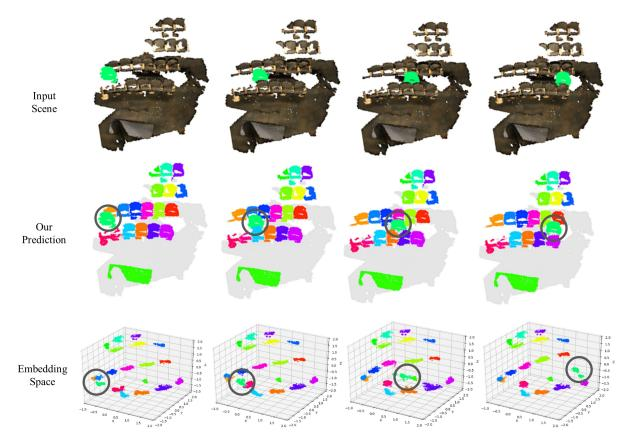


Fig. 6: **Spatial configuration and the embedding space.** We copied the set of point clouds that corresponds to a chair (circled, and highlighted in green) and moved it from left to right within a scene densely populated with multiple chairs. The continuous movement of clusters can be better observed in the accompanying video in the supplementary materials.

while maintaining the spatial context of the input, and creates correct clusters for instance segmentation. The effect of spatial context can be visualized by moving the 3D position of an instance, as shown in Fig. 6. In this figure, we copy a single instance of the chair out of the populated chairs in the scene and move the chair along the empty row. The chair is highlighted in green in the input scene (first row), and the corresponding segments in instance segmentation (middle row) and the embedding space with dimension 3 (last row) are circled. Firstly, note that the chairs of the same rows are also aligned in a line in the embedding space with the same ordering. We can verify this by comparing the color patterns of prediction and the embedding space along the line. Also, every row of the 3D scene is mapped parallel to each other in the embedding space as the input scene. As the green chair moves between the two rows (image from the left column to right column), so does the embedding of the chair. This example gives us high confidence that our metric space resembles the spatial information of the input scene. Furthermore, as the chair moves, the whole embedding space changes pushing nearby instances away from the moving chair. This implies that the embedding captures the semantic information of the scene, where the different instances are further away while the points of the same instances are mapped together. This demonstrates that

our embedding represents not only the spatial information but the semantic information as well.

The mapping between the physical 3D space and the learned metric space can be also understood comparing the distance to the center of the clusters in embedding space. Figure 1 visualizes the distances to the cluster means for individual points, which also partially reflects the confidence of the clusters. We can see that the 3D connectivity or other possible challenges can be effectively alleviated in the learned embedding space with densely clustered points.

V. CONCLUSION

We present a simple, efficient metric learning approach for 3D instance segmentation. Given a large-scale indoor scene, our deep network maps the voxels of the same instance object into a condensed cluster of embedded points. The embedded space encodes both semantic information as well as the spatial structure of the original input. The suggested pipeline outperforms all methods in both speed and performance. In the future, we would like to continue analyzing the embedded space. Also, we will further explore real-time instance segmentation by removing the clustering stage, and training a network in an end-to-end fashion.

REFERENCES

- [1] Ricardo J. G. B. Campello, Davoud Moulavi, and Joerg Sander. Density-based clustering based on hierarchical density estimates. In Jian Pei, Vincent S. Tseng, Longbing Cao, Hiroshi Motoda, and Guandong Xu, editors, *Advances in Knowledge Discovery and Data Mining*, pages 160–172, Berlin, Heidelberg, 2013. Springer Berlin Heidelberg.
- [2] Christopher Choy, JunYoung Gwak, and Silvio Savarese. 4d spatiotemporal convnets: Minkowski convolutional neural networks. In Proceedings of the IEEE Conference on Computer Vision and Pattern Recognition, pages 3075–3084, 2019.
- [3] Dorin Comaniciu and Peter Meer. Mean shift: A robust approach toward feature space analysis. *IEEE Trans. Pattern Anal. Mach. Intell.*, 24(5):603–619, May 2002.
- [4] Angela Dai, Angel X. Chang, Manolis Savva, Maciej Halber, Thomas Funkhouser, and Matthias Nießner. Scannet: Richly-annotated 3d reconstructions of indoor scenes. In *Proc. Computer Vision and Pattern Recognition (CVPR), IEEE*, 2017.
- [5] Bert De Brabandere, Davy Neven, and Luc Van Gool. Semantic Instance Segmentation with a Discriminative Loss Function. 2017.
- [6] Francis Engelmann, Theodora Kontogianni, and Bastian Leibe. Dilated point convolutions: On the receptive field of point convolutions. *CoRR*, abs/1907.12046, 2019.
- [7] Martin Ester, Hans-Peter Kriegel, Jörg Sander, and Xiaowei Xu. A density-based algorithm for discovering clusters a density-based algorithm for discovering clusters in large spatial databases with noise. In Proceedings of the Second International Conference on Knowledge Discovery and Data Mining, KDD'96, pages 226–231. AAAI Press, 1996.
- [8] Alireza Fathi, Zbigniew Wojna, Vivek Rathod, Peng Wang, Hyun Oh Song, Sergio Guadarrama, and Kevin P Murphy. Semantic Instance Segmentation via Deep Metric Learning. Technical report.
- [9] Alberto Garcia-Garcia, Sergio Orts-Escolano, Sergiu Oprea, Victor Villena-Martinez, and José García Rodríguez. A review on deep learning techniques applied to semantic segmentation. *CoRR*, abs/1704.06857, 2017.
- [10] Ross Girshick. Fast r-cnn. In Proceedings of the 2015 IEEE International Conference on Computer Vision (ICCV), ICCV '15, pages 1440–1448, Washington, DC, USA, 2015. IEEE Computer Society.
- [11] Benjamin Graham, Martin Engelcke, and Laurens Van Der Maaten. 3D Semantic Segmentation with Submanifold Sparse Convolutional Networks. Technical report, 2017.
- [12] Benjamin Graham, Martin Engelcke, and Laurens van der Maaten. 3d semantic segmentation with submanifold sparse convolutional networks. *CVPR*, 2018.
- [13] J. A. Hartigan and M. A. Wong. A k-means clustering algorithm. JSTOR: Applied Statistics, 28(1):100–108, 1979.
- [14] Kaiming He, Georgia Gkioxari, Piotr Dollár, and Ross Girshick. Mask R-CNN. In Proceedings of the International Conference on Computer Vision (ICCV), 2017.
- [15] Hou Ji, Angela Dai, and Matthias Nießner. 3d-sis: 3d semantic instance segmentation of rgb-d scans. In Proc. Computer Vision and Pattern Recognition (CVPR), IEEE, 2019.
- [16] Mahmut Kaya and H.s Bilge. Deep metric learning: A survey. Symmetry, 11:1066, 08 2019.
- [17] Diederick P Kingma and Jimmy Ba. Adam: A method for stochastic optimization. In International Conference on Learning Representations (ICLR), 2015.
- [18] Alex Krizhevsky, Ilya Sutskever, and Geoffrey E Hinton. Imagenet classification with deep convolutional neural networks. In F. Pereira, C. J. C. Burges, L. Bottou, and K. Q. Weinberger, editors, *Advances in Neural Information Processing Systems* 25, pages 1097–1105. Curran Associates, Inc., 2012.
- [19] Brian Kulis et al. Metric learning: A survey. Foundations and Trends R in Machine Learning, 5(4):287–364, 2013.
- [20] Jean Lahoud, Bernard Ghanem, Marc Pollefeys, and Martin R Oswald. 3D Instance Segmentation via Multi-task Metric Learning. 2019.
- [21] Fahad Lateef and Yassine Ruichek. Survey on semantic segmentation using deep learning techniques. *Neurocomputing*, 338:321 – 348, 2019.
- [22] Yann Lecun, Lon Bottou, Yoshua Bengio, and Patrick Haffner. Gradient-based learning applied to document recognition. In *Proceedings of the IEEE*, pages 2278–2324, 1998.
- [23] Yangyan Li, Rui Bu, Mingchao Sun, Wei Wu, Xinhan Di, and Baoquan Chen. Pointcnn: Convolution on x-transformed points. In S. Bengio, H. Wallach, H. Larochelle, K. Grauman, N. Cesa-Bianchi, and R. Garnett,

editors, *Advances in Neural Information Processing Systems 31*, pages 820–830. Curran Associates, Inc., 2018.

- [24] Chen Liu and Yasutaka Furukawa. MASC: multi-scale affinity with sparse convolution for 3d instance segmentation. *CoRR*, abs/1902.04478, 2019.
- [25] Wei Liu, Dragomir Anguelov, Dumitru Erhan, Christian Szegedy, Scott E. Reed, Cheng-Yang Fu, and Alexander C. Berg. Ssd: Single shot multibox detector. In *ECCV*, 2016.
- [26] Gaku Narita, Takashi Seno, Tomoya Ishikawa, and Yohsuke Kaji. Panopticfusion: Online volumetric semantic mapping at the level of stuff and things, 03 2019.
- [27] Quang-Hieu Pham, Duc Thanh Nguyen, Binh-Son Hua, Gemma Roig, and Sai-Kit Yeung. JSIS3D: Joint semantic-instance segmentation of 3d point clouds with multi-task pointwise networks and multi-value conditional random fields. In *Proceedings of the IEEE Conference on Computer Vision and Pattern Recognition (CVPR)*, 2019.
- [28] Charles R Qi, Or Litany, Kaiming He, and Leonidas J Guibas. Deep hough voting for 3d object detection in point clouds. In *Proceedings* of the IEEE International Conference on Computer Vision, 2019.
- [29] Čharles R. Qi, Hao Su, Kaichun Mo, and Leonidas J. Guibas. Pointnet: Deep learning on point sets for 3d classification and segmentation. In *The IEEE Conference on Computer Vision and Pattern Recognition* (CVPR), July 2017.
- [30] Charles Ruizhongtai Qi, Li Yi, Hao Su, and Leonidas J Guibas. Pointnet++: Deep hierarchical feature learning on point sets in a metric space. In I. Guyon, U. V. Luxburg, S. Bengio, H. Wallach, R. Fergus, S. Vishwanathan, and R. Garnett, editors, Advances in Neural Information Processing Systems 30, pages 5099–5108. Curran Associates, Inc., 2017.
- [31] Joseph Redmon, Santosh Divvala, Ross Girshick, and Ali Farhadi. You only look once: Unified, real-time object detection, 2015. cite arxiv:1506.02640.
- [32] Shaoqing Ren, Kaiming He, Ross Girshick, and Jian Sun. Faster r-cnn: Towards real-time object detection with region proposal networks. In *Proceedings of the 28th International Conference on Neural Information Processing Systems - Volume 1*, NIPS'15, pages 91–99, Cambridge, MA, USA, 2015. MIT Press.
- [33] C. Shang, Q. Wu, F. Meng, and L. Xu. Instance segmentation by learning deep feature in embedding space. In 2019 IEEE International Conference on Image Processing (ICIP), pages 2444–2448, Sep. 2019.
- [34] Weiyue Wang, Ronald Yu, Qiangui Huang, and Ulrich Neumann. Sgpn: Similarity group proposal network for 3d point cloud instance segmentation. In CVPR, 2018.
- [35] Xinlong Wang, Shu Liu, Xiaoyong Shen, Chunhua Shen, and Jiaya Jia. Associatively segmenting instances and semantics in point clouds. In *The IEEE Conference on Computer Vision and Pattern Recognition* (CVPR), June 2019.
- [36] Yue Wang, Yongbin Sun, Ziwei Liu, Sanjay E. Sarma, Michael M. Bronstein, and Justin M. Solomon. Dynamic graph cnn for learning on point clouds. ACM Transactions on Graphics (TOG), 2019.
- [37] Bo Yang, Jianan Wang, Ronald Clark, Qingyong Hu, Sen Wang, Andrew Markham, and Niki Trigoni. Learning object bounding boxes for 3d instance segmentation on point clouds. 2019.
- [38] Li Yi, Wang Zhao, He Wang, Minhyuk Sung, and Leonidas Guibas. Gspn: Generative shape proposal network for 3d instance segmentation in point cloud. arXiv preprint arXiv:1812.03320, 2018.
- [39] Brady Zhou, Philipp Krähenbühl, and Vladlen Koltun. Does computer vision matter for action? *Science Robotics*, 4(30), 2019.