CORD19STS: COVID-19 Semantic Textual Similarity Dataset

Xiao Guo*, Hengameh Mirzaalian*, Ekraam Sabir,

Ayush Jaiswal and Wael Abd-Almageed

USC Information Sciences Institute, Marina Del Rey, CA, USA

{xiaoguo, hengameh, esabir, ajaiswal, wamageed}@isi.edu

Abstract-In order to combat the COVID-19 pandemic, society can benefit from various natural language processing applications, such as dialog medical diagnosis systems and information retrieval engines calibrated specifically for COVID-19. These applications rely on the ability to measure semantic textual similarity (STS), making STS a fundamental task that can benefit several downstream applications. However, existing STS datasets and models fail to translate their performance to a domain-specific environment such as COVID-19. To overcome this gap, we introduce CORD19STS dataset which includes 13,710 annotated sentence pairs collected from COVID-19 open research dataset (CORD-19) challenge. To be specific, we generated one million sentence pairs using different sampling strategies. We then used a finetuned BERT-like language model, which we call Sen-SCI-CORD19-BERT, to calculate the similarity scores between sentence pairs to provide a balanced dataset with respect to the different semantic similarity levels, which gives us a total of 32K sentence pairs. Each sentence pair was annotated by five Amazon Mechanical Turk (AMT) crowd workers, where the labels represent different semantic similarity levels between the sentence pairs (i.e. related, somewhat-related, and not-related). After employing a rigorous qualification tasks to verify collected annotations, our final CORD19STS dataset includes 13,710 sentence pairs.

1 INTRODUCTION

As a response to the worldwide COVID-19 pandemic, a massive amount of scientific literature related to coronavirus has emerged and continues to grow rapidly [1]. With the assistance of these documents, various natural language processing (NLP) applications can be developed to combat not only the ongoing COVID-19 pandemic but also to tackle the spread of infectious diseases in the future. Existing COVID-19 corpora can help conversational medical diagnosis systems [2], [19] to determine affected patients by matching textual symptom descriptions or signs to the most related pre-cached medical records. It enables intelligent information retrieval engines to filter out misleading, or malicious information spreading through social media [37], [43], [47]. It also benefits NLP applications on article categorizations [10], [27] into various sub-topics such as: disease precaution and disease evolution.

Specifically, the construction of CORD19STS contains data-collection and annotation. The data-collection is a twostage process. First, we sample one million sentence pairs from CORD-19 by applying different sampling strategies to obtain diverse textual similarity pairs. Then, we employ a balance selection scheme to sample 32K sentence pairs out of the previous step, with the aim of balancing samples across different semantic similarity score intervals. In fact, our balance selection scheme is based on the computed similarity scores of the sentence pairs resulting from Sen-SCI-CORD19-BERT, which is the language model that combines many state-of-the-art efforts [1], [11], [40] for discerning textual semantic similarity between sentence pairs extracted from CORD-19. Data annotation, is done by qualified Amazon Mechanical Turk (AMT) crowd workers who pass preand post- qualification tests. We present detailed statistical analysis of our dataset.

2 RELATED WORK

Sentence Textual Similarity The standard NLP approach to obtain meaningful semantic sentence-level features is to

Measuring sentence textual similarity (STS) plays a key role in the above mentioned applications, and is wellexplored mainly in NLP community [13], [35], [38], [39], [48]. These models are trained for STS over sentence pairs collected from non-scientific sources with annotations such as the ones summarized in Table 1. However, the use of these datasets for COVID-19-related NLP tasks might cause deteriorated performance due different data distribution. For example, STS benchmark (STSb) samples [14] could be extracted from general English language context, i.e. grounded image captions, indicating that it may fail to match the in-domain jargon for COVID-19 applications. Also, STS benchmarks proposed in the medical domain [44], [49] have scarce amount of labeled data, which limits their utility as a testbed for learning distributed representation. In this work, we introduce CORD19STS, a dataset for COVID-19 which consists of 13,710 annotated sentence pairs with semantic labels. The sentence pairs in our dataset were selected out of COVID-19 open research dataset (CORD-19) Challenge [1].

The asterisk * next to author names denotes equal contribution.

 TABLE 1

 Sentence pair datasets with their corresponding manually prepared STS annotations.

Dataset	#Pairs	Domain	Annotators	Labels
BIOSSES [44]	100	Biomedical	Medical experts	Similarity scores from 0 (no relation) to 4 (equivalent).
MedSTS [49]	1,068	Clinical	Medical experts	Semantic similarity scores from 0 to 5 (low to high similarity)
MedNLI [41]	14,049	Clinical	Radiologists	Entailment, Contradicts, Neutral
SNLI [12]	570,000	Grounded Human Writing	AMT users	Entailment, Contradicts, Neutral
STSb [14]	8628	Misc	AMT users	Similarity scores from 0 to 5
CORD19STS	13,710	COVID-19	AMT users	Related, Somewhat-related, Not-related

learn sentence-level embeddings for the general purpose in the first place, then apply the model to a downstream, lowcomplexity task, such STS. Specifically, pretrained sentence level embeddings are finetuned over STS dataset for transferring generic sentence features towards ones with specific textual semantic meaning [35], [48], [51].

The first step in STS is learning the distributed sentence representation with fixed-length, and this NLP task has been well-explored by many prior works. Unsupervised learning first has been commonly used for learning the sentence-level embedding [26], [28], however it has been reported in [17] that supervised sentence encoding method achieve the better performance over multiple transfer tasks. Also, two sentence encoding methods proposed in [15], the performance of which has been enhanced when supervised data is used to augment model training. It is worth mentioning that SNLI dataset [12], which offers a large-scale, naturalistic corpus of sentence pairs labeled for three different semantic scenarios between sentence pairs, is always used as the supervised signal for learning effective sentence representations [15], [17], [39]. Apart from that, most recently, many works [25], [34], [46], [48] demonstrate large-scale, multi-task learning helps model sentence-level embedding to gain generality and not be restricted to the single task and maintain highstandard performance over out-of-domain data.

However, comparing to the development of distributed sentence-level embedding learning algorithms, relatively little attention has been made to bring the new knowledge base for the STS task. Currently, STSb [13] is the standard benchmark [48], which has been extracted from corpus of STS shared task (2012-2017) [4], [5], [6], [7], [8], consisting around 8K samples collected from a general context corpus [13], which we argue may fail to offer insights for learning knowledge from the COVID-19 domain. Moreover, two medical STS datasets have been introduced by [44], [49], covering medical jargons and clinical notes, yet these two datasets do not offer enough amount of labeled data (around 1K at most as Table 1), and such nature of low-resource may be unable to serve as the benchmark for retrieving an effective distributed sentence features. Hence, we intend to share with the community CORD19STS, consisting of 13,710 annotated samples, with a target to offering a new dataset for learning sentence semantics for COVID-19.

COVID-19 Related Research Very recently, many research efforts have been made as the response to the unprecedented COVID-19 epidemic. Chen et al. [16] provide multilingual COVID-19 twitter dataset to track COVID-19related misinformation and unverified rumors and study the public attitude and reaction on COVID-19 epidemic; this data collection is ongoing in the foreseeable future and has inspired many other works. The social media patterns are used for COVID-19 outbreak alignment across countries, modeling and predicting the pandemic spread [32]. The dataset of emotional responses to COVID-19 in text form has been introduce by [29], which consists of 5,000 annotated texts with corresponding emotion labels. A predictive modeling approach is employed to approximate the emotional responses of the texts. Spangher et al. in [45] have laid the methodological groundwork for the study of COVID policy, which benefits policy maker in the face of such pandemic crisis. In fact, not only have information on Tweet been studied in different languages [9], [31], but COVID-19 related messages on Reddit and YouTube are also involved in the recent study [3], [42].

Apart from the social-media data collection, a coalition of leading research groups have prepared the COVID-19 Open Research Dataset (CORD-19) [1], which gathers papers and preprints historically and presently pertinent to COVID-19 from Semantic Scholar. CORD-19 serves as the sound research foundation for many following works including ours. Huang et al. [21] collect segmented section annotation over 10,966 abstracts of CORD19 dataset, in which annotations provided by AMT users are highly-aligned with that of experts. COVID-Q [22] present annotations for 1,690 questions out of CORD19 dataset, where the labels determine the type of the questions asked within each text. They categorize questions to 15 classes and leverage BERT as their baseline. Moller et al. [23] collect 2,019 question-answer pairs annotated by volunteer biomedical experts. Both two works [22], [23] shows improved performance in QA related task. It is worth to mention that our CORD19STS dataset mainly focuses on offering information over sentence-level semantic meaning, which is orthogonal to the prior works in [21], [22], [23], [24].

3 PRELIMINARY ON CORD-19 DATASET

In this section, we provide a brief review of CORD-19 [1], which plays a significant role in the CORD19STS construction.

CORD-19 Dataset is collected out of 128,000 scholarly articles including over 59,000 full texts on COVID-19, SARS-CoV-2, and related coronaviruses. It integrates papers from

TABLE 2 Statistics on CORD19 dataset.

Corpus	Documents	Sentences	
Comm-use [1]	9,557	319,299	
Non-comm [1]	2,466	453,610	
Custom [1]	27,220	5,984,201	
Biorxiv [1]	1,934	73,274	
Overall [1]	41,177	6,830,384	

several openly accessible sources, with the aim of bridging different research communities around the same scientific cause. The dataset can be downloaded from kaggle website and it contains JSON files of the full text of the PDFs in a structured format. General statistics of CORD19 dataset such as number of documents per category, and number of sentences are provided in Table 2.

Given the collected abstract and body-texts of the JSON files of CORD-19 dataset, we applied different preprocessing steps including lower casing the text, removing special characters, citation removal, and sentence tokenization.

4 CONSTRUCTION OF CORD19STS

In this section, we provide detailed information of our data-collection process including: selection of one million sentence pairs by appyling *four different sentence pair sampling strategies* (Section 4.1); our proposed language model Sen-SCI-CORD19-BERT to compute similarity scores of the selected one million sentence pairs (Section 4.2); our applied *balance sampling scheme* to filter out sentence pairs, for which their computed similarity scores resulting from Sen-SCI-CORD19-BERT model are uniformly distributed within different interval scores (Section 4.3); and details of our AMT setting to collect data annotations by AMT workers (Section 4.4).

4.1 Sentence-Pair Sampling Strategies

We employ four different sampling strategies in our pipeline, in order to generate sentence pairs with diverse underlying semantic similarity patterns, i.e. covering different levels of semantic similarities that can be inherently related to the text spanning distance, as follows: (S1) selecting two consecutive sentences within a same paragraph of a document, (S2) selecting pairs of sentences from same paragraphs, (S3) selecting sentence pairs from different paragraphs of a same document, and (S4) selecting sentence pairs from two different documents.

Examples of the four different strategies (S1-S4) are shown in Fig. 1, in which we can observe a meaningful correlation between the physical text spanning distance and semantic similarity level. The anchor sentence contains "gene pair might have already been there" (in orange color) can be expressed as "gene pairs that we can observe", contained in the sentence sampled by S1. Such correlation gradually degrades over sentences collected by S2 and S3, which merely contains overlapping words such as "gene pair" and "ancestral" but hardly express the meaning of the anchor sentence. Finally, it can be seen that the sentence sampled Applying the above mentioned sampling strategies, we collect one million sentence pairs from CORD-19. Although, the initial intuition of applying them was to create sentence pairs reflecting different levels of similarities, i.e. having high to low levels of sentence pair similarities while moving from strategy S1 to S4, surprisingly there still exist many sentence pairs with low level of similarities comparing to high level ones even applying the first two strategies (S1 and S2).

4.2 STS Computation using Our Proposed Sen-SCI-CORD19-BERT Model

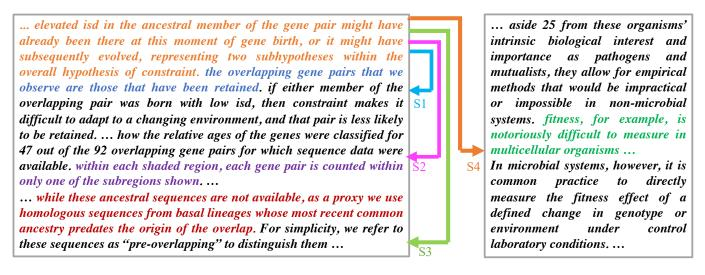
Sen-SCI-CORD19-BERT is our proposed language model for measuring textual similarity between sentence pairs of STSCORD19 dataset. To be specific, SCIBERT [11] is a pretrained BERT model over 1.14M papers from semantic scholar, and proves its effectiveness over a suite of tasks and datasets from scientific domains, such as Named Entity Recognition (NER) and Relation Classification (REL) [20], [30], [33]. Due to the fact that CORD-19 has been established over a large amount of scientific articles and pre-prints from semantic scholar, we employ SCI-BERT for modeling the textual information. More formally, we fine-tune SCI-BERT over preprocessed CORD-19 text via Masked Language Modeling following [18]. We call the resulting language model SCI-CORD19-BERT.

Meanwhile, Sentence-BERT (SBERT) [40] is the state-ofthe-art method for efficiently retrieving sentence pairs with textual semantic similarity, measured as the cosine distance between the two fixed-dimension sentence embeddings. In fact, SBERT incorporates a pretrained language model followed by a pooling mechanism, into a Siamese network architecture to compute the similarity scores, and the training procedure is orthogonal to the word-level language models such as BERT [18] and RoBERTa [36]. Therefore, we combine the SCI-CORD19-BERT with the Siamese architecture as Sen-SCI-CORD19-BERT, for obtaining the semantic similarity level for CORD-19 sentence pairs, as shown in Figure 2.

4.3 Sampling-Balance Scheme

Given the one million sentence pairs generated out of the prior step, we attempt to balance them with respect to the different semantic similarity levels. To do so, we use our proposed Sen-SCI-CORD19-BERT model (Section 3) to compute similarity scores of the one million samples. We set different score intervals as $\{(-1,0.25), (0.25, 0.5), (0.5,0.75), (0.75, 1)\}$. For each interval, we sample 2000 sentence pairs per sampling strategy ($8000 = 2000^{*}4$ samples per interval). As a result, we collect 32K (= $4^{*}8K$) sentences in total and largely maintain the balance in terms of both underlying similarity patterns and computed similarity levels.

Distributions of the computed similarity scores of the one million sentence pairs are shown in Fig. 3. We address the problem of having unbalanced samples over different interval scores by applying the balance selection scheme, which helps to obtain a dataset balanced over similarity score levels as well as the strategies.



Document A

Document B

Fig. 1. Visualization of our four different sentence pair sampling strategies: *consecutive sentences* (S1), *sentences from a same paragraph* (S2), *sentences from a same document* (S3) and *sentences from different documents* (S4).

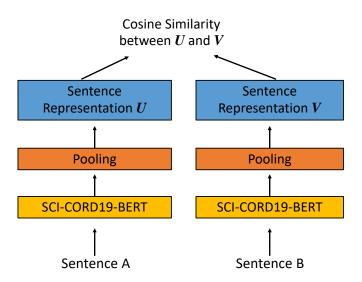


Fig. 2. The visualization over Sen-SCI-CORD19-BERT, which incorporates SCI-CORD19-BERT with the pooling mechanism into a siamese network.

4.4 Amazon Mechanical Turk Annotation

Annotation of the sentence pairs of our dataset were provided by AMT crowd users. In our AMT API, the labels were set to three different levels: {related, somewhatrelated, not-related}. To reduce potential subjectwise bias introduced to the annotations, each individual sentence pair was assigned to five different annotators. **Pre-Qualification**: Our AMT pipeline had a pre-test qualification part, by which, we first train AMT users by providing them examples of sentence pairs with their correct corresponding labels (Table 5), and then, ask them to attend to our pretest quiz including six sentence pairs. Users providing at least four correct labelings were allowed to attend to our data annotation.

Post-qualification: We also include some hidden qual-

ification test samples at each AMT-HIT to verify the performance of the users. Very poor performance on those hidden samples leads to AMT-HIT rejection. We have to take this step because some annotators have tried to game the system by annotating without thinking leading to useless annotations.

Fig. 4 illustrates the statistics of the AMT workers in terms of worker performance over the hidden qualification questions (a-axis) versus total number of the HITs made by each worker (y-axis) and the average time spent per HIT by the worker, which is encoded/proportional to the radii of the scatter plot. As a data cleaning step in our pipeline, we exclude HITs for which AMT users did not have a good performance over the hidden questions or the ones who did not spend enough time per HIT.

Setting the gold labels After verifying AMT users following the above mentioned criteria, we set the gold label of the pairs as the label with a minimum of three concurring labels.

5 STATISTICS OF THE COLLECTED ANNOTATIONS

Fig. 5 visualizes statistics of the final gold labels per strategy (Figures 5a-5d) as well as overall (Figure 5e). The NULL bar represents numbers of the sentence pairs which did not have at least three concurring annotations. Distribution of the textual similarity scores over different labels are shown in Figures 5f-5j.

5.1 Sen-SCI-CORD19-BERT Evaluation

Since we design our sampling method based on Sen-SCI-CORD19-BERT, it is important to validate its performance for modeling language. In this work, we evaluate Sen-SCI-CORD19-BERT based on two experiments, more details of which can be found at our project page¹. **Performance on STSb dataset**. STSb dataset contains 8628 sentence pairs,

1. https://gitlab.vista.isi.edu/xiaoguo/cord_19/tree/master

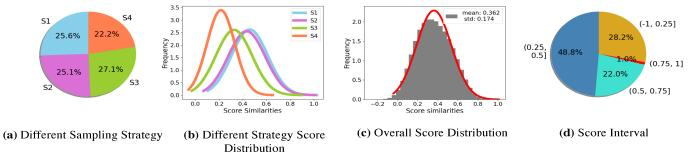


Fig. 3. Statistics of the different sentence pair strategies, The STS distribution scores computed as the cosine similarity between the sentence embeddings resulting from the proposed Sen-SCI-CORD19BERT are shown for: *consecutive sentences* (S1), *sentences from a same paragraph* (S2), *sentences from a same document* (S3) and *sentences from different documents* (S4). (a). Different percentage of sentence pairs collected by different sampling strategies, more details are reported in Table 4. (b). The overlaid Gaussian distribution of the different strategies. Except for (S1) and (S2), any given two distributions share with different features, indicating they own different similarity patterns. (c). The similarity score histogram and Gaussian distribution for overall samples. (d). The score interval of overall samples. It can be observed that samples with similarity score scores within (0.75, 1) merely constitutes 1.0%, which motivates to propose *Sampling-Balance Scheme*.

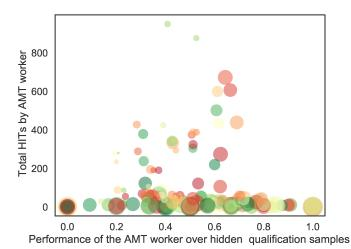


Fig. 4. Visualization of the statistics of the AMT workers in terms of: worker performance over the hidden qualification questions (a-axis); total number of the HITs made by each worker (y-axis); and the average time spent per HIT by the worker, which is encoded/proportional to the radii of the scatter plot. As a data cleaning step in our pipeline, we exclude HITs for which AMT users did not have a good performance over the hidden questions or the ones who did not spend enough time per HIT.

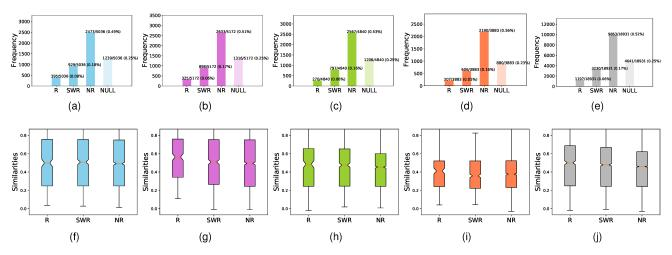


Fig. 5. Statistics of the final gold labels (R: related, SWR: somewhat-related, NR: not-related) per strategy (a-d) as well as overall (e). The NULL bar represents numbers of the sentence pairs which did not have at least three concurring annotations. Distribution of the textual similarity scores over different labels are shown (f-j).

and we follow the data partition defined in [13] which train, validation and test sets have 5749, 1500, 1379 sentence

pairs respectively. In order to report a comprehensive model performance, we conduct experiment over supervised and unsupervised settings, following [40]. Specifically, in the unsupervised manner, models are trained over NLI dataset, the combination of SNLI [12] and Multi-Genre NLI [50]; and in the supervised manner, models are training on either the NLI first then STSb dataset, or only STSb dataset.

We report Spearman correlation in the Table 3. Our proposed Sen-SCI-CORD19-BERT and Sen-SCI-BERT can produce meaningful semantic similarity results over sentences extracted in the general background. However, finetuning over CORD19 can slightly reduce the performance, which explains why they are slightly worse than models proposed in the previous work.

Model	Spearman		
Unsupervised (trained on NLI data)	1		
InferSent - GloVe [15]	68.03		
Universal Sentence Encoder [17]	74.92		
SBERT	77.03		
Sen-SCI-BERT	75.32		
Sen-SCI-CORD19-BERT	75.09		
Supervised (trained on STSb data)			
SBERT	84.67 ± 0.19		
SRoBERTa	84.92 ± 0.34		
Sen-SCI-BERT	80.44 ± 0.19		
Sen-SCI-CORD19-BERT	80.60 ± 0.22		
Supervised (trained on NLI + STSb data)			
SBERT	85.35 ± 0.17		
SRoBERTa	84.79 ± 0.38		
Sen-SCI-BERT	82.22 ± 0.05		
Sen-SCI-CORD19-BERT	82.91 ± 0.05		
TABLE 3			

The comparison on supervised and unsupervised STS.

6 CONCLUSIONS

In this work, we propose CORD19STS, a semantic textual similarity dataset for COVID-19, which solve the issue that previous STS dataset lacks the in-domain knowledge for the outbreak worldwide pandemic. In order to obtain a dataset which is balanced in terms of latent similarity patterns and different similarity levels, we use four different sentencepair sampling strategies with balance sampling scheme that relies on our proposed language model, Sen-SCI-CORD19-BERT. Also, we design multiple qualification for AMT to guarantee high-quality annotation can be provided. To this end, we present detailed statistical analysis on the proposed CORD19STS, and evaluate our proposed language model.

REFERENCES

- Covid-19 open research dataset challenge (cord-19). https://www.kaggle.com/allen-institute-for-ai/CORD-19-research-challenge/discussion/139427. Accessed: 2010-09-30.
- [2] Asma Ben Abacha and Pierre Zweigenbaum. Means: A medical question-answering system combining nlp techniques and semantic web technologies. *Information processing & management*, 51(5):570–594, 2015.
- [3] Jai Aggarwal, Ella Rabinovich, and Suzanne Stevenson. Exploration of gender differences in covid-19 discourse on reddit. 2020.
- [4] Eneko Agirre, Carmen Banea, Claire Cardie, Daniel Cer, Mona Diab, Aitor Gonzalez-Agirre, Weiwei Guo, Inigo Lopez-Gazpio, Montse Maritxalar, Rada Mihalcea, et al. Semeval-2015 task 2: Semantic textual similarity, english, spanish and pilot on interpretability. In *Proceedings of the 9th international workshop on semantic evaluation (SemEval 2015)*, pages 252–263, 2015.

- [5] Eneko Agirre, Carmen Banea, Claire Cardie, Daniel Cer, Mona Diab, Aitor Gonzalez-Agirre, Weiwei Guo, Rada Mihalcea, German Rigau, and Janyce Wiebe. Semeval-2014 task 10: Multilingual semantic textual similarity. In *Proceedings of the 8th international* workshop on semantic evaluation (SemEval 2014), pages 81–91, 2014.
- [6] Eneko Agirre, Carmen Banea, Daniel Cer, Mona Diab, Aitor Gonzalez Agirre, Rada Mihalcea, German Rigau Claramunt, and Janyce Wiebe. Semeval-2016 task 1: Semantic textual similarity, monolingual and cross-lingual evaluation. In SemEval-2016. 10th International Workshop on Semantic Evaluation; 2016 Jun 16-17; San Diego, CA. Stroudsburg (PA): ACL; 2016. p. 497-511. ACL (Association for Computational Linguistics), 2016.
- [7] Eneko Agirre, Daniel Cer, Mona Diab, and Aitor Gonzalez-Agirre. Semeval-2012 task 6: A pilot on semantic textual similarity. In * SEM 2012: The First Joint Conference on Lexical and Computational Semantics–Volume 1: Proceedings of the main conference and the shared task, and Volume 2: Proceedings of the Sixth International Workshop on Semantic Evaluation (SemEval 2012), pages 385–393, 2012.
- [8] Eneko Agirre, Daniel Cer, Mona Diab, Aitor Gonzalez-Agirre, and Weiwei Guo. * sem 2013 shared task: Semantic textual similarity. In Second joint conference on lexical and computational semantics (* SEM), volume 1: proceedings of the Main conference and the shared task: semantic textual similarity, pages 32–43, 2013.
- [9] Lama Alsudias and Paul Rayson. Covid-19 and arabic twitter: How can arab world governments and public health organizations learn from social media? 2020.
- [10] Yindalon Aphinyanaphongs, Ioannis Tsamardinos, Alexander Statnikov, Douglas Hardin, and Constantin F Aliferis. Text categorization models for high-quality article retrieval in internal medicine. *Journal of the American Medical Informatics Association*, 12(2):207–216, 2005.
- [11] Iz Beltagy, Kyle Lo, and Arman Cohan. SciBERT: A pretrained language model for scientific text. In Proceedings of the 2019 Conference on Empirical Methods in Natural Language Processing and the 9th International Joint Conference on Natural Language Processing (EMNLP-IJCNLP), pages 3615–3620, Hong Kong, China, November 2019. Association for Computational Linguistics.
- [12] Samuel R. Bowman, Gabor Angeli, Christopher Potts, and Christopher D. Manning. A large annotated corpus for learning natural language inference. In *Proceedings of the 2015 Conference on Empirical Methods in Natural Language Processing*, pages 632–642, Lisbon, Portugal, September 2015. Association for Computational Linguistics.
- [13] Daniel Cer, Mona Diab, Eneko Agirre, Inigo Lopez-Gazpio, and Lucia Specia. Semeval-2017 task 1: Semantic textual similaritymultilingual and cross-lingual focused evaluation. arXiv preprint arXiv:1708.00055, 2017.
- [14] Daniel Cer, Mona Diab, Eneko Agirre, Iñigo Lopez-Gazpio, and Lucia Specia. SemEval-2017 task 1: Semantic textual similarity multilingual and crosslingual focused evaluation. In *Proceedings* of the 11th International Workshop on Semantic Evaluation (SemEval-2017), pages 1–14, Vancouver, Canada, August 2017. Association for Computational Linguistics.
- [15] Daniel Cer, Yinfei Yang, Sheng-yi Kong, Nan Hua, Nicole Limtiaco, Rhomni St John, Noah Constant, Mario Guajardo-Cespedes, Steve Yuan, Chris Tar, et al. Universal sentence encoder. arXiv preprint arXiv:1803.11175, 2018.
- [16] Emily Chen, Kristina Lerman, and Emilio Ferrara. Tracking social media discourse about the covid-19 pandemic: Development of a public coronavirus twitter data set. *JMIR Public Health and Surveillance*, 6(2):e19273, 2020.
- [17] Alexis Conneau, Douwe Kiela, Holger Schwenk, Loic Barrault, and Antoine Bordes. Supervised learning of universal sentence representations from natural language inference data. arXiv preprint arXiv:1705.02364, 2017.
- [18] Jacob Devlin, Ming-Wei Chang, Kenton Lee, and Kristina Toutanova. Bert: Pre-training of deep bidirectional transformers for language understanding. arXiv preprint arXiv:1810.04805, 2018.
- [19] Gunjan Dhole and Nilesh Uke. Nlp based retrieval of medical information for diagnosis of human diseases. Int J Renew Energy Technol, 3(10):243e8, 2014.
- [20] Rezarta Islamaj Doğan, Robert Leaman, and Zhiyong Lu. Ncbi disease corpus: a resource for disease name recognition and concept normalization. *Journal of biomedical informatics*, 47:1–10, 2014.
- [21] Inc. GitHub. Open source data. https://github.com/windx0303/ CODA-19, 2020.

- [22] Inc. GitHub. Open source data. https://github.com/JerryWei03/ COVID-Q, 2020.
- [23] Inc. GitHub. Open source data. https://github.com/deepset-ai/ COVID-QA, 2020.
- [24] Inc. GitHub. Open source data. https://github.com/ ben-aaron188/covid19worry, 2020.
- [25] Xiao Guo and Jongmoo Choi. Human motion prediction via learning local structure representations and temporal dependencies. In *Proceedings of the AAAI Conference on Artificial Intelligence*, volume 33, pages 2580–2587, 2019.
- [26] Felix Hill, Kyunghyun Cho, and Anna Korhonen. Learning distributed representations of sentences from unlabelled data. arXiv preprint arXiv:1602.03483, 2016.
- [27] Peter Jackson and Isabelle Moulinier. Natural language processing for online applications: Text retrieval, extraction and categorization, volume 5. John Benjamins Publishing, 2007.
- [28] Ryan Kiros, Yukun Zhu, Russ R Salakhutdinov, Richard Zemel, Raquel Urtasun, Antonio Torralba, and Sanja Fidler. Skip-thought vectors. In Advances in neural information processing systems, pages 3294–3302, 2015.
- [29] Bennett Kleinberg, Isabelle van der Vegt, and Maximilian Mozes. Measuring emotions in the covid-19 real world worry dataset. *arXiv preprint arXiv:2004.04225*, 2020.
- [30] Jens Kringelum, Sonny Kim Kjaerulff, Søren Brunak, Ole Lund, Tudor I Oprea, and Olivier Taboureau. Chemprot-3.0: a global chemical biology diseases mapping. *Database*, 2016, 2016.
- [31] Anna Kruspe, Matthias Haeberle, and Xiao Xiang Zhu. Crosslanguage sentiment analysis of european twitter messages during the covid-19 pandemic. 2020.
- [32] Sharon Levy and William Yang Wang. Cross-lingual transfer learning for covid-19 outbreak alignment. 2020.
- [33] Jiao Li, Yueping Sun, Robin J Johnson, Daniela Sciaky, Chih-Hsuan Wei, Robert Leaman, Allan Peter Davis, Carolyn J Mattingly, Thomas C Wiegers, and Zhiyong Lu. Biocreative v cdr task corpus: a resource for chemical disease relation extraction. *Database*, 2016, 2016.
- [34] Xiaodong Liu, Pengcheng He, Weizhu Chen, and Jianfeng Gao. Improving multi-task deep neural networks via knowledge distillation for natural language understanding. arXiv preprint arXiv:1904.09482, 2019.
- [35] Xiaodong Liu, Pengcheng He, Weizhu Chen, and Jianfeng Gao. Multi-task deep neural networks for natural language understanding. arXiv preprint arXiv:1901.11504, 2019.
- [36] Yinhan Liu, Myle Ott, Naman Goyal, Jingfei Du, Mandar Joshi, Danqi Chen, Omer Levy, Mike Lewis, Luke Zettlemoyer, and Veselin Stoyanov. RoBERTa: A robustly optimized bert pretraining approach, 2019.
- [37] Vahed Qazvinian, Emily Rosengren, Dragomir Radev, and Qiaozhu Mei. Rumor has it: Identifying misinformation in microblogs. In Proceedings of the 2011 Conference on Empirical Methods in Natural Language Processing, pages 1589–1599, 2011.
- [38] Alec Radford, Karthik Narasimhan, Tim Salimans, and Ilya Sutskever. Improving language understanding by generative pretraining, 2018.
- [39] Nils Reimers and Iryna Gurevych. Sentence-bert: Sentence embeddings using siamese bert-networks. *arXiv preprint arXiv:1908.10084*, 2019.
- [40] Nils Reimers and Iryna Gurevych. Sentence-BERT: Sentence embeddings using Siamese BERT-networks. In Proceedings of the 2019 Conference on Empirical Methods in Natural Language Processing and the 9th International Joint Conference on Natural Language Processing (EMNLP-IJCNLP), pages 3982–3992, Hong Kong, China, November 2019. Association for Computational Linguistics.
- [41] Alexey Romanov and Chaitanya Shivade. Lessons from natural language inference in the clinical domain. In *Proceedings of the* 2018 Conference on Empirical Methods in Natural Language Processing, pages 1586–1596, Brussels, Belgium, October-November 2018. Association for Computational Linguistics.
- [42] Juan Carlos Medina Serrano, Orestis Papakyriakopoulos, and Simon Hegelich. Nlp-based feature extraction for the detection of covid-19 misinformation videos on youtube. 2020.
- [43] Kai Shu, Amy Sliva, Suhang Wang, Jiliang Tang, and Huan Liu. Fake news detection on social media: A data mining perspective. ACM SIGKDD explorations newsletter, 19(1):22–36, 2017.
- [44] Gizem Sogancioglu, Hakime Ozturk, and Arzucan Ozgur. Biosses: a semantic sentence similarity estimation system for the biomedical domain. *Bioinformatics*, 33(2017):i49–i585, 2017.

- [45] Alexander Spangher, Jonathan May, Emilio Ferrara, and Nanyun Peng. Enabling low-resource transfer learning across covid-19 corpora by combining event-extraction and co-training. 2020.
- [46] Sandeep Subramanian, Adam Trischler, Yoshua Bengio, and Christopher J Pal. Learning general purpose distributed sentence representations via large scale multi-task learning. arXiv preprint arXiv:1804.00079, 2018.
- [47] Shabbir Syed-Abdul, Luis Fernandez-Luque, Wen-Shan Jian, Yu-Chuan Li, Steven Crain, Min-Huei Hsu, Yao-Chin Wang, Dorjsuren Khandregzen, Enkhzaya Chuluunbaatar, Phung Anh Nguyen, et al. Misleading health-related information promoted through video-based social media: anorexia on youtube. *Journal of medical Internet research*, 15(2):e30, 2013.
- [48] Alex Wang, Amanpreet Singh, Julian Michael, Felix Hill, Omer Levy, and Samuel R Bowman. Glue: A multi-task benchmark and analysis platform for natural language understanding. arXiv preprint arXiv:1804.07461, 2018.
- [49] Yanshan Wang, Naveed Afzal, Sunyang Fu, Liwei Wang, Feichen Shen, Majid Rastegar-Mojarad, and Hongfang Liu. Medsts: a resource for clinical semantic textual similarity. language resources and evaluation. *Bioinformatics*, page 1–16, 2018.
- [50] Adina Williams, Nikita Nangia, and Samuel R Bowman. A broadcoverage challenge corpus for sentence understanding through inference. arXiv preprint arXiv:1704.05426, 2017.
- [51] Zhilin Yang, Zihang Dai, Yiming Yang, Jaime Carbonell, Russ R Salakhutdinov, and Quoc V Le. Xlnet: Generalized autoregressive pretraining for language understanding. In Advances in neural information processing systems, pages 5753–5763, 2019.

7 APPENDIX

Sampling Strategy	S1	S2	S3	S4
Comm-use	59,737	81,440	80,636	47,507
Non-comm	13,131	9,932	14,122	13,648
Custom	168,158	146,316	158,352	148,419
Biorxiv	7,163	6,272	9,597	6,168
Overall	248,209	244,011	262,707	215,742
.	Т	ARIE 4		

Samples number obtained by different sampling strategies over different sub-dataset.

Ex.	Sentence-Pair	Label		
#1.a	Text#1 : researchers believe that americans with diabetes , chronic lung disease , and cardiovascular disease all diseases linked to obesity are at higher cov risk Text#2 : major risk factors for covid include obesity , diabetes , and cardiovascular diseases Explanation : both sentences are talking about a set of similar risk factors on covid	Related		
‡1.b	 Text#1: researchers believe that americans with diabetes , chronic lung disease , and cardiovascular disease all diseases linked to obesity are at higher cov risk Text#2: 30 minutes of moderate-intensity aerobic activity like dog walking helps lower blood pressure and improve overall cardiovascular health. Explanation: both sentences are related to cardiovascular diseases but not addressing thesame topic 	Somewhat- related		
‡1.c	 Text#1: researchers believe that americans with diabetes , chronic lung disease , and cardiovascular disease all diseases linked to obesity are at higher cov risk Text#2: this structural and immune characterization provides new insights into coronavirus spike stability determinants and elores the immune landscape of viral spike proteins . Explanation: it is not easy to find any mutual connection between the two sentences 	Not-related		
2.a	Text#1: covid - 19 does not care about your race , ethnicity , gender , age , or immigration status Text#2: it has been shown that demographic characteristics might have some correlation with sars Explanation: both sentences are talking about the effect of demographic features such as: race , ethnicity , gender, and age on covid/sars			
2.b	Text#1 : covid - 19 does not care about your race , ethnicity , gender , age , or immigration status Text#2 : Information was collected on potential risk factors for SARS-CoV infection (such as having a chronic disease), personal hygiene (such as washing hands), and the use of masks Explanation : sars/covid risk factors from completely two different categories are mentioned within the two sentences	Somewhat- related		
2.c	Text#1 : covid - 19 does not care about your race , ethnicity , gender , age , or immigration status Text#2 : we apply an intervention analysis to assess if this influenza season deviates from eectations Explanation : although the second sentence is related to influenza, which is a similar disease to covid, but it has nothing to do with the risk factors	Not-related		
ł3.a	Text#1: the mask also protects you against an infected person sneezing and coughing airborne covid and prevent it from entering your nose or mouth Text#2: individual level studies have found that the use of face masks was protective for the acquisition and transmission of a range of respiratory viruses including sars cov - 1 Explanation: both sentences are talking about the effectiveness of wearing mask on sars/covid disease	Related		
3.b	Text#1: the mask also protects you against an infected person sneezing and coughing airborne covid and prevent it from entering your nose or mouth Text#2: disposable medical face masks are intended for a single use only Explanation: both sentences are related to mask; but one is on its effectiveness and the other one is on the importance of changing disposable masks	Somewhat- related		
ŧ3.c	 Text#1: the mask also protects you against an infected person sneezing and coughing airborne covid and prevent it from entering your nose or mouth Text#2: linear mixed models revealed that the presence of mandated bcg policies was associated with a significant flattening of the enential increase in both confirmed cases and deaths during the first - day period of country - wise outbreaks . Explanation: not easy to find any commonality between the two sentences 	Not-related		
4.a	 Text#1: we aimed to develop a deep learning method that could extract covid - 19 's graphical features in order to provide a clinical diagnosis ahead of the pathogenic test , thus saving critical time for disease control Text#2: we established an auxiliary diagnostic tool based on artificial intelligent algorithm to diagnostic hyperlipemia and automatically predict the corresponding diagnostic markers using hematological parameters Explanation: both sentences are talking about applying machine learning techniques for disease prediction 	Related		
4.b	 Text#1: we aimed to develop a deep learning method that could extract covid - 19 's graphical features in order to provide a clinical diagnosis ahead of the pathogenic test , thus saving critical time for disease control Text#2: our method is based on naive bayes, a machine learning algorithm which uses the observed frequencies in the training dataset to estimate the probability that a pair is linked given a set of covariates Explanation: two sentences have commonalities on applying machine learning 	Somewhat- related		
‡4.c	Text#1: we aimed to develop a deep learning method that could extract covid - 19 ' s graphical features in order to provide a clinical diagnosis ahead of the pathogenic test , thus saving critical time for disease control Text#2: we characterized importations timeline to assess the rapidity of isolation , and epidemiologically linked clusters to estimate the rate of detection Explanation: not easy to find any commonality between the two sentences	Not-related		

 TABLE 5

 Sample sentence pairs with their corresponding semantic similarity scores/labels provided to the AMT users in the introduction section.