arXiv:2007.02206v2 [q-bio.SC] 16 Sep 2023

Hindering loads prompt clustered configurations that enhance stability during cargo transport by multiple Kinesin-1

Shreyas Bhaban, Rachit Srivastava, James Melbourne, Saurav Talukdar, and Murti V. Salapaka

University of Minnesota, Minneapolis, USA.

Transport of intracellular cargo is often mediated by teams of molecular motors that function in a chaotic environment under varying conditions. We show that the motors have unique steady state behavior which enables transport modalities that are robust. Under reduced ATP concentrations, multi-motor configurations are preferred over single motors. Higher load force drives motors to cluster, but very high loads compel them to separate in a manner that promotes immediate cargo movement once the load subsides. These inferences, backed by analytical guarantees, provide unique insights into the coordination strategies adopted by molecular motors to transport intracellular cargo.

I. INTRODUCTION:

Intracellular cargo such as vesicles, filaments and organelles are transported inside the cell by molecular motors like kinesin, dynein and myosin. The motors convert chemical energy to mechanical energy through ATP hydrolysis [1] and traverse on microtubule filaments, while operating individually as well as in homologous or heterologous teams [2, 3]. Numerous experimental studies have analyzed multi-motor ensembles [4, 5] and have demonstrated the benefits of working in teams, such as enhanced run-lengths [6, 7] and robustness in a turbulent environment [8]. On the analytical side, there are multiple studies that investigate cargo transport by two [9, 10] or more than two [8] motors and analyze average velocity, run-length and distributions of bound motors [11] that shed light on team behavior. Several of these studies utilize a probabilistic description of single motor behavior obtained experimentally [12–15]. They often rely on data obtained from instruments such as optical tweezers [16– 19] to build and analyze models that describe transport of cargo by a team [8, 11, 20–25]. These models, coupled with Monte-Carlo (MC) methods, offer numerous benefits in terms of simulating behavior of teams of motors that help guide experiments that are insightful but demanding in terms of time and resources [6]. While MC simulations have proven helpful, they suffer from the following drawbacks - (i) The MC simulations are unable to detect modes/methodologies of transport that are rare. (ii) If a specific mode of transport is observed in a realization of MC simulation, it is difficult to further deduce the details of that mode. (iii) The MC simulations are unable to provide insights into the asymptotic behavior of the team of motors. On the other hand, simplified models that encapsulate the dynamics of team of motors provide insights analytically. However, these models lie on the other end of the spectrum to MC simulations where a detailed description is not addressed and simplifying assumptions may take the simulations farther away from reality.

In this article we adopt a semi-analytic methodology [26] that, while capturing the modeling depth afforded by the MC methods, is able to provide conclusions on

asymptotic behavior and a deductive capability that is lacking in MC methods. Here, the method utilizes a projection of an underlying infinite dimensional Markov model to produce a finite dimensional Markov model. The resulting model enables an *exact* calculation of the probability distribution function of the behavior of motors relative to each other while transporting cargo in a team, through a computationally efficient semi-analytic approach. We establish (for a generalized case of a team of finite motors) that the relative configurations of the motors in the team while transporting cargo, have a unique and non-trivial steady state distribution. The uniqueness of the distribution points to the robustness of the system of multiple motors carrying a cargo, where irrespective of the initial arrangement, the motors in the team assume a unique orientation. Moreover the distribution, which is dependent on external environmental factors, is determinable; thereby providing a means to reach conclusions on how the team of motors overcomes an adverse environment. Here the efficacy of the approach is demonstrated by investigating how teams deal with changing ATP concentrations and external load forces by examining two and three motor ensembles. Key analytical results reported here are that, as ATP concentrations are lowered, teams surprisingly tend to favour multi-motor configurations over single motor configurations; with the cargo more probable to be carried by more than one motor than only a single motor. The implications are that as the ATP concentration reduces, the average run-length of multi-motor ensembles increases even though average ensemble velocity decreases. It is known that reduced ATP concentration lead to reduced single motor velocity, which is hypothesized as a reason for increased runlengths when cargo is transported by two motors [27]. Such a mechanism also provides a possible regulating mechanism by which transport occurs by an ensemble containing a mixture of different species of motors [28].

The analysis presented in this article also provides an explanation for the emergence of various multi-motor configurations (based on the properties of the individual motors in the ensemble), as a consequence of changing load forces on the cargo. When the cargo is subjected to increasing load forces, motors adopt a form of cooperation by clustering together in order to handle higher load forces. The propensity to cluster increases with load force. However the trend (of closer clustering to handle more load forces) does not hold for all loads. Indeed, for very high values of load forces (possible when cargo encounters obstacles along the path of travel), the teams abandon clustering. They instead resort to spreading out in a manner where the entirety of the load falls on as few motors as possible, with the rest of the motors assuming configurations where they are subjected to forces that are near the 'stall-force' of a single motor (which is the maximum force against which a motor can actively step on the microtubule). We explain the observations by analvzing how the increasing load force is shared as the motors orient themselves to cluster/spread out. The motors clustering together to handle increasing load forces facilitates a more equal sharing of load force on the cargo. We propose that it prevents the motor from being loaded beyond stall force, thereby maintaining them under stalling condition and aiding forward cargo motion. On the contrary, preference for non-clustered configurations might lead to a more unequal load sharing, thereby increasing the likelihood of having the farthest stretched motor/s being loaded beyond their stall force. In the case that the load force is very high where even with equitable load sharing the force on each motor is beyond its stall force, the motor ensemble abandons clustering. It prefers configurations where most of the load is taken by the least possible number of motors, while other motors are only loaded to be near stall and are primed to take steps after a small reduction of load force. Such a separation of motors at very high loads is possibly preferred in order to enable higher probability of immediate cargo translation in the forward direction, once the high forces have elapsed and the high load phenomenon has subsided.

In this article, we begin with a brief overview of the semi-analytic model and introduce terminology to establish the finite-dimensional model. We then establish the existence and uniqueness of the steady state distribution of various configurations of the motors in a team, by instantiating the model for molecular motors involving stepping, detachment and reattachment probabilities. We subsequently analyze the impact of changing ATP concentrations and load forces on ensembles of multiple Kinesin-I motors by studying their effect on the steady state distribution. We leverage the knowledge of the unique steady state distribution to explain the ovserbed behavior of motor ensembles during cargo transport.

II. SEMI-ANALYTIC MODEL:

For a single molecular motor, the linkage between the motor-head and tail is assumed to behave like a hookean spring when stretched, which offers no resistance when compressed [6]. It has a stiffness constant of $K_e(pN/nm)$ and rest length of $l_0(nm)$ (e.g. see schematic for Kinesin-

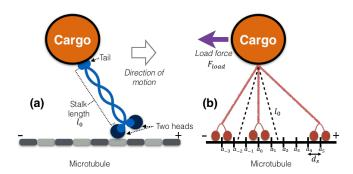


FIG. 1. (a) Schematic of structure of the molecular motor Kinesin-I (b) Representation of an ensemble of three motors carrying a cargo. F_{load} is the load force opposing the cargo. The relative configuration is $\sigma_t = (-3, 0, 5)$ which is symbolically represented as M|||M|||||M, where M denotes motor location on the microtubule and | denotes the microtubule locations.

I motor in Fig. 1(a)). The motor exerts a force F on the cargo which is related to the the linkage length l as,

$$F(l) = \begin{cases} K_e(l-l_0) & \text{if } l \ge l_0, \\ 0 & \text{if } |l| < l_0, \\ K_e(l+l_0) & \text{if } l \le -l_0. \end{cases}$$

Here, $l \geq l_0$ denotes linkage extension in the direction of the motor motion and ahead of the cargo position while $l \leq -l_0$ denotes denotes linkage extension opposite to the direction of the motor motion and behind of the cargo position. If the motor is subjected to a force, due to the stretching of its linkage, that is higher than the stalling force F_S for the motor then the motor becomes stalled and is unable to take a forward step. The stalling force is an experimentally measurable property of the motor protein and has been measured using probing instruments such as optical tweezers [29]. We consider the case where the cargo is subjected to a constant load force F_{load} which opposes the motion of the motors. We define the mean position of the cargo X_C as the equilibrium position obtained when the forces exerted by the motors through their linkages and the load force F_{load} balance each other. The cargo position is assumed to have a standard deviation of σ_{th} which captures the thermal fluctuations of the cargo during transport. When there are no motors engaged to the microtubule, the cargo is considered to be "lost".

The microtubule filament over which the motor traverses, is modeled as a sequence of equally spaced dimers $a_q = a_0 + qd_s$, where a_q is the location of q^{th} dimer and d_s is the dimer length. While defining the model for multiple motors carrying a common cargo on the microtubule filament, we make the following assumptions:

- The cargo is carried by an ensemble of \bar{m} motors
- The motors \bar{m} are irreversibly bound to the cargo
- The cargo is subjected to a constant load force F_{load}

- Motors attached to the cargo, that are not attached to the microtubule filament, can only reattach to locations on the microtubule that are within the length l_0 from the cargo position.
- All the motors are attached to the cargo at the same location, and multiple motors are able to share the same location on the microtubule

The locations of motors on the microtubule are represented by a sequence of natural numbers $Z := \{z_q\}, q \in I$ where z_q is the number of motors are located on the a_q^{th} location of the microtubule and I is the set of integers [26]. Since the typical lengths of microtubule filement (several mircometers) is several orders of magnitude greater than the average distance traveled by motor proteins (nanometers), Z is effectively a bi-infinite sequence of numbers. Thus, Z represents the *absolute* configuration of the motors on the microtubule. For example, in Fig. 1(b) the absolute configuration is $Z = [\dots 1 \ 0 \ 0 \ 1 \ 0 \ 0 \ 0 \ 1 \dots].$ Each of the motors can take a forward step to the next location, detach from its current location or can reattach to a new location on the microtubule. When a stepping, detachment or reattachment event occurs, the configuration changes from Z to Z': with the transition rate between Z and Z' being denoted by $\lambda_Z(Z', Z)$ (see Appendix for details on obtaining the rates). For e.g. if the motor at the location a_0 in Fig. 1(b) takes a forward step, the new configuration would be $Z = [\dots 1 \ 0 \ 0 \ 1 \ 0 \ 0 \ 1 \ \dots]$. In this case, $\lambda_Z(Z', Z)$ would represent the probability rate of stepping of the motor at location a_0 .

With the knowledge of the transition rates, it is possible to define an infinite dimensional Markov Model similar to the one described in [30, 31]. Here, the probability of going from Z to Z' in time Δt is represented by $\lambda_Z(Z', Z)\Delta t$. Thereby, the probability that the configuration is Z' at t given that it was Z at initial time t_0 , is represented by $P_Z(Z, t|\bar{Z}, t_0)$, and satisfies the probability Master Equation where the rates are given by λ_Z . For small time intervals Δt , note that $P_Z(Z', t + \Delta t|Z, t) = \lambda_Z(Z', Z)\Delta t$. However, as mentioned previously, the infinite dimensionality of the Master Equation based on absolute configurations Z makes it intractable.

The issue is resolved in [26] by showing that the maximum distance between the forward most (vanguard) and rear most (rearguard) motor is bounded. When \bar{m} motors carry a common cargo subjected to a load force F_{load} , the maximum distance is shown to be bounded by $S_{max} = max \left\{ \frac{\bar{m}F_s - F_{load}}{K_e} + d_s, \frac{F_{load}}{K_e} \right\} + 2l_0$, where d_s is the step size for the motor (e.g. $d_s = 8 nm$ for Kinesin-I). This enables the projection of a bi-infinite absolute configuration Z to a finite dimensional relative configuration to denoted by σ . The relative configuration represents the relative locations of all the motors in an ensmble carrying the common cargo. For a symbolic representation, M denotes a motor attached to a location on the microtubule and | denotes distinct microtubule locations.

For example, the ensemble in Fig. 1(b) can be represented by the relative configuration M|||M|||||M. To enhance the symbolic redability of relative configurations with large extents, we represent such relative configurations with "-(the number of locations between motors)-" instead of equivalent number of |'s. For example, M||||||||||M is represented by M - (10) - M.

Though, in general, projections do not preserve the Markov property of a model, it is shown in [26] that upon projecting absolute configurations onto relative configurations, the resulting model retains the Markov property. Thereby, the transition rates between relative configurations σ and σ' , denoted by $\lambda_{\sigma}(\sigma', \sigma)$, can be computed using the transition rates between the corresponding absolute configurations $\lambda_Z(Z', Z)$ ([26], equation 5). Thus, the probability of the system being in the relative configuration σ at time t, given by $P_{\sigma}(\sigma, t)$, obeys the Master Equation :

$$\frac{\partial}{\partial t} P_{\sigma}(\sigma, t) = \sum_{\sigma' \in \bar{S}} \lambda_{\sigma}(\sigma, \sigma') P_{\sigma}(\sigma', t) - P_{\sigma}(\sigma, t) \sum_{\sigma' \in \bar{S}} \lambda_{\sigma}(\sigma', \sigma)$$

where \bar{S} is the set of relative configurations. For an ensemble of a finite number of motors \bar{m} carrying a common cargo while subjected to a finite load force F_L , the relative configuration space \bar{S} is finite [26]. Let the total number of relative configurations in \bar{S} be \bar{n} , thereby $\bar{S} =$ $\{\sigma_1, \ldots, \sigma_n, \sigma_{n+1}, \ldots, \sigma_{\bar{n}}\}$. We can denote the probability vector as $P(t) = [P_1(t), \ldots, P_n(t), P_{n+1}(t), \ldots, P_{\bar{n}}(t)]$ where each element $P_i(t) = P_{\sigma}(\sigma_i, t)$ i.e. the probability of the system being in the i^{th} relative configuration, σ_i , at time t. The probability vector P(t) satisfies the master equation

$$\frac{d}{dt}P(t) = \bar{\mathbf{\Gamma}}P(t) \tag{1}$$

where $\bar{\mathbf{\Gamma}} \in \mathbf{R}^{\bar{n} \times \bar{n}}$ is defined by the transition rates $\lambda_{\sigma}(\sigma_j, \sigma_i)$. The transition rates are obtained from the transition rates between corresponding absolute configurations $\lambda_Z(Z_j, Z_i)$ that correspond to stepping, detachment or reattachment events and are influenced by external conditions such as F_{load} and ATP concentration. Solving for P(t), we get $P(t) = e^{\bar{\Gamma}(t-t_0)}P(t_0)$, where $P(t_0)$ is an initial probability vector.

In order to obtain a model amenable to simulation, we consider a standard discrete time approximation of a continuous Markov process [32]. For a fixed time interval Δt , we define a time homogeneous Markov chain by the transition probabilities

$$P(\sigma',\sigma) = \begin{cases} \Delta t \ \lambda(\sigma',\sigma) & \text{for } \sigma' \neq \sigma \\ 1 - \Delta t \sum_{\sigma' \neq \sigma} \lambda(\sigma',\sigma) & \text{for } \sigma' = \sigma. \end{cases}$$
(2)

and the transition matrix

$$\mathbf{J} = (P(\sigma', \sigma))_{\sigma, \sigma' \in \bar{S}} \tag{3}$$

The time interval Δt is chosen to be small enough that only a single event, i.e. single motor stepping, detachment or reattachment, can occur. Therefore the probability of simultaneous occurrence of more than one event is negligible. In this case the continuous process (σ, t) and discrete approximation $\sigma_n := (\sigma, n)$ defined through the time homogeneous transition probabilities in (2) are in close agreement as $P_{\sigma}(\sigma', (n+1)\Delta t | \sigma, n\Delta t) \approx$ $\lambda_{\sigma}(\sigma', \sigma)\Delta t =: P_{\sigma}(\sigma'_{n+1}, \sigma_n).$

In the following section we will condition this discrete time Markov chain, on the event that a fixed minimal number of motors remain attached to the microtubule. This would enable us use the numerical simulations, to derive biological insights into the collaborative behavior of teams of motors under varying external conditions.

III. UNIQUE STEADY STATE DISTRIBUTION:

When a cargo being carried by the ensemble of \bar{m} motors traverses along the microtubule, eventually all the motors would permanently disengage from the microtubule and the cargo will be lost. Indeed, if we propagate the probability vector P(n) using equation (2), the steady state distribution P_{ss} indicates that cargo being lost is the eventual outcome. Thus, if ϕ denotes the relative configuration where no motors are attached to the microtubule (which characterizes the state where the cargo is permanently lost) then the nature of P_{ss} is such that

$$P_{ss} = \begin{cases} 1 & \text{if } \sigma = \phi \\ 0 & \text{otherwise} \end{cases}$$
(4)

Although this corresponds to an intuitive fact since loss of cargo is an inevitable eventual outcome of transport of cargo [6], not much information regarding the relative arrangements of the motors can be gathered by using such a probability distribution. We therefore introduce a non-trivial notion of a 'steady state', which corresponds to a conditional probability distribution where the cargo remains attached to the microtubule through a finite number of motors. Under such a conditioning, it is not evident apriori what the nature of P(n) would be like: whether it has a unique steady state or not, whether the steady state is unique or not and whether the steady state captures the dynamics of the original state space \bar{S} . By using the underlying model for molecular motors [6] and a constant load force on the cargo, we utilized properties of the underlying Markov model to prove the following :

Consider a Markov Model with a state space S, transition matrix \mathbf{J} (3) for an ensemble of \overline{m} motors carrying a common cargo; conditioned on the event that at least $m \in [1, \overline{m} - 1]$ motors always remaining attached to the microtubule and the cargo subjected to constant load force F_{load} . Then, the associated Markov chain has a unique steady state distribution P_{ss} .

The proof is provided in the supplementary material at [33] section I theorems I.1 to I.12. Here, we begin with an ensemble of \bar{m} motors carrying a common cargo, with the state space $S = \{\sigma_1, \ldots, \sigma_n\}$. Here, S contains all the relative configurations with at least $m \in [1, \bar{m} - 1]$ motors attached to the microtubule. Thereafter -

- Using theorems I.1-I.4, we use the properties of single motor and multiple motor ensembles to first show that irrespective of the initial arrangement of the ensemble of finite \bar{m} motors, it is possible to reach a single relative configuration through finite events of motor stepping, detachment or reattachment.
- Consequently, in theorems I.5-I.12, we utilize the aforementioned single relative configuration to build the irreducible and aperiodic state space Sthat has a unique steady state distribution P_{ss} .

It would be of interest to investigate the conditions where a known number of motors in the ensemble remain attached to the microtubule at a given time instant i.e. $m = 0, 1, 2, 3, \ldots$; but we do not pursue it here. However, it is reasonably straightforward to distinguish the condition of the cargo not being lost $(m \ge 1)$ from cargo being lost (m = 0). For the remainder of this article, we analyze results pertaining to the case where the cargo that is being carried by an ensemble of \bar{m} motors is not lost. This means that the cargo remains attached to the microtubule through at least one motor i.e. $m \geq 1$. Based on the proof provided in supplementary material [33] section I, we know that a unique steady state exists for m = 1. In [33] section II it is seen that the value of the probability vector P(n) obtained by propagating $P(n+1) = \mathbf{J}P(n)$ with time, approaches P_{ss} obtained by solving $P_{ss} = \mathbf{J}P_{ss}$. Thus by propagating $P(n) = \mathbf{J}^n P(0)$, we can conveniently obtain an estimate for P_{ss} and also analyze the dynamics of the process of orientation of the motors in the ensemble as time progresses, thus making the long term behavior of the ensemble tractable. Furthermore, in [33] section III we use the model to compute important biological quantities governing intracellular traffic, such as average cargo velocity and run-length. Here, we show that an instantiation for a case of two and three-motor ensembles of Kinesin-I vields quantitative and qualitative outcomes that are in good agreement with existing studies. The concurrence between results obtained using the analytic model and existing literature justifies the usage of the semi-analytic framework to arrive at conclusions about the steady state dynamics of the ensemble and how it responds to changing external conditions.

The existence and uniqueness of the steady state distribution indicates a degree of robustness in the multimotor cargo transport system. Furthermore, the conditional steady state distribution P_{ss} is independent of the initial distribution P(0) at the time $t_0 = 0$, indicating that no matter how the motors are oriented prior to the initiation of the cargo transport, they prefer to align themselves according to a fixed distribution that is dependent on external conditions. In the next sections, we utilize the semi-analytic model to quantify the effect of external conditions on the behavior of the multiple motors, which we observe is captured by the steady state P_{ss} . In particular, we analyze the effect of varying ATP concentration and load forces on transport of cargo by multi-motor ensembles.

IV. EFFECT OF ATP CONCENTRATION:

We begin by analyzing the impact of changing ATP concentrations on the steady state probability distribution function (pdf) of the relative configurations for two and three-motor ensembles, at a constant load force. Note that in the relative state space model (section III), we have enforced the condition that the last motor remains attached to the microtubule. We define the finite state space as $S = \{\sigma_i\}, i \in [1, n]$ i.e. $S = \{\sigma_1, \dots, \sigma_n\}$. Here, i is the 'Relative Configuration Index'. Note that - in all the pdfs shown in Fig.2 - 6, we have included the relative configuration ϕ (which represents the zero motor attached condition with relative configuration index 1 i.e. σ_1) for the sake of completeness. However, since we analyze the conditional pdfs with the condition that a single motor remain attached to the microtubule, the probability $P_{ss}(\sigma_1) = P_{ss}(\phi) = 0.$

Fig. 2 (a-d) shows the impact of ATP concentration on two and three motor ensembles. For the two and three motor configurations, we observe that the pdf is impacted by changing ATP concentrations. An observation of Fig. 2 (a) and (b) would indicate that, the probability of the relative configuration $\sigma_2 = M$ reduces with reducing ATP concentration. To further investigate this, we analyzed the probability of 1 motor being attached to the microtubule (denoted by $P(\sigma_2)$) and the probability of more than 1 motor being attached to the microtubule (equal to $1 - P(\sigma_2)$) over multiple ATP concentrations, as shown in Fig. 2 (b) and (d). For both two and three motor ensembles, with reducing ATP concentration, we observe a reduction in their respective $P(\sigma_2)$ and an increase in $1 - P(\sigma_2)$. Therefore, it can be said that with reducing ATP concentration, motors are less likely to adapt a single motor configuration (i.e. $\sigma_2 = M$) and more likely to adapt multi motor configurations.

Let us examine this by tracing the impact of ATP concentration on single motor transition rates, based on the single motor model for Kinesin-I utilized in this article (see appendix). We observe that reduction in the ATP concentration reduces the stepping rate, which in turn impacts the detachment rate of the single motor. The motor reattachment rate is assumed to be independent of the ATP concentration. Thus, reducing ATP concentration would reduce the motor detachment rates, but leave the reattachment rates unchanged. The combined impact of this is that configurations with more than one motors attached to the microtubule are less likely to undergo detachment events and more lilely to remain in configurations where multiple motors remain attached to the microtubule. Thus, as evidenced in Fig. 2 (b) and (d), reduction in ATP concentration leads to an increase in the probaility of multiple motors remaining attached to the microtubule.

Impact : In a multi-motor ensemble, a higher probability of multi-motor configurations would indicate an increased contribution of the other motors in the ensemble. This would lead to an increased participation of 2^{nd} motor, 3^{rd} motor, and so on in the overall transport of the cargo. The impact of increased participation of other motors on overall transport can be seen in ([33] section IV) where, with reducing ATP concentrations, the average velocity for multi-motor ensembles reduces but the runlength increases. The increase in runlength can be attributed to the fact that, even though the velocity has diminished with reducing ATP concentration, the probability of more than one motor remaining attached to the microtubule has increased. Here, the cargo has a higher probability of remaining engaged to the microtubule. This enables the second motor (and third motor for three motor ensemble) to contribute to the cargo motion, allowing for a higher probability of the cargo being linked to the microtubule during the course of cargo travel. It enhances the overall distance covered by the multi-motor ensemble and corroborates experimental observations such as [27], while providing an explanation based on steady state probability distributions of the multi-motor ensembles. Our analysis predicts that for multi-motor ensembles, the probability of cargo remaining attached through more than one motor increases with reduced ATP concentrations contributing to increased cargo run-length.

V. EFFECT OF LOAD FORCE

We further analyze the impact of varying load forces on the steady state probabilities of relative configurations of two and three motor ensembles, as shown in Fig. 3-6 . It is seen that at very small values of load forces a significant majority of configurations have low probabilities with little variation. For e.g. in Fig. 3 (a) the probabilities of two motor configurations show less variation. Similar observations can be made for two and three motor configurations in Fig. 4 (a) and (b). No one relative arrangement is particularly favored, with the variation in probabilities being very gradual. This indicates that the motors do not prefer any particular relative configuration at these values of load forces. An intuitive explaination is that at such low loads, since equal or unequal load sharing cause insignificant variations in the load forces balanced by each motor in the ensemble, there is no advantage to adhere to a specific orientation. Thus in these regimes motors tend to spread out more evenly while transporting the common cargo.

However, as the load force is increased, certain configurations start to become more and more probable. Con-

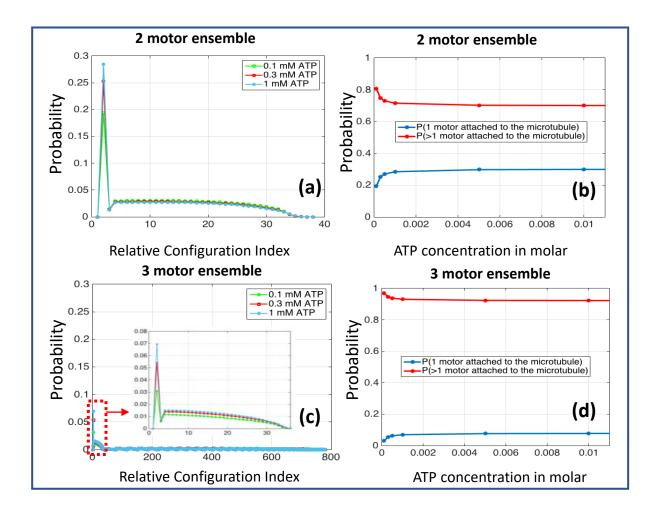


FIG. 2. (a) Variation of probability distribution function with ATP concentration $(F_{load} = 0.2pN)$ for a 2-motor ensemble. The finite state space is defined as $S = \{\sigma_i\}, i \in [1, n] = \{\sigma_1, \ldots, \sigma_n\}$. Here, we denote *i* as the 'Relative Configuration Index' which is represented on the x-axis. (b) represents the probability of 1-motor attached and more than 1-motor attached, corresponding to the ATP variation investigated in (a). (c) denotes the variation of probability distribution function with ATP concentration $(F_{load} = 0.2pN)$ for a 3-motor ensemble. (d) represents the probability of 1-motor attached and more than 1-motor attached, corresponding to the ATP variation investigated in (c).

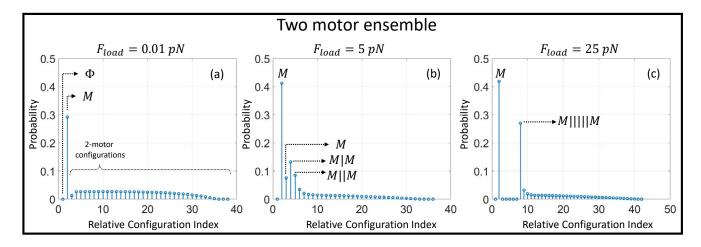


FIG. 3. Variation of steady state probability distribution P_{ss} for a two-motor ensemble with load force (a) $F_{load} = 0.01 \ pN$ (b) $F_{load} = 5 \ pN$ (c) $F_{load} = 25 \ pN$. For a relative configuration σ_i , we denote 'i' as the 'Relative Configuration Index'. The relative configurations $\sigma_1 = \phi$, $\sigma_2 = M$, and $\sigma_3, \sigma_4, \ldots$ all represent two-motor configurations.

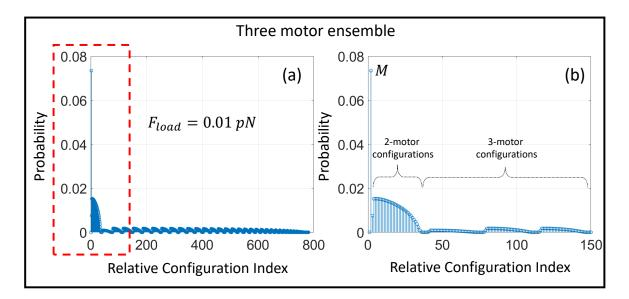


FIG. 4. (a) Steady state probability distribution P_{ss} for a three-motor ensemble at low load force $F_{load} = 0.01pN$. For a relative configuration σ_i , we denote 'i' as the 'Relative Configuration Index'. The relative configurations $\sigma_1 = \phi$, $\sigma_2 = M$, $\sigma_3 - \sigma_{41}$ represent two-motor configurations, and $\sigma_{42}, \sigma_{43}, \ldots$ all represent three-motor configurations. (b) shows the zoomed in plot for i = 1 to 150.

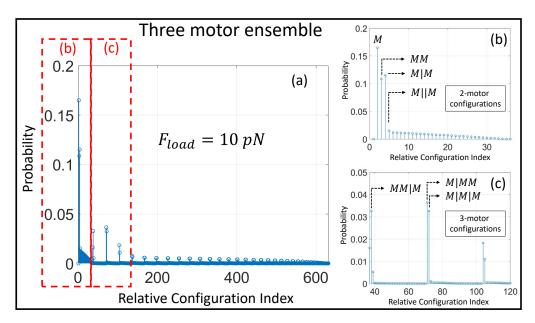


FIG. 5. (a)Steady state probability distribution P_{ss} for a three-motor ensemble at mid load force $F_{load} = 10pN$. For a relative configuration σ_i , we denote 'i' as the 'Relative Configuration Index'. The relative configurations $\sigma_1 = \phi$, $\sigma_2 = M$, $\sigma_3 - \sigma_{36}$ represent two-motor configurations, and $\sigma_{37}, \sigma_{38}, \ldots$ all represent three-motor configurations.(b) shows the zoomed in plot for i = 1 to 36 and i.e. 1 and 2-motor configurations (c) shows the zoomed in plot for i = 7 to 120 i.e. 3-motor configurations.

sider a two-motor ensemble under $F_{load} = 5pN$, where the steady state distribution for all the configurations is shown in Fig. 3 (b). As compared to 3 (a), it appears that the probabilities of certain configurations are noticably greater than the rest of the configurations. In particular, among the two-motor configurations the most probable configuration is M|M (followed closely by M||Mand MM) and is noticably likelier than the rest of the two-motor configurations. (Together, these three configurations make up about 50% of the two-motor configurations). For a two-motor ensemble under $F_{load} = 5pN$, the maximum distance between the vanguard and rearguard motor, S_{max} , is 34 microtubule locations. We observe that in the most probable two-motor configuration M|M, the distance between vanguard and rearguard motor is one microtubule location. This is signifi-

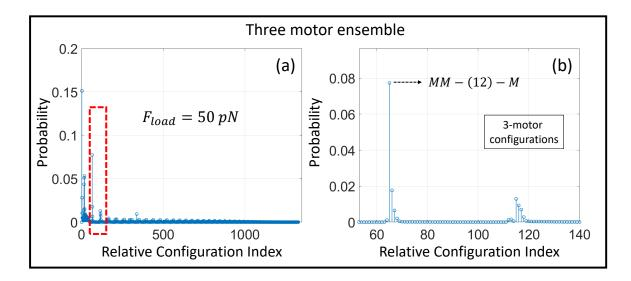


FIG. 6. (a) Steady state probability distribution P_{ss} for a three-motor ensemble at high load force $F_{load} = 50pN$. For a relative configuration σ_i , we denote 'i' as the 'Relative Configuration Index'. The relative configurations $\sigma_1 = \phi$, $\sigma_2 = M$, $\sigma_3 - \sigma_{52}$ represent two-motor configurations, and $\sigma_{53}, \sigma_{54}, \ldots$ all represent three-motor configurations. (b) shows the zoomed in plot for the red-colored section outlined in (a) i.e. i = 53 to 140 for the 3-motor configurations.

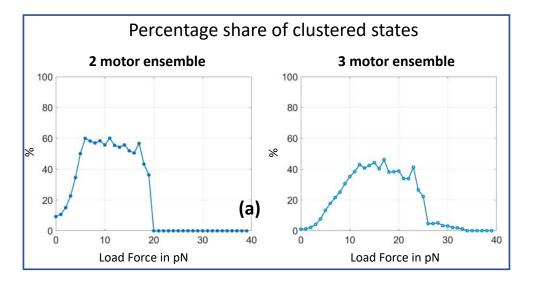


FIG. 7. Percent share of probability of 'clustered states' among the probability of remaining states in the steady state distribution P_{ss} , with varying load force F_{load} for (a) 2-motor ensembles and (b) 3-motor ensembles.

cantly lower than the maximum distance S_{max} , which is 34 microtubule locations in this case. Similarly, consider a three-motor ensemble under $F_{load} = 10pN$ (Fig. 5). We observe that among the three-motor configurations shown in Fig. 5(c), the three most probable configurations are M|MM, MM|M and M|M|M (in the decending order of probabilities). Together, these three configurations account for about 25.35% of the three-motor configurations. Here, the maximum distance between the vanguard and rearguard motor, S_{max} , is 34 microtubule locations. Here as well, the most probable configuration of M|MM has the distance between vanguard and rearguard motor of one microtubule location, which is significantly lower than the maximum possible distance of 34 microtubule locations. We thus notice a common attribute - as the load force is increased, ensembles prefer to arrange themselves in configurations where the vanguard and rearguard motors are separated by a distance significantly lesser than the maximum separation possible. Note that, among the two-motor configurations of the three-motor ensemble shown in Fig. 5(b), the three most probable configurations are M|M, MM and M||M (in the decending order of probabilities). Together, these three configurations account for about 55.12% of the two-motor configurations.

To further analyze this observation, we introduce

the notion of *extent* and *clustered states*. In a given configuration, let the term *extent* indicate the distance between the vanguard and rearguard motor. A *clustered* state is defined as a relative configuration where the extent is bounded by two microtubule locations. By this definition, the clustered states in a two-motor ensemble are MM, M|M, M||M and in a three-motor ensemble are MMM, MM|M, MM||M, M|MM, M||MM, M|M|M.We use this definition to track the behavior of clustered states as the load force is steadily increased from a low to high value. Fig. 7(a) shows the variation of the percentage share of two-motor clustered states out of all the possible two-motor configurations, with changing load force. It is seen that among the states with twomotor configurations, a higher load force typically leads to the clustered states claiming a higher share of the probability thereby also making them more probable.

A. Why is clustering preferred with increasing load force F_{load} ?

One way to examine this behavior is to trace the impact of load force on the rates of transition between the various configurations of a two-motor ensemble, based on the basic properties of the single motor model. The single motor model for Kinesin-I utilized in this article assumes a probability of reattachment which is independent of the load force (see appendix). This leaves stepping and detachment as the two rates that are dependent upon load force. Let us consider an example of a two-motor ensemble under $F_{load} = 5pN$, (Fig. 3 (b)). At any time instant during the journey of the cargo and ensemble from source to destination, the motor configuration would either be a one-motor configuration (M) or one of the 34 two-motor configurations. From an initial state as a two-motor configuration, there is always a finite probability of one of the two motors detaching from the microtubule, leading to the one-motor configuration M. Thus, we can assume an initial state of the ensemble as M. Here, the other floating motor can reattach to any location within l_0 distance of the cargo and lead to a two-motor configuration. Once in a two-motor configuration, the remaining possibilities are that one of the two motors could detach or take a step. (1) If detachment occurs, the ensemble reverts back to the initial state M after which there is a finite probability of it coming back to a two-motor configuration through reattachment. Irrespective if the magnitude of the load force, after every detachment event there is a finite probability of the ensemble returning to a two-motor configuration due to the load-force independent nature of reattachment. (2) If stepping occurrs, then one of the following is possible - either the vanguard motor takes a step or rearguard motor takes a step. When the vanguard motor takes a step, the extent increases whereas when the rearguard motor takes a step, the extent decreases. In any configuration where the vanguard and rearguard motors are separated by one or more than

one location (e.g. $M|M, M||M, \ldots, M - (34) - M$) and the cargo is under a finite load force, the extension of the vanguard motor linkage is always greater than that of the rearguard motor linkage. Consequently, vanguard motor is subjected to a higher load force than the rearguard motor. In these configurations, the probability of the rearguard motor taking a step is always higher than that of the vanguard motor taking a step (in fact, this disparity in stepping probability is higher for configurations with larger extent). Thus, stepping transitions between two-motor configurations are more likely to reduce the extent than to increase the extent. Therefore, over time, the two-motor ensembles would tend to have lower extent than a higher extent. This is what we observe in the 7(a), where with higher load force the two-motor configurations with smaller extent (i.e. the clustered states) appear to be more probable among the set of all twomotor configurations. An examination of the impact of load force on of the percentage share of clustered states for three-motor configurations, shown in Fig. 7(b), indicates similar trends.

Impact : With increasing load force on a multi-motor ensemble, relative configurations with small extents are preferred when multi-motor ensembles carry cargoes subjected to increasing load forces. The individual motors in such configurations have less variation in the magnitudes of their linkage extensions. Since the force on a single motor is directly proportional to the linkage extension, this leads to less variation in the load force exerted on the motors through the linkages. Thus, the load force on the cargo is shared more equally than in other configurations where the motors are farther apart and not clustered together. Since a lower force on a single motor leads to a higher probability of the motor taking a forward step (as long as the force is less than the stalling force F_S , see Appendix), ensembles in the prefered configurations have a higher probability of taking a forward step than in configurations with larger extent. An interesting possible consequence of such a configuration is that it allows for higher probability of cargo propagation.

As the load force is increased on the multi-motor ensembles, the preference for configurations with lesser extent does not always keep increasing with load force. This is evidenced by the trends seen in Fig. 7(a) and (b). Indeed, it is seen that above a certain value of load force, there is an abrupt departure from a preference to clustering of motors. For example, when a two-motor ensemble is subjected to a $F_{load} = 25pN$ (Fig. 3(c)), the most probable two-motor configuration is M || || |M, with a 46.5% share of the probability among all the 40 twomotor configurations. When a three-motor ensemble is subjected to a $F_{load} = 50pN$ (Fig. 6), the most probable three-motor configuration is MM - (11) - M, with a 18.5% share of the probability among all the 1275 threemotor configurations. An analysis of the load sharing in these configurations reveals non-intuitive insights.

To understand how these specific prefered configurations emerge at high load forces, we first evaluate the forces exerted on each of the motors under the high load forces. In the two motor case with $F_{load} = 25pN$, the rearguard motor in the configuration M|||||M handles 6.1pN while the vanguard handles rest of the 18.9pN load force. For three motor ensemble with $F_{load} = 50pN$, the rearguard motors in the configuration of MM - (11) - Meach handle 7.3pN of the load force while the vanguard handles the rest 35.4pN force. We notice a common attribute - the rearguard motor is subjected to a load force in the vicinity of its stalling force $F_S = 6pN$ while the vanguard motor is loaded way beyond the stalling force.

B. Why is clustering abandoned at very high values of load force F_{load} ?

We again resort to using the basic properties of the single motor model to examine how such preferences emerge. as was utilized previously to explain the emergence of clustered states. Consider the example of two-motor ensemble subjected to a $F_{load} = 25pN$ (Fig. 3(c)). At any time instant during the journey of the cargo and ensemble towards its destination, the motor configuration would either be a one-motor configuration (M) or one of the 40 two-motor configurations. Again, without loss of generality we can assume that the initial state of the ensemble is M. Here, the lone motor M balances the $F_{load} = 25pN$ which is significantly higher than its stalling force $F_S = 6pN$ and is thus stalled. From this initial condition, the only possibility is that the other floating motor reattaches to any location within l_0 distance of the cargo and leads to a two-motor configuration. Immediately after motor reattachment, since the linkage of the reattached motor is not stretched beyond l_0 , the reattached motor bears no load force and becomes the rearguard motor. The vanguard motor still balances the $F_{load} = 25pN$ and remains stalled while the rearguard motor is the only motor capable of taking a forward step. Once the ensemble is in such a two-motor configuration, the remaining possibilities are that either of the motors can detach or the rearguard motor can take a step forward. (1) If either motor detaches from the microtubule, the ensemble reverts back to the initial state M after which there is a finite probability that it can return back to a two-motor configuration through reattachment. (2) If the rearguard motor takes a step, the extent of the configuration reduces. With every step of the rearguard motor, its linkage keeps extending further, thereby the force it balances also keeps increasing proportionally. Therefore, it begins to handle more and more of the load force, easing the burden on the vanguard motor which was initially balancing the entirety of the $F_{load} = 25pN$. However, since the vanguard cannot step until the force it handles reduces from 25pN to a value below the stalling force of 6pN, the stepping of the rearguard motor is the only stepping event possible. The rearguard motor keeps stepping forward until it cannot take a forward step i.e. the force on the rearguard motor equals or just exceeds the stalling force of 6pN (the rearguard motor may not come to a halt in a configuration where it balances exactly 6pN for load force, due to the discretization of the microtubule in dimers of finite 8nm length). Therefore, the most likely two-motor configuration for a two-motor ensemble under $F_{load} = 25pN$ is M|||||M (Fig. 3(c)), where the rearguard motor is at or just beyond stalling condition and the vanguard motor handles the rest of the F_{load} . Similar explanation holds for the three-motor ensemble subjected to a $F_{load} = 50pN$ (Fig. 6), with the most probable threemotor configuration being MM - (11) - M. This also explains the abrupt drop in the percentage share of clustered states in Fig. 7(a) and (b) above load forces of a certain value. At these high values of load forces, the most likely configuration has an extent more than two microtubule locations (which is how we have defined *clustered states*) and the vanguard and rearguard motors are stalled. Thus, the rearguard motor is incapable of taking a step and reducing the extent any further, making the clustered states improbable and leading to an abrupt drop in their percentage share.

Impact : At high load forces the preferred configuration of motors in a multi-motor ensemble has a single motor in the vanguard position with all the rest of the motors being rearguard motors. The extent of the prefered configuration is such that the rearguard motors are loaded at or just beyond their stall force F_s and the vanguard motor bears the remaining load, whose value is more than F_s . Such an orientation can possibly offer unique advantages while dealing with high load forces. Circumstances of cargo being subjected to high load force relate to infrequent yet possibly debilitating phenomenon inside the cells; such as an unanticipated obstacle along the cargo travel path or an encounter with an oppositely directed cargo. Occurrences of such nature are most likely sudden events that do not lead to a progressive loading of the load force on the cargo, but an unexpected spike in F_{load} . Based on our analysis, the preferred orientation is such that as few motors as possible (i.e. a single vanguard motor) are loaded beyond the stall force. In such an arrangement, once the transient loading event goes away and F_{load} starts to subside, it would take little reduction in F_{load} to reduce the force on each of the rearguard motors to fall below F_S . Thereby, this enabling the rearguard motors to take a forward step and propel the cargo forward (since force on each motor now falls below F_s). The preferred configuration offers the maximum number of motors that can be mobilized by the least reduction in F_{load} , while keeping the load force on the one vanguard motor as low as possible. In contrast, for configurations where the rearguard and vanguard motors are closer (like a clustered configuration preferred for lower F_{load}), the non-vanguard motors would be taking a load higher than F_s and there would be less number of motors loaded *just above* their stall force. Thus a larger reduction of load force would be necessary to enable the same numbers of motors to be able to step forward, as in

the previous configuration. Another possible advantage is that, for the same reduction in F_{load} , the preferred orientation enables the maximum number of motors (i.e. all but one vanguard) to be able to walk while maintaining the load force on the vanguard motor as low as possible. Thus, this orientation ensures that the least amount of reduction in the high load force is needed to enable the resumption of motor motion and forward propagation of cargo towards the destination.

VI. CONCLUSIONS

Using a semi-analytic Markov model to analyze intracellular cargo transport by teams of finite motors, we prove that the motors orient themselves according to unique steady state distributions irrespective of the initial orientation. It demonstrates the robustness of the intracellular transport mechanism. Analyzing how the distribution is impacted by external factors reveals interesting coordination mechanisms. For a team of multiple Kinesin-I motors at reduced ATP concentrations, higher number of motors prefer to remain attached to the microtubule during the course of cargo transport. This contributes to enhanced ensemble run-length despite despite reduced velocitiy. Furthermore, an increase in hindering load force on the cargo is tackled by the motors 'clustering' together. However, at very high load forces the motors abandon clustering and adopt configurations that prefer anchoring the cargo and immediate cargo translocation once the large loading event has subsided. Our approach provides unique insights into the team behaviors of molecular motors, with the analytical approach suitable to study transport mechanisms adapted by teams of other motors, such as dynein, myosin or even heterologous ensembles.

VII. APPENDIX

Probability Rates for Kinesin

The results obtained in this article and the supplementary material correspond to an instantiation of the semianalytic methodology for the motor protein Kinesin-I. The external inputs for the method are a triplet of probabilities - probability of stepping, detachment and reattachment. The probability rates are determined based on existing studies [8, 20, 29, 34].

Notations

- X_C mean position of the cargo
- k_{on} Rate constant for the binding of an ATP molecule by the Kinesin head

- k_{off} Rate constant for the unbinding of an ATP molecule from the Kinesin head
- ATP Adenosine Triphosphate
- ADP Adenosine Diphosphate
- $\bullet \ \mathcal{M}$ Motor
- k_{cat} Rate constant for ATP hydrolysis
- k_m Michaelis-Menten constant () given by $k_m = \frac{k_{cat} + k_{off}}{k_{on}}$)
- P_S Probability of motor stepping
- η Efficiency with which a free motor head binds to a location on the microtubule
- $\bullet~F$ Force exerted on the motor by the cargo
- $k_{0,off}$ Backwards reaction rate of hydrolysis under no force condition i.e. F = 0
- K_b Boltzmann's constant
- $\bullet~T$ Absolute temperature
- F_S Stalling force of the motor
- *L* Processivity of the motor i.e. the average distance traveled by the motor before it's detachment from the microtubule
- d Average stepping length of a motor
- P_D Probability of detachment of the motor from the microtubule
- d_l, δ_l, A, B Experimentally determined parameters from [6, 35].
- σ_{th} variance of the cargo position at steady state, used to incorporate the effect of thermal fluctuations on the cargo position.

A. Probability of Stepping, per second

The Kinesin-I motor protein takes a forward step on the microtubule by hydrolyzing a molecule of ATP [1] in the following manner:

$$\mathcal{M} + ATP \stackrel{k_{on}}{\underset{k_{off}}{\rightleftharpoons}} \mathcal{M} ATP \xrightarrow{k_{cat}} \mathcal{M} + ADP + p_i + \Delta e,$$

where Δe is the energy released from the ATP hydrolysis reaction. In [36] the probability rate of stepping P_S is obtained based on the ATP hydrolysis rate predicted using the Michaelis-Menten dynamics. Here, a free motor head binds to a location on the microtubule with an efficiency η . P_S is expressed as,

$$P_S = \frac{k_{cat}[ATP]}{[ATP] + k_m}\eta,\tag{5}$$

where $k_m = \frac{k_{cat} + k_{off}}{k_{on}}$.

In [6], the force F exerted on the motor by the cargo is assumed to impact the motor dynamics by altering the efficiency η as,

$$\eta(F) = \begin{cases} 1 & \text{if } F = 0, \\ 1 - \left(\frac{F}{F_s}\right)^2 & \text{if } 0 < F < F_s, \\ 0 & \text{otherwise.} \end{cases}$$
(6)

In [6], it is further assumed that the kinetics of the ATP hydrolysis are also impacted by the force F by affecting k_{off} as,

$$k_{off}(F) = k_{0,off} e^{\frac{Fd_l}{K_b T}},$$

Here, $k_{0,off}$ is the backward reaction rate of hydrolysis when F = 0, T is the absolute temperature, K_b is the Boltzmann constant and δ_l is a parameter determined experimentally. Incorporating the impact of all the above variables, the probability rate of stepping for Kinesin-I motor under a constant force F is given by,

$$P_S(F) = \frac{k_{cat}[ATP]}{[ATP] + \frac{k_{cat} + k_{off}(F)}{k_{on}}}\eta(F).$$
 (7)

If we assume that the cargo position follows a truncated Gaussian distribution with the probability density, for $|X| < 3\sigma_{th}$,

$$\Phi(X) = \frac{e^{-\frac{X^2}{2\sigma_{th}^2}}}{2\int_0^{3\sigma_{th}} e^{-\frac{X^2}{2\sigma_{th}^2}} dX},$$
(8)

the transition rate of stepping can be determined by averaging over the position of the cargo as

$$\lambda(Z^{step}, Z) = z_i \int_{X_C(Z) - 3\sigma_{th}}^{X_C(Z) + 3\sigma_{th}} P_S(F(X - a_i))$$

$$\Phi(X - X_C(Z)) dX$$
(9)

where Z^{step} is the absolute configuration obtained after z_i motors at the i^{th} location in Z take a forward step and a_i is the position of the i^{th} location. Here, the transition rate is proportional to the numbers of motors at the location.

B. Probability of Detachment, per second

Kinesin motors are known to take a certain number of steps on the microtubule during their ATP fuled movement before disengaging from the microtubule. The The *processivity* (\mathcal{L}) denotes the average distance moved by the motor before it's detachment from the microtubule. Using [35], the processivity \mathcal{L} is given by,

$$\mathcal{L} = \frac{d[ATP]Ae^{-F\delta_l/K_bT}}{[ATP] + B(1 + Ae^{-F\delta_l/K_bT})},$$

Here, the parameters A, B and δ_l are determined experimentally. Since processivity denotes the average distance traversed by the motor before it's detachment from the microtubule, we can provide a relation between the probability rate of stepping P_S and detachment P_D as

$$\frac{P_S(F)}{P_D(F)} = \frac{\mathcal{L}}{d}.$$
(10)

So long as the motor is not stalled (i.e. $F < F_s$), the probability rate of detachment $P_D(F)$ is given by,

$$P_D(F) = \frac{[ATP] + B(1 + Ae^{-F\delta_l/K_bT})}{[ATP]Ae^{-F\delta_l/K_bT}} P_S(F).$$
(11)

If the force on the motor equals or exceeds its stalling force (i.e. $F \ge F_s$), a constant detachment rate is assumedbased on [6] as,

$$P_D(F) = P_{back} = 2/sec.$$

Similar to the description in equation (9) the transition rate for detachment event can be described as,

$$\lambda(Z^{det}, Z) = z_i \int_{X_C(Z) - 3\sigma_{th}}^{X_C(Z) + 3\sigma_{th}} P_D(F(X - a_i))$$

$$\Phi(X - X_C(Z))dX$$
(12)

where Z^{det} is the absolute configuration obtained after z_i motors at the i^{th} location in Z detach from the microtubule and a_i is the position of the i^{th} location.

C. Probability of Attachment, per second

It was found experimentally in [37, 38] that the probability of attachment of the kinesin motor to the microtubule is $P_A \approx 5/sec$. In the model, we assume that a motor linked to the cargo can attach to all the locations on the microtubule that are accessible without stretching it's linkage. All of these locations are assumed to be equally likely.

Numerical parameters for Kinesin: The numerical parameters considered in this article for the Kinesin-I motor are similar to the ones used in [6], which are themselves adopted from experimentally and emperically backed studies. Specifically $k_{on} = 2.10^6 M^{-1}s^{-1}$, $k_{off} = 55 s^{-1}$, $k_{cat} = 105 s^{-1}$, $F_s = 6 pN$, d = 8 nm, $d_l = 1.6 nm$, $\delta_l = 1.3 nm$, A = 107, $B = 0.029 \mu M$, [ATP] = 2 mM, T = 300K and $K_{el} = 0.32 pN/nm$.

- [1] M. J. Schnitzer and S. M. Block, Nature **388**, 386 (1997).
- [2] C. Kural, H. Kim, S. Syed, G. Goshima, V. I. Gelfand, and P. R. Selvin, Science **308**, 1469 (2005).
- [3] C. Leduc, F. Ruhnow, J. Howard, and S. Diez, Proceedings of the National Academy of Sciences 104, 10847 (2007).
- [4] D. K. Jamison, J. W. Driver, and M. R. Diehl, Journal of Biological Chemistry 287, 3357 (2012).
- [5] A. Rai, R. Shrivastava, D. Vang, M. Ritt, F. Sadler, S. Bhaban, M. Salapaka, and S. Sivaramakrishnan, Journal of Biological Chemistry 298 (2022).
- [6] A. Kunwar, M. Vershinin, J. Xu, and S. P. Gross, Current biology 18, 1173 (2008).
- [7] M. J. Müller, S. Klumpp, and R. Lipowsky, Biophysical journal 98, 2610 (2010).
- [8] A. Kunwar and A. Mogilner, Physical biology 7, 016012 (2010).
- [9] F. Berger, C. Keller, S. Klumpp, and R. Lipowsky, Physical review letters 108, 208101 (2012).
- [10] J. W. Driver, A. R. Rogers, D. K. Jamison, R. K. Das, A. B. Kolomeisky, and M. R. Diehl, Physical Chemistry Chemical Physics 12, 10398 (2010).
- [11] S. Klumpp and R. Lipowsky, Proceedings of the National Academy of Sciences of the United States of America 102, 17284 (2005).
- [12] A. D. Mehta, M. Rief, J. A. Spudich, D. A. Smith, and R. M. Simmons, Science 283, 1689 (1999).
- [13] S. Niekamp, N. Stuurman, N. Zhang, and R. D. Vale, Proceedings of the National Academy of Sciences 118, e2101391118 (2021).
- [14] R. Shrivastava, A. Rai, M. Salapaka, and S. Sivaramakrishnan, Biochemistry 58, 4721 (2019).
- [15] R. Shrivastava, S. Sivaramakrishnan, and M. V. Salapaka, Biophysical Journal **121**, 402a (2022).
- [16] K. Visscher and S. M. Block, in *Methods in enzymology*, Vol. 298 (Elsevier, 1998) pp. 460–489.
- [17] R. Mallik and S. P. Gross, Current Biology 19, R416 (2009).
- [18] S. Bhaban, S. Talukdar, M. Li, T. Hays, P. Seiler, and M. Salapaka, IEEE/ASME Transactions on Mechatronics 23, 1532 (2018).
- [19] S. Roychowdhury, S. Bhaban, S. Salapaka, and M. Salapaka, in American Control Conference (ACC), 2013 (IEEE, 2013) pp. 1525–1530.

- [20] S. Klumpp, C. Keller, F. Berger, and R. Lipowsky, in Multiscale Modeling in Biomechanics and Mechanobiology (Springer, 2015) pp. 27–61.
- [21] F. Posta, M. R. D'Orsogna, and T. Chou, Physical Chemistry Chemical Physics 11, 4851 (2009).
- [22] S. Bhaban, D. Materassi, M. Li, T. Hays, and M. Salapaka, PLoS computational biology 12, e1005152 (2016).
- [23] S. Talukdar, S. Bhaban, D. Materassi, and M. Salapaka, in 2016 IEEE 55th Conference on Decision and Control (CDC) (IEEE, 2016) pp. 3356–3362.
- [24] R. Shrivastava, S. Bhaban, S. Rajaganapathy, M. Li, T. Hays, and M. Salapaka, in *MOLECULAR BIOLOGY OF THE CELL*, Vol. 29 (AMER SOC CELL BIOLOGY 8120 WOODMONT AVE, STE 750, BETHESDA, MD 20814-2755 USA, 2018) pp. 109–110.
- [25] R. Shrivastava, S. Bhaban, J. Melbourne, S. Rajaganapathy, and M. Salapaka, in *APS March Meeting Abstracts*, Vol. 2019 (2019) pp. R64–006.
- [26] D. Materassi, S. Roychowdhury, T. Hays, and M. Salapaka, BMC biophysics 6, 14 (2013).
- [27] J. Xu, Z. Shu, S. J. King, and S. P. Gross, Traffic 13, 1198 (2012).
- [28] X. Pan, G. Ou, G. Civelekoglu-Scholey, O. E. Blacque, N. F. Endres, L. Tao, A. Mogilner, M. R. Leroux, R. D. Vale, and J. M. Scholey, The Journal of cell biology **174**, 1035 (2006).
- [29] K. Svoboda and S. M. Block, Cell 77, 773 (1994).
- [30] J. L. Doob, Transactions of the American Mathematical Society, 455 (1945).
- [31] D. T. Gillespie, The journal of physical chemistry 81, 2340 (1977).
- [32] C. W. Gardiner et al., Handbook of stochastic methods, Vol. 4 (Springer Berlin, 1985).
- [33] S. material, (2018).
- [34] R. L. DeVille and E. Vanden-Eijnden, Bulletin of mathematical biology 70, 484 (2008).
- [35] M. J. Schnitzer, K. Visscher, and S. M. Block, Nature cell biology 2, 718 (2000).
- [36] E. Meyhöfer and J. Howard, Proceedings of the National Academy of Sciences 92, 574 (1995).
- [37] J. Beeg, S. Klumpp, R. Dimova, R. S. Gracia, E. Unger, and R. Lipowsky, Biophysical journal 94, 532 (2008).
- [38] C. Leduc, O. Campàs, K. B. Zeldovich, A. Roux, P. Jolimaitre, L. Bourel-Bonnet, B. Goud, J.-F. Joanny, P. Bassereau, and J. Prost, Proceedings of the National Academy of Sciences **101**, 17096 (2004).