A complete list of all convex polyhedra made by gluing regular pentagons*

Elena Arseneva † Stefan Langerman ‡ Boris Zolotov † July 6, 2020

Abstract

We give a complete description of all convex polyhedra whose surface can be constructed from several congruent regular pentagons by folding and gluing them edge to edge. Our method of determining the graph structure of the polyhedra from a gluing is of independent interest and can be used in other similar settings.

1 Introduction

Given a collection of 2D polygons, a gluing describes a closed surface by specifying how to glue (a part of) each edge of these polygons onto (a part of) another edge. Alexandrov's uniqueness theorem [1] states that any valid gluing that is homeomorphic to a sphere and that does not yield a total facial angle greater than 2π at any point, corresponds to the surface of a unique convex 3D polyhedron (doubly covered convex polygons are also regarded as polyhedra). Note that the original polygonal pieces might need to be folded to obtain this 3D surface.

Unfortunately, the proof of Alexandrov's theorem is highly non-constructive. The only known approximation algorithm to find the vertices of this polyhedron [8] has (pseudopolynomial) running time really large in n, where n is the total complexity of the gluing. In particular, its running time depends on n as $\tilde{O}(n^{578.5})$, and it also depends on the aspect ratio of the polyhedral metric, the Gaussian curvature at its vertices, and the desired precision of the solution. There is no known exact algorithm for reconstructing the 3D polyhedron, and in fact the coordinates of the vertices of the polyhedron might not even be expressible as a closed formula [7].

Enumerating all possible valid gluings is also not an easy task, as the number of gluings can be exponential even for a single polygon [4]. However one valid gluing can be found in polynomial time using dynamic programming [6, 9]. Complete enumerations of gluings and the resulting polyhedra are only known for very specific cases such as the Latin cross [5] and a single regular convex polygon [6].

^{*}E. A. was supported in part by F.R.S.-FNRS, and by the SNF grant P2TIP2-168563 of the Early PostDoc Mobility program. E. A. and B. Z. are partially supported by the Foundation for the Advancement of Theoretical Physics and Mathematics "BASIS" and by "Native towns", a social investment program of PJSC "Gazprom Neft". S. L. is directeur de recherches du F.R.S.-FNRS.

[†]St. Petersburg State University (SPbU). Emails: e.arseneva@spbu.ru, boris.a.zolotov@yandex.com.

[‡]Université libre de Bruxelles (ULB). Email: stefan.langerman@ulb.ac.be.

The special case when the polygons to be glued together are all identical regular k-gons, and the gluing is edge-to-edge was recently studied by the first two authors of this paper [2]. For k > 6, the only two possibilities are two k-gons glued into a doubly-covered k-gon, or one k-gon folded in half (if k is even). When k = 6, the number of hexagons that can be glued into a convex polyhedron is unbounded. However, for non-flat polyhedra of this type there are at most ten possible graph structures. For six structures out of these ten, the gluings realizing them have been found. For doubly-covered 2D polygons, all the possible polygons and the gluings forming them have been characterized.

In this paper we continue this study by thoroughly considering the case of k=5, i.e., gluing regular pentagons edge to edge. This setting differs substantially from the case of hexagons, since it is not possible to produce a flat vertex by gluing regular pentagons. Therefore both the number of possible graph structures and the number of possible gluings is finite and little enough to study each one of them individually.

We start by enumerating all edge-to-edge gluings of regular pentagons satisfying the conditions of the Alexandrov's Theorem (Section 3). After that we solve the problem of establishing the graph structure of the convex polyhedra corresponding to each such gluing G. Using the existing methods (implementation [10] of the Bobenko-Izmestiev algorithm [3]), we obtain an approximate polyhedron P for gluing G. With the help of a computer program, we generate a certificate that the edges of these approximate polyhedra are present in the sought polyhedra. In particular, we upper bound the discrepancy in vertex coordinates between the unique convex polyhedron corresponding to G a given approximate polyhedron (Theorem 4), which implies a sufficient condition for the polyhedron to have a certain edge (Theorem 5). Our computer program checks this condition automatically. For non-simplicial approximate polyhedra P, to prove that there are no additional edges present in the sought polyhedra, we resort to ad-hoc geometric methods, using symmetry arguments and reconstructing the process of gluing the polyhedron (Section 6).

While the main outcome of this work is the full list of the convex polyhedra that are obtained by gluing regular pentagons edge to edge (Section 4), the methods for obtaining it are of independent interest and may be applied to other problems of the same flavour.

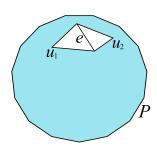
2 Preliminaries and definitions

In this section we review definitions and previous results that are necessary for the rest of this paper. We start with some basic notions.

By a polyhedron we mean a three-dimensional polytope, and, unless stated otherwise, all the polyhedra we are considering are convex. Doubly-covered convex polygon is also regarded as a convex polyhedron. A polyhedron is called *simplicial* if all its faces are triangles.

Consider an edge e of a polyhedron; and let f_1 and f_2 be the two faces of the polyhedron that are incident to e. We call a vertex in f_1 or f_2 opposite to e if it is not incident to e. If f_1 and f_2 are triangles, then there are exactly two vertices opposite to e, see Figure 1.

Definition 1. Let P be a convex polyhedron. The Gaussian curvature at a vertex v of P equals $\left(2\pi - \sum_{j=1}^{t} \alpha_{j}^{v}\right)$, where t is the number of faces of P incident to v, and α_{j}^{v} is the angle at v of the j-th face incident to v.



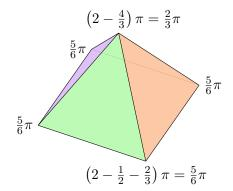


Figure 1: Vertices u_1 and u_2 are opposite to edge e of polyhedron P.

Figure 2: Gaussian curvature of the vertices of a convex pentahedron.

Since P is convex, the Gaussian curvature at each vertex of P is non-negative.

Theorem 1 (Gauss, Bonnet 1848). The total sum of the Gaussian curvature of all vertices of a 3D polyhedron P equals 4π .

For an example, see Figure 2 that shows a convex pentahedron and the values of Gaussian curvature at each of its vertices.

Definition 2. A gluing G is a collection of polygons $T_1 cdots T_n$ equipped with an equivalence relation \sim on their border describing how the polygons should be glued to one another.

Definition 3. The polyhedral metric M of a gluing G is the intrinsic metric of the simplicial complex corresponding to G: the distance between two points of the gluing is the infimum of the lengths of the polygonal lines joining the points such that each vertex of it is within one of the polygons $T_1 \dots T_n$.

We denote the distance between points p, q of G by |pq|.

Definition 4. Gluing G (and the polyhedral metric corresponding to it) is said to satisfy $Alexandrov's \ conditions$ if:

- a) the topological space produced by G is homeomorphic to a sphere, and
- b) the total sum of angles at each of the vertices of G is at most 2π .

Theorem 2 (Alexandrov, 1950, [1]). If a gluing G satisfies Alexandrov's conditions then this gluing corresponds to a unique convex polyhedron $\mathcal{P}(G)$: that is, the polyhedral metric of G and the shortest-path metric of the surface of $\mathcal{P}(G)$ are equivalent.

Correspondence to a polyhedron discribed in this theorem intuitively means that $\mathcal{P}(G)$ can be glued from polygons of G in accordance with relation \sim . Note that polygons of G need not correspond to faces of $\mathcal{P}(G)$.

Recall that a chord of a polygon Q is any segment connecting two points on the border of Q that lies completely inside Q.

Definition 5. For a polyhedron P, a net of P is a gluing $G = (T_1 \dots T_n, \sim)$ of P together with the set of chords of the polygons T_i that do not intersect each other except possibly at endpoints. Those chords represent creases, i.e. lines along which P should be folded from this polygon.

3 Gluing regular pentagons together

In this section, we describe how to enumerate all the edge-to-edge gluings of regular pentagons.

3.1 How many pentagons can we glue and which vertices can we obtain?

Let P be a convex polyhedron obtained by gluing several regular pentagons edge to edge. Vertices of P are clearly vertices of the pentagons. The sum of facial angles around a vertex v of P equals $3\pi/5$ (the interior angle of a regular pentagon) times the number of pentagons glued together at v. Since the Gaussian curvature at v is in $(0, 2\pi)$, the number of pentagons glued at v can be either one, two, or three. This yields the Gaussian curvature at v to be respectively $7\pi/5$, $4\pi/5$, or $\pi/5$.

Note that, as opposed to the case of regular hexagons, it is not possible to produce a vertex of curvature 0 (which would be a flat point on the surface of P) by gluing several pentagons. Therefore all the vertices of the pentagons must correspond to vertices of P.

Proposition 3. Suppose P is a convex polyhedron obtained by gluing edge-to-edge N regular pentagons. Then: (a) P has 2 + 1.5N vertices in total. In particular, N must be even. (b) N is at most 12.

Proof. From the above discussion, the vertices of P can be subdivided into three types according to their Gaussian curvature: (1) the ones of curvature $7\pi/5$, (2) $4\pi/5$, and (3) $\pi/5$. Let us denote the number of vertices type 1, 2 and 3, respectively, as x, y, z. Then we have the following system of two equations:

$$\begin{cases} 7x + 4y + z = 20\\ x + 2y + 3z = 5N \end{cases}$$

The first equation is implied by the Gauss-Bonnet theorem; the second one is obtained by counting the vertices of pentagons, since each polyhedron vertex of type 1, 2 and 3 corresponds to respectively one, two or three pentagon vertices.

- (a) By summing up the equations after multiplying the first one by 0.1 and the second one by 0.3, we obtain that x + y + z = 2 + 1.5N.
- (b) Since x, y, z are non-negative integers, from the first equation we derive that the maximum number of vertices is obtained when x = 0, y = 0, z = 20. This assignment corresponds to N = 12 by the second equation.

3.2 Enumerating all possible gluings.

We used a computer program to list all the non-isomorphic gluings of this type. Our program is a simple modification of the one that enumerates the gluings of hexagons [2]. The gluings are depicted in Figures 3c, 3d, 4d, 4e, 4f, 5d, 5e, 5f.

4 A complete list of all shapes obtained by gluing pentagons

Below is the list of all polyhedra that can be obtained by gluing regular pentagons. For those polyhedra that are simplicial, their graph structure is confirmed by applying

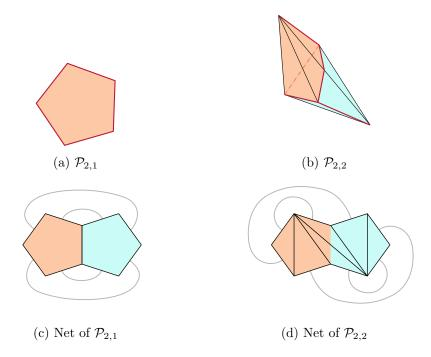


Figure 3: Polyhedra glued from two regular pentagons and their nets. Here and further black lines are creases along which the polyhedron is folded. Dark red lines always denote borders between the polygons of the gluing.

method of Section 5, for the others the proof is geometric and is done in Section 6.

• 2 pentagons:

- doubly-covered regular pentagon, see Figures 3a, 3c.
- simplicial hexahedron with 5 vertices (3 vertices of degree 4, and 2 vertices of degree 3), see Figures 3b, 3d.

• 4 pentagons:

- simplicial dodecahedron with 8 vertices (2 vertices of degree 5 and 6 vertices of degree 4), see Figures 4a, 4d.
- octohedron with 8 vertices (4 vertices of degree 4 and 4 vertices of degree 3) and 4 quadrilateral and 4 triangular faces. It is a truncated biprism, see Figures 4b, 4e.
- hexahedron with 8 vertices each of degree 3 and 6 quadrilateral faces. This is a parallelepiped, see Figures 4c, 4f.

Note that $\mathcal{P}_{4,1}$, $\mathcal{P}_{4,2}$, $\mathcal{P}_{4,3}$ can be glued from a single common polygon by altering the relation \sim .

- 6 pentagons: simplicial decaoctohedron (18-hedron) with 11 vertices (5 vertices of degree 6, 6 vertices of degree 4), see Figures 5a, 5d.
- 8 pentagons: simplicial icositetrahedron (24-hedron) with 14 vertices (2 vertices of degree 6, 12 vertices of degree 5), see Figures 5b, 5e.

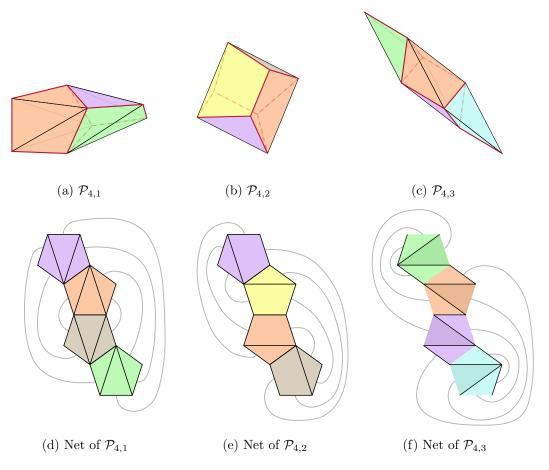


Figure 4: Polyhedra glued from four regular pentagons and their nets.

• 12 pentagons: regular dodecahedron with 20 vertices of degree 3 and 12 pentagonal faces, see Figure 5c, 5f.

We now proceed with a description of how to determine the graph structures of the polyhedra in this list. We separately confirm the presence of the edges (Section 5) and prove that no additional edges are present in the quadrilateral faces of $\mathcal{P}_{4,2}$ and $\mathcal{P}_{4,3}$ (Section 6).

5 An algorithmic method to verify the graph structure of a glued polyhedron

Consider a polyhedral metric M that satisfies the Alexandrov's conditions and thus corresponds to a unique polyhedron \mathcal{P} . Suppose we have a polyhedron P that approximates \mathcal{P} . That is, vertices of P are in one-to-one correspondence with the cone points of M (and thus with the vertices of \mathcal{P}). In this section we show how to check whether the graph structure of \mathcal{P} contains all the edges of P.

We will be using the following notation: v_1, v_2, v_3, \ldots for the vertices of \mathcal{P} ; u_1, u_2, u_3, \ldots for the corresponding vertices of P; V, E, F for the number of vertices, edges and faces of P respectively; \mathcal{D} for the maximum degree of a vertex of P; L for the length of the longest edge of P; $B_r(u)$ for the ball in \mathbb{R}^3 of radius r centered at the point u.

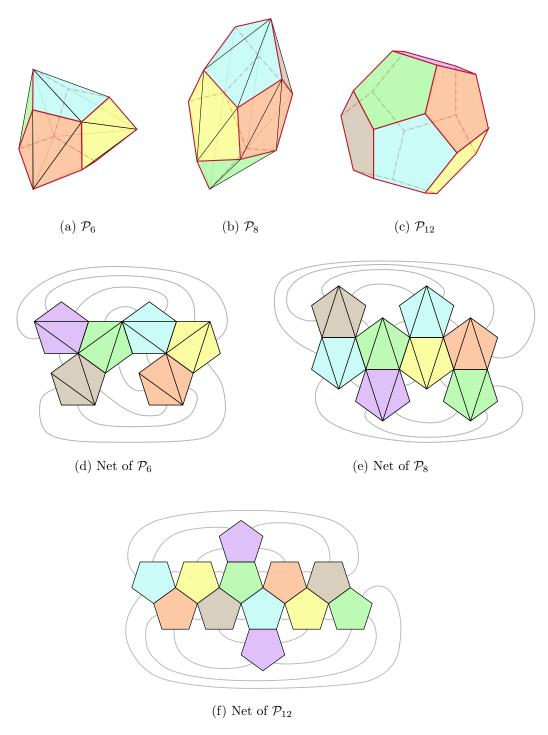


Figure 5: Polyhedra glued from six or more regular pentagons and their nets.

We also know the lengths of edges and distances between vertices of \mathcal{P} since those are lengths of shortest paths between cone points of metric M. Let the discrepancy of an edge $u_i u_j$ of P be the absolute value of the difference between the length of that edge and the distance between the corresponding vertices v_i and v_j of \mathcal{P} . Let maximum edge discrepancy μ of P be the maximum discrepancy for all edges of P.

Similarly, for any facial angle $u_j u_i u_k$ of P, let discrepancy of this angle be the absolute value of the difference between the values of $u_j u_i u_k$ and of the angle between the corresponding shortest paths in \mathcal{P} ; let the maximum angle discrepancy γ of P be the maximum discrepancy for all the facial angles of P.

We base our check on the following theorem.

Theorem 4. Suppose μ is the maximum edge discrepancy between P and P, γ is the maximum angle discrepancy between P and P, D is the maximum degree of a vertex of P. If $D\gamma < \pi/2$, then each vertex of P lies within an r-ball centered at the corresponding vertex of P, where

$$r = E^2 \cdot L \cdot 2\sin(\mathcal{D}\gamma/2) + E\mu. \tag{1}$$

We defer its proof to the Section 5.1, and for now we focus on describing our check, using the theorem as a black box.

Let $u_i u_j$ be an edge of P and let u_a , u_b be the two vertices of P opposite to the edge $u_i u_j$ (see Figure 1). We want to check that there does not exist a plane intersecting all four r-balls centered at u_i , u_j , u_a , u_b respectively.

Assume without loss of generality that the plane passing through u_a , u_i , u_j is not vertical and that P lies below that plane (otherwise apply a rigid transformation to P so that it becomes true). Note that we always can do this since P is convex.

Consider three planes Π_1 , Π_2 , Π_3 tangent to $B_r(u_i)$, $B_r(u_i)$, $B_r(u_a)$ such that:

- Π_1 is below $B_r(u_i)$, $B_r(u_i)$ and above $B_r(u_a)$,
- Π_2 is below $B_r(u_i)$ and above $B_r(u_j)$, $B_r(u_a)$,
- Π_3 is below $B_r(u_i)$ and above $B_r(u_i)$, $B_r(u_a)$.

Theorem 5. If u_b lies below Π_1 , Π_2 and Π_3 and the distance from u_b to each of the planes Π_1 , Π_2 and Π_3 is greater than r, then there must be the edge $v_i v_j$ in \mathcal{P} .

An example can be seen on Figure 6: plane Π_1 is tangent to $B_r(u_i)$, $B_r(u_j)$, $B_r(u_a)$. Point $u_{b,1}$ is below Π_1 , and point $u_{b,2}$ is above Π_1 , the distance from each of the points to Π_1 is greater than r.

To prove this theorem, we need the following lemma.

Lemma 6. Given two disks $B_r(u_{left})$, $B_r(u_{right})$ in \mathbb{R}^2 ; points u_{left} , u_{right} lie on x axis. Given a point u, $x_u > x_{u_{right}}$, $y_u < 0$. If u lies below the common tangent of the disks that is above $B_r(u_{left})$ and below $B_r(u_{right})$, than there is no line passing through $B_r(u_{left})$, $B_r(u_{right})$, and u.

The example for this lemma can be seen in Figure 7. Point u_1 is above the tangent, so there may be a line passing through it and the two disks. Point u_2 is below the tangent, so no lines through $B_r(u_{\text{left}})$, $B_r(u_{\text{right}})$, u are possible.

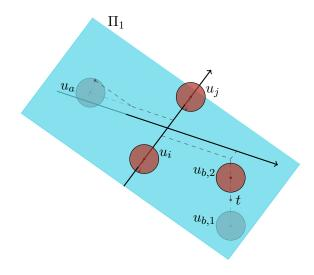


Figure 6: Plane Π_1 tangent to $B_r(u_i)$, $B_r(u_j)$, $B_r(u_a)$.

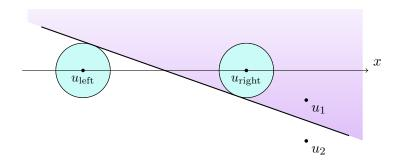


Figure 7: An example for Lemma 6.

Proof. Consider the set of points in \mathbb{R}^2 covered by all lines passing through $B_r(u_{\text{left}})$, $B_r(u_{\text{right}})$. We are looking for the lower border of it which corresponds to the lowest line passing through these disks.

Consider a line passing through the disks. If it is not tangent to $B_r(u_{\text{left}})$ from above, it can be made lower by raising its intersection with $B_r(u_{\text{left}})$, see Figure 8a. If it is not tangent to $B_r(u_{\text{right}})$ from below, it also can be made lower by lowering its intersection with $B_r(u_{\text{right}})$, see Figure 8b.

Therefore, any line passing through $B_r(u_{\text{left}})$, $B_r(u_{\text{right}})$ is higher than the common tangent of these disks when $x > x_{u_{\text{right}}}$.

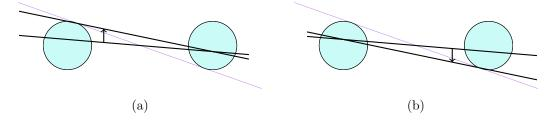


Figure 8: Common tangent of disks is lower than any line passing through them.

Proof of Theorem 5. We can assume that points u_i , u_j lie on y axis, see Figure 6. For each pair (x,y) we want to find minimum z such that there is a plane passing through $B_r(u_i)$, $B_r(u_j)$, $B_r(u_a)$, and (x,y,z). Let us consider three cases: (1) $y_{u_i} \leq y \leq y_{u_j}$, (2) $y \leq y_{u_i}$, (3) $y_{u_i} \leq y$.

Consider case 1. Project everything on plane y = 0. The projections of $B_r(u_i)$ and $B_r(u_j)$ coincide, and a plane λ passing through these disks can be lowered by matching the projections of its intersections with the disks, thus making projection of λ a line. Now we can apply Lemma 6 to the projection to get plane Π_1 from the statement of the Theorem.

Consider case 2. Project everything on a plane orthogonal to the segment $u_j u_a$. Using similar argument, applying Lemma 6 we get plane Π_2 from the statement. Case 3 is symmetric to case 2 and gives us plane Π_3 .

Therefore, all points of $B_r(u_b)$ should lie below the planes Π_1 , Π_2 , Π_3 , which yields the condition of distance between u_b and the planes being greater than r.

The check suggested in Theorem 5 requires O(1) time, and has to be performed once for every edge $u_i u_j$ of P. This implies the following.

Theorem 7. Given a polyhedral metric M satisfying Alexandrov's conditions and an approximation P for the polyhedron P that corresponds to M, there is a procedure to verify for each edge of P if it is present in P. The procedure answers "yes" only for those edges that are present in P, and it answers "inconclusive" if the approximation P is not precise enough. The procedure requires time $\mathcal{O}(E)$.

Inconclusive answers occur if a plane exists that intersects all four r-balls even though there is an edge connecting two of the vertices. In such case, precision has to be increased by replacing P with a polyhedron that has smaller discrepancy in edge lengths and values of angles and repeating the procedure.

Theorem 7 yields that if \mathcal{P} is simplicial we can in time $\mathcal{O}(E)$ verify whole its graph structure without any additional effort. However, if there are faces in \mathcal{P} with four or more vertices, the absence of the edges that are diagonals of these faces has to be proved, which requires some creativity. For non-simplicial shapes glued from pentagons such proofs are given in Section 6.

To obtain polyhedron P one can use the algorithm developed by Kane et al. [8] or the one by Bobenko, Izmestiev [3]. Each of them outputs a polyhedron P which is an approximation of \mathcal{P} . In this work we used the implementation of the latter presented by Sechelmann [10]. It gave us approximation with $\mu \sim 10^{-7}$, $\gamma \sim 10^{-6}$, $L \sim 2.5$. These parameters allowed for $r \sim 10^{-3}$, which was enough to verify the presence of all the suggested edges.

To do so, we developed a program that checks the condition of Theorem 5. Its source code can be found in our bitbucket repository¹.

5.1 Proof of Theorem 4

We now proceed with the proof of Theorem 4. To prove it, we need the following lemma.

 $^{^1}$ bitbucket.org/boris-a-zolotov/diplomnaia-rabota-19/src/master/praxis/haskell

Lemma 8. Let pq, pq' be line segments in \mathbb{R}^3 , $|pq| = \ell$. If there are two real numbers ε , θ with $\varepsilon > 0$ and $0 < \theta < \frac{\pi}{2}$ such that

$$\ell - \varepsilon \le |pq'| \le \ell + \varepsilon$$
 and $\angle qpq' \le \theta$,

then
$$|qq'| \le 2\ell \sin \frac{\theta}{2} + \varepsilon.$$
 (2)

Proof. pq' can be obtained from pq, as shown in Figure 9, by a composition $\rho \circ \tau$ of

- (1) rotation ρ around p by an angle at most θ ,
- (2) homothety τ with center p and ratio λ , where λ is some real number with $\frac{\ell-\varepsilon}{\ell} \leq \lambda \leq \frac{\ell+\varepsilon}{\ell}$.

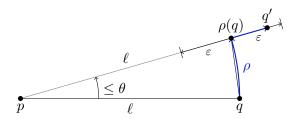


Figure 9: After a segment is rotated by at most θ and its length changed by at most ε , its endpoint q moves by at most $\ell \cdot 2\sin\frac{\theta}{2} + \varepsilon$.

First, it is clear that $|\rho(q), \tau(\rho(q))| \leq \varepsilon$, since τ is defined so as to add not more than ε to a segment of length ℓ . Now we estimate $\operatorname{dist}(q, \rho(q))$. It is at most $\ell \cdot 2 \sin(\theta/2)$, which is the length of the base of an isosceles triangle with sides equal to ℓ and angle at the apex θ .

Combining the above estimations with the triangle inequality concludes the proof. \Box

Proof of Theorem 4. Place P and P in such a way that

- 1) a pair of their corresponding vertices, u_1 in P and v_1 in P, coincide,
- 2) a pair of corresponding edges, e' incident to u_1 in P and e incident to v_1 in P, lie on the same ray, and
- 3) a pair of corresponding faces, f' in P incident to u_1 and e' and f in P incident to v_1 and e, lie on the same half-plane.

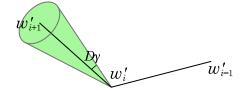
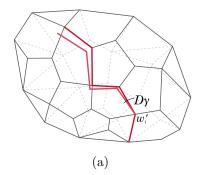


Figure 10: The angle between the edge of \mathcal{P} and the edge of P is less than $\mathcal{D}\gamma$.



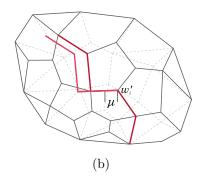


Figure 11: Illustration for the proof of Theorem 4: (a) Rotation by the angle less than $\mathcal{D}\gamma$ is applied to the path $w'_i \dots w'_k$. (b) The edge $w'_i w'_{i+1}$ is being lengthened or shortened by not more than μ .

Consider a pair of corresponding vertices, u in P and v in P. In order to estimate |uv| consider a shortest path $\pi_1 = u_1 w_1' w_2' \dots w_k' u$ in the graph structure of polyhedron P. It is comprised of edges of P and is not the geodesic shortest path from u_1 to u. Vertices of π_1 correspond to the vertices of another path $\pi_2 = v_1 w_1 w_2 \dots w_k v$ in P. Since π_1 is a simple path, it contains at most E edges and therefore its total length is at most EL.

We now focus on the paths themselves, not on the polyhedra. Path π_2 can be obtained from π_1 by a sequence of changes of edge directions (see Figures 10, 11a) and edge lengths (see Figure 11b). Let us estimate by how much endpoint u of path π_1 can move when this sequence of changes is applied.

Denote $w'_0 := u_1$, $w_0 := v_1$ and assume that for each $j = 1, \ldots, i$ edge $w'_{j-1}w'_j$ is parallel to $w_{j-1}w_j$. Then, by the triangle inequality, the angle α between $w'_iw'_{i+1}$ and w_iw_{i+1} is at most $\mathcal{D}\gamma$, see Figure 10. Rotate the path $w'_i \ldots w'_k u$ around w'_i by angle α so $w'_iw'_{i+1}$ and w_iw_{i+1} become parallel.

Distance $|w_i'u|$ is at most EL, so, by Lemma 8, every time we apply such rotation, the endpoint u of path π_1 moves by at most $EL \cdot 2\sin(\mathcal{D}\gamma/2)$. Since there are at most E vertices in the path and E rotations are applied, the endpoint u moves by at most

$$E^2 \cdot L \cdot 2\sin\left(\frac{\mathcal{D}\gamma}{2}\right). \tag{3}$$

Now that the directions of all the edges in path π_1 coincide with the directions of the edges in path π_2 , we can make the lengths of corresponding edges match. If the length of a single edge of a path in P is changed by at most μ , and other edges are not changed (as shown in Figure 11b), then the end of the path also moves by not more than μ . Therefore after we adjust the length of all the edges, the endpoint u of path π_1 moves by at most $E \cdot \mu$.

Combining (3) and (4) implies that in total point u moved by at most

$$E^2 \cdot L \cdot 2\sin(\mathcal{D}\gamma/2) + E\mu. \tag{5}$$

This completes the proof.

6 Geometric methods to determine graph structure

In this section we give the last part of the proof that the polyhedra corresponding to the gluings listed in Section 4 have the same graph structure as the polyhedra listed in the same section. That is, we prove that quadrilateral faces of $P_{4,2}$, $P_{4,3}$ correspond to quadrilateral faces of $\mathcal{P}_{4,2}$, $\mathcal{P}_{4,3}$, i. e., that certain edges are not present in $\mathcal{P}_{4,2}$, $\mathcal{P}_{4,3}$.

6.1 Quadrilateral faces of $\mathcal{P}_{4,2}$

Recall that $\mathcal{P}_{4,2}$ is the polyhedron that corresponds to the gluing $G_{4,2}$ (see Figure 4e). Let A, B, \ldots, H denote the vertices of $G_{4,2}$, see Figure 13. We have already established by the methods of Section 5 that $\mathcal{P}_{4,2}$ has edges that are shown in the net on Figure 4e (black lines). We now prove the following.

Theorem 9. For the polyhedron $\mathcal{P}_{4,2} = \mathcal{P}(G_{4,2})$, each of the 4-tuples of vertices (G, H, C, D), (A, B, H, G), (E, F, C, B), (A, D, F, E) forms a quadrilateral face of $\mathcal{P}_{4,2}$.

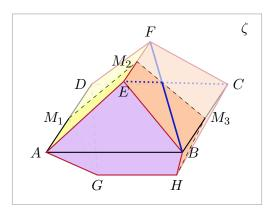


Figure 12: $\mathcal{P}_{4,2}$ is symmetric with respect to 2 vertical planes, which yields four quadrilateral faces.

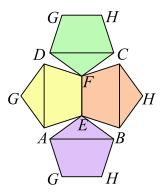


Figure 13: The net of $\mathcal{P}_{4,2}$.

Proof. Observe first that there are two vertical planes such that $\mathcal{P}_{4,2}$ is symmetric with respect to both of them: (1) the plane ζ that passes through edge GH (the common side of two pentagons), and the midpoints M_1 , M_2 , M_3 of edges AD, EF, BC respectively (see

Figure 12); and (2) the plane ζ' that passes through edge EF and the midpoints of edges AB, GH and DC. Indeed, polyhedron $\mathcal{P}_{4,2}$ is symmetric with respect to plane ζ , since the segment HM_2 cuts in half the pentagon EFCHB (colored orange in Figures 12 and 13), and so does the segment GM_2 does with pentagon FEAGD (colored yellow in Figures 12 and 13). The argument for the plane ζ' is analogous.

Suppose for the sake of contradiction that BF is an edge of $\mathcal{P}_{4,2}$. Then segment EC must also be an edge due to the symmetry with respect to plane ζ . However, segments BF and EC cross inside the pentagon EFCHB and thus cannot be both the chords of the net of $\mathcal{P}_{4,2}$. We arrive to a contradiction. By the same argument EC cannot be an edge of $\mathcal{P}_{4,2}$. Therefore EFCB is a quadrilateral face of $\mathcal{P}_{4,2}$.

The existence of quadrilateral faces GHCD, ABHG, ADFE is implied by a symmetric argument. This completes the proof.

6.2 Quadrilateral faces of $\mathcal{P}_{4,3}$

Polyhedron $\mathcal{P}_{4,3}$ is the polyhedron that corresponds to the gluing $G_{4,3}$ (see Figure 4f). Again let $A, B, \ldots H$ denote the vertices of $G_{4,3}$, see Figure 15. The chords shown in the net on Figure 4f (black lines) are already proven to be corresponding to the edges of $\mathcal{P}_{4,3}$. We now prove the following.

Theorem 10. For the polyhedron $\mathcal{P}_{4,3} = \mathcal{P}(G_{4,3})$, each of the 4-tuples of vertices (E, A, B, F), (E, A, D, H), (C, G, F, B), (C, G, H, D), (A, B, C, D), (E, F, G, H) forms a quadrilateral face of $\mathcal{P}_{4,3}$. In particular, each of these faces is a parallelogram.

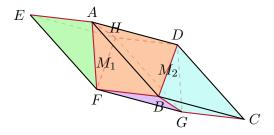


Figure 14: $\mathcal{P}_{4,3}$ is symmetric with respect to the plane EACG. There are six faces which are all parallelograms.

Proof. We show that there is a convex polyhedron with the net as in Figure 15 that satisfies the claim. By Alexandrov's theorem such polyhedron is unique and is exactly $\mathcal{P}_{4,3}$.

The pentagon EAFHA (colored green in Figure 15) is folded along its diagonals EF and EH and glued along its edge EA. We use one degree of freedom to place it so that it is symmetric with respect to the plane through EAM_1 , where M_1 is the midpoint of HF. Let us now take another pentagon AFBDH and glue one of its vertices to A. Place this pentagon in a way that the plane ADB is parallel to the plane EHF (see the orange pentagon in Figure 15). Now we glue these two pentagons along the edges AF and AH without changing the position of the triangle ADB. Since $\angle FEA + \angle EAF + \angle FAB = \pi$, the points E, A, B, F are coplanar and form a parallelogram. By analogous arguments, EADH, CGFB, and CGHD are parallelograms as well.

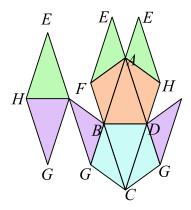


Figure 15: The net of $\mathcal{P}_{4,3}$.

It is easy to see that the shape we just obtained by gluing the pentagons EAFHA and AHDBF is still symmetric with respect to the plane EAM_1 , and the planes EHF and ADB are parallel.

Now let us show that points H,D,B,F are coplanar and form a square HDBF. Indeed, all of its sides are have equal length as sides of a regular pentagon, and it has an axis of symmetry passing through the midpoints M_1 and M_2 of its opposite sides. Now if we glue the two halves of the polyhedron along this common square, the triangles CDB and ADB will be coplanar, since $\angle CM_2M_1 = \angle EM_1M_2$ and $\angle EM_1M_2 + \angle M_1M_2A = \pi$.

Since |AD| = |DC| = |CB| = |BA| as diagonals of a regular pentagon, ADCB is a rhombus. By a similar argument, EHGF is a rhombus as well. This completes the proof.

References

- [1] Alexandr Alexandrov. *Convex Polyhedra*. Springer-Verlag, Berlin, 2005. Translation from Russian.
- [2] Elena Arseneva and Stefan Langerman. Which Convex Polyhedra Can Be Made by Gluing Regular Hexagons? *Graphs and Combinatorics*, page 17, 2019.
- [3] A.I. Bobenko and I. Izmestiev. Alexandrov's theorem, weighted Delaunay triangulations, and mixed volumes. *Annales de l'Institut Fourier*, 58(2):447–505, 2008.
- [4] Erik Demaine, Martin Demaine, Anna Lubiw, and Joseph O'Rourke. Enumerating foldings and unfoldings between polygons and polytopes. *Graphs and Combinatorics*, 18(1):93–104, 2002.
- [5] Erik Demaine, Martin Demaine, Anna Lubiw, Joseph O'Rourke, and Irena Pashchenko. Metamorphosis of the cube. In *Proc. SOCG*, pages 409–410. ACM, 1999. video and abstract.
- [6] Erik Demaine and Joseph O'Rourke. Geometric folding algorithms. Cambridge University Press, 2007.

- [7] David Eppstein, Michael J Bannister, William E Devanny, and Michael T Goodrich. The galois complexity of graph drawing: Why numerical solutions are ubiquitous for force-directed, spectral, and circle packing drawings. In *International Symposium on Graph Drawing*, pages 149–161. Springer, 2014.
- [8] Daniel M Kane, Gregory N Price, and Erik D Demaine. A Pseudopolynomial Algorithm for Alexandrov's Theorem. In *WADS*, pages 435–446. Springer, 2009.
- [9] Anna Lubiw and Joseph O'Rourke. When can a polygon fold to a polytope?, 1996. Technical Report 048, Department of Computer Science, Smith College, Northampton, MA. Presented at AMS Conf., 1996.
- [10] S. Sechelmann. Discrete Minimal Surfaces, Koebe Polyhedra, and Alexandrovs Theorem. Variational Principles, Algorithms, and Implementation. *Diploma Thesis*, *Technische Universität Berlin*, 2007.