Partial Trace Regression and Low-Rank Kraus Decomposition

Hachem Kadri ¹ Stéphane Ayache ¹ Riikka Huusari ² Alain Rakotomamonjy ³⁴ Liva Ralaivola ⁴

Abstract

The trace regression model, a direct extension of the well-studied linear regression model, allows one to map matrices to real-valued outputs. We here introduce an even more general model, namely the partial-trace regression model, a family of linear mappings from matrix-valued inputs to matrix-valued outputs: this model subsumes the trace regression model and thus the linear regression model. Borrowing tools from quantum information theory, where partial trace operators have been extensively studied, we propose a framework for learning partial trace regression models from data by taking advantage of the so-called low-rank Kraus representation of *completely positive maps*. We show the relevance of our framework with synthetic and real-world experiments conducted for both i) matrix-to-matrix regression and ii) positive semidefinite matrix completion, two tasks which can be formulated as partial trace regression problems.

1. Introduction

Trace regression model. The *trace regression model* or, in short, *trace regression*, is a generalization of the well-known linear regression model to the case where input data are matrices instead of vectors (Rohde & Tsybakov, 2011; Koltchinskii et al., 2011; Slawski et al., 2015), with the output still being real-valued. This model assumes, for the pair of covariates (X, y), the following relation between the matrix-valued random variable X and the real-valued random variable y:

$$y = \operatorname{tr}\left(B_*^{\top} X\right) + \epsilon,\tag{1}$$

Proceedings of the 37th International Conference on Machine Learning, Online, PMLR 119, 2020. Copyright 2020 by the author(s).

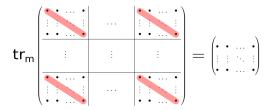


Figure 1. Illustration of the partial trace operation. The partial trace operation applied to $m \times m$ -blocks of a $qm \times qm$ matrix gives a $q \times q$ matrix as an output.

where ${\rm tr}(\cdot)$ denotes the trace, B_* is some unknown matrix of regression coefficients, and ϵ is random noise. This model has been used beyond mere matrix regression for problems such as phase retrieval (Candes et al., 2013), quantum state tomography (Gross et al., 2010), and matrix completion (Klopp, 2011).

Given a sample $S = \{(X_i, y_i)\}_{i=1}^\ell$, where X_i is a $p_1 \times p_2$ matrix and $y_i \in \mathbb{R}$, and each (X_i, y_i) is assumed to be distributed as (X, y), the training task associated with statistical model (1) is to find a matrix \widehat{B} that is a proxy to B_* . To this end, Koltchinskii et al. (2011); Fan et al. (2019) proposed to compute an estimation \widehat{B} of B_* as the solution of the regularized least squares problem

$$\widehat{B} = \underset{B}{\operatorname{arg\,min}} \sum_{i=1}^{\ell} (y_i - \operatorname{tr}(B^{\top} X_i))^2 + \lambda ||B||_1, \quad (2)$$

where $\|\cdot\|_1$ is the trace norm (or nuclear norm), which promotes a low-rank \widehat{B} , a key feature for the authors to establish bounds on the deviation of \widehat{B} from B_* . Slawski et al. (2015); Koltchinskii & Xia (2015) have considered the particular case where $p \doteq p_1 = p_2$ and B_* is assumed to be from \mathbb{S}_p^+ , the cone of positive semidefinite matrices of order p, and they showed that guarantees on the deviation of \widehat{B} from B_* continue to hold when \widehat{B} is computed as

$$\widehat{B} = \operatorname*{arg\,min}_{B \in \mathbb{S}_p^+} \sum_{i=1}^{\ell} \left(y_i - \operatorname{tr}\left(B X_i \right) \right)^2. \tag{3}$$

Here, the norm regularization of (2) is no longer present and it is replaced by an explicit restriction for \widehat{B} to be in \mathbb{S}_p^+ (as B_*). This setting is tied to the learning of *completely positive maps* developed hereafter.

¹Aix-Marseille University, CNRS, LIS, Marseille, France ²Helsinki Institute for Information Technology HIIT, Department of Computer Science, Aalto University, Espoo, Finland ³Université Rouen Normandie, LITIS, Rouen, France ⁴Criteo AI Lab, Paris, France. Correspondence to: Hachem Kadri <hachem.kadri@univamu.fr>.

Partial trace regression model. Here, we propose the partial trace regression model, that generalizes the trace regression model to the case when both inputs and outputs are matrices, and we go a step farther from works that are assuming either matrix-variate inputs (Zhou & Li, 2014; Ding & Cook, 2014; Slawski et al., 2015; Luo et al., 2015) or matrix/tensor-variate outputs (Kong et al., 2019; Li & Zhang, 2017; Rabusseau & Kadri, 2016). Key to our work is the so-called partial trace, explained in the following section and depicted in Figure 1.

This novel regression model that maps matrix-to-matrix is of interest for several application tasks. For instance, in Brain-Computer Interfaces, covariance matrices are frequently used as a feature for representing mental state of a subject (Barachant et al., 2011; Congedo et al., 2013) and those covariance matrices need to be transformed (Zanini et al., 2018) into other covariance matrices to be discriminative for some BCI tasks. Similarly in Computer Vision and especially in the subfield of 3D Shape retrieval, covariance matrices are of interest as descriptors (Guo et al., 2018; Hariri et al., 2017), while there is a surging interest in deep learning methods for defining trainable layers with covariance matrices as input and output (Huang & Van Gool, 2017; Brooks et al., 2019).

Contributions. We make the following contributions. i) We introduce the partial trace regression model, a family of linear predictors from matrix-valued inputs to matrixvalued outputs; this model encompasses previously known regression models, including the trace regression model and thus the linear regression model; ii) borrowing concepts from quantum information theory, where partial trace operators have been extensively studied, we propose a framework for learning a partial trace regression model from data; we take advantage of the low-rank Kraus representation of completely positive maps to cast learning as an optimization problem which we are able to handle efficiently; iii) we provide statistical guarantees for the model learned under our framework, thanks to a provable estimation of pseudodimension of the class of functions that we can envision; iv) finally, we show the relevance of the proposed framework for the tasks of matrix-to-matrix regression and positive semidefinite matrix completion, both of them are amenable to a partial trace regression formulation; our empirical results show that partial trace regression model yields good performance, demonstrating wide applicability and effectiveness.

2. Partial Trace Regression

Here, we introduce the partial trace regression model to encode linear mappings from matrix-valued spaces to matrix-valued spaces. We specialize this setting to completely positive maps, and show the optimization problem to which

Symbol	Meaning	
i, j, m, n, p, q $\alpha, \beta, \gamma, \dots$ $\mathcal{X}, \mathcal{Y}, \mathcal{H}, \dots$	integers real numbers vector spaces ¹	
x, y, k, \dots X, Y, K, \dots X, Y, K, \dots $\Phi, \Lambda, \Gamma, \dots$	vectors (or functions) . matrices (or operators) . block matrices	

Table 1. Notational conventions used in the paper.

learning with the partial trace regression model translates, together with a generalization error bound for the associated learned model. In addition, we present how the problem of (block) positive semidefinite matrix completion can be cast as a partial trace regression problem.

2.1. Notations, Block Matrices and Partial Trace

Notations. Our notational conventions are summarized in Table 1. For $n,m\in\mathbb{N}$, $\mathbb{M}_{n\times m}=\mathbb{M}_{n\times m}(\mathbb{R})$ denotes the space of all $n\times m$ real matrices. If n=m, then we write \mathbb{M}_n instead of $\mathbb{M}_{n\times n}$. If M is a matrix, M_{ij} denotes its (i,j)-th entry. For $M\in\mathbb{M}_n$, $M\succeq 0$ will be used to indicate that M is positive semidefinite (PSD); we may equivalently write $M\in\mathbb{S}_n^+$. Throughout, $\{(X_i,Y_i)\}_{i=1}^l$ denotes a training sample of l examples, with each (X_i,Y_i) assumed to be drawn IID from a fixed but unknown distribution on $\mathcal{X}\times\mathcal{Y}$ where, from now on, $\mathcal{X}\doteq\mathbb{M}_p$ and $\mathcal{Y}\doteq\mathbb{M}_q$.

Block matrices. We will make extensive use of the notion of block matrices, i.e., matrices that can be partitioned into submatrices of the same dimension. If $M \in \mathbb{M}_{nm}$, the number of block partitions of M directly depends on the number of factors of n and m; to uniquely identify the partition we are working with, we will always consider a $n \times n$ block partition, where n will be clear from context—the number of rows and columns of the matrix at hand will thus be multiples of n. The set $\mathbb{M}_n(\mathbb{M}_m)$ will then denote the space of $n \times n$ block matrices $\mathbf{M} = [[\mathbf{M}_{ij}]]$ whose i, j entry is an element of \mathbb{M}_m .

Partial trace operators. Partial trace, extensively studied and used in quantum computing (see, e.g., Rieffel & Polak 2011, Chapter 10), generalizes the trace operation to block matrices. The definition we work with is the following.

Definition 1 (Partial trace, see, e.g., Bhatia, 2003.) The partial trace operator, denoted by $\operatorname{tr}_m(\cdot)$, is the linear map

¹We also use the standard notations such as \mathbb{R}^n and \mathbb{M}_n .

²The space $\mathbb{M}_n(\mathbb{M}_m)$ is isomorphic to $\mathbb{M}_n \otimes \mathbb{M}_m$.

from $\mathbb{M}_q(\mathbb{M}_m)$ to \mathbb{M}_q defined by

$$\operatorname{tr}_m(\mathbf{M}) = (\operatorname{tr}(\mathbf{M}_{ij})), i, j = 1, \dots, q.$$

In other words, given a block matrix \mathbf{M} of size $qm \times qm$, the partial trace is obtained by computing the trace of each block of size $m \times m$ in the input matrix \mathbf{M} , as depicted in Figure 1. We note that in the particular case q=1, the partial trace is the usual trace.

Remark 1 (Alternative partial trace) The other way of generalizing the trace operator to block matrices is the so-called block trace (Filipiak et al., 2018), which sums the diagonal blocks of block matrices. We do not use it here.

2.2. Model

We now are set to define the partial trace regression model.

Definition 2 (Partial trace regression model) The partial trace regression model assumes for a matrix-valued covariate pair (X,Y), with X taking value in \mathbb{M}_p and Y taking value in \mathbb{M}_q :

$$Y = \operatorname{tr}_m \left(A_* X B_*^{\top} \right) + \epsilon, \tag{4}$$

where $A_*, B_* \in \mathbb{M}_{qm \times p}$ are the unknown parameters of the model and ϵ is some matrix-valued random noise.

This assumes a stochastic linear relation between the input X and the corresponding output Y that, given an IID training sample $\{(X_i,Y_i)\}_{i=1}^l$ drawn according to (4), points to the learning of a linear mapping $\widehat{\Phi}: \mathbb{M}_p \to \mathbb{M}_q$ of the form

$$\widehat{\Phi}(X) = \operatorname{tr}_m \left(\widehat{A} X \widehat{B}^\top \right), \tag{5}$$

where $\widehat{A}, \widehat{B} \in \mathbb{M}_{am \times p}$ are the parameters to be estimated.

When q=1, we observe that $\operatorname{tr}_m(A_*XB_*^\top)=\operatorname{tr}(A_*XB_*^\top)=\operatorname{tr}(B_*^\top A_*X)$, which is exactly the trace regression model (1), with a parametrization of the regression matrix as $B_*^\top A_*$.

We now turn our attention to the question as how to estimate the matrix parameters of the partial trace regression model while, as was done in (2) and (3), imposing some structure on the estimated parameters, so for the learning to come with statistical guarantees. As we will see, our solution to this problem takes inspiration from the fields of quantum information and quantum computing, and amounts to the use of the Kraus representation of completely positive maps.

2.3. Completely Positive Maps, Kraus Decomposition

The space $\mathcal{L}(\mathbb{M}_p, \mathbb{M}_q)$ of linear maps from \mathbb{M}_p to \mathbb{M}_q is a real vector space that has been thoroughly studied in the

fields of mathematics, physics, and more specifically quantum computation and information (Bhatia, 2009; Nielsen & Chuang, 2000; Størmer, 2012; Watrous, 2018).

Operators from $\mathcal{L}(\mathbb{M}_p, \mathbb{M}_q)$ that have special properties are the so-called completely positive maps, a family that builds upon the notion of positive operators.

Definition 3 (Positive maps, Bhatia, 2009) A linear map $\Phi \in \mathcal{L}(\mathbb{M}_p, \mathbb{M}_q)$ is positive if for all $M \in \mathbb{S}_p^+$, $\Phi(M) \in \mathbb{S}_q^+$.

To define completely positive maps, we are going to deviate a bit from the block matrix structure advocated before and consider block matrices from $\mathbb{M}_m(\mathbb{M}_p)$ and $\mathbb{M}_m(\mathbb{M}_q)$.

Definition 4 (Completely positive maps, Bhatia, 2009) $\Phi \in \mathcal{L}(\mathbb{M}_p, \mathbb{M}_q)$ is m-positive if the associated map $\Phi_m \in \mathcal{L}(\mathbb{M}_m(\mathbb{M}_p), \mathbb{M}_m(\mathbb{M}_q))$ which computes the (i, j)-th block of $\Phi_m(\mathbf{M})$ as $\Phi(\mathbf{M}_{ij})$ is positive.

 Φ is completely positive if it is m-positive for any $m \geq 1$.

The following theorem lays out the connection between partial trace regression models and positive maps.

Theorem 1 (Stinespring representation, Watrous, 2018) Let $\Phi \in \mathcal{L}(\mathbb{M}_p, \mathbb{M}_q)$. Φ writes as $\Phi(X) = \operatorname{tr}_m(AXA^\top)$ for some $m \in \mathbb{N}$ and $A \in \mathbb{M}_{qm \times p}$ if and only if Φ is completely positive.

This invites us to solve the partial trace learning problem by looking for a map $\widehat{\Phi} \in \mathcal{L}(\mathbb{M}_n, \mathbb{M}_q)$ that writes as:

$$\widehat{\Phi}(X) = \operatorname{tr}_m(\widehat{A}X\widehat{A}^\top),\tag{6}$$

where now, in comparison to the more general model of (5), the operator $\widehat{\Phi}$ to be estimated is a completely positive map that depends on a sole matrix parameter \widehat{A} . Restricting ourselves to such maps might seem restrictive but i) this is nothing but the partial trace version of the PSD contrained trace regression model of (3), which allows us to establish statistical guarantees, ii) the entailed optimization problem can take advantage of the Kraus decomposition of completely positive maps (see below) and iii) empirical performance is not impaired by this modelling choice.

Now that we have decided to focus on learning completely positive maps, we may introduce the last ingredient of our model, the Kraus representation.

Theorem 2 (Kraus representation, Bhatia, 2009) Let $\Phi \in \mathcal{L}(\mathbb{M}_p, \mathbb{M}_q)$ be a completely positive linear map. Then there exist $A_j \in \mathbb{M}_{q \times p}$, $1 \le j \le r$, with $r \le pq$ such that

$$\forall X \in \mathbb{M}_p, \quad \Phi(X) = \sum_{j=1}^r A_j X A_j^\top. \tag{7}$$

The matrices A_j are called Kraus operators and r the Kraus rank of Φ .

With such a possible decomposition, learning a completely positive map $\widehat{\Phi}$ can reduce to finding Kraus operators A_j , for some fixed hyperparameter r, where small values of r correspond to low-rank Kraus decomposition (Aubrun, 2009; Lancien & Winter, 2017), and favor computational efficiency and statistical guarantees. Given a sample $\{(X_i,Y_i)\}_{i=1}^l$, the training problem can now be written as:

$$\underset{A_j \in \mathbb{M}_{q \times p}}{\operatorname{arg\,min}} \sum_{i=1}^{l} \ell(Y_i, \sum_{j=1}^{r} A_j X_i A_j^{\top}), \tag{8}$$

where ℓ is a loss function. The loss function we use in our experiments is the square loss $\ell(Y,\widehat{Y}) = \|Y - \widehat{Y}\|_F^2$, where $\|\cdot\|_F$ is the Frobenius norm. When ℓ is the square loss and q=1, problem (8) reduces to the PSD contrained trace regression problem (3) , with a parametrization of the regression matrix as $\sum_{j=1}^r A_j^{\top} A_j$.

Remark 2 Kraus and Stinespring representations can fully characterize completely positive maps. It has been shown that for a Kraus representation of rank r, there exists a Stinespring representation with dimension m equal to r (Watrous, 2018, Theorem 2.22). Note that the Kraus representation is rather computationally friendly compared to Stinespring representation. It has a simpler form and is easier to store and manipulate, as no need to create the matrix A of size $qm \times p$. It also allows us to derive a generalization bound for partial trace regression, as we will see later.

Optimization. Assuming that the loss function $\ell(\cdot,\cdot)$ is convex in its second argument, the resulting objective function is non-convex with respect to A_j . If we further assume that the loss is coercive and differentiable, then the learning problem admits a solution that is potentially a local minimizer. In practice, several classical approaches can be applied to solve this problem. We have for instance tested a block-coordinate descent algorithm (Luo & Tseng, 1992) that optimizes one A_j at a time. However, given current algorithmic tools, we have opted to solve the learning problem (8) using autodifferentiation (Baydin et al., 2017) and stochastic gradient descent, since the model can be easily implemented as a sum of product of matrices. This has the advantage of being efficient and allows one to leverage on efficient computational hardware, like GPUs.

Note that at this point, although not backed by theory, we can consider multiple layers of mappings by composing several mappings $\{\Phi_k\}$. This way of composing would extend the BiMap layer introduced by Huang & Van Gool (2017) which limits their models to rank 1 Kraus decomposition. Interestingly, they also proposed a ReLU-like layer for PSD matrices that can be applicable to our

work as well. For two layers, this would boil down to $\Phi_2 \circ \Phi_1(X) = \sum_{j_2=1}^{r_2} A_{j_2}^{(2)} \; \Gamma[\sum_{j_1=1}^{r_1} A_j^{(1)} X A_j^{(1)^\top}] \; A_{j_2}^{(2)^\top},$ where Γ is a nonlinear activation that preserves positive semidefiniteness. We investigate also this direction in our experiments.

Generalization. We now examine the generalization properties of partial trace regression via low-rank Kraus decomposition. Specifically, using the notion of pseudo-dimension, we provide an upper bound on the excess-risk for the function class \mathcal{F} of completely postive maps with low Kraus rank, i.e.,

$$\mathcal{F} = \{ \Phi : \mathbb{M}_p \to \mathbb{M}_q : \Phi \text{ is completely positive and}$$
 its Kraus rank is equal to $r \}.$

Recall that the expected loss of any hypothesis $h \in \mathcal{F}$ is defined by $R(h) = \mathbb{E}_{(X,Y)} \big[\ell \big(Y, h(X) \big) \big]$ and its empirical loss by $\hat{R}(h) = \frac{1}{l} \sum_{i=1}^{l} \ell \big(Y_i, h(X_i) \big)$.

The analysis presented here follows the lines of Srebro (2004) in which generalization bounds were derived for low-rank matrix factorization (see also Rabusseau & Kadri (2016) where similar results were obtained for low-rank tensor regression). In order to apply known results on pseudodimension, we consider the class of real-valued functions $\tilde{\mathcal{F}}$ with domain $\mathbb{M}_p \times [q] \times [q]$, where $[q] \doteq \{1, \dots, q\}$, defined by

$$\tilde{\mathcal{F}} = \{(X,s,t) \mapsto \left(\Phi(X)\right)_{st} : \Phi(X) = \sum_{j=1}^r A_j X A_j^\top\}.$$

Lemma 3 The pseudo-dimension of the real-valued function class $\tilde{\mathcal{F}}$ is upper bounded by $pqr \log(\frac{8epq}{r})$.

We can now invoke standard generalization error bounds in terms of the pseudodimension (Mohri et al., 2018, Theorem 10.6) to obtain:

Theorem 4 Let $\ell : \mathbb{M}_q \to \mathbb{R}$ be a loss function satisfying

$$\ell(Y, Y') = \frac{1}{q^2} \sum_{s,t} \ell'(Y_{st}, Y'_{st})$$

for some loss function $\ell': \mathbb{R} \to \mathbb{R}^+$ bounded by γ . Then for any $\delta > 0$, with probability at least $1 - \delta$ over the choice of a sample of size l, the following inequality holds for all $h \in \mathcal{F}$:

$$R(h) \leq \hat{R}(h) + \gamma \sqrt{\frac{pqr \log(\frac{8epq}{r}) \log(\frac{l}{pqr})}{l}} + \gamma \sqrt{\frac{\log\left(\frac{1}{\delta}\right)}{2l}}.$$

The proofs of Lemma 3 and Theorem 4 are provided in the Supplementary Material. Theorem 4 shows that the Kraus

rank r plays the role of a regularization parameter. Our generalization bound suggests a trade-off between reducing the empirical error which may require a more complex hypothesis set (large r), and controlling the complexity of the hypothesis set which may increase the empirical error (small r).

2.4. Application to PSD Matrix Completion

Our partial trace model is designed to address the problem of matrix-to-matrix regression. We now show how it can also be applied to the problem of matrix completion. We start by recalling how the matrix completion problem fits into standard trace regression model. Let $B^* \in \mathbb{M}_m$ be a matrix whose entries B^*_{ij} are given only for some $(i,j) \in \Omega$. Low-rank matrix completion can be addressed by solving the following optimization problem:

$$\underset{B}{\operatorname{arg\,min}} \| \mathcal{P}_{\Omega}(B) - \mathcal{P}_{\Omega}(B^*) \|^2, \text{ s.t. } \operatorname{rank}(B) = r, \quad (9)$$

where $\mathcal{P}_{\Omega}(B)_{ij} = B_{ij}$ if $(i,j) \in \Omega$, 0 otherwise. This problem can be cast as a trace regression problem by considering $y_{ij} = \mathcal{P}_{\Omega}(B^*)_{ij}$ and $X_{ij} = E_{ij}$, where E_{ij} , $1 \le i, j \le m$, are the matrix units of \mathbb{M}_m . Indeed, it is easy to see that in this case problem (9) is equivalent to

$$\underset{B}{\operatorname{arg\,min}} \sum_{(i,j)\in\Omega} (y_{ij} - \operatorname{tr}(BX_{ij}))^2 \text{ s.t. } \operatorname{rank}(B) = r. \ (10)$$

Since the partial trace regression is a generalization of the trace regression model, one can ask what type of matrix completion problems can be viewed as partial trace regression models. The answer to this question is given by the following theorem.

Theorem 5 (*Hiai & Petz*, 2014, *Theorem 2.49*)

Let $\Phi: \mathbb{M}_p \to \mathbb{M}_q$ be a linear mapping. Then the following conditions are equivalent:

- 1. Φ is completely positive.
- 2. The block matrix $\mathbf{M} \in \mathbb{M}_p(\mathbb{M}_q)$ defined by

$$\mathbf{M}_{ij} = \Phi(E_{ij}), \ 1 \le i, j \le p, \tag{11}$$

is positive, where E_{ij} are the matrix units of \mathbb{M}_p .

Theorem 5 makes the connection between PSD block decomposable matrices and completely positive maps. Our partial trace regression formulation is based on learning completely positive maps via low-rank Kraus decomposition, and thus can be applied to the problem of PSD matrix completion. The most straightforward application of Theorem 5 to PSD matrix completion is to consider the case where the matrix is block-structured with missing blocks.

This boils down to solving the following optimization problem

$$\underset{A_k \in \mathbb{M}_{q \times p}}{\arg \min} \sum_{i,j=1}^{p} \left\| Y_{ij} - \Phi(X_{ij}) \right\|_F^2 \text{ s.t. } \Phi(\cdot) = \sum_{k=1}^{r} A_k \cdot A_k^\top,$$

where $\|\cdot\|_F$ is the Frobenius norm, Y_{ij} are the observed blocks of the matrix and X_{ij} are the corresponding matrix units. So, a completely positive map Φ can be learned by our approach from the available blocks and then can be used to predict the missing blocks. This would be a natural approach to take into account local structures in the matrix and then improve the completion performance. This approach can be also applicable in situations where no information about the block-decomposability of the data matrix to be completed is available. In this case, the size of the blocks q and the number of the blocks p can be viewed as hyperparameters of the model, and can be tuned to fit the data. Note that when q=1, our method reduces to the standard trace regression-based matrix completion.

3. Experiments

In this section we turn our attention to evaluating our proposed partial trace regression (PTR) method. We conduct experiments on two tasks where partial trace regression can help, both in a simulated setting and exploiting real data. In all the experiments, the PTR model is implemented in a keras/Tensorflow framework and learned with Adam with default learning rate (0.001) and for 100 epochs. Batch size is typically 16. Our code is available at https://github.com/Stef-hub/partial_trace_kraus.

3.1. PSD to PSD Matrix Regression

We will now describe experiments where the learning problem can be easily described as learning a mapping between two PSD matrices; first with simulated data and then applied to learning covariance matrices for Brain-Computer Interfaces.

3.1.1. EXPERIMENTS ON SIMULATED DATA

Our first goal is to show the ability of our model to accurately recover mappings conforming to its assumptions. We randomly draw a set of matrices X_i and A_r , and build the matrices Y_i using Equation 7, for various Kraus ranks r, and p, q the size of input and output spaces respectively. We train the model with 100, 1000 and 10000 samples on two simulated datasets with Kraus ranks 5 and 20, and show the results for maps $20 \times 20 \rightarrow 10 \times 10$ and $100 \times 100 \rightarrow 40 \times 40$ in Figure 2. While 100 samples is not enough to get a good estimation, with more data the PTR is able to accurately represent the model with correct rank.

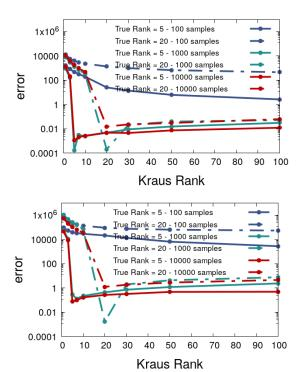


Figure 2. PSD to PSD predictive performance (mean squared error) of PTR as a function of its Kraus rank, on simulated data from map $20 \times 20 \rightarrow 10 \times 10$ (top) and map $100 \times 100 \rightarrow 40 \times 40$ (bottom).

We also aim to show, in this setting, a comparison of our PTR to trace regression and two baselines that are commonly used in multiple output regression tasks: the multivariate regression where no rank assumptions are made $(y=xB+\epsilon)$ and the reduced-rank multivariate regression $(y=xB+\epsilon)$ with a low-rank constraint on B). For these two methods, B is a matrix mapping the input x to the output y, which are the vectorization of the matrix-valued input X and the matrix-valued output Y, respectively. We also compare PTR to three tensor to tensor regression methods: the higher order partial least squares (HOPLS) (Zhao et al., 2012) and the tensor train and the Tucker tensor neural networks (NN) (Novikov et al., 2015; Cao & Rabusseau, 2017).

All the models are trained using 10000 simulated examples from map $20 \times 20 \rightarrow 10 \times 10$ generated from a model with true Kraus rank 5. The results are shown in Table 2 on 1000 test samples where we display the best performance over ranks from 1 to 100 (when applicable) in terms of mean squared error (MSE). For the (reduced-rank) multivariate regression experiments we needed to consider vectorisations of the matrices, thus removing some of the relevant structure of the output data. We note that reduced-rank multivariate regression performs worse than multivariate regression since the rank of multivariate regression is not related to the Kraus rank. In this experiment, PTR performs similar to tensor train NN and significantly better than all the other methods.

Table 2. Comparison of various regression models on PSD to PSD task on simulated data with map $20 \times 20 \rightarrow 10 \times 10$ and true Kraus rank of the model 5. We report the best performance among various tested model ranks from 1 to 100.

Model	MSE
Partial Trace Regression	0.001 ± 0.0008
Trace Regression	0.028 ± 0.0144
Multivariate Regression	0.058 ± 0.0134
Reduced-rank Multivariate Regression	0.245 ± 0.1023
HOPLS	1.602 ± 0.0011
Tensor Train NN	0.001 ± 0.0009
Tucker NN	0.595 ± 0.0252

Note that, in contrast to PTR, tensor train NN does not preserve the PSD property.

We ran these experiments also with fewer examples (100 instead of 10000). In this case PTR performs better than tensor train NN (0.007 ± 0.013 for PTR and 0.662 ± 0.364 for tensor train NN) and again better than the other baselines.

3.1.2. Mapping Covariance Matrices for Domain Adaptation

In some applications like 3D shape recognition or Brain-Computer Interfaces (Barachant et al., 2011; Tabia et al., 2014), features take the form of covariance matrices and algorithms taking into account the specific geometry of these objects are needed. For instance, in BCI, "minimum distance to the mean (in the Riemannian sense)" classifier has been shown to be a highly efficient classifier for categorizing motor imagery tasks.

For these tasks, distribution shifts usually occur in-between sessions of the same subject using the BCI. In such situations, one solution is to consider an optimal transport mapping of the covariance matrices from the source to the target domain (the different sessions) (Yair et al., 2019; Courty et al., 2016). Here, our goal is to learn such a covariance matrix mapping and to perform classification using covariance matrix from one session (the source domain) as training data and those of the other session (the target domain) as test data. For learning the mapping, we will consider only matrices from the training session.

We adopt the experimental setting described by Yair et al. (2019) for generating the covariance matrix. From the optimal transport-based mapping obtained in a unsupervised way from the training session, we have couples of input-output matrices of size 22×22 from which we want to learn our partial trace regressor. While introducing noise into the classification process, the benefit of such regression function is to allow out-of-sample domain adaptation as in

Table 3. Accuracy of a "minimum distance to the mean" classifier on domain adaptation BCI task. We report the results for the same subjects as in (Yair et al., 2019).

Subject	NoAdapt	FullAdapt	OoSAdapt
1	73.66	73.66	72.24
3	65.93	72.89	68.86
7	53.42	64.62	59.20
8	73.80	75.27	73.06
9	73.10	75.00	76.89

Perrot et al. (2016). This means that we do not need to solve an optimal transport problem every time a new sample (or a batch of new samples) is available. In practice, we separate all the matrices (about 270) from the training session in a training/test group, and use the training examples (230 samples) for learning the covariance mapping. For evaluating the quality of the learned mapping, we compare the classification performance of a minimum distance to the mean classifier in three situations:

- No adaptation between domains is performed. The training session data is used as is. The method is denoted as NoAdapt.
- All the matrices from the training session are mapped using the OT mapping. This is a full adaptation approach, denotes as FullAdapt
- Our approach denoted as OoSAdapt (from Out of Sample Adaptation) uses the 230 covariance matrices mapped using OT and the other matrices mapped using our partial trace regression model.

For our approach, we report classification accuracy for a model of rank 20 and depth 1 trained using an Adam optimize of learning rate 0.001 during 500 iterations. We have also tested several other hypeparameters (rank and depth) without much variations in the average performance.

Classification accuracy over the test set (the matrice from the second session) is reported in Table 3. We first note that for all subjects, domain adaptation helps in improving performance. Using the estimated mapping instead of the true one for projecting source covariance matrix into the target domain, we expect a loss of performance with respect to the FullAdapt method. Indeed, we observe that for Subject 1 and 8, we occur small losses. For the other subjects, our method allows to improve performance compared to no domain adaptation while allowing for out-of-sample classification. Interestingly, for Subject 9, using estimated covariance matrices performs slightly better than using the exact ones.

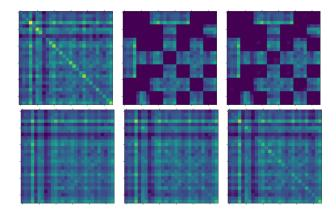


Figure 3. Completion performance on simulated 28×28 matrix, with p=7 and q=4. Top left, middle and right: original matrix, original matrix with missing values, our result with rank 1 Kraus decomposition. Bottom left, middle and right: Our results with Kraus rank 5, 30 and 100.

Table 4. Comparison of partial trace regression and trace regression and tensor train neural networks on (block) PSD matrix completion on simulated 28×28 matrix with missing blocks.

Model	MSE
Partial Trace Regression	0.572 ± 0.019
Trace Regression	2.996 ± 1.078
Tensor Train NN	3.942 ± 1.463

3.2. PSD Matrix Completion

We now describe our experiments in the matrix completion setting, first by illustrative examples with simulated data, then more comprehensively in the setting of multi-view kernel matrix completion.

3.2.1. Experiments on Simulated Data

We consider the problem of matrix completion in two settings: filling in fully missing blocks, and filling in individually missing values in a matrix. We perform our experiments on full rank PSD matrices of size 28×28 .

We show the results on block completion in Figure 3, where we have trained our partial trace regression model (without stacking) with Kraus ranks 1, 5, 30 and 100. While using Kraus rank 1 is not enough to retrieve missing blocs, rank 5 gives already reasonable results, and ranks 30 and 100 are able to infer diagonal values that were totally missing from the training blocks. Completion performance in terms of mean squared error are reported in Table 4, showing that our PTR method performs favorably against trace regression and tensor train neural networks.

Figures 4 and 5 illustrate the more traditional completion

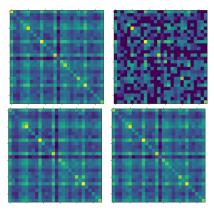


Figure 4. Completion performance on simulated 28×28 matrix, with p=7 and q=4. Top row: target matrix and target matrix with missing data. Bottom row: Our completion results with depth=1 (left) and depth=2 (right).

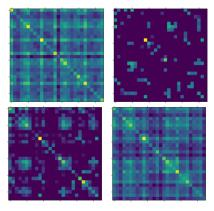


Figure 5. Completion performance on simulated 28×28 matrix, with p=7 and q=4. Top row: target matrix and target matrix with missing data. Bottom row: Our completion results with depth=1 (left) and depth=2 (right).

task where 35% and 85% (respectively) of values in the matrix are missing independently of the block structure. We fix p and q to 7 and 4, respectively, and investigate the effect that stacking the models has on the completion performance. Note that p and q may be chosen via cross-validation. With only a little missing data (Figure 4) there is very little difference between the results obtained with one-layer and two-layer models. However we observe that for the more difficult case (Figure 5), stacking partial trace regression models significantly improves the reconstruction performance.

3.2.2. SIMILARITY MATRIX COMPLETION

For our last set of experiments, we evaluate our partial trace regression model in the task of matrix completion on a multiview dataset, where each view contains missing samples. This scenario occurs in many fields where the data comes

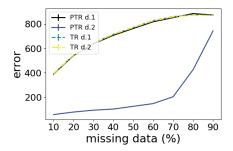


Figure 6. Sum of the matrix completion errors for trace regression (TR) and our partial trace regression (PTR), over the views of the multiple features digits dataset as a function of missing samples with model depths 1 and 2.

from various sensors of different types producing heterogeneous view data (Rivero et al., 2017). Following Huusari et al. (2019), we consider the multiple features digits dataset, available online. The task is to classify digits (0 to 9) from six descriptions extracted from the images, such as Fourier coefficients or Karhunen-Loéve coefficients. We selected 20 samples from all the 10 classes, and computed RBF kernels for views with data samples in \mathbb{R}^d , and Chi^2 kernels for views with data samples in \mathbb{Z}^d , resulting in six 200×200 kernel matrices. We then randomly introduced missing samples within views, leading to missing values (rows/columns) into kernel matrices. We vary the level of total missing samples in the whole dataset from 10% to 90%, by taking care that all the samples are observed at least in one view, and that all views have observed samples.

We first measure the matrix completion performance on reconstruction quality by computing $\sum_v \|K_v - \hat{K}_v\|_F$ with K_v the original kernel matrix for view v and \hat{K}_v the completed one. We then analyse the success of our method in the classification task by learning an SVM classifier from a simple average combination of input kernels. Here we compare our partial trace regression method to two very simple baselines of matrix completion, namely zero and mean inputation, as well as the more relevant CVKT method presented in Huusari et al. (2019). We perform the matrix completion with our algorithm with three block-structure configurations; $p,q=20,10,\,p,q=10,20,$ and finally with p,q=200,1, which corresponds to trace regression. We consider both depths 1 and 2 for our partial trace regression model, as well as Kraus ranks 50, 100 and 200.

Figure 6 shows the sum of matrix completion errors $\sum_v \|K_v - \hat{K}_v\|_F$ for our method and the trace regression method in various configurations. For depth 2, the partial trace regression clearly outperforms the more simple trace regression (p, q = 200, 1). With model depth 1 all the methods perform similarly. It might be that the real data

³https://archive.ics.uci.edu/ml/datasets/Multiple+Features

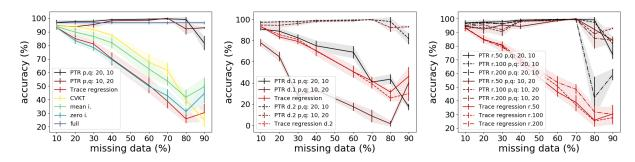


Figure 7. SVM accuracy results on the digits dataset as functions of the amount of missing data samples. Left: the classification accuracies with kernel matrices completed with the compared methods and with "full" kernel matrices for reference; Middle: The results of our method separately w.r.t. the depth of the model; Right: The results of our method separately w.r.t the assumed Kraus rank.

considered in this experiment is more complex and nonlinear than our model assumes, thus stacking our models is useful for the performance gain. However the traditional trace regression does not seem to be able to capture the important aspects of this data even in the stacked setting.

Figure 7 shows in the left panel the SVM classification accuracies obtained by using the kernel matrices from various completion methods, and detailed results focusing on our method in the middle and right side panels. For these experiments, we selected to use in SVMs the kernel matrices giving the lowest completion errors. We observe that our model provides excellent kernel completion since the classification accuracy is close to the performance of the setting with no missing data. The stacked model seems to be able to accurately capture the data distribution, giving rise to very good classification performance. The middle panel confirms the observations from Figure 6: the depth of our model plays a crucial part on its performance, with depth 2 outperforming the depth 1 in almost every case, except the choice of p, q = 200, 1 corresponding to trace regression. The Kraus rank does not have a strong effect on classification performance (right panel). Indeed, this justifies the usage of our method in a low-rank setting.

4. Conclusion

In this paper, we introduced *partial trace regression* model, a family of linear predictors from matrix-valued inputs to matrix-valued outputs that generalizes previously proposed models such as trace regression and linear regression. We proposed a novel framework for estimating the partial trace regression model from data by learning low-rank Kraus decompositions of completely positive maps, and derived an upper bound on the generalization error. Our empirical study with synthetic and real-world datasets shows the promising performance of our proposed approach on the tasks of matrix-to-marix regression and positive semidefinite matrix completion.

Acknowledgements

This work has been funded by the French National Research Agency (ANR) project QuantML (grant number ANR-19-CE23-0011). Part of this work was performed using computing resources of CRIANN (Normandy, France). The work by RH has in part been funded by Academy of Finland grants 334790 (MAGITICS) and 310107 (MACOME).

References

Aubrun, G. On almost randomizing channels with a short kraus decomposition. *Communications in mathematical physics*, 288(3):1103–1116, 2009.

Barachant, A., Bonnet, S., Congedo, M., and Jutten, C. Multiclass brain–computer interface classification by riemannian geometry. *IEEE Transactions on Biomedical Engineering*, 59(4):920–928, 2011.

Baydin, A. G., Pearlmutter, B. A., Radul, A. A., and Siskind, J. M. Automatic differentiation in machine learning: a survey. *The Journal of Machine Learning Research*, 18 (1):5595–5637, 2017.

Bhatia, R. Partial traces and entropy inequalities. *Linear Algebra and its Applications*, 370:125–132, 2003.

Bhatia, R. *Positive definite matrices*, volume 24. Princeton university press, 2009.

Brooks, D. A., Schwander, O., Barbaresco, F., Schneider, J., and Cord, M. Riemannian batch normalization for SPD neural networks. In *Advances in neural information* processing systems (NeurIPS), pp. 15463–15474, 2019.

Candes, E. J., Strohmer, T., and Voroninski, V. Phaselift: Exact and stable signal recovery from magnitude measurements via convex programming. *Communications on Pure and Applied Mathematics*, 66(8):1241–1274, 2013.

- Cao, X. and Rabusseau, G. Tensor regression networks with various low-rank tensor approximations. arXiv preprint arXiv:1712.09520, 2017.
- Congedo, M., Barachant, A., and Andreev, A. A new generation of brain-computer interface based on riemannian geometry. *arXiv preprint arXiv:1310.8115*, 2013.
- Courty, N., Flamary, R., Tuia, D., and Rakotomamonjy, A. Optimal transport for domain adaptation. *IEEE Transactions on pattern analysis and machine intelligence*, 39(9): 1853–1865, 2016.
- Ding, S. and Cook, R. D. Dimension folding PCA and PFC for matrix-valued predictors. *Statistica Sinica*, 24 (1):463–492, 2014.
- Fan, J., Gong, W., and Zhu, Z. Generalized highdimensional trace regression via nuclear norm regularization. *Journal of econometrics*, 212(1):177–202, 2019.
- Filipiak, K., Klein, D., and Vojtková, E. The properties of partial trace and block trace operators of partitioned matrices. *Electronic Journal of Linear Algebra*, 33(1): 3–15, 2018.
- Gross, D., Liu, Y.-K., Flammia, S. T., Becker, S., and Eisert, J. Quantum state tomography via compressed sensing. *Physical review letters*, 105(15):150401, 2010.
- Guo, Y., Wang, F., and Xin, J. Point-wise saliency detection on 3D point clouds via covariance descriptors. *The Visual Computer*, 34(10):1325–1338, 2018.
- Hariri, W., Tabia, H., Farah, N., Benouareth, A., and Declercq, D. 3D facial expression recognition using kernel methods on riemannian manifold. *Eng. Appl. of AI*, 64: 25–32, 2017.
- Hiai, F. and Petz, D. Introduction to matrix analysis and applications. Springer Science & Business Media, 2014.
- Huang, Z. and Van Gool, L. A riemannian network for spd matrix learning. In *Thirty-First AAAI Conference on Artificial Intelligence*, 2017.
- Huusari, R., Capponi, C., Villoutreix, P., and Kadri, H. Kernel transfer over multiple views for missing data completion, 2019.
- Klopp, O. Rank penalized estimators for high-dimensional matrices. *Electronic Journal of Statistics*, 5:1161–1183, 2011.
- Koltchinskii, V. and Xia, D. Optimal estimation of low rank density matrices. *Journal of Machine Learning Research*, 16(53):1757–1792, 2015.

- Koltchinskii, V., Lounici, K., and Tsybakov, A. B. Nuclearnorm penalization and optimal rates for noisy low-rank matrix completion. *The Annals of Statistics*, 39(5):2302– 2329, 2011.
- Kong, D., An, B., Zhang, J., and Zhu, H. L2rm: Low-rank linear regression models for high-dimensional matrix responses. *Journal of the American Statistical Association*, pp. 1–47, 2019.
- Lancien, C. and Winter, A. Approximating quantum channels by completely positive maps with small kraus rank. *arXiv* preprint arXiv:1711.00697, 2017.
- Li, L. and Zhang, X. Parsimonious tensor response regression. *Journal of the American Statistical Association*, 112 (519):1131–1146, 2017.
- Luo, L., Xie, Y., Zhang, Z., and Li, W.-J. Support matrix machines. In *ICML*, pp. 938–947, 2015.
- Luo, Z.-Q. and Tseng, P. On the convergence of the coordinate descent method for convex differentiable minimization. *Journal of Optimization Theory and Applications*, 72(1):7–35, 1992.
- Mohri, M., Rostamizadeh, A., and Talwalkar, A. *Foundations of machine learning*. MIT press, 2018.
- Nielsen, M. A. and Chuang, I. L. *Quantum Computation* and *Quantum Information*. Cambridge University Press, 2000.
- Novikov, A., Podoprikhin, D., Osokin, A., and Vetrov, D. P. Tensorizing neural networks. In *Advances in neural in*formation processing systems (NeurIPS), pp. 442–450, 2015.
- Perrot, M., Courty, N., Flamary, R., and Habrard, A. Mapping estimation for discrete optimal transport. In *Advances in neural information processing systems (NeurIPS)*, 2016.
- Rabusseau, G. and Kadri, H. Low-rank regression with tensor responses. In *Advances in neural information processing systems (NeurIPS)*, pp. 1867–1875, 2016.
- Rieffel, E. G. and Polak, W. H. *Quantum computing: A gentle introduction*. MIT Press, 2011.
- Rivero, R., Lemence, R., and Kato, T. Mutual kernel matrix completion. *IEICE Transactions on Information and Systems*, 100(8):1844–1851, 2017.
- Rohde, A. and Tsybakov, A. B. Estimation of high-dimensional low-rank matrices. *The Annals of Statistics*, 39(2):887–930, 2011.

- Slawski, M., Li, P., and Hein, M. Regularization-free estimation in trace regression with symmetric positive semidefinite matrices. In *Advances in neural information processing systems (NeurIPS)*, pp. 2782–2790, 2015.
- Srebro, N. Learning with matrix factorizations. PhD thesis, MIT, 2004.
- Størmer, E. *Positive linear maps of operator algebras*. Springer Science & Business Media, 2012.
- Tabia, H., Laga, H., Picard, D., and Gosselin, P.-H. Covariance descriptors for 3d shape matching and retrieval. In *Proceedings of the IEEE conference on computer vision and pattern recognition*, pp. 4185–4192, 2014.
- Watrous, J. *The theory of quantum information*. Cambridge University Press, 2018.
- Yair, O., Dietrich, F., Talmon, R., and Kevrekidis, I. G. Optimal transport on the manifold of spd matrices for domain adaptation. *arXiv preprint arXiv:1906.00616*, 2019.
- Zanini, P., Congedo, M., Jutten, C., Said, S., and Berthoumieu, Y. Transfer learning: A riemannian geometry framework with applications to brain-computer interfaces. *IEEE Trans. Biomed. Engineering*, 65(5): 1107–1116, 2018.
- Zhao, Q., Caiafa, C. F., Mandic, D. P., Chao, Z. C., Nagasaka, Y., Fujii, N., Zhang, L., and Cichocki, A. Higher order partial least squares (hopls): a generalized multilinear regression method. *IEEE transactions on pattern analysis and machine intelligence*, 35(7):1660–1673, 2012.
- Zhou, H. and Li, L. Regularized matrix regression. *Journal of the Royal Statistical Society: Series B (Statistical Methodology)*, 76(2):463–483, 2014.

Supplementary Material

In this supplementary material, we prove Lemma 3 and Theorem 4 in Section 2.3 of the main paper. Let us first recall the definition of pseudo-dimension.

Definition 5 (Shattering Mohri et al., 2018, Def. 10.1)

Let G be a family of functions from X to \mathbb{R} . A set $\{x_1,...,x_m\}\subset X$ is said to be shattered by G if there exist $t_1,...,t_m\in\mathbb{R}$ such that,

$$f(x) = \left| \left\{ \begin{bmatrix} sign(g(x_1) - t_1) \\ \vdots \\ sign(g(x_m) - t_m) \end{bmatrix} : g \in G \right\} \right| = 2^m.$$

Definition 6 (pseudo-dimension Mohri et al., 2018, Def. 10.2)

Let G be a family of functions from X to \mathbb{R} . Then, the pseudo-dimension of G, denoted by Pdim(G), is the size of the largest set shattered by G.

In the following we consider that the expected loss of any hypothesis $h \in \mathcal{F}$ is defined by $R(h) = \mathbb{E}_{(X,Y)} \big[\ell \big(Y, h(X) \big) \big]$ and its empirical loss by $\hat{R}(h) = \frac{1}{l} \sum_{i=1}^{l} \ell \big(Y, h(X) \big)$. To prove Lemma 3 and Theorem 4, we need the following two results.

Theorem 6 (Srebro, 2004, Theorem 35)

The number of sign configurations of m polynomials, each of degree at most d, over n variables is at most $\left(\frac{4edm}{n}\right)^n$ for all m > n > 2.

Theorem 7 (Mohri et al., 2018, Theorem 10.6)

Let H be a family of real-valued functions and let $G = \{x \mapsto L(h(x), f(x)) : h \in H\}$ be the family of loss functions associated to H. Assume that the pseudo-dimension of G is bounded by d and that the loss function L is bounded by M. Then, for any $\delta > 0$, with probability at least δ over the choice of a sample of size m, the following inequality holds for all $h \in H$:

$$R(h) \leq \hat{R}(h) + M\sqrt{\frac{2d\log\left(\frac{em}{d}\right)}{m}} + M\sqrt{\frac{\log\left(\frac{1}{\delta}\right)}{2m}}.$$

5. Proof of Lemma 3

We now prove Lemma 3 in Section 2.3 of the main paper.

Lemma 3 The pseudo-dimension of the real-valued function class $\tilde{\mathcal{F}}$ with domain $\mathbb{M}_p \times [q] \times [q]$ defined by

$$\tilde{\mathcal{F}} = \{(X, s, t) \mapsto \left(\Phi(X)\right)_{st} : \Phi(X) = \sum_{i=1}^{r} A_j X A_j^{\top} \}$$

is upper bounded by $pqr \log(\frac{8epq}{r})$.

Proof: It is well known that the pseudo-dimension of a vector space of real-valued functions is equal to its dimension (Mohri et al., 2018, Theorem 10.5). Since $\tilde{\mathcal{F}}$ is a subspace of the p^2q^2 -dimensional vector space

$$\{(X, s, t) \mapsto (\Phi(X))_{st} : \Phi \in \mathcal{L}(\mathbb{M}_p; \mathbb{M}_q)\}$$

of real-valued functions with domain $\mathbb{M}_p \times [q] \times [q]$ the pseudo-dimension of $\tilde{\mathcal{F}}$ is bounded by p^2q^2 .

Now, let $m \leq p^2q^2$ and let $\{(X_k,s_k,t_k)\}_{k=1}^m$ be a set of points that are pseudo-shattered by $\tilde{\mathcal{F}}$ with thresholds $t_1,\cdots,t_m\in\mathbb{R}$. Then for each binary labeling $(u_1,\cdots,u_m)\in\{-,+\}^m$, there exists $\tilde{\Phi}\in\tilde{\mathcal{F}}$ such that $sign(\tilde{\Phi}(X_k,s_k,t_k)-v_k)=u_k$. Any function $\tilde{\Phi}\in\tilde{\mathcal{F}}$ can be written as

$$\tilde{\Phi}(X, s, t) = \left(\sum_{j=1}^{r} A_j X A_j^{\top}\right)_{st},\tag{12}$$

where $A_j \in \mathbb{M}_{q \times p}, \forall j \in [r]$. If we consider the pqr entries of $A_j, j = 1, \ldots, r$, as variables, the set $\{\tilde{\Phi}(X_k, s_k, t_k) - v_k\}_{k=1}^m$ can be seen (using Eq. 12) as a set of m polynomials of degree 2 over these variables. Applying Theorem 6 above, we obtain that the number of sign configurations, which is equal to 2^m , is bounded by $\left(\frac{8em}{pqr}\right)^{pqr}$. The result follows since $m \leq p^2q^2$.

6. Proof of Theorem 4

In this section, we prove Theorem 4 in Section 2.3 of the main paper.

Theorem 4 Let $\ell : \mathbb{M}_q \to \mathbb{R}$ be a loss function satisfying

$$\ell(Y, Y') = \frac{1}{q^2} \sum_{s,t} \ell'(Y_{st}, Y'_{st})$$

for some loss function $\ell' : \mathbb{R} \to \mathbb{R}^+$ bounded by γ . Then for any $\delta > 0$, with probability at least $1 - \delta$ over the choice of a sample of size l, the following inequality holds for all $h \in \mathcal{F}$:

$$R(h) \leq \hat{R}(h) + \gamma \sqrt{\frac{pqr \log(\frac{8epq}{r}) \log(\frac{l}{pqr})}{l}} + \gamma \sqrt{\frac{\log\left(\frac{1}{\delta}\right)}{2l}}.$$

Proof: For any $h: \mathbb{M}_p \to \mathbb{M}_q$ we define $\tilde{h}: \mathbb{M}_p \times [q] \times [q] \to \mathbb{R}$ by $\tilde{h}(X,s,t) = (h(X))_{st}$. Let \mathcal{D} denote the distribution of the input-output data. We have

$$R(h) = \mathbb{E}_{(X,Y)\sim\mathcal{D}}[\ell(Y,h(X))]$$

$$= \frac{1}{q^2} \sum_{s,t} \mathbb{E}_{(X,Y)\sim\mathcal{D}}[\ell'(Y_{st},h(X)_{st})]$$

$$= \mathbb{E}_{(X,Y)\sim\mathcal{D}\atop s,t\sim\mathcal{U}(q)}[\ell'(Y_{st},\tilde{h}(X,s,t))],$$

where $\mathcal{U}(q)$ denotes the discrete uniform distribution on [q]. It follows that $R(h) = R(\tilde{h})$. By the same way, we can show that $\hat{R}(h) = \hat{R}(\tilde{h})$. The generalization bound is then obtained using Theorem 7 above.