Coded Caching for Broadcast Networks with User Cooperation

Jiahui Chen, Xiaowen You, Youlong Wu, and Shuai Ma

Abstract

In this paper, we investigate the transmission delay of cache-aided broadcast networks with user cooperation. Novel coded caching schemes are proposed for both centralized and decentralized caching settings, by efficiently exploiting time and cache resources and creating parallel data delivery at the server and users. We derive a lower bound on the transmission delay and show that the proposed centralized coded caching scheme is *order-optimal* in the sense that it achieves a constant multiplicative gap within the lower bound. Our decentralized coded caching scheme is also order-optimal when each user's cache size is larger than the threshold $N(1 - \frac{\kappa-1}{\sqrt{1/(K+1)}})$ (approaching 0 as $K \to \infty$), where K is the total number of users and N is the size of file library. Moreover, for both the centralized and decentralized caching settings, our schemes obtain an additional *cooperation gain* offered by user cooperation and an additional *parallel gain* offered by the parallel transmission among the server and users. It is shown that in order to reduce the transmission delay, the number of users parallelly sending signals should be appropriately chosen according to user's cache size, and alway letting more users parallelly sending signals should be appropriately chosen according to user's cache size, and alway letting more users parallelly sending signals should be appropriately chosen according to user's cache size, and alway letting more users parallelly sending signals should be appropriately chosen according to user's cache size, and alway letting more users parallelly sending the sentence of the transmission delay.

Index Terms

Coded cache, cooperation, transmission delay

I. INTRODUCTION

Caching is a promising approach that can significantly reduce traffic load in a communication network by shifting the network traffic to the low congestion periods. Recently, in the seminal paper [1] Maddah-Ali and Niesen considered a cache-aided broadcast network where a server connects with multiple users with a shared link, and proposed a *centralized* coded caching scheme

This paper was in part presented at the *IEEE Information Theory Workshop*, Visby, Gotland, Sweden, 2019 and at 57th Annual Allerton Conference on Communication, Control, and Computing (Allerton), Monticello, IL, USA, 2019.

2

based on centralized file placement and coded multicast delivery. Compared to the conventional caching scheme, the coded caching scheme achieves a significantly larger global multicast gain. Following the similar idea, they extended the scheme to the decentralized file placement where no coordination is required for the file placement, referred to as *decentralized* coded caching scheme [2].

These coded caching schemes have attracted wide and significant interests. For the same cache-aided broadcast network, [3] showed that the rate-memory tradeoff of the above caching system is within a factor of 2.00884 for both the peak rate and the average rate. For the setting with uncoded file placement where each user stores uncoded content from the library, [4], [5] proved that the coded caching scheme is optimal. In [6], both the placement and delivery phases of coded caching are depicted using a placement delivery array (PDA), and an upper bound for all possible regular PDAs was established. In [7], the authors studied a cached-aided network with heterogeneous setting where the users's cache memories are unequal. More asymmetric network settings have been discussed, such as coded caching with heterogeneous user profiles [8], with distinct sizes of files [9], with asymmetric cache sizes [10]–[12] and with distinct link qualities [13]. The settings with varying file popularities have been discussed in [14]-[17]. Coded caching that accounts for various heterogeneous aspects was studied in [18]. Other work on coded caching include, e.g., cache-aided noiseless multi-server network [19], cacheaided wireless/noisy broadcast network [20]-[23], cache-aided relay networks [24]-[26], cacheaided interference management [27], [28], coded-caching with random demands [29], caching in combination networks [30], coded caching under secrecy constraints [31], coded caching with reduced subpacketization [32], [33], coded caching problem where each user requests multiple files [34], cache-aided broadcast network for correlated content [35] etc.

A different line of work is to study the cached-aided networks without the presence of server, e.g., the device-to-device (D2D) cache-aided network. In [36], the authors investigated coded caching for wireless D2D network [36], where users locates in a fixed mesh topology wireless D2D network. A D2D system with selfish users that do not participate in delivering the missing subfiles to all users was studied in [37]. Wang *et al.* used the PDA to characterize cache-aided D2D wireless networks in [38]. In [39] the authors studied the spatial D2D networks in which the D2D user locations are modelled by a Poisson point process. For heterogeneous cache-aided D2D networks where users are equipped with cache memories of distinct sizes, [40] minimized the delivery load by optimizing over the partition during the placement phase and the size

and structure of D2D during the delivery phase. Highly-dense wireless network with device mobility was investigated in [41]. In fact, combining the cache-aided broadcast network with the cache-aided D2D network can potentially reduce the transmission latency. This hybrid network is common in many practical distributed systems such as cloud network [42], where a central cloud server broadcasts messages to multiple users through the cellular network, and meanwhile users communicate with each other through a fibre local area network (LAN). Unfortunately, there is very few work investigating this hybrid network.

In this paper, we study a hybrid cache-aided network where a server consisting of $N \in \mathbb{Z}^+$ files connects with $K \in \mathbb{Z}^+$ users and meanwhile the users can communicate with each other via a cooperation network. Unlike the settings of [36], [39] in which each user can only communicate with its neighbouring users via spatial multiplexing, we consider the cooperation network as either a shared link or a flexible routing network [19]. In particular, for the case of the shared link, all users connect with each other via a shared link. In the flexible routing network, there exists a routing strategy adaptively partitioning all users into multiple groups, in each of which one user sends a data packet to the remaining users in the corresponding group. Let $\alpha \in \mathbb{Z}$ be the number of groups who send signals at the same time, then there are several interesting questions arising for this hybrid cache-aided network: 1) How does α affect the system performance; 2) What's the (approximately) optimal value of α in order to minimize the transmission latency; 3) How to allocate communication loads between the server and users, and to design the data placement and delivery strategies to achieve the minimum transmission latency. In this paper, we try to address these questions and our main contributions is summarized as follows:

- We propose coded caching schemes with user cooperation for the centralized setting and decentralized setting, respectively. Both schemes efficiently exploit user cooperation and allocate communication loads between the server and users. It is shown that our schemes can achieve much smaller transmission delay compared to the scheme without user cooperation [36] and the scheme without server transmission [1], [2]. We characterize a *cooperation gain* a *parallel gain* achieved by our schemes, where the cooperation gain is obtained through cooperation transmission between users and the parallel gain is obtained through the parallel transmission between the server and multiple users.
- A lower bound on the transmission delay is established. With the proposed lower bound, we show that the centralized scheme achieves the optimal transmission delay within a constant multiplicative gap in all regimes, and the decentralized scheme approaches the information

theoretic lower bound with a constant factor when the cache size of each user M is larger than the threshold $N(1 - \sqrt[K-1]{1/(K+1)})$ that is approaching to 0 as $K \to \infty$.

• In the centralized caching case, our scheme showes that α should decrease with the increase of the users' caching size. When users' caching size is sufficiently large, only one user should be allowed to send information, indicating that the cooperation network can be just a simple shared link connecting all users. In the decentralized random caching case, α is dynamically changing during the delivery phase, according to the varying sizes of subfiles created in the placement phase. In other words, alway letting more users parallelly send information can cause high transmission delay.

Note that in the scheme proposed in [36], due to the fixed locations of users in the network topology, each user connects with a fixed set of users, and users' cache sizes must be large enough to store all files in the library. While in our schemes, the users' group partition is dynamically changing, and each user can communicate with any set of users through network routing. These differences breaks the restriction of users' cache size M and leads to divergent data delivery design. Besides, our model has the server share communication loads with the users, resulting in an allocation problem on the communication loads between the server and users. Finally, our schemes achieve a trade-off between the cooperation gain, parallel gain and multicast gain, while the schemes in [1], [2], [36], [36] only achieve the multicast gain.

The remainder of this paper is as follows. Section II presents the system model, and defines the main problem studied in this paper. We summarize the obtained main results in Section III. Followed is the detailed description of the centralized coded caching scheme with user cooperation in Section IV. Section V extends the techniques we developed for the centralized caching problem to the setting of decentralized random caching. Section VI concludes this paper.

II. SYSTEM MODEL AND PROBLEM DEFINITION

Consider a cache-aided network consisting of a single server and K users as depicted in Fig. 1. The server has a library of N independent files W_1, \ldots, W_N . Each file $W_n, n = 1, \ldots, N$, is uniformly distributed over

$$[2^F] \triangleq \{1, 2, \dots, 2^F\},\$$

for some positive integer F. The server connects with K users through a noiseless shared link but rate-limited to C_1 bits per second. Each user $k \in [K]$ is equipped with a cache memory of

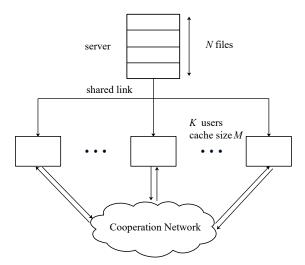


Fig. 1. Caching system considered in this paper. A server connects with K cache-enabled users and the users can cooperate through a flexible network.

size MF bits, where $M \in [0, N]$, and can communicate with each other through a cooperation network.

We mainly focus on two types of cooperation networks: a shared link as in [1], [2] and a flexible routing network introduced in [19]. In the case of the shared link, all users connect with each other through a shared error-free link but rate-limited to C_2 bits per seconds. In the flexible routing network, K users can arbitrarily form into multiple groups, in each of which one user sends data packets via network routing to the remaining users in the corresponding group. The transmission in each group is error-free in C_2 bits per second and interference-free from other groups' transmission signals. To include various types of cooperation networks, we introduce an integer $\alpha_{\max} \in \mathbb{Z}$, which denotes the maximum number of groups allowed to send data parallelly in the cooperation network. For example, when $\alpha_{\max} = 1$, the cooperation network degenerates into a shared link, and when $\alpha_{\max} = \lfloor \frac{K}{2} \rfloor$, it turns to the flexible network. In this paper, we consider the general case $\alpha_{\max} \in [\lfloor \frac{K}{2} \rfloor]$.

The system works in two phases: a placement phase and a delivery phase. In the placement phase, all users will access the entire library W_1, \ldots, W_N and fill the content to their caches. More specifically, each user k, for $k \in [K]$, maps W_1, \ldots, W_N to its cache contents:

$$Z_k \triangleq \phi_k(W_1, \dots, W_N),\tag{1}$$

for some caching function

$$\phi_k : [2^F]^N \to [\lfloor 2^{MF} \rfloor]. \tag{2}$$

In the delivery phase, each user requests one of the N files from the library. We denote the demand of user k as $d_k \in [N]$, and its demanding file as W_{d_k} . Let $\mathbf{d} \triangleq (d_1, \ldots, d_K)$ denote the users' request vector. In this paper, we investigate the worst request case where each of the users makes unique request.

After users' requests d are informed to the server and all users, the server produces symbol

$$X \triangleq f_{\mathbf{d}}(W_1, \dots, W_N),\tag{3}$$

and user $k \in \{1, \ldots, K\}$ produces symbol¹

$$X_k \triangleq f_{k,\mathbf{d}}(Z_k),\tag{4}$$

for some encoding functions

$$f_{\mathbf{d}}: [2^F]^N \to [\lfloor 2^{R_1 F} \rfloor], \tag{5a}$$

$$f_{k,\mathbf{d}}: [\lfloor 2^{MF} \rfloor] \to [\lfloor 2^{R_2F} \rfloor], \tag{5b}$$

where R_1 and R_2 denote the *transmission rate* sent by the server and each user, respectively. Here we focus on the symmetric case where all users have the same transmission rate. Due to the constraint of α_{max} , at most α_{max} users can send signals parallelly in each channel use. The set of α_{max} users who send signals in parallel could be adaptively changed in the delivery design.

At the end of the delivery phase, based on the signals sent from the server and other users, user k decodes its desired message as

$$\widehat{W}_{d_k} = \psi_{k,\mathbf{d}}(X, Y_k, Z_k),$$

where Y_k denotes user k's received signals sent from the server and other users, and $\psi_{k,d}$ is a decoding function.

¹Each user k can produce X_k as a function of Z_k and the received signals sent by the server, but because all users can access to the server's signal due to the fact that the server broadcasts its signals to the network, it's equivalent to generate X_k as a function Z_k .

We define the worst-case probability of error as

$$P_e \triangleq \max_{\mathbf{d} \in \mathcal{F}^n} \max_{k \in [K]} \Pr\left(\hat{W}_{d_k} \neq W_{d_k}\right).$$
(6)

A caching scheme (M_1, R_1, R_2) consists of caching functions $\{\phi_k\}$, encoding functions $\{f_d, f_{k,d}\}$ and decoding functions $\{\psi_{k,d}\}$. We say that the rate region (M, R_1, R_2) is *achievable* if for every $\epsilon > 0$ and every large enough file size F, there exists a caching scheme such that P_e is less than ϵ .

Since the server and the users send signals in parallel, the total transmission delay, denoted by T, can be defined as

$$T \triangleq \max\{\frac{R_1F}{C_1}, \frac{R_2F}{C_2}\}.$$
(7)

The *optimal* transmission delay is $T^* \triangleq \inf\{T : T \text{ is achievable}\}$. For simplicity, we assume that $C_1 = C_2 = F$, and then from (7) we have

$$T = \max\{R_1, R_2\}.$$
 (8)

Our goal is to design coded caching schemes that minimize the transmission delay. Finally, in this paper we assume $K \leq N$ and $M \leq N$. Extending the results to other scenarios is straightforward, as mentioned in [1].

III. MAIN RESULTS

For the system model described in Section II, we first establish a lower bound on the transmission delay, then present new upper bounds and optimality results of our centralized and decentralized coded caching schemes, respectively.

Theorem 1 (Lower Bound). For memory size $0 \le M \le N$, the optimal transmission delay is lower bounded by

$$T^* \ge \max\left\{\frac{1}{2}\left(1 - \frac{M}{N}\right), \max_{s \in [K]}\left(s - \frac{KM}{\lfloor N/s \rfloor}\right), \\ \max_{s \in [K]}\left(s - \frac{sM}{\lfloor N/s \rfloor}\right)\frac{1}{1 + \alpha_{\max}}\right\}.$$
(9)

Proof. See the proof in Appendix A.

A. Centralized Coded Caching

In the following Theorem, we present an upper bound on the transmission delay for the centralized caching setup.

Theorem 2 (Upper Bound of the Centralized Scheme). Let $t \triangleq KM/N \in \mathbb{Z}^+$, and $\alpha \in \mathbb{Z}^+$. For memory size $M \in \{0, \frac{N}{K}, \frac{2N}{K}, \dots, N\}$, the optimal transmission delay T^* is upper bounded by $T^* \leq T_{\text{central}}$, where

$$T_{\text{central}} \triangleq \min_{\alpha \le \alpha_{\max}} K\left(1 - \frac{M}{N}\right) \frac{1}{1 + t + \alpha \min\{\lfloor \frac{K}{\alpha} \rfloor - 1, t\}}.$$
(10)

For general $0 \le M \le N$, the lower convex envelope of these points is achievable.

Proof. See scheme in Section IV.

The following simple example shows that the proposed upper bound can greatly reduce the transmission delay.

Example 1. Consider a network described in Section II with KM/N = K - 1. The coded caching scheme without user cooperation in [1] allows the server to create an XOR message useful for all K users, achieving the transmission delay $K(1 - \frac{M}{N})\frac{1}{1+t} = \frac{1}{K}$. The coded caching scheme without server in [36] achieves the transmission delay $\frac{N}{M}(1 - \frac{M}{N}) = \frac{1}{K-1}$. Our upper bound in Theorem 2 achieves $\frac{1}{2K-1}$ by choosing $\alpha = 1$, which reduces the transmission delay by around 2 times when K is large.

From (10), we obtain the optimal value of α , denoted by α^* , equals to 1 if $t \ge K - 1$ and to α_{\max} if $t \le \lfloor \frac{K}{\alpha_{\max}} \rfloor - 1$. When ignoring all integer constraints, we obtain $\alpha^* = \frac{K}{t-1}$. We rewrite this choice as follows:

$$\alpha^* = \begin{cases} 1, & t \ge K - 1, \\ \frac{K}{t+1}, & \lfloor \frac{K}{\alpha_{\max}} \rfloor - 1 < t < K - 1, \\ \alpha_{\max}, & t \le \lfloor \frac{K}{\alpha_{\max}} \rfloor - 1. \end{cases}$$
(11)

Remark 1. Recall that parameter α denotes the number of users that exactly send information parallelly in the delivery phase. It's interesting to see that α should decrease as the users' caching size M increases for given (K, N, α_{\max}) . To simplify the explanation, we assume $\alpha_{\max} = \lfloor \frac{K}{2} \rfloor$ and $KM/N \in \mathbb{Z}^+$. When $M \leq N(\lfloor \frac{K}{\alpha_{\max}} \rfloor - 1)/K$, we have $\alpha^* = \alpha_{\max}$ and thus it's beneficial

to let the most users parallelly send information. As M increases, α^* decreases and $\alpha^* < \alpha_{max}$, indicating that letting more users parallelly send information could be harmful. Too see this, consider the case when N = 100, K = 10, $\alpha_{max} = 5$, M = 40. From (11), we $\alpha^* = 2 < \alpha_{max}$, smaller than $\alpha_{max} = 5$. In the extreme case when $M \ge (K - 1)N/K$, only one user should be allowed to send information, implying that when users' caching size is sufficiently large, the cooperation network can be just a simple shared link connecting with all users. The main reason for this phenomenon is due to a tradeoff between the multicast gain, cooperation gain and parallel gain, which will be introduced later in this section.

Comparing T_{central} with the transmission delay achieved by the scheme without user cooperation in [1], i.e., $K(1 - \frac{M}{N})\frac{1}{1+t}$, T_{central} consists of an additional factor

$$G_{\text{central},c} \triangleq \frac{1}{1 + \frac{\alpha}{1+t} \min\{\lfloor \frac{K}{\alpha} \rfloor - 1, t\}},\tag{12}$$

referred to *centralized cooperation gain*, as it arises from user cooperation. Comparing T_{central} with the delay achieved by the scheme for D2D network without server [36], i.e., $\frac{N}{M}(1-\frac{M}{N})$, T_{central} consists of an additional factor

$$G_{\text{central},p} \triangleq \frac{1}{1 + \frac{1}{t} + \frac{\alpha}{t} \min\{\lfloor \frac{K}{\alpha} \rfloor - 1, t\}},\tag{13}$$

referred to *centralized parallel gain*, as it arises from parallel transmission among the server and users. Both gains depend on K, M/N and α_{max} .

Subsisting the optimal α^* into (12), we have

$$G_{\text{central,c}} = \begin{cases} \frac{1+t}{K+t}, & t \ge K-1, \\ \frac{1+t}{(\lfloor \frac{K}{\alpha^*} \rfloor - 1)\alpha^* + t + 1}, & \lfloor \frac{K}{\alpha_{\max}} \rfloor - 1 < t < K-1, \\ \frac{1+t}{\alpha_{\max}t + t + 1}, & t \le \lfloor \frac{K}{\alpha_{\max}} \rfloor - 1. \end{cases}$$
(14)

When fixing (K, N, α_{\max}) , $G_{\text{central,c}}$ in general is not a monotonic function of M. More specifically, when M is small such that $t < \lfloor \frac{K}{\alpha_{\max}} \rfloor -1$, the function $G_{\text{central,c}}$ is monotonically decreasing, indicating that the improvement caused by user cooperation increases. This is mainly because relatively larger M allows users to share more common data with each other, providing more opportunities on user cooperation. However, when M gets larger such that $t \ge \lfloor \frac{K}{\alpha_{\max}} \rfloor -1$, the local and global caching gains become dominant, and less improvement can be obtained from user cooperation, turning $G_{\text{central,c}}$ to a monotonic increasing function of M,

Similarly, subsisting the optimal α^* into (13), we obtain

$$G_{\text{central},p} = \begin{cases} \frac{t}{K+t}, & t \ge K-1, \\ \frac{t}{\alpha^*t+t+1}, & \lfloor \frac{K}{\alpha_{\max}} \rfloor - 1 < t < K-1, \\ \frac{t}{\alpha_{\max}t+t+1}, & t \le \lfloor \frac{K}{\alpha_{\max}} \rfloor - 1. \end{cases}$$
(15)

Eq. (15) shows that $G_{\text{central,p}}$ is monotonically increasing referring to t, mainly due to the fact that as M increases, more contents can be sent through the user cooperation without the help of the central server, decreasing the improvement from parallel transmission between the server and users.

The centralized cooperation gain (12) and parallel gain (13) are plotted in Fig. 2 when N = 20, K = 10 and $\alpha_{\text{max}} = 5$.

Remark 2. Larger α could lead to better parallel and cooperation gain (more uses can concurrently multicast signals to other users), but may result in worse multicast gain (signals are multicasted to less users in each group), the choice of α in (11) is in fact a tradeoff between the multicast gain, parallel gain and cooperation gain.

The proposed upper bound in Theorem 2 is order optimal.

Theorem 3. For memory size $0 \le M \le N$,

$$\frac{T_{\text{central}}}{T^*} \le 31. \tag{16}$$

Proof. See the proof in Appendix B.

The exact gap of T_{central}/T^* could be much smaller. One could apply the method proposed in [3] to obtain a tighter lower bound and shrink the gap. In this paper, we only prove the order optimality of the proposed schemes, and leave the work of finding a smaller gap into the future.

Fig. 3 plots the lower bound (9) and upper bounds achieved by various schemes, including the proposed scheme, the scheme in [1] which considers the setting without user cooperation, and the scheme in [36] which considers the setting without server. It's obvious that our scheme outperforms the previous schemes and approaches closely to the lower bound.

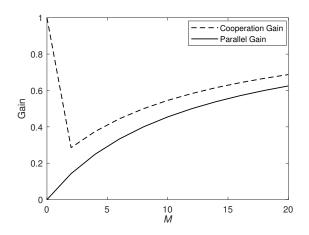


Fig. 2. Centralized cooperation gain and parallel gain when N = 20, K = 10 and $\alpha_{max} = 5$.

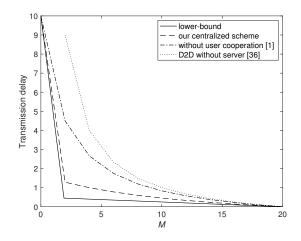


Fig. 3. Transmission delay when N = 20, K = 10 and $\alpha_{max} = 5$. The upper bounds are achieved under the centralized caching scenario.

B. Decentralized Coded Caching

We exploit multicast gain from coded caching, cooperation opportunity among users, and parallel transmission between the server and users, and achieve an upper bound stated below.

Theorem 4 (Upper Bound of the Decentralized Scheme). Define $p \triangleq M/N$. For memory size $0 \le M \le N$, the optimal transmission delay T^* is upper bounded by $T_{\text{decentral}}$:

$$T_{\text{decentral}} \triangleq \max\left\{R_{\emptyset}, \frac{R_{\text{s}}R_{\text{u}}}{R_{\text{s}} + R_{\text{u}} - R_{\emptyset}}\right\},\tag{17a}$$

where

$$R_{\emptyset} \triangleq K(1-p)^{K},\tag{17b}$$

$$R_{\rm s} \triangleq \frac{1-p}{p} \left(1 - (1-p)^K \right),\tag{17c}$$

$$R_{u} \triangleq \frac{1}{\alpha_{\max}} \sum_{s=2}^{\lceil \frac{K}{\alpha_{\max}} \rceil^{-1}} \frac{s\binom{K}{s}}{s-1} p^{s-1} (1-p)^{K-s+1} + \sum_{s=\lceil \frac{K}{\alpha_{\max}} \rceil}^{K} \frac{K\binom{K-1}{s-1}}{f(K,s)} p^{s-1} (1-p)^{K-s+1},$$
(17d)

with

$$f(K,s) \triangleq \begin{cases} \lfloor \frac{K}{s} \rfloor (s-1), & (K \mod s) < 2, \\ K - 1 - \lfloor K/s \rfloor, & (K \mod s) \ge 2. \end{cases}$$
(17e)

Proof. Here R_{\emptyset} represents the transmission rate of sending content that are not cached by any user, R_s and R_u represent the transmission rate caused by the server when sending data in case of no user cooperation, and the transmission rate caused by each user when sending messages with the absence of server, respectively. Eq. (17a) balances out the communication loads assigned to the server and users. See more detailed proof in Section V.

Remark 3. The upper bound in Theorem 4 is achieved by setting the number of users that exactly send signals in parallel as follows:

$$\alpha_{\rm D} = \begin{cases} \alpha_{\rm max}, & case \ 1, \\ \lfloor \frac{K}{s} \rfloor, & case \ 2, \\ \lceil \frac{K}{s} \rceil, & case \ 3. \end{cases}$$
(18)

If $\lceil \frac{K}{s} \rceil > \alpha_{\max}$, the number of users that actually send data in parallel is smaller than α_{\max} , indicating that alway letting more users parallelly send messages could cause higher transmission delay. This can be easily seen when s = K - 1, and $\alpha_{\max} = \lceil \frac{K}{s} \rceil$, as in this scenario it's sufficient to let a single user $k \in [K]$ broadcast XOR symbol to all K - 1 users in each transmission slot.

Remark 4. From the definitions of $T_{\text{decentral}}$, R_{s} , R_{u} and R_{\emptyset} , it's easy to obtain $R_{\emptyset} \leq T_{\text{decentral}} \leq T_{\text{decentral}}$

$$T_{\text{decentral}} = \begin{cases} \frac{R_{\text{s}}R_{\text{u}}}{R_{\text{s}} + R_{\text{u}} - R_{\emptyset}}, & R_{\text{u}} \ge R_{\emptyset}, \\ R_{\emptyset}, & R_{\text{u}} < R_{\emptyset}. \end{cases}$$
(19)

and $T_{\text{decentral}}$ increases as R_{u} increases if $R_{\text{u}} \geq R_{\emptyset}$.

Due to the complex term R_u , the upper bound $T_{decentral}$ in Theorem 4 is hard to evaluate. Since $T_{decentral}$ is increasing as R_u increases as Remark 4 indicates, substituting the following upper bound of R_u into (17) provides an efficient way to evaluate $T_{decentral}$.

Corollary 1. For memory size $0 \le p \le 1$, the upper bound of R_u is given below:

• $\alpha_{\max} = 1$ (shared link):

$$R_{u} \leq \bar{R}_{u-s} \triangleq \frac{1-p}{p} \left[1 - \frac{5}{2} K p (1-p)^{K-1} -4 (1-p)^{K} + \frac{3(1-(1-p)^{K+1})}{(K+1)p} \right];$$
(20)

• $\alpha_{\max} = \lfloor \frac{K}{2} \rfloor$:

$$R_{u} \leq \bar{R}_{u-f} \triangleq \frac{K(1-p)}{(K-1)} \bigg[1 - (1-p)^{K-1} \\ -\frac{2/p}{K-2} \big(1 - (1-p)^{K} - Kp(1-p)^{K-1} \big) \bigg];$$
(21)

• $1 < \alpha_{\max} < \lfloor \frac{K}{2} \rfloor$:

$$R_{\rm u} \le \bar{R}_{\rm u} \triangleq \bar{R}_{\rm u-s} / \alpha_{\rm max} + \bar{R}_{\rm u-f}.$$
(22)

Proof. See the proof in Appendix C.

Recall that the transmission delay achieved by the decentralized scheme without user cooperation in [2] is equal to R_s given in (17c). We define the ratio between $T_{decentral}$ and R_s as decentralized cooperation gain:

$$G_{\text{decentral,c}} \triangleq \max\{\frac{R_{\emptyset}}{R_{\text{s}}}, \frac{R_{\text{u}}}{R_{\text{s}} + R_{\text{u}} - R_{\emptyset}}\},$$
(23)

and $G_{\text{decentral,c}}$ is in [0,1] by Remark 4. Similar to the centralized scenario, this gain arises from the coordination between users in the cooperation network. Moreover, we also compare $T_{\text{decentral}}$

with the transmission delay (1 - p)/p, achieved by the decentralized scheme for D2D network in [36], and define the ratio between R_s and (1 - p)/p as *decentralized parallel gain*:

$$G_{\text{decentral},p} \triangleq G_{\text{decentral},c} \cdot \left(1 - (1 - p)^K\right),$$
(24)

where $G_{\text{decentral},p} \in [0,1]$ arises from the parallel transmission between the server and the users.

We plot the decentralized cooperation gain and parallel gain for different types of cooperation networks in Fig. 4 when N = 20 and K = 10. It can be seen that $G_{decentral,c}$ and $G_{decentral,p}$ in general are not monotonic functions of M. Here $G_{decentral,c}$ performs similarly to $G_{central,c}$. When M is small, the function $G_{decentral,c}$ is monotonically decreasing from value 1 until it reaches the minimum. For larger M, the function $G_{decentral,c}$ turns to monotonically increase. The reason for this phenomenon is that in the decentralized scenario, as M increases, the proportion of subfiles that are not cached by any user and must be sent by the server is decreasing. Thus, there are more subfiles that can be sent parallelly by the user cooperation as M increases. In the meanwhile, the decentralized scheme in [2] offers an additional multicasting gain. Therefore, we need to tradeoff between these two gains in order to reduce the transmission delay.

The function $G_{\text{decentral,p}}$ behaves differently as it monotonically increases when M is small. After reaching the maximal value, the function $G_{\text{decentral,p}}$ decreases monotonically until it meets the local minimum², then $G_{\text{decentral,p}}$ turns into a monotonic increasing function for large M. Similar to the centralized case, as M increases, the impact of parallel transmission among the server and users becomes smaller since more data can be transmitted by the users.

Theorem 5. Define $p \triangleq M/N$ and $p_{\text{th}} \triangleq 1 - \left(\frac{1}{K+1}\right)^{\frac{1}{K-1}}$, which tends to 0 as K tends to infinity. For memory size $0 \le M \le N$,

• if $\alpha_{\max} = 1$ (shared link),

$$\frac{T_{\text{decentral}}}{T^*} \le 24.$$

• if $\alpha_{\max} = \lfloor \frac{K}{2} \rfloor$,

$$\frac{T_{\text{decentral}}}{T^*} \le \begin{cases} \max\left\{6, 2K\left(\frac{2K}{2K+1}\right)^{K-1}\right\}, & p < p_{\text{th}}, \\ 6, & p \ge p_{\text{th}}. \end{cases}$$

²The abnormal bend in parallel gain when $\alpha_{\max} = \lfloor \frac{K}{2} \rfloor$ come from a balance effect between the $G_{\text{decentral,c}}$ and $1 - (1 - p)^{K}$ in (24).

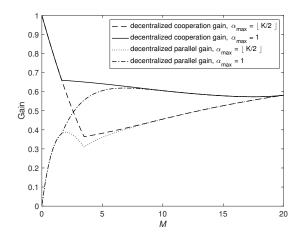


Fig. 4. Decentralized cooperation gain and parallel gain when N = 20 and K = 10.

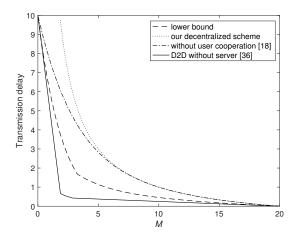


Fig. 5. Transmission delay when N = 20, K = 10 and $\alpha_{max} = 3$. The upper bounds are achieved under the decentralized random caching scenario.

•
$$if \ 1 < \alpha_{\max} < \lfloor \frac{K}{2} \rfloor$$
,
$$\frac{T_{\text{decentral}}}{T^*} \leq \begin{cases} \max\left\{\min\left\{12\left(1+\alpha_{\max}\right), \\ 2K\left(\frac{2K}{2K+1}\right)^{K-1}\right\}\right\}, \ p < p_{\text{th}} \end{cases}$$

$$77, \qquad p \ge p_{\text{th}}$$

Proof. See the proof in Appendix D.

Fig. 5 plots the lower bound in (9) and upper bounds achieved by various decentralized coded caching schemes, including our scheme, the scheme in [2] which considers the case without user

cooperation, and the scheme in [36] which considers the case without server.

IV. CODING SCHEME UNDER CENTRALIZED DATA PLACEMENT

In this section, we describe a novel centralized coded caching scheme for arbitrary K, N and M such that t = KM/N is a positive integer. When t is not an integer, we can use a resource sharing scheme as in [1].

Unlike the setting in [36] where all users are fixed in a mesh network, leading to an unchanging group partition during the delivery phase, our schemes allows users' group partition to dynamically change, and each user to communicate with any set of users through network routing. These differences breaks the limitation on users' cache size M and requires novel design on data delivery. Besides, our model involves tradeoff between the communication loads at the server and users, which is not existing in [36].

We first use an illustrative example to show how we group users, split files and delivery data, and then present our generalized centralized coding caching scheme.

A. An Illustrative Example

Consider a network consisting of K = 6 users with cache size M = 4, and a library of N = 6 files. Thus t = KM/N = 4. Let $\alpha = 2$, that is to say we separate the 6 users into 2 groups of equal size. The choice of the groups is not unique. We choose an integer $L_1 = 2$ which satisfies $\frac{K\binom{K-1}{t}L_1}{\min\{\alpha(\lfloor K/\alpha \rfloor - 1), t\}} = 15$ is an integer. ³ Split each file W_n , for $n = 1, \ldots, N$, into $3\binom{6}{4} = 45$ subfiles:

$$W_n = (W_{n,\mathcal{T}}^l : l \in [3], \mathcal{T} \subset [6], |\mathcal{T}| = 4).$$

³According to (11) and (27), one optimal choice could be ($\alpha = 1$, $L_1 = 4$, $\lambda = 5/9$), here we choose ($\alpha = 2$, $L_1 = 2$, $\lambda = 1/3$) for simplicity, and also in order to demonstrate that even with a suboptimal choice, our scheme still outperforms that in [1] and [36].

$\{1, 2, 3\}$	$\{4, 5, 6\}$
user 2: $W^1_{d_1,\{2345\}} \oplus W^1_{d_3,\{1245\}}$	user 5: $W^1_{d_4,\{2356\}} \oplus W^1_{d_6,\{2345\}}$
user 2: $W_{d_1,\{2346\}}^1 \oplus W_{d_3,\{1246\}}^1$	user 5: $W_{d_4,\{1256\}}^1 \oplus W_{d_6,\{1245\}}^1$
user 1: $W^{1}_{d_{2},\{1346\}} \oplus W^{1}_{d_{3},\{1256\}}$	user 4: $W^{1}_{d_{5},\{2346\}} \oplus W^{1}_{d_{6},\{1345\}}$
user 3: $W^{1}_{d_{1},\{2356\}} \oplus W^{1}_{d_{2},\{1356\}}$	user 6: $W^{1}_{d_{4},\{1356\}} \oplus W^{1}_{d_{5},\{1346\}}$
$\{1, 2, 4\}$	$\{3, 5, 6\}$
user 2: $W_{d_1,\{2456\}}^l \oplus W_{d_4,\{1235\}}^l$	user 5: $W_{d_3,\{1456\}}^l \oplus W_{d_6,\{1235\}}^l$
$\{1, 4, 6\}$	$\{2, 3, 5\}$
user 6: $W_{d_1,\{3456\}}^l \oplus W_{d_4,\{1236\}}^l$	user 3: $W_{d_2,\{3456\}}^l \oplus W_{d_5,\{1234\}}^l$
$\{1, 2, 5\}$	$\{3, 4, 6\}$
user 1: $W_{d_2,\{1456\}}^l \oplus W_{d_5,\{1236\}}^l$	user 4: $W^l_{d_3,\{2456\}} \oplus W^l_{d_6,\{1234\}}$
$\{1, 2, 3\}$	$\{4, 5, 6\}$
user 3: $W^2_{d_1,\{2345\}} \oplus W^2_{d_2,\{1345\}}$	user 4: $W^2_{d_5,\{2346\}} \oplus W^2_{d_6,\{2345\}}$
user 3: $W^2_{d_1,\{2346\}} \oplus W^2_{d_2,\{1346\}}$	user 4: $W^2_{d_5,\{1246\}} \oplus W^2_{d_6,\{1245\}}$
user 2: $W^2_{d_1,\{2356\}} \oplus W^2_{d_3,\{1245\}}$	user 5: $W^2_{d_4,\{1356\}} \oplus W^2_{d_6,\{1345\}}$
user 1: $W_{d_3,\{1246\}}^2 \oplus W_{d_2,\{1356\}}^2$	user 6: $W^2_{d_4,\{1256\}} \oplus W^2_{d_5,\{1346\}}$
user 1: $W_{d_3,\{1256\}}^2 \oplus W_{d_2,\{1345\}}^1$	user 6: $W^1_{d_5,\{1246\}} \oplus W^2_{d_4,\{2356\}}$

TABLE I Subfiles sent by users in different partition, l = 1, 2

We list all the requested subfiles uncached by the users as follows: for l = 1, 2, 3,

$$\begin{split} & W_{d_1,\{2345\}}^l, W_{d_1,\{2346\}}^l, W_{d_1,\{2356\}}^l, W_{d_1,\{2456\}}^l, W_{d_1,\{3456\}}^l; \\ & W_{d_2,\{1345\}}^l, W_{d_2,\{1346\}}^l, W_{d_2,\{1356\}}^l, W_{d_2,\{1456\}}^l, W_{d_2,\{3456\}}^l; \\ & W_{d_3,\{1245\}}^l, W_{d_3,\{1246\}}^l, W_{d_3,\{1256\}}^l, W_{d_3,\{1456\}}^l, W_{d_3,\{2456\}}^l; \\ & W_{d_4,\{1235\}}^l, W_{d_4,\{1236\}}^l, W_{d_4,\{1256\}}^l, W_{d_4,\{1356\}}^l, W_{d_4,\{2356\}}^l; \\ & W_{d_5,\{1234\}}^l, W_{d_5,\{1236\}}^l, W_{d_5,\{1246\}}^l, W_{d_5,\{1346\}}^l, W_{d_5,\{2346\}}^l; \\ & W_{d_6,\{1234\}}^l, W_{d_6,\{1235\}}^l, W_{d_6,\{1245\}}^l, W_{d_6,\{1345\}}^l, W_{d_6,\{2345\}}^l. \end{split}$$

The users can finish the transmission in different partitions. Table I shows one kind of the partition for example and explains how the users send the requested subfiles with superscript l = 1, 2. In Table I, all the users send an XOR symbol of subfiles with superscript l = 1 at the beginning. Note that the subfiles $W_{d_2,\{1345\}}^1$ and $W_{d_5,\{1246\}}^1$ are left since $\frac{K\binom{K-1}{t}}{\alpha(\lfloor K/\alpha \rfloor - 1)}$ is not an integer. Similarly, for subfiles with l = 2, $W_{d_3,1256}^2$ and $W_{d_4,2356}^2$ are not sent to user 3 and 4. In

the last transmission, user 1 delivers the XOR message $W_{d_3,\{1256\}}^2 \oplus W_{d_2,\{1345\}}^1$ to user 2 and 3, and user 6 multicasts $W_{d_5,\{1246\}}^1 \oplus W_{d_4,\{2356\}}^2$ to user 5 and 6. The transmission rate at the users is $R_2 = \frac{1}{3}$.

For the remaining subfiles with l = 3, the server delivers them in the same way as in [1]. Specifically, it sends symbols $\bigoplus_{k \in S} W^3_{d_k, S \setminus \{k\}}$, for all $S \subseteq [K] : |S| = 5$. Thus the rate sent by the server is $R_1 = \frac{2}{15}$, and the transmission delay $T_{\text{central}} = \max\{R_1, R_2\} = \frac{1}{3}$, which is less than the delay achieved by the centralized coded caching scheme without user cooperation $K(1-\frac{M}{N})\frac{1}{1+t} = \frac{2}{5}$, and by the centralized coded caching scheme without server $\frac{N}{M}(1-\frac{M}{N}) = \frac{1}{2}$.

B. The Gereralized Centralized Coding Caching Scheme

In the placement phase, each file is first split into $\binom{K}{t}$ subfiles of equal size, and then each subfile is split into two non-overlaping mini-files whose size could be unequal. More specifically, we split W_n into subfiles as follows:

$$W_n = (W_{n,\mathcal{T}} : \mathcal{T} \subset [K], |\mathcal{T}| = t).$$
⁽²⁵⁾

User k caches all the subfiles when $k \in \mathcal{T}$ for all n = 1, ..., N, occupying cache size of MF bits. Then split each subfile $W_{n,\mathcal{T}}$ into two mini-files

$$W_{n,\mathcal{T}} = \left(W_{n,\mathcal{T}}^{\mathrm{s}}, W_{n,\mathcal{T}}^{\mathrm{u}} \right)$$

where the mini-files $W_{n,\mathcal{T}}^{s}$ and $W_{n,\mathcal{T}}^{u}$ will be sent by the server and users, respectively, and

$$|W_{n,\mathcal{T}}^{s}| = \lambda \cdot |W_{n,\mathcal{T}}| = \lambda \cdot \frac{F}{\binom{K}{t}},$$

$$|W_{n,\mathcal{T}}^{u}| = (1-\lambda) \cdot |W_{n,\mathcal{T}}| = (1-\lambda) \cdot \frac{F}{\binom{K}{t}},$$
(26)

with

$$\lambda = \frac{1+t}{\alpha \min\{\lfloor \frac{K}{\alpha} \rfloor - 1, t\} + 1 + t}.$$
(27)

For each mini-file $W_{n,\mathcal{T}}^{u}$, split it into L_1 pico-files of equal size $(1-\lambda) \cdot \frac{F}{L_1\binom{K}{t}}$, i.e.,

$$W_{n,\mathcal{T}}^{\mathbf{u}} = \left(W_{n,\mathcal{T}}^{\mathbf{u},1}, \dots, W_{n,\mathcal{T}}^{\mathbf{u},L_1} \right),$$

where L_1 satisfies

$$\frac{K \cdot \binom{K-1}{t} \cdot L_1}{\alpha \min\{\lfloor \frac{K}{\alpha} \rfloor - 1, t\}} \in \mathbb{Z}^+.$$
(28)

As we will see later, condition (27) ensures that communication loads can be optimally allocated at the server and the users, and (28) ensures that the number of subfiles is large enough to maximum multicast gain when user sending data.

In the delivery phase, each user k requests file W_{d_k} . The requests vector d is informed by the server and all the users. Note that different parts of file W_{d_k} have been stored in the users' caches, and thus the uncached parts of W_{d_k} can be sent by the server and users. Subfiles

$$\left(W_{d_k,\mathcal{T}}^{\mathbf{u},1},\ldots,W_{d_k,\mathcal{T}}^{\mathbf{u},L_1}:\mathcal{T}\subset[K],|\mathcal{T}|=t,k\notin\mathcal{T}\right)$$

are requested by user k and will be sent by the users. Subfiles

$$\left(W^{\mathrm{s}}_{d_k,\mathcal{T}}:\mathcal{T}\subset[K],|\mathcal{T}|=t,k\notin\mathcal{T}\right)$$

are requested by user k and will be sent by the server.

First consider the subfiles sent by the users. In order to create multicast opportunities among users, we partition the K users into α groups of equal size:

$$\mathcal{G}_1,\ldots,\mathcal{G}_{\alpha},$$

where for $i, j = 1, ..., \alpha$, $\mathcal{G}_i \subseteq [K] : |\mathcal{G}_i| = \lfloor K/\alpha \rfloor$, and $\mathcal{G}_i \cap \mathcal{G}_j = \emptyset$, if $i \neq j$. In each group \mathcal{G}_i , one of $\lfloor K/\alpha \rfloor$ users plays the role of server and sends symbols based on its cached contents to the remaining $(\lfloor K/\alpha \rfloor - 1)$ users in the group.

Focus on a group \mathcal{G}_i and a set $\mathcal{S} \subset [K] : |\mathcal{S}| = t + 1$. If $\mathcal{G}_i \subseteq \mathcal{S}$, then all nodes in \mathcal{G}_i share subfiles

$$(W_{n,\mathcal{T}}^{\mathbf{u},l}: l \in [L_1], n \in [N], \mathcal{G}_i \subseteq \mathcal{T}, |\mathcal{T}| = t).$$

In this case, user $k \in \mathcal{G}_i$ sends an XOR symbol that contains the requested subfiles useful for all remaining $\lfloor K/\alpha \rfloor - 1$ users in \mathcal{G}_i . If $\mathcal{S} \subseteq \mathcal{G}_i$, then the nodes in \mathcal{S} share subfiles

$$(W_{n,\mathcal{T}}^{\mathbf{u},l}: l \in [L_1], n \in [N], \mathcal{T} \subset \mathcal{S}, |\mathcal{T}| = t).$$

In this case, user $k \in S$ sends an XOR symbol that contains the requested subfiles for all

remaining t users in S. Other groups perform the similar steps and concurrently deliver the remaining requested subfiles to other users.

By changing group partition and performing the delivery strategy described above, we can send all the requested subfiles

$$(W_{d_k,\mathcal{T}}^{\mathbf{u},1},\ldots,W_{d_k,\mathcal{T}}^{\mathbf{u},L_1}:\mathcal{T}\subset[K],|\mathcal{T}|=t,k\notin\mathcal{T})_{k=1}^K$$
(29)

to the users.

Since α groups send signals in a parallel manner (α users can concurrently deliver contents), and each user in a group delivers a symbol containing min{ $\lfloor K/\alpha \rfloor - 1, t$ } non-repeating pico-files requested by other users, in order to send all requested subfiles in (29), we need to send in total

$$\frac{K \cdot \binom{K-1}{t} \cdot L_1}{\alpha \min\{\lfloor \frac{K}{\alpha} \rfloor - 1, t\}}$$
(30)

XOR symbols, each of size $\frac{1-\lambda}{\binom{K}{t}}F$ bits. Notice that L_1 is chosen according to (28), ensuring that (30) equals to an integer. Thus, we obtain R_1 as

$$R_{2} = \frac{KL_{1} \cdot \binom{K-1}{t}}{\alpha \min\{\lfloor \frac{K}{\alpha} \rfloor - 1, t\}} \cdot \frac{1-\lambda}{L_{1}\binom{K}{t}}$$
$$= K\left(1 - \frac{M}{N}\right) \frac{1}{1 + t + \alpha \min\{\lfloor \frac{K}{\alpha} \rfloor - 1, t\}},$$
(31)

where the last equality holds by (27).

Now we describe the delivery of the subfiles sent by the server. Apply the delivery strategy as in [1], i.e., the server broadcasts

$$\oplus_{k\in\mathcal{S}}W^{\mathrm{s}}_{d_k,\mathcal{S}\setminus\{k\}}$$

for all $S \subseteq [K] : |S| = t + 1$. We obtain the transmission rate sent of the server

$$R_{1} = \lambda \cdot K \left(1 - \frac{M}{N}\right) \cdot \frac{1}{1+t}$$
$$= K \left(1 - \frac{M}{N}\right) \frac{1}{1+t+\alpha \min\{\lfloor \frac{K}{\alpha} \rfloor - 1, t\}}.$$
(32)

From (31) and (32), we can see that the choice λ in (27) guarantees equal communication loads at the server and users. Since the server and users transmit the signals simultaneously, the transmission delay of the whole network is the maximum between R_1 and R_2 , i.e., $T_{\text{central}} =$ $\max\{R_1, R_2\} = \frac{K(1-M/N)}{1+t+\alpha\min\{\lfloor K/\alpha \rfloor - 1, t\}}, \text{ for } \alpha \in [\alpha_{\max}].$

V. CODING SCHEME UNDER DECENTRALIZED DATA PLACEMENT

In this section, we present the decentralized coded caching scheme with user cooperation where the identities of active users stay unknown to the server and the server has no control over what contents users will prefetch the library during the data placement phase. To combine the decentralized coded caching with user cooperation, there are two main challenges:

- Given a group partition G₁,..., G_α, in order to achieve the maximum multicast gain for each group G_j, ∀j ∈ [α], one user in group G_j should broadcast a coded symbol consisting of |G_j|-1 useful subfiles required by the remaining users in group G_j. However, due to the decentralized placement phase, each user uniformly chooses MF/N bits from each file at random, resulting in subfiles of distinct sizes cached by different numbers of users. In this way, users' demands cannot be satisfied if the group size G_j is fixed like the centralized scheme. Thus, the users' partitioning group sizes should change dynamically according to the varying file sizes.
- The sizes of partitioning groups should traverse the set $\{2, \ldots, K\}$ as mentioned above, resulting in a dynamical cooperation gain. To achieve the optimal transmission delay, we need to efficiently allocate the communication loads at the server and the users and fully exploit the multicast gain, cooperation opportunity among users, and parallel transmission between the server and users.

We first use an illustrative example to show how we group users, split data and delivery data, and then present our generalized deceneralized coding caching scheme.

A. An Illustrative Example

Consider a cache-aided network consisting of K = 7 users. When using the decentralized data placement strategy, the subfiles cached by user k can be written as

$$\left(W_{n,\mathcal{T}}: n \in [N], k \in \mathcal{T}, \mathcal{T} \subseteq [7]\right).$$
(33)

We focus on the delivery of subfiles $W_{n,\mathcal{T}}: n \in [N], k \in \mathcal{T}, |\mathcal{T}| = s = 4$, i.e., each subfiles are stored by s = 4 users. Similar process can be applied to deliver other subfiles with respect to $s \neq 4$.

Divide each subfile into two mini-files $W_{n,\mathcal{T}} = \left(W_{n,\mathcal{T}}^{s}, W_{n,\mathcal{T}}^{u}\right)$, where mini-files $\{W_{n,\mathcal{T}}^{s}\}$ and $\{W_{n,\mathcal{T}}^{u}\}$ will be sent by the server and users, respectively. To reduce the transmission delay, the size of $W_{n,\mathcal{T}}^{s}$ and $W_{n,\mathcal{T}}^{u}$ need to be chosen properly such that $R_1 = R_2$, i.e., the transmission rate of the server and users are equal, see (37) and (39) ahead.

Divide all the users into two non-intersecting groups $(\mathcal{G}_1^r, \mathcal{G}_2^r)$, for $r \in [35]$ which satisfies

$$\mathcal{G}_1^r \subset [K], \mathcal{G}_2^r \subset [K], |\mathcal{G}_1^r| = 4, |\mathcal{G}_2^r| = 3, \mathcal{G}_1^r \cap \mathcal{G}_2^r = \emptyset.$$

There are $\binom{7}{4} = 35$ kinds of partitions in total, thus $r \in [35]$. Note that for any user $k \in \mathcal{G}_i^r$, $|\mathcal{G}_i^r| - 1$ of its requested mini-files are already cached by the rest users in \mathcal{G}_i^r , for i = 1, 2.

In the delivery phase, one user in each group broadcasts an XOR symbols to all other users in its group, and the two groups work in parallel. All mini-files

$$(W^{\mathbf{u}}_{d_k,\mathcal{T}\setminus\{k\}}:\mathcal{T}\subseteq[7],k\in[7])$$

are divided into non-overlapping pico-files $W_{d_k, \mathcal{T} \setminus \{k\}}^{u_1}$ and $W_{d_k, \mathcal{T} \setminus \{k\}}^{u_2}$, i.e., $W_{d_k, \mathcal{T} \setminus \{k\}}^{u} = (W_{d_k, \mathcal{T} \setminus \{k\}}^{u_1}, W_{d_k, \mathcal{T} \setminus \{k\}}^{u_2}, W_{d_k, \mathcal{T} \setminus \{k\}}^{u_2})$. The size of $W_{n, \mathcal{T}}^{s}$ and $W_{n, \mathcal{T}}^{u}$ need to be chosen properly such that the transmission rate of group \mathcal{G}_1^r and \mathcal{G}_2^r are equal, see (51) and (52) ahead.

Split each $W^{u_1}_{d_k, \mathcal{T} \setminus \{k\}}$ and $W^{u_2}_{d_k, \mathcal{T} \setminus \{k\}}$ into 3 and 2 equal fragments, respectively, e.g.,

$$W_{d_2,\{134\}}^{\mathbf{u}_1} = \left(W_{d_2,\{134\}}^{\mathbf{u}_1,1}, W_{d_2,\{134\}}^{\mathbf{u}_1,2}, W_{d_2,\{134\}}^{\mathbf{u}_1,3}\right)$$
$$W_{d_2,\{134\}}^{\mathbf{u}_2} = \left(W_{d_2,\{134\}}^{\mathbf{u}_2,1}, W_{d_2,\{134\}}^{\mathbf{u}_2,2}\right).$$

In each round, one user in each group produces and multicasts an XOR symbol to all other users in the same group as shown in Table II.

Note that in this example, each group only appears once in all partitions. For larger K, each group could appear multiple times in different partitions, which poses more difficulties in the data transmission such that no fragment is repeatedly sent.

B. The Generalized Decentralized Coded Caching Scheme

In the placement phase, each user k applies the caching function to map a subset of $\frac{MF}{N}$ bits of file $W_n, n = 1, ..., N$, into its cache memory at random:

$$W_n = \left(W_{n,\mathcal{T}} : \mathcal{T} \subseteq [K] \right). \tag{34}$$

$[AKALEEE 0.5EK DEEI/EKT WIER I = 1, 3 = 4, 9] = 4 \text{ And } 92 = 5, 7 \in [50]$	
$ \begin{array}{c} \{1,2,3,4\} \\ \text{user 1:} W^{\mathrm{u}_1,1}_{d_2,\{134\}} \oplus \ W^{\mathrm{u}_1,1}_{d_3,\{124\}} \oplus \ W^{\mathrm{u}_1,1}_{d_4,\{123\}} \\ \text{user 2:} W^{\mathrm{u}_1,1}_{d_1,\{234\}} \oplus \ W^{\mathrm{u}_1,2}_{d_3,\{124\}} \oplus \ W^{\mathrm{u}_1,2}_{d_4,\{123\}} \\ \text{user 3:} W^{\mathrm{u}_1,2}_{d_2,\{134\}} \oplus \ W^{\mathrm{u}_1,2}_{d_1,\{234\}} \oplus \ W^{\mathrm{u}_1,3}_{d_4,\{123\}} \\ \text{user 4:} \ \ W^{\mathrm{u}_1,3}_{d_2,\{134\}} \oplus \ W^{\mathrm{u}_1,3}_{d_3,\{124\}} \oplus \ W^{\mathrm{u}_1,3}_{d_1,\{234\}} \end{array} $	$\{5,6,7\}$ user 5: $\bigcup_{x \in \{1234\}} W^{u_2,1}_{d_6,\{57x\}} \oplus W^{u_2,1}_{d_7,\{56x\}}$ user 6: $\bigcup_{x \in \{1234\}} W^{u_2,1}_{d_5,\{67x\}} \oplus W^{u_2,2}_{d_7,\{56x\}}$ user 7: $\bigcup_{x \in \{1234\}} W^{u_2,2}_{d_6,\{57x\}} \oplus W^{u_2,2}_{d_5,\{67x\}}$
$ \begin{array}{l} \{1,2,3,5\} \\ \text{user 1: } W^{\mathrm{u}_{1},1}_{d_{2},\{135\}} \oplus W^{\mathrm{u}_{1},1}_{d_{3},\{125\}} \oplus W^{\mathrm{u}_{1},1}_{d_{5},\{123\}} \\ \text{user 2: } W^{\mathrm{u}_{1},1}_{d_{1},\{235\}} \oplus W^{\mathrm{u}_{1},2}_{d_{3},\{125\}} \oplus W^{\mathrm{u}_{1},2}_{d_{5},\{123\}} \\ \text{user 3: } W^{\mathrm{u}_{1},2}_{d_{2},\{135\}} \oplus W^{\mathrm{u}_{1},2}_{d_{1},\{235\}} \oplus W^{\mathrm{u}_{1},3}_{d_{5},\{123\}} \\ \text{user 5: } W^{\mathrm{u}_{1},3}_{d_{2},\{135\}} \oplus W^{\mathrm{u}_{1},3}_{d_{3},\{125\}} \oplus W^{\mathrm{u}_{1},3}_{d_{1},\{235\}} \end{array} $	$\{4,6,7\}$ user 4: $\bigcup_{x \in \{1235\}} W^{u_2,y_{()}}_{d_6,\{47x\}} \oplus W^{u_2,y_{()}}_{d_7,\{46x\}}$ user 6: $\bigcup_{x \in \{1235\}} W^{u_2,1}_{d_4,\{67x\}} \oplus W^{u_2,y_{()}}_{d_7,\{46x\}}$ user 7: $\bigcup_{x \in \{1235\}} W^{u_2,y_{()}}_{d_6,\{47x\}} \oplus W^{u_2,2}_{d_4,\{67x\}}$
$ \{1,2,3,6\} $ user 1: $W_{d_2,\{136\}}^{\mathfrak{u}_1,1} \oplus W_{d_3,\{126\}}^{\mathfrak{u}_1,1} \oplus W_{d_6,\{123\}}^{\mathfrak{u}_1,1} $ user 2: $W_{d_1,\{236\}}^{\mathfrak{u}_1,1} \oplus W_{d_3,\{126\}}^{\mathfrak{u}_1,2} \oplus W_{d_6,\{123\}}^{\mathfrak{u}_1,2} $ user 3: $W_{d_2,\{136\}}^{\mathfrak{u}_1,2} \oplus W_{d_1,\{236\}}^{\mathfrak{u}_1,2} \oplus W_{d_6,\{123\}}^{\mathfrak{u}_1,3} $ user 6: $W_{d_2,\{136\}}^{\mathfrak{u}_1,3} \oplus W_{d_3,\{126\}}^{\mathfrak{u}_1,3} \oplus W_{d_1,\{236\}}^{\mathfrak{u}_1,3} $	$ \begin{cases} 4,5,7 \\ \text{user } 4: \bigcup_{x \in \{1236\}} W^{\text{u}_2,y_{()}}_{d_5,\{47x\}} \oplus W^{\text{u}_2,y_{()}}_{d_7,\{45x\}} \\ \text{user } 5: \bigcup_{x \in \{1236\}} W^{\text{u}_2,1}_{d_4,\{57x\}} \oplus W^{\text{u}_2,y_{()}}_{d_7,\{45x\}} \\ \text{user } 7: \bigcup_{x \in \{1236\}} W^{\text{u}_2,y_{()}}_{d_5,\{47x\}} \oplus W^{\text{u}_2,2}_{d_4,\{57x\}} \end{cases} $

TABLE II Parallel user delivery when $K=7,\,s=4,\,\mathcal{G}_1^r=4$ and $\mathcal{G}_2^r=3,\,r\in[35]$

There should be 35 partitions in total while the table only showed 3 partitions.

The subfiles cached by user k can be written as

$$(W_{n,\mathcal{T}}: n \in [N], k \in \mathcal{T}, \mathcal{T} \subseteq [K]).$$
 (35)

When the file size F is sufficiently large, by the law of large numbers, the subfile size with high probability can be written by

$$|W_{n,\mathcal{T}}| \approx \left(\frac{M}{N}\right)^{|\mathcal{T}|} \left(1 - \frac{M}{N}\right)^{K-|\mathcal{T}|} = p^{|\mathcal{T}|} (1-p)^{K-|\mathcal{T}|}.$$
(36)

The delivery procedure can be characterized on three different levels: allocation between the server's and user's communication loads, inner-group coding (i.e., transmission in each group) and parallel delivery among groups.

1) Allocation between the server's and user's communication loads: Split each subfile $W_{n,\mathcal{T}}$, for $\mathcal{T} \subseteq [K] : \mathcal{T} \neq \emptyset$, into two non-overlapping mini-files

$$W_{n,\mathcal{T}} = \left(W_{n,\mathcal{T}}^{\mathbf{s}}, W_{n,\mathcal{T}}^{\mathbf{u}} \right),$$

where

$$|W_{n,\mathcal{T}}^{s}| = \lambda \cdot |W_{n,\mathcal{T}}|,$$

$$|W_{n,\mathcal{T}}^{u}| = (1-\lambda) \cdot |W_{n,\mathcal{T}}|,$$
(37)

and λ is a design parameter.

Mini-files $(W^s_{d_k, \mathcal{T} \setminus \{k\}} : k \in [K])$ are to be sent by the server using the original decentralized coded caching scheme [2]. The corresponding transmission delay is

$$\lambda R_{\rm s} = \lambda \frac{1 - M/N}{M/N} \left(1 - \left(1 - \frac{M}{N} \right)^K \right),\tag{38}$$

where $R_{\rm s}$ coincides with the definition in (17c).

Mini-files $(W^{u}_{d_{k},\mathcal{T}\setminus\{k\}}: k \in [K])$ are to be sent by users using *parallel user delivery* described in Section V-B3. The corresponding transmission rate is

$$R_1 = (1 - \lambda)R_{\rm u},\tag{39}$$

where $R_{\rm u}$ is transmission bits normalized by F sent in the cooperation network.

Since subfile $W_{d_k,\emptyset}$ is not cached by any user and must be sent exclusively from the server, the corresponding transmission delay for sending $(W_{d_k,\emptyset} : k \in [K])$ is

$$R_{\emptyset} = K \left(1 - \frac{M}{N} \right)^{K},\tag{40}$$

where R_{\emptyset} coincides with the definition in (17b).

By (38), (39) and (40), we have

$$R_1 = R_{\emptyset} + \lambda R_s,$$

$$R_2 = (1 - \lambda) R_u.$$
(41)

According to (8), we have $T_{\text{decentral}} = \max\{R_1, R_2\}$. The parameter λ is chosen such that $T_{\text{decentral}}$ is minimized.

Remark 5 (Choice of λ). If $R_u < R_{\emptyset}$, then the inequality $R_2 \leq R_1$ always holds. In this case,

$$T_{\text{decentral}} = R_{\emptyset}.$$

If $R_u \ge R_{\emptyset}$, solving $R_1 = R_2$ yields $\lambda = \frac{R_u - R_{\emptyset}}{R_s + R_u}$ and

$$T_{\text{decentral}} = \frac{R_{\text{s}}R_{\text{u}}}{R_{\text{s}} + R_{\text{u}} - R_{\emptyset}}.$$

2) Inner-group coding: Given parameters $(s, \mathcal{G}, \mathbf{p}, \gamma)$ where $s \in [K - 1]$, $\mathcal{G} \subseteq [K]$, $\mathbf{p} \in \{\mathbf{u}, \mathbf{u}_1, \mathbf{u}_2\}$ with indicators $\mathbf{u}, \mathbf{u}_1, \mathbf{u}_2$ described later in Section V-B3 and $\gamma \in \mathbb{Z}^+$, we present how to successfully deliver

$$(W_{d_k,\mathcal{S}\setminus\{k\}}^{\mathsf{p}}: \forall \mathcal{S} \subseteq [K], |\mathcal{S}| = s, \mathcal{G} \subseteq \mathcal{S})$$

to every user $k \in \mathcal{G}$ through user cooperation.

Split each $W_{d_k, S \setminus \{k\}}^{p}$ into $(|\mathcal{G}| - 1)\gamma$ non-overlapping fragments of equal size, i.e.,

$$W_{d_k,\mathcal{S}\backslash\{k\}}^{\mathbf{p}} = \left(W_{d_k,\mathcal{S}\backslash\{k\}}^{\mathbf{p},l} : l \in [(|\mathcal{G}|-1)\gamma]\right),\tag{42}$$

and each user $k \in \mathcal{G}$ takes turn to broadcast XOR symbols

$$X_{k,\mathcal{G},s}^{\mathbf{p}} \triangleq \bigoplus_{j \in \mathcal{G} \setminus \{k\}} W_{d_j,\mathcal{S} \setminus \{j\}}^{\mathbf{p},l(j,\mathcal{G},\mathcal{S})}, \tag{43}$$

where $l(k, \mathcal{G}, \mathcal{S}) \in [(|\mathcal{G}| - 1)\gamma]$ is a function of $(k, \mathcal{G}, \mathcal{S})$ which avoids redundant transmission of any fragments. The XOR symbol $X_{k,\mathcal{G},s}^{p}$ will be received and decoded by the remaining users in \mathcal{G} .

For each group \mathcal{G} , inner-group coding will recover in total $\binom{K-|\mathcal{G}|}{s-|\mathcal{G}|}$ of $W_{d_k,\mathcal{S}\setminus\{k\}}^p$, and each XOR symbol $X_{k,\mathcal{G},s}^p$ in (43) contains fragments required by $|\mathcal{G}| - 1$ users in \mathcal{G} .

3) Parallel delivery among groups: In order to provide parallel delivery among groups, as well as avoid redundant transmission of any content among all groups, we need to carefully design how to partition groups and how signals are transmitted among groups.

The parallel user delivery consists of (K-1) rounds characterized by s = 2, ..., K. In each round, mini-files

$$(W^{\mathbf{u}}_{d_k,\mathcal{T}\setminus\{k\}}: \forall \mathcal{T} \subseteq [K], |\mathcal{T}| = s, k \in [K])$$

are recovered through user cooperation. Based on K, s and α_{max} , i.e., the maximum number of users allowed for parallel transmission, the delivery strategy of the users is divided into 3 cases:

Case 1: [K/s] > α_{max}. In this case, α_{max} users are allowed to send data simultaneously. Select s · α_{max} users from all users and divide them into α_{max} groups of equal size s. The total number of such kind partition is

$$\beta_1 \triangleq \frac{\binom{K}{s}\binom{K-s}{s}\cdots\binom{K-s(\alpha_{\max}-1)}{s}}{\alpha_{\max}!}.$$
(44)

In each partition, each user is selected from α_{max} groups an individual group and sends data in parallel.

 Case 2: [^K/_s] ≤ α_{max} and (K mod s) < 2. In this case, every s users form a group. Choose [^K/_s]s users from all users and partition them into [^K/_s] groups of equal size s. The total number of such kind partition is

$$\beta_2 \triangleq \frac{\binom{K}{s}\binom{K-s}{s}\cdots\binom{K-s(\lfloor\frac{K}{s}\rfloor-1)}{s}}{\lfloor\frac{K}{s}\rfloor!}.$$
(45)

In each partition, each user is selected from $\lfloor \frac{K}{s} \rfloor$ groups an individual group and sends data in parallel

Case 3: [K/s] ≤ α_{max} and (K mod s) ≥ 2. In this case, every s users form a group, resulting in [K/s] groups consisting of s[K/s] users. The remaining (K mod s) users forms another group. The total number of such kind partition is

$$\beta_3 = \beta_2. \tag{46}$$

In each partition, each user is selected from $\lceil \frac{K}{s} \rceil$ groups an individual group and sends data in parallel

Thus the exact number of users who parallelly send signals can be written as follows:

$$\alpha_{\rm D} = \begin{cases} \alpha_{\rm max}, & \text{case 1,} \\ \lfloor \frac{K}{s} \rfloor, & \text{case 2,} \\ \lceil \frac{K}{s} \rceil, & \text{case 3.} \end{cases}$$
(47)

Note that for case $c \in \{1, 2, 3\}$, each group \mathcal{G} among $[\beta_c]$ partitions re-appears

$$N_{\mathcal{G}} \triangleq \frac{\binom{K-s}{s} \cdots \binom{K-s \cdot (\alpha_{\mathrm{D}}-1)}{s}}{(\alpha_{\mathrm{D}}-1)!}$$
(48)

times.

Now we present our decentralized scheme for these three cases in details.

Case 1 ($\lceil \frac{K}{s} \rceil > \alpha_{\max}$): Consider a partition $r \in [\beta_1]$, denoted as

$$\mathcal{G}_1^r,\ldots,\mathcal{G}_{\alpha_{\mathrm{D}}}^r,$$

where $|\mathcal{G}_i^r| = s$ and $\mathcal{G}_i^r \cap \mathcal{G}_j^r = \emptyset$, $\forall i, j \in [\alpha_D]$ and $i \neq j$.

Since each group \mathcal{G}_i^r re-appears $N_{\mathcal{G}_i^r}$ times among $[\beta_1]$ partitions, and $(|\mathcal{G}_i^r| - 1)$ users take turns to broadcast XOR symbol (43) in each group \mathcal{G}_i^r , in order to guarantee that each group sends unique fragments without repetition, we split each mini-file $W_{d_k, \mathcal{S} \setminus \{k\}}^{\mathfrak{u}}$ into $(|\mathcal{G}_i^r| - 1)N_{\mathcal{G}_i^r}$ fragments of equal size.

Groups \mathcal{G}_i^r , $r \in [\beta_1]$ and $i \in [\alpha_D]$, performs inner group coding (see Section (V-B2)) with parameters

$$(s, \mathcal{G}_i^r, \mathbf{u}, N_{\mathcal{G}_i^r})$$

for all s satisfying $\lceil \frac{K}{s} \rceil > \alpha_{\max}$. For each round r, all groups $\mathcal{G}_1^r, \ldots, \mathcal{G}_{\alpha_D}^r$ parallelly send XOR symbols containing $|\mathcal{G}_i^r| - 1$ fragments required by other users of its group. By the fact that the partitioned groups traverse every set \mathcal{T} , i.e.,

$$\mathcal{T} \subseteq \{\mathcal{G}_1^r \cup \ldots \cup \mathcal{G}_{\alpha_{\mathrm{D}}}^r\}_{r=1}^{\beta_1}, \forall \mathcal{T} \subseteq [K] : |\mathcal{T}| = s,$$

and since inner group coding enables each group \mathcal{G}_i^r to recover

$$(W^{\mathbf{u}}_{d_k,\mathcal{S}\setminus\{k\}}: \forall \mathcal{S} \subseteq [K], |\mathcal{S}| = s, \mathcal{G}^r_i \subseteq \mathcal{S}, k \in [K]),$$

we are able to recover all required mini-files

$$(W^{\mathbf{u}}_{d_k,\mathcal{T}\setminus\{k\}}:\forall\mathcal{T}\subseteq[K],|\mathcal{T}|=s,k\in[K]).$$

The transmission delay of case 1 at round s is thus

$$R_{\text{case1}}^{u}(s) \triangleq \sum_{r \in [\beta_{1}]} \sum_{k \in \mathcal{G}_{i}^{r}} |X_{k,\mathcal{G}_{i}^{r},s}^{u}|$$

$$= \beta_{1} |\mathcal{G}_{i}^{r}| \frac{|W_{d_{k},\mathcal{T} \setminus \{k\}}^{u}|}{(|\mathcal{G}_{i}^{r}| - 1)N_{\mathcal{G}_{i}^{r}}}$$

$$\stackrel{(a)}{\equiv} \frac{K\binom{K-1}{s-1}}{\alpha_{\mathrm{D}}(s-1)} |W_{d_{k},\mathcal{T} \setminus \{k\}}^{u}|$$

$$= \frac{K\binom{K-1}{s-1}}{\alpha_{\mathrm{max}}(s-1)} (1-\lambda) p^{s-1} (1-p)^{K-s+1}, \qquad (49)$$

where (a) follows by (48).

Case 2 ($\lceil \frac{K}{s} \rceil \le \alpha_{\max}$ and ($K \mod s$) < 2): We apply the same delivery procedure as case 1, except that β_1 is replaced by β_2 and $\alpha_D = \lfloor \frac{K}{s} \rfloor$, and obtain transmission delay of each round s:

$$R_{case2}^{u}(s) = \frac{K\binom{K-1}{s-1}}{\alpha_D(s-1)} |W_{d_k,\mathcal{T}\setminus\{k\}}^{u}| = \frac{K\binom{K-1}{s-1}}{\lfloor \frac{K}{s} \rfloor (s-1)} (1-\lambda) p^{s-1} (1-p)^{K-s+1}.$$
(50)

Case 3 ($\lceil \frac{K}{s} \rceil \le \alpha_{\max}$ and $(K \mod s) \ge 2$): Consider a partition $r \in [\beta_3]$, denoted as

 $\mathcal{G}_1^r,\ldots,\mathcal{G}_{\alpha_{\mathrm{D}}}^r,$

where $\mathcal{G}_i^r \subseteq [K]$, $\mathcal{G}_i^r \cap \mathcal{G}_j^r = \emptyset$, $\forall i, j \in [\alpha_{\mathsf{D}} - 1]$ and $i \neq j$ and $\mathcal{G}_{\alpha_{\mathsf{D}}}^r = [K] \setminus (\mathcal{G}_1, \dots, \mathcal{G}_{\alpha_{\mathsf{D}} - 1}^r)$ with

$$|\mathcal{G}_i^r| = s, \ |\mathcal{G}_{\alpha_{\mathrm{D}}}^r| = K \mod s.$$

Since group $\mathcal{G}_i^r : i \in [\alpha_D - 1]$ and $\mathcal{G}_{\alpha_D}^r$ have different size, we further split each mini-file $W^{\mathrm{u}}_{d_k, \mathcal{T} \setminus \{k\}}$ into 2 non-overlapping fragments such that

$$|W_{d_k,\mathcal{T}\backslash\{k\}}^{\mathbf{u}_1}| = \lambda_2 |W_{d_k,\mathcal{T}\backslash\{k\}}^{\mathbf{u}}|,$$

$$|W_{d_k,\mathcal{T}\backslash\{k\}}^{\mathbf{u}_2}| = (1-\lambda_2) |W_{d_k,\mathcal{T}\backslash\{k\}}^{\mathbf{u}}|,$$
(51)

where $\lambda_2 \in [0, 1]$ is a designed parameter which should satisfy (52).

Split each mini-files $W^{u_1}_{d_k, S \setminus \{k\}}$ and $W^{u_2}_{d_k, S \setminus \{k\}}$ into fragments of equal size:

$$\begin{split} W^{\mathbf{u}_1}_{d_k,\mathcal{S}\backslash\{k\}} &= \left(W^{\mathbf{u}_1,l}_{d_k,\mathcal{S}\backslash\{k\}} : l \in [(s-1)N_{\mathcal{G}^r_i}] \right), \\ W^{\mathbf{u}_2}_{d_k,\mathcal{S}\backslash\{k\}} &= \left(W^{\mathbf{u}_2,l}_{d_k,\mathcal{S}\backslash\{k\}} : \\ l \in \left[\left(|\mathcal{G}^r_{\alpha_{\mathrm{D}}}| - 1 \right) \binom{s-1}{|\mathcal{G}^r_{\alpha_{\mathrm{D}}}| - 1} N_{\mathcal{G}^r_i} \right] \right). \end{split}$$

Following the similar encoding operation in (43), group $\mathcal{G}_i^r : i \in [\alpha_D - 1]$ and group $\mathcal{G}_{\alpha_D}^r$ send the following XOR symbols respectively:

$$(X_{k,\mathcal{G}_{i}^{r},s}^{\mathbf{u}_{1}}:k\in\mathcal{G}_{i}^{r})_{i=1}^{(\alpha_{\mathrm{D}}-1)},$$
$$(X_{k,\mathcal{G}_{\alpha_{\mathrm{D}}},s}^{\mathbf{u}_{2}}:k\in\mathcal{G}_{\alpha_{\mathrm{D}}}^{r}).$$

For each $s \in \{2, ..., K\}$, the transmission delay for sending XOR symbols above by group $\mathcal{G}_i^r : i \in [\alpha_{\mathrm{D}} - 1]$ and group $\mathcal{G}_{\lceil \frac{K}{s} \rceil}^r$ can be written as

$$R_{\text{case3}}^{\mathbf{u}_1}(s) = \frac{\lambda_2 K\binom{K-1}{s-1}}{(\alpha_{\text{D}}-1)(s-1)} \cdot |W_{d_k,\mathcal{T}\setminus\{k\}}^{\mathbf{u}}|,$$

$$R_{\text{case3}}^{\mathbf{u}_2}(s) = \frac{(1-\lambda_2) K\binom{K-1}{s-1}}{(K \mod s) - 1} \cdot |W_{d_k,\mathcal{T}\setminus\{k\}}^{\mathbf{u}}|,$$

respectively. Since $\mathcal{G}_i : i \in [\lfloor \frac{K}{s} \rfloor]$ and group $\mathcal{G}_{\lceil \frac{K}{s} \rceil}$ can send signals in parallel, by letting

$$R_{\text{case3}}^{u_1}(s) = R_{\text{case3}}^{u_2}(s), \tag{52}$$

we eliminate the parameter λ_2 and obtain the balanced transmission delay at users for case 3:

$$R_{\text{case3}}^{\text{u}}(s) \triangleq \frac{K\binom{K-1}{s-1}}{K-1-\lfloor\frac{K}{s}\rfloor} (1-\lambda)p^{s-1}(1-p)^{K-s+1}.$$
(53)

Remark 6. The condition $\lceil \frac{K}{s} \rceil > \alpha_{\max}$ in Case 1 implies that $s \leq \lceil \frac{K}{\alpha_{\max}} \rceil - 1$. In this regime, scheme of Case 1 is working and the delay is given in (50). If $s \geq \lceil \frac{K}{\alpha_{\max}} \rceil - 1$ and $(K \mod s) < 2$, scheme in Case 2 starts to work and the delay is given in (50); If $s \geq \lceil \frac{K}{\alpha_{\max}} \rceil - 1$ and $(K \mod s) \geq 2$, scheme in Case 3 starts to work and the delay is given in (53).

For each round $s \in \{2, \ldots, K\}$, all requested mini-files can be recovered by the delivery

strategies above. By Remark 6, the achievable delay caused by users' transmission is

$$R_{2} = (1 - \lambda) \frac{1}{\alpha_{\max}} \sum_{s=2}^{\lceil \frac{K}{\alpha_{\max}} \rceil^{-1}} \frac{s\binom{K}{s}}{s-1} p^{s-1} (1-p)^{K-s+1} + (1-\lambda) \sum_{s=\lceil \frac{K}{\alpha_{\max}} \rceil}^{K} \frac{K\binom{K-1}{s-1}}{f(K,s)} p^{s-1} (1-p)^{K-s+1},$$
(54)

$$= (1 - \lambda)R_{\rm u},\tag{55}$$

where $R_{\rm u}$ is defined in (17d) and

$$f(K,s) \triangleq \begin{cases} \lfloor \frac{K}{s} \rfloor (s-1), & (K \mod s) < 2, \\ K-1 - \lfloor K/s \rfloor, & (K \mod s) \ge 2. \end{cases}$$
(56)

For completeness, we formally describe the procedures of user-server tradeoff, inner-group coding and parallel user delivery, for a network with N files and K users in Algorithm 1.

VI. CONCLUSIONS

In this paper, we considered a cache-aided broadcast network with user cooperation where users can exchange data with each other via a shared link or a flexible routing network. We proposed two innovative coded caching schemes for centralized and decentralized placement respectively. Both schemes achieve a parallel gain and a cooperation gain in terms of communication delay by exploiting parallel transmission between the server and users and among the users themselves. Furthermore, we showed that for in centralized caching case, letting too many users parallelly send information could be harmful. The information theoretic converse bounds were established and we proved that the centralized scheme achieves the optimal transmission delay within a constant multiplicative gap in all regimes, and the decentralized scheme becomes order optimal when the cache size of each user is larger than a small threshold which tends to zero as the number of users tends to infinity. Our work indicates that user cooperation and coded caching both are promising techniques to reduce the transmission delay and should be jointly considered in the distributed system which suffers from data congestion problem. Algorithm 1 Delivery Phase in The Decentralized Scheme

 $\mathbf{d} \leftarrow (d_1, \ldots, d_K), \ \mathcal{T} \leftarrow \{\mathcal{T} \subset [K] : \mathcal{T} \neq \emptyset\}$ $(R_{\emptyset}, R_{\rm s}, R_{\rm u}) \leftarrow$ transmission delay defined in (17) $(\beta_1, \beta_2, \beta_3) \leftarrow$ integers defined in (44-46), $N_{\mathcal{G}} \leftarrow$ integers defined in (48) **procedure** USER-SERVER TRADEOFF $(R_{\emptyset}, R_{s}, R_{u})$ $W_{d_k,\mathcal{T}} \xrightarrow{\text{split}} \left(W_{d_k,\mathcal{T}}^{s}, W_{d_k,\mathcal{T}}^{u} \right), \forall k, \mathcal{T}, \text{ with} \\ |W_{d_k,\mathcal{T}}^{s}| = \lambda |W_{d_k,\mathcal{T}}|, |W_{d_k,\mathcal{T}}^{u}| = (1-\lambda)|W_{d_k,\mathcal{T}}|$ if $R_{\rm u} \leq R_{\emptyset}$ then $\mathcal{W}_{\mathbf{d}} \leftarrow \{W_{d_k,\mathcal{T}} : \forall k,\mathcal{T}\}$ Server sequentially sends $W_{d_k,\emptyset}, \forall k$ PARALLEL USER DELIVERY (\mathcal{W}_d) parallel else $\lambda \leftarrow (R_{\rm u} - R_{\emptyset})/(R_{\rm s} + R_{\rm u})$ $\mathcal{W}_{\mathbf{d}}^{\mathbf{u}} \leftarrow \{W_{d_k,\mathcal{T}}^{\mathbf{u}} : \forall k, \mathcal{T}\}, \mathcal{W}_{\mathbf{d}}^{\mathbf{s}} \leftarrow \{W_{d_k,\mathcal{T}}^{\mathbf{s}} : \forall k, \mathcal{T}\}$ Server sequentially sends $W_{d_k,\emptyset}$, $\forall k$ then sends \mathcal{W}^{s}_{d} using scheme in [2] parallel PARALLEL USER DELIVERY (\mathcal{W}_d^u) end if end procedure **procedure** PARALLEL USER DELIVERY (\mathcal{W}_d^u) for $s \in \{2, ..., K-1\}$ do $s^* \leftarrow (K \mod s)$ if $\left\lceil \frac{K}{s} \right\rceil > \alpha_{\max}$ then for $r \in [\beta_1]$ do Partition: $\{\mathcal{G}_1^r, ..., \mathcal{G}_{\alpha_{\max}}^r\}, |\mathcal{G}_i^r| = s, i \leq \alpha_{\max}$ For $i \in [\alpha_{\max}]$, parallelly do INNER-GROUP CODING $(s, \mathcal{G}_i^r, \mathbf{u}, N_{\mathcal{G}_i^r})$ end for else if $s^* < 2$ and $\left\lceil \frac{K}{s} \right\rceil \leq \alpha_{\max}$ then for $r \in [\beta_2]$ do Partition: $\{\mathcal{G}_1^r, .., \mathcal{G}_{\lfloor \frac{K}{s} \rfloor}^r\}, \ |\mathcal{G}_i^r| = s, i \leq \lfloor \frac{K}{s} \rfloor$ For $i \in [\lfloor \frac{K}{s} \rfloor]$ parallelly do INNER-GROUP CODING $(s, \mathcal{G}_i^r, \mathbf{u}, N_{\mathcal{G}_i^r})$ end for else $W_{n,\mathcal{T}}^{\mathsf{u}} \xrightarrow{\mathsf{split}} \left(W_{n,\mathcal{T}}^{\mathsf{u}_1}, W_{n,\mathcal{T}}^{\mathsf{u}_2} \right), \ \frac{|W_{n,\mathcal{T}}^{\mathsf{u}_1}|}{|W_{n,\mathcal{T}}^{\mathsf{u}_2}|} = \frac{\lfloor \frac{K}{s} \rfloor(s-1)}{s^*-1}$ for $r \in [\beta_3]$ do Partition: $\{\mathcal{G}_1^r, .., \mathcal{G}_{\lceil K \rceil}^r\}$ with $\begin{aligned} |\mathcal{G}_{i}^{r}| &= s, i \leq \lfloor \frac{\bar{k}}{s} \rfloor; |\mathcal{G}_{\lceil \frac{K}{s} \rceil}| = s^{*} \\ \text{parallel} \begin{cases} \text{INNER-GROUP CODING } (s, \mathcal{G}_{i}^{r}, \mathbf{u}_{1}, N_{\mathcal{G}_{i}^{r}}), \forall i \\ \text{INNER-GROUP CODING with parameters: } (s, \mathcal{G}_{\lceil \frac{K}{s} \rceil}^{r}, \mathbf{u}_{2}, {s-1 \choose |\mathcal{G}_{\lceil \frac{K}{s} \rceil}^{r}|^{-1}}) N_{\mathcal{G}_{\lceil \frac{K}{s} \rceil}^{r}}) \end{cases} \end{aligned}$ end for end if end for end procedure **procedure** INNER-GROUP CODING $(s, \mathcal{G}, \mathbf{p}, \gamma)$
$$\begin{split} W_{n,\mathcal{T}}^{\mathsf{p}} & \xrightarrow{\text{split}} \left(W_{n,\mathcal{T}}^{\mathsf{p},l} : l \in [(|\mathcal{G}| - 1)\gamma] \right) \\ \mathbf{for} \ \mathcal{S} \subseteq [K] : |\mathcal{S}| = s, \mathcal{G} \subseteq \mathcal{S} \ \mathbf{do} \\ X_{k,\mathcal{G},s}^{\mathsf{p}} \leftarrow \oplus_{j \in \mathcal{G} \setminus \{k\}} W_{d_{j},\mathcal{S} \setminus \{j\}}^{\mathsf{p},l(j,\mathcal{G},\mathcal{S})}, \forall k \in \mathcal{G} \end{split}$$
end for end procedure

APPENDIX A

PROOF OF THE CONVERSE

The proof of the lower bound follows similar idea from [1]. Note that due to the flexibility of cooperation network, the connection and partitioning status between users can change during the delivery phase, we can not drive the lower bound directly as in [1]. Moreover, the parallel transmission of the server and many users results in abundant transmitting signals, making the scenario more sophisticated.

Let T_1^* and T_2^* denote the optimal rate sent by the server and each user. We first consider an ideal case where every user is served by a exclusive server and user, which both store full files in the database, then we easy to obtain $T^* \ge \frac{1}{2}(1 - \frac{M}{N})$.

Next, consider the first s users with cache contents $Z_1, ..., Z_s$. Define $X_{1,0}$ to be the signal sent by the server, and $X_{1,1}, ..., X_{1,\alpha_{\max}}$ to be the signals sent by the α_{\max} users, respectively, where $X_{j,i} \in [\lfloor 2^{T_2^*F} \rfloor]$ for $j \in [s]$ and $i \in [\alpha_{\max}]$. Assume that $W_1, ..., W_s$ is determined by $X_{1,0}, X_{1,1}, ..., X_{1,\alpha_{\max}}$ and $Z_1, ..., Z_s$. Also, define $X_{2,0}, X_{2,1}, ..., X_{2,\alpha_{\max}}$ to be the signals which enable the users to decode $W_{s+1}, ..., W_{2s}$. Continue the same process such that $X_{\lfloor N/s \rfloor, 0}, X_{\lfloor N/s \rfloor, 1}, ..., X_{\lfloor N/s \rfloor, \alpha_{\max}}$ are the signals which enable the users to decode $W_{s+1}, ..., X_{\lfloor N/s \rfloor, 0}$, and

$$X_{1,1},\ldots,X_{1,lpha_{\max}},\ldots,X_{\lfloor N/s \rfloor,1},\ldots,X_{\lfloor N/s \rfloor,lpha_{\max}}$$

to determine $W_1, \ldots, W_{s \lfloor N/s \rfloor}$. Let

$$\mathbf{X}_{1:\alpha_{\max}} \triangleq (X_{1,1}, \dots, X_{1,\alpha_{\max}}, \dots, X_{\lfloor N/s \rfloor, 1}, \dots, X_{\lfloor N/s \rfloor, \alpha_{\max}})$$

By the definitions of T_1^* , T_2^* and the encoding function (5b), we have

$$H(X_{1,0},\ldots,X_{\lfloor N/s\rfloor,0}) \le \lfloor N/s \rfloor T_1^* F,$$
(57a)

$$H(\mathbf{X}_{1:\alpha_{\max}}) \le \lfloor N/s \rfloor \alpha_{\max} T_2^* F,$$
(57b)

$$H(\mathbf{X}_{1:\alpha_{\max}}, Z_1, \dots, Z_s) \le KMF.$$
(57c)

Consider then the cut separating $X_{1,0}, \ldots, X_{\lfloor N/s \rfloor,0}$, $\mathbf{X}_{1:\alpha_{\max}}$, and Z_1, \ldots, Z_s from the corre-

sponding s users. By the cut-set bound and (57), we have

$$\lfloor \frac{N}{s} \rfloor sF \le \lfloor \frac{N}{s} \rfloor T_1^*F + KMF,$$
(58)

$$\lfloor \frac{N}{s} \rfloor sF \le \lfloor \frac{N}{s} \rfloor T_1^*F + sMF + \lfloor \frac{N}{s} \rfloor \alpha_{\max} T_2^*F.$$
(59)

Since we have $T^* \ge T_1^*$ and $T^* \ge \max\{T_1^*, T_2^*\}$ from the above definition, solving for T^* and optimizing over all possible choices of s, we obtain

$$T^* \ge \max_{s \in [K]} \left(s - \frac{KM}{\lfloor N/s \rfloor}\right),\tag{60a}$$

$$T^* \ge \max_{s \in [K]} \left(s - \frac{sM}{\lfloor N/s \rfloor}\right) \frac{1}{1 + \alpha_{\max}}.$$
(60b)

APPENDIX B

PROOF OF THEOREM 3

We prove that T_{central} is within a constant multiplicative gap of the minimum feasible delay T^* for all values of M. To prove the result, we compare them in the following regimes.

- If $0.6393 < t < \lfloor K/\alpha \rfloor - 1$, from Theorem 1, we have

$$T^* \ge \left(s - \frac{Ms}{\lfloor N/s \rfloor}\right) \frac{1}{1 + \alpha_{\max}}$$

$$\stackrel{(a)}{\ge} \frac{1}{12} \cdot K\left(1 - \frac{M}{N}\right) \frac{1}{1 + t} \cdot \frac{1}{1 + \alpha_{\max}},$$
(61)

where (a) follows from [1, Theorem 3]. Then we have

$$\frac{T_{\text{central}}}{T^*} \leq 12 \cdot \frac{(1 + \alpha_{\max})(1 + t)}{1 + t + \alpha t} \\
= 12 \cdot \frac{(1 + \alpha_{\max})}{1 + \alpha t/(1 + t)} \\
\leq 12 \cdot \frac{(1 + \alpha_{\max})}{1 + \alpha \cdot 0.6393/(1 + 0.6393)} \\
\leq 31,$$
(62)

where the last inequality holds since we can choose $\alpha = \alpha_{max}$.

• If $t > \lfloor K/\alpha \rfloor - 1$, we have

$$\frac{T_{\text{central}}}{T^*} \leq \frac{K(1-\frac{M}{N})\frac{1}{1+t+\alpha(\lfloor K/\alpha \rfloor - 1)}}{\frac{1}{2}(1-\frac{M}{N})} \\
= \frac{2K}{1+t+\alpha(\lfloor K/\alpha \rfloor - 1)} \\
\stackrel{(a)}{\leq} \frac{2K}{K+KM/N} \\
\leq 2,$$
(63)

where (a) follows from that we can choose $\alpha = 1$.

• If $t \leq 0.6393$, setting s = 0.275N, we have

$$T^* \ge s - \frac{KM}{\lfloor N/s \rfloor}$$

$$\stackrel{(a)}{\ge} s - \frac{KM}{N/s - 1}$$

$$= 0.275N - t \cdot 0.3793N$$

$$\ge 0.0325N > \frac{1}{31} \cdot N,$$
(64)

where (a) holds since $\lfloor x \rfloor \ge x - 1$ for any $x \ge 1$. Note that for all values of M, the transmission delay

$$T_{\text{central}} \le \min\{K, N\}.$$
(65)

Combining with (64) and (65), we have

$$\frac{T_{\rm central}}{T^*} \le 31$$

APPENDIX C

PROOF OF COROLLARY 1

The function R_u has three distinct forms for different values of α_{\max} . Thus, we discuss R_u in three regimes of α_{\max} : $\alpha_{\max} = \lfloor \frac{K}{2} \rfloor$, $\alpha_{\max} = 1$ and $1 < \alpha_{\max} < \lfloor \frac{K}{2} \rfloor$ respectively. For convenience, we define q = 1 - p.

A. $\alpha_{\max} = \lfloor \frac{K}{2} \rfloor$

When $\alpha_{\max} = \lfloor \frac{K}{2} \rfloor$, we have

$$R_{u} = R_{u-f}$$

$$\triangleq \sum_{s=2}^{K} \frac{K\binom{K-1}{s-1}}{f(K,s)} p^{s-1} q^{K-s+1},$$
(66)

where R_{u-f} denotes the user's transmission rate for a fully flexible cooperation network with $\alpha_{\max} = \lfloor \frac{K}{2} \rfloor$. In the fully flexible cooperation network, at most $\lfloor \frac{K}{2} \rfloor$ users are allowed to transmit messages simultaneously, in which the user transmission turns to unicast. Note that in each term of the summation:

$$\frac{K\binom{K-1}{s-1}}{f(K,s)} \leq \frac{K\binom{K-1}{s-1}}{K-1-\frac{K}{s}} = \left(\frac{K}{K-1} + \frac{\left(\frac{K}{K-1}\right)^2}{s-\frac{K}{K-1}}\right) \cdot \binom{K-1}{s-1} \\ \leq \frac{K\binom{K-1}{s-1}}{K-1} + \frac{2K\binom{K}{s}}{(K-1)(K-2)},$$
(67)

where the last inequality holds by $s \ge \frac{K}{K-1} + \frac{K-2}{K-1} = 2$ and

$$\frac{\left(\frac{K}{K-1}\right)^2}{s - \frac{K}{K-1}} \binom{K-1}{s-1} = \frac{K^2 \binom{K-1}{s-1}}{(K-1)(K-2)} \cdot \frac{\frac{K-2}{K-1}}{s - \frac{K}{K-1}}$$
$$\leq \frac{K^2 \binom{K-1}{s-1}}{(K-1)(K-2)} \cdot \frac{\frac{K-2}{K-1} + \frac{K}{K-1}}{s - \frac{K}{K-1} + \frac{K}{K-1}}$$
$$= \frac{2K}{(K-1)(K-2)} \cdot \binom{K}{s}.$$

Therefore, by (67), R_{u-f} can be rewritten as

$$\begin{split} R_{\text{u-f}} &\leq \frac{K}{K-1} \sum_{s=2}^{K} \binom{K-1}{s-1} p^{s-1} q^{K-s+1} + \\ &\frac{2K}{(K-1)(K-2)} \sum_{s=2}^{K} \binom{K}{s} p^{s-1} q^{K-s+1} \\ \stackrel{i &\triangleq s-1}{=} \frac{Kq}{K-1} \cdot \sum_{i=1}^{K-1} \binom{K-1}{i} p^{i} q^{K-1-i} + \\ &\frac{2Kq/p}{(K-1)(K-2)} \cdot \sum_{s=2}^{K} \binom{K}{s} p^{s} q^{K-s} \\ &= \frac{Kq}{K-1} \left(1-q^{K-1}\right) + \frac{2Kq/p}{(K-1)(K-2)} \\ &\cdot \left(1-q^{K}-Kpq^{K-1}\right). \end{split}$$

APPENDIX D

PROOF OF THEOREM 5

Before giving the proof of Theorem 5, we first introduce the following two lemmas.

Lemma 1. Given arbitrary convex function $g_1(p)$ and arbitrary concave function $g_2(p)$, if they intersect at two points with $p_1 < p_2$, then $g_1(p) \le g_2(p)$ for all $p \in [p_1, p_2]$.

Lemma 2. For memory size $0 \le p \le 1$ and maximum number of allowed users $1 \le \alpha_{\max} \le \lfloor \frac{K}{2} \rfloor$, we have

$$R_{u} \geq R_{\emptyset}$$
, for all $p \in [p_{th}, 1]$.

Proof. When $\alpha_{\max} = \lfloor \frac{K}{2} \rfloor$, from Equation (17d), we have

$$R_{u}|_{\alpha_{\max}=\lfloor\frac{K}{2}\rfloor} = \sum_{s=2}^{K} \frac{K\binom{K-1}{s-1}}{f(K,s)} p^{s-1} (1-p)^{K-s+1}$$
(68a)

$$\stackrel{x \triangleq s-1}{\geq} \frac{K}{K} \sum_{x=1}^{K-1} \binom{K-1}{x} p^x (1-p)^{K-x}$$
(68b)

$$= (1-p) \cdot (1-(1-p)^{K-1}) \triangleq \underline{R}_{u-f}, \tag{68c}$$

where (68a) to (68b) utilize the fact that $\frac{K}{K-1-\lfloor\frac{K}{s}\rfloor} > \frac{K}{K-1}$. Thus,

$$R_{\mathrm{u}} \ge R_{\mathrm{u}}|_{\alpha_{\mathrm{max}} = \lfloor \frac{K}{2} \rfloor} \ge \underline{R}_{\mathrm{u-f}}$$

We can rewrite $R_{\emptyset}(p)$ as

$$R_{\emptyset}(p) = K(1-p)^{K}$$

Since $\frac{\partial^2 \underline{R}_{u-f}(p)}{\partial p^2} < 0$ and $\frac{\partial^2 \underline{R}_{\emptyset}(p)}{\partial p^2} > 0$, $\underline{R}_{u-f}(p)$ is a concave function while $R_{\emptyset}(p)$ is a convex function, and they intersect at $p_1 = p_{\text{th}} = 1 - \left(\frac{1}{K+1}\right)^{\frac{1}{K-1}}$ and $p_2 = 1$ while $p_{\text{th}} \leq 1$. Therefore, by Lemma 1, for all $p \in [p_{\text{th}}, 1]$, we have

$$R_{\rm u} \ge R_{\rm u-f} \ge \underline{R}_{\rm u-f} \ge R_{\emptyset}$$

Define $T'_{\text{decentral}} \triangleq \frac{R_s R_u}{R_s + R_u - R_{\emptyset}}$, which can be written in another form as

$$T'_{\text{decentral}} = R_{\emptyset} + \frac{(R_{\text{s}} - R_{\emptyset})(R_{\text{u}} - R_{\emptyset})}{R_{\text{u}} + R_{\text{s}} - R_{\emptyset}}.$$
(69)

If $R_{u} \leq R_{\emptyset}$, then $T'_{decentral} \leq R_{\emptyset}$, otherwise $T'_{decentral} \geq R_{\emptyset}$.

Let q = 1 - p for convenience. Eq. (69) indicates that the value of $T_{\text{decentral}}/T^*$ is divided into bounded and unbounded regions:

• If $p \ge p_{\text{th}}$, then

$$\frac{T_{\text{decentral}}}{T^*} = \frac{T'_{\text{decentral}}|_{p \ge p_{\text{th}}}}{T^*} \le \frac{T'_{\text{decentral}}}{T^*},\tag{70}$$

which is bounded by a constant.

• If $p < p_{\text{th}}$, it is not sure whether R_{u} is greater than R_{\emptyset} or not. Therefore,

$$\frac{T_{\text{decentral}}}{T^*} = \max\{\frac{R_{\emptyset}|_{p < p_{\text{th}}}}{T^*}, \frac{T_{\text{decentral}}'|_{p < p_{\text{th}}}}{T^*}\} \\
\leq \max\{\frac{R_{\emptyset}}{T^*}, \frac{T_{\text{decentral}}'}{T^*}\},$$
(71)

which might be unbounded except for $\alpha_{max} = 1$. Now we inspect the following different situations. A. Bounded Region for $\alpha_{\max} = \lfloor \frac{K}{2} \rfloor$ When $p \ge p_{\text{th}}$

From (21) and (17c),

$$\bar{R}_{u-f} = \frac{K}{K-1} \cdot \left(q - q^{K}\right) + \frac{2K}{(K-1)(K-2)} \cdot \frac{q}{p} \left(1 - q^{K} - Kpq^{K-1}\right)$$
(72)

$$\stackrel{(a)}{\leq} \frac{K}{K-1} \cdot \left(q - q^{K}\right) + \frac{2K}{(K-1)(K-2)} \\ \cdot \frac{q}{p} \left(1 - \left(1 - Kp\right) - Kpq^{K-1}\right)$$
(73)

$$= \frac{K(3K-2)}{(K-1)(K-2)} \cdot \left(q - q^{K}\right),$$
(74)

$$R_{\rm s} = \frac{q}{p} \left(1 - q^K \right) \stackrel{(b)}{\leq} \frac{q}{p} \left(1 - \left(1 - Kp \right) \right) = Kq,\tag{75}$$

where (a) and (b) both follow from inequality

$$\left(1-p\right)^{K} \ge \left(1-Kp\right). \tag{76}$$

Then, by Remark 4 and (74), (75) and (17b),

$$T_{\text{decentral}}'|_{\alpha_{\max} = \lfloor \frac{K}{2} \rfloor} \leq \frac{Kq \cdot \frac{K(3K-2)}{(K-1)(K-2)} (q - q^K)}{Kq + \frac{K(3K-2)}{(K-1)(K-2)} (q - q^K) - Kq^K} = \left(3 - \frac{2}{K}\right) \cdot q.$$
(77)

By Lemma 2, $T^* \ge \frac{1}{2}q$. Combine it with (77) yields

$$\frac{T_{\text{decentral}}}{T^*} \le \frac{T'_{\text{decentral}}|_{\alpha_{\max}}}{T^*} \le 6 - \frac{4}{K} < 6.$$

B. Bounded Gap for $\alpha_{max} = 1$

From Lemma 2, eq. (20) and (76),

$$\bar{R}_{u-s} = \frac{q}{p} \left(1 - \frac{5}{2} K p q^{K-1} - 4 q^{K} + \frac{3(1 - q^{K+1})}{(K+1)p} \right) \\
\leq \frac{q}{p} \left(1 - \frac{5}{2} K p q^{K-1} - 4 q^{K} + \frac{3(K+1)p}{(K+1)p} \right) \\
= \frac{q}{p} \left(4 \cdot (1 - q^{K}) - \frac{5}{2} K p q^{K-1} \right) \\
< 4R_{s},$$
(78)

$$T^* \ge \max_{s \in [K]} \left(s - \frac{sM}{\lfloor N/s \rfloor} \right) \frac{1}{1 + \alpha_{\max}}.$$
(79)

Recalling the results in [2, Appendix B], we have

$$\frac{R_{\rm s}}{\max_{s\in[K]}\left(s-\frac{sM}{\lfloor N/s\rfloor}\right)} \le 12.$$

From this result and combining (78) and (79) together, we have

$$\frac{R_{\rm s}}{T^*} \le 12(1 + \alpha_{\rm max}), \ \frac{\bar{R}_{\rm u-s}}{T^*} \le 48(1 + \alpha_{\rm max}).$$
(80)

When $p \leq p_{\text{th}}$, by Remark 4 and (80), we have

$$\frac{T_{\text{decentral}}}{T^*} \le \frac{R_{\text{s}}}{T^*} \le 12(1 + \alpha_{\max}) \le 24.$$
(81)

When $p \ge p_{\text{th}}$, by Remark 4, and since $T'_{\text{decentral}}|_{\alpha_{\max}=1} \le \min\{\bar{R}_{\text{u-s}}, R_{\text{s}}\}$,

$$\frac{T_{\text{decentral}}}{T^*} = \frac{T'_{\text{decentral}}|_{\alpha_{\text{max}}=1}}{T^*} \\
\leq \frac{\min\{\bar{R}_{u-s}, R_s\}}{T^*} \\
\leq \min\{12(1+\alpha_{\text{max}}), 48(1+\alpha_{\text{max}})\} \\
= 24.$$
(82)

C. Bounded Gap for $1 < \alpha_{\max} < \lfloor \frac{K}{2} \rfloor$ When $p \ge p_{\text{th}}$

From (22), (74), (78) and (80), when $K \ge 3$,

$$\frac{\bar{R}_{u}}{T^{*}} \leq \frac{1}{\alpha_{\max}} \frac{\bar{R}_{u-s}}{T^{*}} + \frac{\bar{R}_{u-f}}{T^{*}} \leq 48 \cdot \frac{1 + \alpha_{\max}}{\alpha_{\max}} + \frac{2K(3K - 2)(1 - q^{K-1})}{(K - 1)(K - 2)}$$
(83)

$$\leq 48 \cdot \frac{1 + \alpha_{\max}}{\alpha_{\max}} + 21,\tag{84}$$

where the second term in (83) follows from the fact that

$$T^* \ge \frac{1}{2}q.$$

Moreover, we have

$$R_{\rm s}/T^* \le 12(1+\alpha_{\rm max})$$

from (80). In conclusion, when $K\geq 3$ and $p\geq p_{\rm th},$ again by Remark 4,

$$\frac{T_{\text{decentral}}}{T^*} = \frac{T_{\text{decentral}}}{T^*}$$

$$\leq \min\{\frac{\bar{R}_u}{T^*}, \frac{\bar{R}_s}{T^*}\}$$

$$\leq \min_{\alpha_{\max}}\{48 \cdot \frac{1 + \alpha_{\max}}{\alpha_{\max}} + 21, 12(1 + \alpha_{\max})\}$$

$$= 77.$$
(85)

When K < 3, by Inequality (75) and Remark 4,

$$\frac{T'_{\text{decentral}}}{T^*} \le \frac{R_{\text{s}}}{T^*} \le \frac{Kq}{\frac{1}{2}q} \le 4 < 77.$$

Hence, for all values of K, we have

$$\frac{T'_{\text{decentral}}}{T^*} \le \max\{4,77\} = 77$$

D. Unbounded Gap

For the unbounded region, maybe $R_u > R_{\emptyset}$ and $T_{\text{decentral}} = T'_{\text{decentral}}$, or maybe $T_{\text{decentral}} = R_{\emptyset}$. The multiplicative gap corresponding to the first case was already calculated in previous subsections, while the gaps for the second case is derived in the following:

First, according to Lemma 2, T^* has two different lower bounds: $T^* \geq \frac{1}{2}q \triangleq R_1^*$, and

$$T^* \ge \max_{s \in [K]} \left(s - \frac{KM}{\lfloor N/s \rfloor} \right) \ge \max_{s \in [K]} \left(s - \frac{KM}{N/(2s)} \right) \triangleq R_2^*.$$

The quotients of R_{\emptyset} divided by those lower bounds changes monotonically,

$$\frac{\partial \left(R_{\emptyset}/R_{1}^{*}\right)}{\partial p} = \frac{\partial \left(2K(1-p)^{K-1}\right)}{\partial p}$$

$$\leq 0,$$

$$\frac{\partial \left(R_{\emptyset}/R_{2}^{*}\right)}{\partial p} = \frac{\partial \left(q^{K}/(1-2Kp)\right)}{\partial p}$$

$$= \frac{Kq^{K-1}\left(1+2(K-1)p\right)}{(1-2Kp)^{2}}$$

$$\geq 0.$$

Also notice that when p = 0, $(R_{\emptyset}/R_2^*) = 1 < R_{\emptyset}/R_1^*$; while if p = 1, $R_{\emptyset}/R_2^* > R_{\emptyset}/R_1^* = 1$. Therefore, the maximum of

$$R_{\emptyset}/\max\{R_1^*, R_2^*\}$$

exists at the intersection between $R_1^*(p)$ and $R_2^*(p)$, where $p^* \triangleq \frac{1}{2K+1} : R_1^*(p^*) = R_2^*(p^*)$. Therefore,

$$\frac{R_{\emptyset}}{T^*} \le \frac{R_{\emptyset}(p^*)}{R_1^*(p^*)} = 2K \Big(\frac{2K}{2K+1}\Big)^{K-1}.$$

Next, by the definition that $R_{\emptyset} \leq R_s$, and eq. (80),

$$R_{\emptyset}/T^* \le R_{\rm s}/T^* = 12(1 + \alpha_{\rm max}).$$

Finally, R_{\emptyset}/T^* is smaller than

$$\min\{2K\left(\frac{2K}{2K+1}\right)^{K-1}, 12(1+\alpha_{\max})\}$$

REFERENCES

- M. A. Maddah-Ali and U. Niesen, "Fundamental limits of caching," *IEEE Trans. Info. Theory*, vol. 60, no. 5, pp. 2856–1867, May 2014.
- [2] M. A. Maddah-Ali and U. Niesen, "Decentralized coded caching attains order-optimal memory-rate tradeoff," *IEEE/ACM Trans. on Networking*, vol. 23, no. 4, pp. 1029–1040, Aug. 2015.
- [3] Q. Yu, M. A. Maddah-Ali and A. S. Avestimehr, "Characterizing the Rate-Memory Tradeoff in Cache Networks Within a Factor of 2," *IEEE Trans. on Info. Theory*, vol. 65, no. 1, pp. 647–663, Jan. 2019.

- [4] K. Wan, D. Tuninetti, and P. Piantanida, "On the optimality of uncoded cache placement," in *IEEE Information Theory Workshop*, (ITW), 2016, pp. 161–165.
- [5] Q. Yu, M. A. Maddah-Ali and A. S. Avestimehr, "The exact rate-memory tradeoff for caching with uncoded prefetching," *IEEE Trans. on Info. Theory*, vol. 64, no. 2, pp. 1281–1296, Feb. 2018.
- [6] Q. Yan, M. Cheng, X. Tang and Q. Chen, "On the placement delivery array design for centralized coded caching scheme," *IEEE Trans. on Info. Theory*, vol. 63, no. 9, pp. 5821–5833, Sept. 2017.
- [7] D. Zhang and N. Liu, "Coded cache placement for heterogeneous cache sizes," in *IEEE Information Theory Workshop* (*ITW*), 2018, pp. 1–5.
- [8] S. Wang and B. Peleato, "Coded caching with heterogeneous user profiles," in *IEEE International Symposium on Information Theory (ISIT)*, 2019, pp. 2619–2623.
- [9] J. Zhang, X. Lin and CC. Wang, "Coded caching for files with distinct file sizes," in *IEEE International Symposium on Information Theory (ISIT)*, 2015, pp. 1686–1690.
- [10] A. M. Ibrahim, A. A. Zewail and A. Yener, "Centralized coded caching with heterogeneous cache sizes," *IEEE Wireless Communications and Networking Conference (WCNC)*, San Francisco, CA, 2017, pp. 1-6.
- [11] A. M. Ibrahim, A. A. Zewail and A. Yener, "Coded caching for heterogeneous systems: An Optimization Perspective," *IEEE Trans. on Communications*, vol. 67, no. 8, pp. 5321–5335, Aug. 2019.
- [12] M. Mohammadi Amiri, Q. Yang and D. Gündüz, "Decentralized caching and coded delivery with distinct cache capacities," *IEEE Trans. on Communications*, vol. 65, no. 11, pp. 4657–4669, Nov. 2017.
- [13] D. Cao, D. Zhang, P. Chen, N. Liu, W. Kang and D. Gündüz, "Coded caching with asymmetric cache sizes and link qualities: The two-user case," *IEEE Trans. on Communications*, vol. 67, no. 9, pp. 6112–6126, Sept. 2019.
- [14] U. Niesen and M. A. Maddah-Ali, "Coded caching with nonuniform demands," *IEEE Trans. Info. Theory*, vol. 63, no. 2, pp. 1146–1158, Feb. 2017.
- [15] M. Ji, A. M. Tulino, J. Llorca and G. Caire, "Order-optimal rate of caching and coded multicasting with random demands," *IEEE Trans. on Info. Theory*, vol. 63, no. 6, pp. 3923–3949, Jun. 2017.
- [16] J. Zhang, X. Lin and X. Wang, "Coded caching under arbitrary popularity distributions," *IEEE Trans. on Info. Theory*, vol. 64, no. 1, pp. 349–366, Jan. 2018.
- [17] R. Pedarsani, M. A. Maddah-Ali and U. Niesen, "Online coded caching," *IEEE/ACM Trans. on Networking*, vol. 24, no. 2, pp. 836–845, April 2016.
- [18] A. M. Daniel and W. Yu, "Optimization of heterogeneous coded caching," *IEEE Trans. on Info. Theory*, vol. 66, no. 3, pp. 1893–1919, March 2020.
- [19] S. P. Shariatpanahi, S. A. Motahari, and B. H. Khalaj, "Multi-server coded caching," *IEEE Trans. on Info. Theory*, vol. 62, no. 12, pp. 7253–7271, Dec 2016.
- [20] J. Zhang and P. Elia, "Fundamental limits of cache-aided wireless BC: Interplay of coded-caching and CSIT feedback," *IEEE Trans. Info. Theory*, vol. 63, no. 5, pp. 3142–3160, May 2017.
- [21] S. S. Bidokhti, M. Wigger, and R. Timo, "Noisy broadcast networks with receiver caching," *IEEE Trans. Info. Theory*, vol. 64, no. 11, pp. 6996–7016, Nov 2018.
- [22] A. Sengupta, R. Tandon and O. Simeone, "Cache aided wireless networks: Tradeoffs between storage and latency," in 2016 Annual Conference on Information Science and Systems (CISS), 2016, pp. 320–325.
- [23] R. Tandon and O. Simeone, "Cloud-aided wireless networks with edge caching: Fundamental latency trade-offs in fog radio access networks," in *IEEE International Symposium on Information Theory (ISIT)*, 2016, pp. 2029—2033.
- [24] N. Karamchandani, U. Niesen, M. A. Maddah-Ali and S. N. Diggavi, "Hierarchical coded caching," *IEEE Trans. on Info. Theory*, vol. 62, no. 6, pp. 3212–3229, Jun. 2016.

- [25] K. Wang, Y. Wu, J. Chen and H. Yin, "Reduce transmission delay for caching-aided two-layer networks," in *IEEE International Symposium on Information Theory (ISIT)*, 2019, pp. 2019–2023.
- [26] K. Wan, M. Ji, P. Piantanida and D. Tuninetti, "Caching in combination networks: novel multicast message generation and delivery by leveraging the network topology," in *IEEE International Conference on Communications (ICC)*, 2018, pp. 1–6.
- [27] N. Naderializadeh, M. A. Maddah-Ali and A. S. Avestimehr, "Fundamental limits of cache-aided interference management," *IEEE Trans. Info. Theory*, vol. 63, no. 5, pp. 3092–3107, May 2017.
- [28] F. Xu, M. Tao and K. Liu, "Fundamental tradeoff between storage and latency in cache-aided wireless interference Networks," *IEEE Trans. Info. Theory*, vol. 63, no. 11, pp. 7464–7491, Nov. 2017.
- [29] M. Ji, A. M. Tulino, J. Llorca and G. Caire, "Order-optimal rate of caching and coded multicasting with random demands," *IEEE Trans. Info. Theory*, vol. 63, no. 6, pp. 3923–3949, Apr 2017.
- [30] M. Ji, A. M. Tulino, J. Llorca, and G. Caire, "Caching in combination networks," in 49th Asilomar Conf. on Sig., Sys. and Comp.,, Nov 2019.
- [31] V. Ravindrakumar, P. Panda, N. Karamchandani, and V. Prabhakaran, "Fundamental limits of secretive coded caching," in IEEE International Symposium on Information Theory (ISIT), 2016, pp. 425–429.
- [32] L. Tang and A. Ramamoorthy, "Coded caching schemes with reduced subpacketization from linear block codes," *IEEE Trans. on Info. Theory*, vol. 64, no. 4, pp. 3099–3120, April 2018.
- [33] M. Cheng, J. Li, X. Tang and R. Wei, "Linear coded caching scheme for centralized networks," *IEEE Trans. on Info. Theory*, vol. 67, no. 3, pp. 1732–1742, March 2021.
- [34] K. Wan and G. Caire, "On coded caching with private demands," *IEEE Trans. on Info. Theory*, vol. 67, no. 1, pp. 358–372, Jan. 2021.
- [35] P. Hassanzadeh, A. M. Tulino, J. Llorca and E. Erkip, "Rate-memory trade-off for caching and delivery of correlated sources," *IEEE Trans. on Info. Theory*, vol. 66, no. 4, pp. 2219–2251, April 2020.
- [36] M. Ji, G. Caire, and A. F. Molisch, "Fundamental limits of caching in wireless D2D networks," *IEEE Trans. Info. Theory*, vol. 62, no. 2, pp. 849–869, Feb. 2016.
- [37] A. Tebbi and C. W. Sung, "Coded caching in partially cooperative D2D communication networks," in 9th International Congress on Ultra Modern Telecommunications and Control Systems and Workshops (ICUMT), Munich, Germany, Nov. 2017, pp. 148–153.
- [38] J. Wang, M. Cheng, Q. Yan and X. Tang, "Placement delivery array design for coded caching scheme in D2D Networks," *IEEE Trans. on Communications*, vol. 67, no. 5, pp. 3388–3395, May 2019.
- [39] D. Malak, M. Al-Shalash and J. G. Andrews, "Spatially correlated content caching for device-to-device communications," *IEEE Trans. Wirel. Commun.*, vol. 17, no. 1, pp. 56–70, Jan. 2018.
- [40] A. M. Ibrahim, A. A. Zewail, A. Yener, "Device-to-Device coded caching with distinct cache sizes,", arXiv:1903.08142, 2019.
- [41] J. Pedersen, A. Graelli Amat, I. Andriyanova and F. Brännström, "Optimizing MDS coded caching in wireless networks with device-to-device communication," *IEEE Trans. Wirel. Commun.*, vol. 18, no. 1, pp. 286–295, Jan. 2019.
- [42] M. Chiang and T. Zhang, "Fog and IoT: An overview of research opportunities," *IEEE Internet of Things Journal*, vol. 3, no. 6, pp. 854–864, Dec. 2016.