(will be inserted by the editor)

Kernel Density Estimation based Factored Relevance Model for Multi-Contextual Point-of-Interest Recommendation

Anirban Chakraborty¹ · Debasis Ganguly² · Annalina Caputo³ · Gareth J. F. Jones³

Received: date / Accepted: date

Abstract An automated contextual suggestion algorithm is likely to recommend contextually appropriate and personalized 'points-of-interest' (POIs) to a user, if it can extract information from the user's preference history (exploitation) and effectively blend it with the user's current contextual information (exploration) to predict a POI's 'appropriateness' in the current context. To balance this trade-off between exploitation and exploration, we propose an unsupervised, generic framework involving a factored relevance model (FRLM), constituting two distinct components, one pertaining to historical contexts, and the other corresponding to the current context. We further generalize the proposed FRLM by incorporating the semantic relationships between terms in POI descriptors using kernel density estimation (KDE) on embedded word vectors. Additionally, we show that trip-qualifiers, (e.g. 'trip-type', 'accompanied-by') are potentially useful information sources that could be used to improve the recommendation effectiveness. Using such information is not straightforward since users' texts/reviews of visited POIs typically do not explicitly contain such annotations. We undertake a weakly supervised approach to predict the associations between the review-texts in a user profile and the likely trip contexts. Our experiments, conducted on the TREC Contextual Suggestion 2016 dataset, demonstrate that factorization, KDE-based generalizations, and trip-qualifier enriched contexts of the relevance model improve POI recommendation.

Keywords Relevance Model · Contextual Recommendation · User Preference Model · Word-Tag Semantics · Word Embedding · Kernel Density Estimation

1 Introduction

Finding value in the enormous volumes of online data increasingly requires the use of effective methods for contextually relevant recommendations. For example, recommending movies, articles to read, places to visit. The definition of *contextual recommendation* depends on the precise definition of *context* which is being used. Generally speaking, it can be argued that the more fine-grained the definition of the context is to a system, the greater is its potential for providing more personally relevant information to the user at specific points in time, specifically focused and tailored to their context (Arampatzis and Kalamatianos, 2017; Yu and Chen, 2015; Manotumruksa et al., 2016).

Anirban Chakraborty anirban.chakraborty@adaptcentre.ie

Debasis Ganguly debasis.ganguly@glasgow.ac.uk

Annalina Caputo annalina. caputo@adaptcentre.ie

Gareth J. F. Jones gareth.jones@dcu.ie

 $^{^{\}rm 1}$ ADAPT Centre, School of Computer Science & Statistics, Trinity College Dublin, Dublin, Ireland

² School of Computing, University of Glasgow, Glasgow, United Kingdom

³ ADAPT Centre, School of Computing, Dublin City University, Dublin, Ireland

To illustrate this point that systems addressing multiple fine-grained contexts can potentially be more beneficial to users, imagine two systems A and B, where the former only keeps track of a user's geographic location, whereas the latter additionally keeps track of other qualifiers associated with the location, e.g., the specific purpose of the user to visiting that location, whether the user is alone while visiting the place or she is with her friends or family, the season, day or hour of the visit, etc. It can be hypothesized that this example that this system B, in comparison to system A, could potentially provide more selective and relevant recommendations to its user about places to visit, and activities to do. This is because system B might provide more reliably selected recommendations by reasoning using locational context information. For example, by reasoning that museums would not be the best place to recommend if the purpose of the user's current trip is business. Without this locational information, it would be rather difficult for system A to exclude such non-relevant suggestions because of the lack of adequately informative context.

In addition to context, the other source of useful information for contextual recommendation is the user's own personal history or activity log (Manotumruksa et al., 2016; Liu et al., 2013). The rationale for using the personal historical information of the user is based on the assumption that user feedback (in the form of ratings or positive/negative comments) may help to capture her preferences. Consider, for example, if the user is particularly fond of live music (e.g., she has in the recent past favoured pubs offering live music over the ones which do not, and has also rated them positively), it is likely that suggesting a pub with live music in a new location could also be relevant to her. Specifically, a contextual recommender system could attempt to match a user's past preferences in other contexts (e.g. locations) with the top rated points-of-interests (POIs) of the current context to suggest potentially relevant ones (Suglia et al., 2017).

From a general perspective, we consider that there are two broad distinct sources of information (or contexts), that a contextual recommendation system can benefit from. The first of these describes the *present state* of the user at an instant of time, which is typically a combination of features with categorical values (Li et al., 2019), e.g., the location of the user (one out of a finitely many cities on Earth), purpose of a trip (e.g. leisure vs. work), current season (e.g., summer, fall, winter or spring), etc. The second source of information is the *past state* of the user, which, acquired over a sufficient period of time, is likely to broadly capture her general preferences in particular situations. In other words, past information provides information about a user's general preferences for certain types of items over others (Manotumruksa et al., 2016; Liu et al., 2013), e.g. 'museums' over 'beaches', e.g. when travelling 'solo' (accompanied-by qualifier) for 'leisure' (trip-type qualifier).

To illustrate the potential usefulness of both the *present state* and the *past state* contexts with an example, consider for instance the situation when a user visits Dublin with her group of friends in early summer. Based on the user's previous preferences in other locations (e.g. the user usually loves to hangout with friends, or she is an avid draught lover, or she loves trekking or hiking), a context-aware system should seek to *match* information from previous user preferences with the POI descriptors in the current context. For this example, an ideal system should recommend popular tourist destinations and activities in Dublin, that match the user preference history, such as the cliff walk in Howth, the Guinness Storehouse, Temple Bar, etc.

In addition to semantically matching the present state POI descriptors and the past preferences based on the *present state* context of a given user location, an effective system should also consider the more personalized *present state* context qualifiers, such as trip-type, accompanied-by etc. (Aliannejadi and Crestani, 2018). Again as an example, a user's visit to Dublin for leisure with a group of friends should lead to preferring such suggestions as 'lunch at cheap prices in pubs at the Temple Bar region' over the ones such as 'lunch at the restaurant Avoca', because the latter is more suitable for families.

There are two fundamental differences between the location qualifier and the rest of the context qualifiers. Firstly, the location of a POI is a universal property (irrespective of the perspective of individual users) whereas the other qualifiers, e.g. 'trip type', 'time of travel' etc., are intricately tied as attributes of individual users. Secondly, the location information of a user acts as a hard constraint for POI recommendation because for a contextual suggestion to be meaningful and usable, the locations of the recommended POIs must be close to the present state location of the user. e.g., a system must make recommendations for the user's current (city) location only because a POI in a different city is obviously non-relevant. On the other hand, non-location qualifiers do not enforce a hard constraint, and acts as soft constraints. e.g., a positively rated POI in the past for a trip-type which was different from the current one (e.g. 'solo' in the past vs. 'with family' in the present) could still be recommended. Because a POI which is usually popular for family dinner may still be relevant or partially relevant to a solo traveller, and vice versa. One may argue that the location context can also be a soft constraint, where accurate geo-coordinates can be taken into consideration for favouring POIs that are in close proximity of the user's accurate coordinates (Zhang and Chow, 2015). However, addressing this is beyond the scope of this paper and is a potential future work, possibly involving simulated users within

the geographical bounding box of a city. In the scope of our work in this paper, a location context refers to a city which means that recommending POIs outside the city of the user's current (city) location is considered not to be relevant. This is also consistent with the TREC contextual suggestion (TREC-CS) task definition (Hashemi et al., 2016a), which we also follow for our evaluation framework.

Generally speaking, our proposed model is essentially based on semantically matching a user profile with POI description text, and is hence able to make contextual recommendations in a general scenario, i.e., with the presence of textual user profiles, POI descriptors and optional ratings. Specifically, we assume that each user profile has a number of POIs that the user visited (either liked or disliked) in the past (say in city X, and Y), and a system needs to recommend POIs in her current city say Z (also taking other non-location type constraints into consideration), that she has not visited before. As users may be tempted to add some category tags (such as 'sea food', 'pub') while reviewing POIs, for our experimental setup we assume that the reviewed POIs available in a user's profile are comprised of textual description/reviews along with such tags which we will discuss in more detail in Section 3. We also show how these tags can be used as queries to represent user's preference history. If no tags are available, a number of keywords or important terms can be extracted from the textual description available in the profile based on their tf-idf or language model scores, which in fact is used as one of our baselines, or by employing TextRank (Mihalcea and Tarau, 2004). However, this is out of scope of this paper. In fact, the presence of such user assigned tags along with descriptive texts in the user profiles makes TREC-CS 2016 data a perfect choice for our experiments.

Key Research Challenges

In our work, we approach the problem of contextual recommendation from an information retrieval (IR) perspective, where POIs can be considered analogous to documents, and the information in the preference history analogous to a query. The key advantage of this approach is that it is mainly unsupervised or weakly supervised. Unsupervised approaches do not need to rely on training a model with annotated data; instead, to make recommendations they rather try to utilize the inherent semantic associations between latent features of the data itself (e.g. semantically matching the past preferences of users with the POI descriptions in the current context). We now highlight the main research challenges in an IR-based approach to contextual recommendation.

Formulation of Query from User History - First, a major challenge in formulating contextual recommendation from an IR perspective is that, in contrast to the traditional IR setup, there is no notion of an explicitly entered user query (Chakraborty et al., 2019). In this case, the query needs to be automatically formulated from the information available in the user profiles, such as pieces of text describing their preferences and dislikes. This query then needs to be effectively matched with the information of the POIs (documents) in the current context. Lack of Non-location type Contextual Information in the User History - The second major challenge is the inevitable absence of explicit annotation of non-location type context (e.g. trip qualifiers, such as 'trip purpose' etc.) in the user preference history (Chakraborty et al., 2020a; Hashemi et al., 2016a). To illustrate this point, consider typical user feedback in a Location Based Social Networks (LBSNs), such as Foursquare or TripAdvisor². This usually comprises a text review and an explicit rating score (from very bad to very good). An important point to note here is that this past information usually does not contain trip qualifier information, i.e. the context in which the POI was visited and rated thereafter. Since a user's perception about a POI can be drastically different in changed circumstances, associating a precise context to a preference is useful to model the subtle dependence between the two, e.g. to model the situations that pubs are great for hanging out with friends only when there are no accompanying children, or hiking in the mountains is great only when it is less likely to rain. While on the one hand including this precise context as a part of the user feedback could provide additional sources of information, on the other, it is highly likely to reduce the number of users prepared to submit feedback due to the additional effort required to enter this information through a more complex interface.

Modeling Relevance for Non-location Contexts in the Present State (Query) - While user preference histories generally lack non-location or trip qualifier, such information often forms a part of the present state of the user (i.e. the query). In contrast to the situation of a user being not prepared to enter these details every time as a part of feedback to a system, users in this case are more likely to submit such information as the type of the trip, whether they are with family or friends etc., because of their intuitive expectation that such precisely

 $^{^{1}}$ https://foursquare.com

 $^{^2}$ https://tripadvisor.com

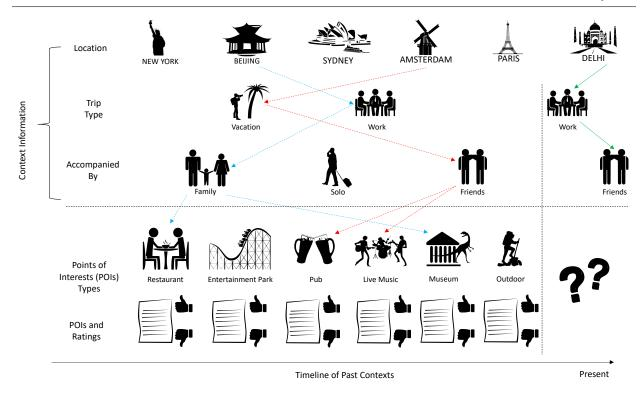


Fig. 1: Schematic of Contextual Recommendation showing the user's timeline of past and present context(s). Dotted arrows show that the non-location type contextual information (i.e. links between POIs and non-location intermediate nodes) is not present in the user's preference history while both the location and other non-location contexts are available in the present state. We estimate the likely non-location intermediate nodes by utilizing the information from the review text.

defined contextual information (in addition to the current geographic location) would enable the system to suggest more contextually relevant items (POIs). An important research question is then how to bridge the gap between the lack of contextual information from the historical information of user feedback and the constraints imposed by them during the present context (query).

A general approach of bridging this information gap is to employ weak supervision (Chakraborty et al., 2020a,b) to associate certain topics in user feedback with a seed set of categories defining a precise context, e.g. starting with a seed set of term associations, such as 'pub' being relevant to the context category 'friends'. The natural language text of the reviews is also likely to be helpful in discovering more meaningful dependencies, e.g. associating 'live music' with 'friends', by using the semantic correlation between 'pub' and 'live music'. We propose a formal framework towards this effect.

We illustrate the schematics of the overall idea of the problem and its solution in Figure 1. The top part of the figure shows two types of context information of a user, first, the *location* of the user (specifically, a city which the user is currently visiting), and second, the more personal trip-qualifiers (non-location type) information categories which further qualify the location context, e.g. the 'trip purpose' (whether vacation or work), 'trip type' (i.e. whether a accompanied by family or a solo trip) etc. The vertical line in Figure 1 separates the past context of a user from his present, e.g. the figure shows that the user's current location is Delhi, and that he has visited New York, Beijing etc. in the past. The bottom-left part of Figure 1, constituting a part of a user's history, shows a list of POIs that the user rated positively (or negatively) during her different trips. The main research challenge is then to estimate a likely path in the tree from a location to a number of POIs, i.e. estimate the likely non-location intermediate nodes by utilizing the information from the review text themselves.

After constructing a model of a user's preferences, the challenge in contextual recommendation is to be able to make new recommendations to the user for a new present location (that she has not visited before) with a given set of trip qualifiers, e.g., the path specified in Figure 1 with the green arrows indicates that the user's current location is 'Delhi' which she is visiting for work along with her colleagues. An effective contextual

recommendation system in this scenario should seek to leverage similar situations in the past (i.e. the user's past non-solo work trips in other locations) in figuring out what type of POIs the user had previously rated positively in those situations, and then use information from these past POIs to recommend a set of similar POIs for the current location.

Research Objective

The primary objective of this paper is to investigate effective ways of addressing contextual POI recommendation with a particular focus on obtaining high precision at top-ranks, thus accounting for the target device for delivery of content, which for the problem of contextual recommendation is most commonly a mobile with limited graphics, memory and network bandwidth resources. The overall research objective can be categorized into the following three focused research questions.

RQ-1: How to effectively formulate a query from a user's preference history so as to effectively retrieve the contextually relevant POI descriptors in a new location?

RQ-2: What is a suitable way to include non-enforcing (*soft*) contextual constraints such as the type of the trip etc. to further improve recommendation quality?

RQ-3: To what extent, incorporating semantic association between a user's preference history and the POI descriptors of a new location, may improve the contextual POI recommendation effectiveness?

Our Contributions. The key contributions of this paper as follows.

- 1. To address RQ-1, we propose a pseudo-relevance feedback model to estimate a weighted distribution of terms from a user's preference history, which is then used as a query to topically match the content of POI descriptors in a new location. More specifically, our proposed model is a *factored* version of the standard relevance model (Lavrenko and Croft, 2001), where the first step involves enriching the user preference information (*exploitation*), and the second step involves subsequently using the enriched information to effectively match the POI descriptors given query context (*exploration*).
- 2. To address RQ-2, we extend the model developed for RQ-1 with additional weights incorporated to address a set of soft constraints, related to additional contextual information of a non-enforcing nature, such as the trip type etc. In particular, we undertake a weakly supervised approach (leveraging a small set of context-term annotations) to transform the soft constraints into term weighting functions.
- 3. To address RQ-3, we also incorporate term-level semantic associations within the framework of our model developed towards addressing RQ-1 and RQ-2. In particular, we use embedded vector representations of words to bridge the vocabulary gap between user preferences, POI descriptions and the trip qualifier (soft) constraints.
- 4. Additionally, related to RQ-3, we also investigate the effect of different word embedding settings (in-domain vs. externally trained) on the contextual recommendation quality.

As an extension to our previous work (Chakraborty et al., 2019, 2020a), we propose a novel word embedding based factored relevance model (KDEFRLM) for both the location only (i.e. hard context based) retrieval, and the multi-contextual (i.e. hard+soft) recommendation. The inclusion of word embedding within the framework (i.e., KDEFRLM) is able to achieve significant improvements over a number of IR-based, and recommender system (RecSys) based baselines. We also investigate the choice of different word embedding techniques (indomain vs. externally trained) in the effectiveness obtained with our proposed model. This paper presents a coherent synthesis of this complete line of research. In addition, this paper contains more experiments and analysis, as outlined below.

- It introduces detailed analysis of the results including the differences between our initial model(s) and the newer ones.
- It provides detailed sensitivity analysis of our models with different contextual constraints.
- It presents comparative analysis with additional state-of-the-art baselines.
- It includes experiments with a per-query based variation in the exploitation-exploration parameter.

The rest of the paper is organized as follows. In Section 2, we survey existing work on contextual recommendation. In Section 3, we formally describe a generic IR setup as a common foundation for the specific approaches that we propose in the subsequent sections. Section 4 describes our proposed approach towards

contextual recommendation using a factored relevance model (FRLM) that addresses the location constraint only, and Section 5 generalizes the model to include word semantic information. Following this, Section 6 further generalizes FRLM to the multi-contextual case by incorporating term preference weights corresponding to trip qualifier (soft) constraints. We describe the setup of our experiments in Section 7, which is followed by the results and discussions in Section 8. Finally, Section 9 concludes the paper with directions for future work.

2 Related Work

The problem of contextual recommendation has been investigated by a number of studies from the point of view of matching the contents of a user profile (query) representation and the POI (document) representation. Among these, the studies in (Yang and Fang, 2012; Jiang and He, 2013) combined similarities between POI categories and user profile content. Generally speaking, for the POI categories, these approaches made use of external tag information from location-based social networks (LBSNs), such as Yelp or Foursquare, to match past user preferences and POIs in the current context. Note that contextual suggestion systems based on this thread of work primarily rely on exploiting the available preferential knowledge of users from their profiles. A different thread of work (Cheng et al., 2012; Griesner et al., 2015) makes use of rating-based collaborative filtering, i.e. information from other users, to estimate a POI's popularity in a current context with the hypothesis that POIs with frequent positive ratings from other users could also be appropriate to the current user. In contrast to exploitation, this thread of work based on collaborative filtering, mainly relies on exploring the POIs in the current context.

The contextual suggestion track³ (TREC-CS) provides a common evaluation platform for researchers working on the contextual recommendation problem. Generally speaking, given a set of example POIs which reflect the user's past preferences, and some contextual information such as temporal, geographical and personal contexts, the task was to return a ranked list of most relevant POIs given the user profile and current context. The task in the TREC-CS track was to test if a system can recommend POIs effectively in a new city, say New York, when the system has the previous knowledge of user's preferences in other cities, such as Seattle or Detroit. Over the years, TREC organizers experimented with a number of different experimental setups including the use of open web or a variant of ClueWeb as the corpus (Dean-Hall et al., 2012; Dean-Hall et al., 2013). However, it is shown that the approaches exploiting ClueWeb tend to receive worse results (Samar et al., 2016). Finally, to overcome the dynamic nature of the open web, TREC released a static web crawl (Hashemi et al., 2016a). A very popular approach among the task participants was to retrieve POIs from different LBSNs such as Google Place, Foursquare or Yelp based on geographical context, and then to apply some heuristics such as "night club will not be preferred in morning" or "museum will be closed at night" to filter out POIs that do not match the given temporal context (Dean-Hall et al., 2012; Hashemi et al., 2016a). Arampatzis and Kalamatianos (Arampatzis and Kalamatianos, 2017) experimented with different content-based, collaborative filtering based and hybrid approaches on TREC-CS, and found that the content-based approaches performed better than other approaches.

Most TREC-CS participants formulated the task as a content-based recommendation problem (Yang and Fang, 2012; Jiang and He, 2013; Roy et al., 2013; Li and Alonso, 2014). A common approach was to estimate a user profile based on the POIs that the user preferred in the past, and then rank the candidate POIs by their similarities to the estimated profile, on the assumption that users would prefer POIs that are similar to those they liked before. Some of these studies used the descriptive information of the POIs and/or the web pages of the preferred POIs to build user profiles (Aliannejadi and Crestani, 2018; Chakraborty, 2018), and then used several similarity measures to rank the POIs (Yang and Fang, 2012; Jiang and He, 2013). The authors of (Li et al., 2014; Li and Alonso, 2014) explored the use of LBSNs' category information for user modeling and POI ranking. A distinguishing characteristic of TREC-CS 2016 framework is that the user profiles are assigned with user tags or endorsements, which were not available in earlier TREC-CS tracks. A number of studies explored standard word/category embedding techniques to measure the similarity between the tags available in a user profile and the tags available in the content of a candidate POI (Khorasani et al., 2016; Dehghani et al., 2016; Hashemi et al., 2016b; Aliannejadi and Crestani, 2018). One drawback of these approaches is their reliance on the existence of matching tags in both the user profile and the candidate POIs. In addition, the set of category tags available in one LBSN (say Foursquare) may not be same in another LBSN (say Yelp). In contrast, our proposed approach does not rely on tag-matching and essentially performs a query expansion by selecting a number of contextually appropriate terms that better represent a user profile. Unlike

 $^{^3}$ https://sites.google.com/site/treccontext/

Hashemi et al. (Hashemi et al., 2016b) who explore a supervised approach of learning users' preferences based on tag embedding by taking all the user assigned tags, our proposed approach is unsupervised and estimates a term weight distribution based on a subset of user assigned tags. In particular, to accurately represent user's preference history, we make use only of positive tags i.e. the tags that are associated with the POIs liked by a user, while discarding those associated with the POIs that are not liked by the user. A recent work by Aliannejadi and Crestani (Aliannejadi and Crestani, 2018), applied linear interpolation and learning-to-rank to combine multiple scores such as review-based score and tag matching score for context-aware venue suggestion. The motivation behind using a review-based score was to better understand the user's motivation behind rating a POI (liked or disliked). They trained a binary SVM classifier by considering review texts from positively rated POIs as positive samples, and review texts from negatively rated POIs as negative samples. On the other hand, tag matching score contributed to a similarity measure between POIs by making use of Foursquare, and Yelp category tags. It is becoming increasingly popular among researchers to make use of online user reviews in different ways for contextual recommendation, such as by learning the importance of user ratings, by learning the latent topic, or contexts present in the review text (Chen et al., 2015). Musat et al. (Musat et al., 2013) made use of weighted ratings. Specifically they consider the topics mentioned in both the candidate POI's review text, and the review text present in the user profile. The similarity between these topics were then used for ranking. The study in (Chen et al., 2015) leverages users' opinions about a POI based on reviews that are available online (Chakraborty, 2017). Use of a single LBSN may not be sufficient to capture the information about all POIs and/or all the available types of information about the POIs. Recently, Aliannejadi et al. (Aliannejadi et al., 2017b) reported that the amalgamated use of a user's current context and the ratings and reviews of previously rated POIs from multiple LBSNs improve recommendation quality. This thread of work for contextual recommendation is mainly based on exploiting the user's existing preference history information and essentially performs content matching between the POIs in the user's preference history and the candidate POIs.

Recommendation system (RS) based algorithms mainly involve applying rating-based collaborative filtering approaches that are based on finding features that are common among multiple users' interests, and then recommending POIs to users who share similar preferences. Matrix factorization, a standard technique that represents both users and items in a latent space, forms the core of most of these recommendation based approaches. It is common to make use of the check-in information collected from LBSNs for recommending POIs (Cheng et al., 2012; Griesner et al., 2015). Generally speaking, collaborative filtering based techniques often suffer from the data sparsity problem (Arampatzis and Kalamatianos, 2017; Bayomi et al., 2019). This problem is even worse for POI recommendation where a single user can only visit (and rate) a small number of the POIs available in a city. As a result, the user-item matrix (Gemulla et al., 2011) becomes very sparse (Yu and Chen, 2015) which leads to poor recommender system performance. Due to this data sparsity problem, it can be difficult for purely recommendation based approaches to yield effective outcomes for POI recommendation. In the context of our problem, an RS approach is likely not to be effective, firstly because of the lack of sufficient data for training standard RS approaches (Arampatzis and Kalamatianos, 2017) in learning the user-item associations, e.g., by factorizing a user-item matrix (Gemulla et al., 2011), and secondly because there may be no ratings available for the POIs in query locations (contexts), which is specifically true for our experimental setup.

Some existing work (Ye et al., 2011; Yuan et al., 2013) has addressed this data sparsity problem of collaborative filtering by incorporating supplemental information into the model. Specifically, Ye et al. (Ye et al., 2011) argued that the spatial influence of locations affects users' check-in behaviour. They incorporated spatial and social influence to build a unified location recommender system. On the other hand, the system developed by Yuan et al. (Yuan et al., 2013) which is a time-aware collaborative filtering model, recommends locations to users at a certain time of the day by leveraging other users' historical check-in information. To address the cold-start situation for hotel recommendation, Levi et al. (Levi et al., 2012) designed a context-aware recommender system. They constructed context groups based on user reviews and regarded the user's preferences in trip intent i.e. the purpose of the trip, and the similarity of the current user with other users such as their nationality. They also consider user preferences for different hotel features in their model. Fang et al. (Fang et al., 2016) developed a model that consider use of both spatial and temporal context information to handle the data sparsity problem.

Existing research that use time as a context includes the ones reported in (Gao et al., 2013; Deveaud et al., 2015). Deveaud et al. (Deveaud et al., 2015) designed a time-aware venue suggestion system which modeled popularity or appropriateness of venues (POIs) in the immediate future with the help of time series. In contrast

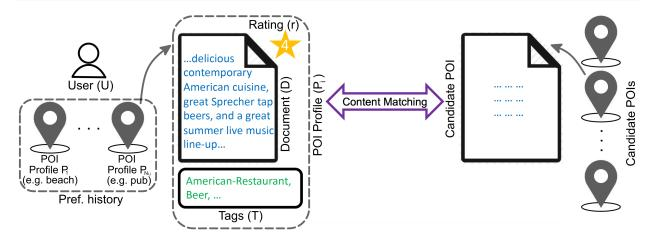


Fig. 2: Pictorial depiction of the IR setup for contextual suggestion, which essentially involves matching the content between a candidate document to be retrieved (i.e. a POI description) and a textual representation of a user profile of the form $P_i = (D, T, r) \in U$ in the user's preference history.

to exploitation, this thread of work for contextual recommendation primarily relies on exploring the candidate POIs using the current contextual information.

3 IR Setup Foundation

Unlike the traditional IR setup, there is no explicit user query in the contextual recommendation (CR) task that we address in this paper. The primary objective in CR is rather to match the user's preference history with the POI descriptors (analogous to documents) in the user's current context(s). This contrasts with an IR-based approach where an explicit query can be formed from bits of information from the user profile.

3.1 Notations for User Profile

A user profile is comprised of a descriptive text, a set of tag terms added to it and a score (see the bottom part of Fig. 1). It should be noted that a document representation in a user profile does not have information about trip qualifiers, as indicated by the dotted arrows from the upper part of Figure 1 into each review. The current context of a user forms a part of the query comprised of a pair of trip qualifiers of the form (L,Q), where L is the location (hard) context, and $Q = Q_1 \times \dots Q_c$ is a combination of c non-location (soft) contexts. The general definition allows c to be any finite integer. As per our experiments with the TREC-CS 2016 dataset (Hashemi et al., 2016a) the available number of such non-location qualifiers is c = 3, i.e. the value of c specifically for our experiments is 3. In particular, Q_1 =trip-type, e.g. vacation, Q_2 =trip-duration, e.g. day-trip, and Q_3 =accompanied-by, e.g. solo or with friends. Each non-location type context q_U is hence a 3-dimensional categorical vector.

Although other contextual information such as the age, gender, season are available as a part of the TREC-CS dataset, the reason we take into account only the three non-location type constraints, namely the trip-type, trip-duration and accompanied-by, is because our proposed method being weakly supervised depends on a resource released by (Aliannejadi et al., 2017a). Unlike other previous approaches (Dean-Hall et al., 2015) that did not follow a unified framework to incorporate these *soft* contextual constraints, we, in fact, make use of this information as a part of the working principle of our model (to be discussed in Section 6). We also assume that all soft contexts are equally important, and show that the incorporation of these three contexts, in combination, improve retrieval effectiveness.

Generally speaking, in our model it should be possible to include any number of contextual constraints such as age, gender, geographical influence (Ye et al., 2011), time of the day (Yuan et al., 2013), road traffic or availability of transportation, current weather etc. as a part of the non-location type constraints (i.e. use a value of c higher than that of 3). However, we restrict the scope of our current investigation to the aforementioned

Table 1: List of the notations used in this paper.

Notation	Implication
$\overline{\mathcal{D}}$	Overall collection of documents (POI descriptors).
U	User profile
N_U	No. of POIs available, as preference history, in user profile U
D	Document (bag-of-words) representation of a POI, $D \in \mathcal{D}$
P	3-tuple representation of a POI, (D, T, r)
T	A set of user created tags, a subset of \mathcal{T}
r	User assigned rating for D , $r \in [0,1]$
$\mathcal T$	Overall (controlled) vocabulary of tags used across the user profiles
l_U	Hard location constraint of $U, l_U \in L$
q_U	Soft contextual constraint(s) or trip qualifier(s) of $U, q_U \in Q$
$Q = Q_1 \times \dots Q_c$	Overall set of non-location (soft) trip-qualifiers comprised of c trip qualifier types across the collection
Q_i	A particular non-location type constraint
L(d)	Location of a POI d
$M(\hat{\theta}_U, q_U, l_U)$	Top set of M documents (location constrained to l_U) retrieved with the query with term distribution
	$ heta_U,q_U$
$S(l_U)$	Set of POIs constrained to $(hard)$ location, l_U
$\phi(P,d)$	Text-based content matching between a candidate POI d, and a POI $P = (D, T, r) \in U$
$\mathcal{S}(d,U)$	Text-based content matching between a candidate POI d , and the user profile U
$\psi_s(w,q_U)$	Contextual appropriateness measure of the term $w \mapsto [0,1]$ for a single context, q_U
$\psi_j(w,q_U)$	Contextual appropriateness measure of the term $w \mapsto [0,1]$ for a joint context, q_U

three specific non-location type attributes only, and leave the other attributes for a possible future extension of this work.

From a general IR point-of-view, we assume that a user profile U is composed of a set of N_U profile P_i 's and an instance of the user's current context specified by the location and trip qualifiers $(l_U, q_U) \in (L, Q)$. Each profile P_i is a 3-tuple consisting of a document (D which belongs to a static collection \mathcal{D}), a set of user assigned tags (T which is a subset of a controlled tag vocabulary \mathcal{T}), and a user provided rating (r normalized within [0,1], higher the better). This is stated formally in Equation 1.

$$U = \bigcup_{i=1}^{N_U} \{ P_i : P_i = (D, T, r) \in \mathcal{D} \times \mathcal{T} \times [0, 1] \}$$
 (1)

The objective of a tag $t \in \mathcal{T}$ is to express a POI as a set of single words or short phrases that best represents the POI, real instances of which are 'beer', 'American Restaurant', etc. assigned to the POI e.g. a restaurant. The document representation of the POI is composed of the text description accumulated from the POI's home page, customers' reviews on social networks etc. The definition of every each document in the collection is assumed static. For the sake of convenience in referring back to the notations, we define them in Table 1.

3.2 Retrieval with the Location Constraint

The objective then is to rank a set of POIs (hard constrained by $L = l_U$) in decreasing order of their estimated relevance scores within the current context. A simple way to estimate the relevance scores is to first restrict the set of candidate POIs to only the ones in the specific location (by employing the hard constraint), i.e. $S(l_U) = \bigcup \{d : L(d) = l_U\}$ (L denoting the location attribute of a POI). The next step then makes use of the text in the user profile, U, and this candidate set of POI descriptors $S(l_U)$ to estimate the relevance scores,

$$\phi: U \times S(l_U) \mapsto \mathbb{R}, \ S(l_U) = \bigcup \{d: L(d) = l_U\}, \tag{2}$$

where the output of the function, ϕ (e.g. with BM25 or a pseudo-relevance feedback method), does not depend on the non-location type qualifiers $q_U \in Q$.

A simple content matching technique is then to employ a standard ranking function, e.g. BM25, or language model computing the similarity between a candidate POI $d: L(d) = l_U$ and all POIs in the user profile,

$$S(d,U) = \sum_{P=(D,T,r)\in U} \phi(P,d), \ d\in S(l_U), \tag{3}$$

where S(d, U) is the text-based content matching score between a candidate POI d, and the user profile U. Each POI in the current location context can then be sorted in descending order of their similarity scores and presented to the user.

Figure 2 shows a pictorial representation of our proposed IR setup for contextual suggestion where each POI is represented as a document (bag-of-words). A sample profile $P_i = (D, T, r)$ for a user's preference history is shown as a collection of three components (tuples): the document representation (D) of the POI, a set of tags (T) and the rating (r), provided by the user, for the POI. From the ranking perspective, we then need to perform content matching between a candidate document (representation of a candidate POI) $d: L(d) = l_U$ and every document (representation of profile $P_i = (D, T, r) \in U$) in the user's preference history.

4 A Factored Relevance Model

The key idea of our proposed methodology for contextual recommendation (CR) is to make use of a pseudo-relevance feedback based framework to effectively balance the trade-off between exploitation and exploration. In this section, we first introduce the general concept of the relevance model. We then provide a general description of the IR setup for contextual recommendation and discuss how pseudo-relevance feedback in the form of a generalized relevance model can be applied in our problem context.

4.1 Relevance Model for IR

The relevance model (RLM) (Lavrenko and Croft, 2001) is a relevance feedback method which estimates the importance of terms for relevance feedback by using the co-occurrence information between a set of given query terms and those occurring in the top-ranked documents. RLM assumes that the terms frequently co-occurring with a query term are semantically associated to the information need and, hence, could be used to enrich the query with supplemental information.

Formally speaking, given a query $Q = \{q_1, \ldots, q_n\}$, RLM involves estimating a term weight distribution from a latent relevance model R, $P(w|R) \approx P(w|Q)$, from a set of M top-retrieved documents $\mathcal{M} = \{D_1, \ldots, D_M\}$, as shown in Equation 4.

$$P(w|Q) = \sum_{D \in \mathcal{M}} P(w|D) \prod_{q \in Q} P(q|D)$$
(4)

From Equation 4, it can be noted that higher P(w|Q) values, i.e. RLM term weights are achieved for a term w, when it occurs frequently in a top-retrieved document, i.e. P(w|D) is large, in conjunction with the frequent occurrence of a query term $q \in Q$ such that P(q|D) is also a large value. In other words, RLM assumes that there is a latent relevance model, which needs to be estimated based on the evidence that the terms in the query and those in the relevant documents are generated by this distribution. The RLM approach essentially estimates the probability of sampling a term w along with the query terms by the joint probability of observing w along with the query terms. This joint probability estimation of P(w|Q) is based on independent and identically distributed (i.i.d.) sampling.

In literature, this version of the relevance model is commonly known as 'RM1'. 'RM1' does not consider the original query terms while estimating the density function, which often results in a query drift (Lv and Zhai, 2009). In (Lv and Zhai, 2009), it is shown that a mixture model of the other term weights' estimated density in conjunction with the original query terms yields better feedback results. This mixture model, widely known as 'RM3' (Jaleel et al., 2004), is shown in Equation 5.

$$P'(w|R) = \lambda P(w|R) + (1 - \lambda)P(w|Q) \tag{5}$$

Each mention of 'relevance model' or 'RLM' in this work is to be considered as its more effective mixture model variant, i.e. 'RM3'.

4.2 User Profile based RLM

The primary challenge in matching a user profile with a POI descriptor in the current context (Equation 3) is to extract a set of contextually relevant terms from the documents and tags of the user profile. A naive way to compute the similarity scores in Equation 3 is to consider each document along with the user tags as a simple bag-of-words representation. This could potentially lead to noisy similarity estimation. To be more precise, there are two likely reasons that this naive similarity estimation may be ineffective. First, the information present in a user profile may be quite diverse in nature with only a specific aspect of it being likely to be useful

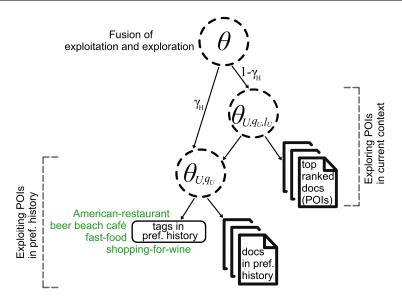


Fig. 3: Schematic diagram of a Factored Relevance Model (FRLM). The FRLM first estimates a relevance model based on the user's preference history (*exploitation*). Then it estimates another relevance model based on both the initial model and the top retrieved POIs in the current context (*exploration*). Finally these two models are linearly combined (*fusion*).

in the current context, e.g. a user is likely to visit many different locations under different contexts in her past, however only a small number of them would be relevant within a present context). Second, it is often the case that the POI descriptors are long documents likely to introduce noise in the estimated similarities. Instead, focusing on relevant parts of these documents that are contextually related with the query rather than the whole document may lead to better similarity estimation.

With this motivation, we propose to employ a RLM to estimate a weighted distribution of terms extracted from the user profile, and use this term distribution θ_{U,q_U} to rank the POIs (documents) in the current context, $(l_U, q_U) \in (L, Q)$, where l_U is user's current location qualifier and q_U is the non-location type trip qualifier.

To estimate a relevance model based on a user profile U, we consider the set of tags in a POI descriptor $P=(D,T,r)\in U$ (Equation 3) as the observed or known terms (which are analogous to query terms in the IR framework of RLM). Let T' be the set of user assigned tags, i.e. union of all Ts from the set of tuples $(D,T,r)\in U$. A sample set $T'=\{American-restaurant, beer, beach, café, fast-food, shopping-for-wine\}$ is shown in Fig. 3. The set of top ranked documents on this occasion is the provided set of documents in the user preference history, i.e. union of all Ds from the set of tuples $(D,T,r)\in U$. Formally,

$$P(w|\theta_{U,q_U}) = \sum_{(D,T,r)\in U} rP(w|D) \prod_{t\in T'} P(t|D),$$
(6)

where the estimated RLM captures the semantic relationship between a user specified tag and a term presented in the documents, by co-occurrence corroboration from the user profile.

The rating values are used as confidence scores for the co-occurrences allowing the relevance model to assign higher weights to terms that co-occur more frequently with the user assigned tags within a POI with a high rating. Although it may seem at a cursory glance that the use of user assigned ratings in an RLM framework makes it supervised, we would like to emphasize that these rating scores are not used as *labels* in a supervised setting to optimize an objective function. In the degenerate case, i.e. when no ratings are available, our RLM-based feedback model would use a constant confidence value of 1, i.e. it would assign uniform weights to all POIs in the user profile.

4.3 Factored RLM for Contextual Relevance

To impose the hard constraint of the location qualifier l_U , we estimate another relevance model θ_{U,q_U,l_U} , by making use of both the user profile based relevance model estimated only with the soft constraints (Equation

6) and the selected subset of location-specific POIs (documents). This time the terms estimated in the user profile based RLM θ_{U,q_U} are considered to be the observed terms. In fact, the set of terms considered to be the 'observed' ones in Equation 7 are restricted to be those with the highest weights (probability values) computed as per Equation 6. The number of terms selected is, in fact, controlled by a parameter τ in our experiments.

Further, the set of top ranked documents, denoted by $M(\theta_U, q_U, l_U)$, refer to the top M documents retrieved in response to the query. In this case, the query is constrained to be satisfying the *hard* location constraint l_U . This is stated formally in Equation 7.

$$P(w|\theta_{U,q_{U},l_{U}}) = \sum_{d \in M(\theta_{U},q_{U},l_{U})} P(w|d) \prod_{t \in \theta_{U,q_{U}}} P(t|d).$$
 (7)

Equation 7 is a factored relevance model in which estimating θ_{U,q_U,l_U} needs θ_{U,q_U} to be estimated first, which acts as the factor model. This factored relevance model *explores* the potentially relevant POIs in the user's current location context l_U , to achieve a better ranking of the POIs.

As a generalization, we use a linear combination of the two relevance models of Equation 6 (exploitation part) and Equation 7 (exploration part), into a combined model,

$$P(w|\theta) = \gamma_H P(w|\theta_{U,q_U}) + (1 - \gamma_H) P(w|\theta_{U,q_U,l_U}), \tag{8}$$

where γ_H is the trade-off parameter to control the relative importance of the two relevance models. We call this version of our proposed model the Factored ReLevance Model (FRLM).

5 Factored Relevance Model with Word Semantics

The user profile based RLMs as presented in Section 4 (θ_{U,q_U} of Equation 6 or its factored version, θ_{U,q_U,l_U} , of Equation 7) can take into account only the document level co-occurrence of terms (ignoring any semantic associations between them). In this section, we generalize this proposed factored relevance model of Section 4 by employing the concept of kernel density estimation. In the context of our specific problem, this favours those terms which in addition to exhibiting local (top-retrieved) co-occurrence, are also semantically related to the query terms. Before describing our generalized model, we outline the existing work on kernel density based relevance models (Roy et al., 2016).

5.1 Kernel Density Estimation based RLM

Kernel Density Estimation (KDE) is a non-parametric method to estimate the probability density function of a random variable. Formally, let $\{x_1, \ldots, x_n\}$ be independent and identically distributed (i.i.d.) samples drawn from a distribution. The shape of the density function, f, from which these points are sampled can be estimated as

$$\hat{f}_{\alpha}(x) = \frac{1}{nh} \sum_{i=1}^{n} \alpha_i K\left(\frac{x - x_i}{h}\right),\tag{9}$$

where x_i is a given data point (commonly known as the pivot point), $\hat{f}_{\alpha}(x)$ is the estimated value of the true density function f(x), α_i is the relative importance of the i^{th} data point with the constraint that $\sum_i \alpha_i = 1$, and K(.) is a kernel function scaled by a bandwidth parameter h. By definition, a kernel function is a monotonically increasing function of the distance between two points (vectors). A common choice of a kernel function is a Gaussian function

Roy et al. (Roy et al., 2016) observed that since the relevance model estimates a distribution of (real-valued) weights over terms, the concept of KDE can be applied to define this distribution in a generalized way (the model being called Kernel Density Estimation based RLM or KDERLM for short). The basic idea to define the relevance model distribution this way is to treat the query terms as a set of pivot terms (analogous to the x_i 's of Equation 9). Rather than treating terms as independent, the distance between the vector representation (obtained by applying a word embedding method such as word2vec (Mikolov et al., 2013)) of a pivot (query) term with that of a term occurring in the top-ranked documents is then used to define the kernel function. This results in the influence of a query term to propagate to other terms that have similar (close) vector

representations in the embedded space. Formally, assuming that the query terms $Q = \{q_1, \dots, q_n\}$ are embedded as vectors, the probability density function estimated with KDE is

$$f(w) = \frac{1}{nh} \sum_{i=1}^{n} P(w|\mathcal{M}) P(q_i|\mathcal{M}) K\left(\frac{w - q_i}{h}\right), \tag{10}$$

where the kernel function K is a function of the distance between the word vectors of a term w (within a top-ranked document) and a query term q_i . The set of top-ranked documents is considered as a single document model \mathcal{M} . Moreover, $P(w|\mathcal{M})P(q_i|\mathcal{M})$ acts as the weight associated with this kernel function (thus incorporating the local RLM effect in addition to the global term semantics from the embedded space). In other words, the closer the word w is to a query term q_i in conjunction with a high RLM term weight, the higher becomes the value of the KDERLM weight f(w).

5.2 KDE based RLM on User Profiles

In the context of the POI recommendation problem, the KDERLM model potentially assigns higher importance to a word w from a POI descriptor if it is semantically associated to a tag (query) term t (as per the embedding space). We can imagine that the discrete probabilities $P(w|\theta_{U,q_U})$ of the user profile based RLM (Equation 6) are smoothed out to form a continuous probability density function f(w). The shape of this density function is controlled by a set of pivot points comprising the tag terms in a user's profile. Concretely, for a user profile $U = \bigcup_{i=1}^{N_U} \{P_i : P_i = (D, T, r)\}$ with the set of unique tag terms, T', the probability density function estimated by KDE (with a Gaussian kernel) is given by

$$f_{\alpha}(w) = \frac{1}{nh} \sum_{t \in T'} \alpha_t K\left(\frac{w - t}{h}\right) = \sum_{t \in T'} \alpha_t \frac{1}{\sigma\sqrt{2\pi}} \exp\left(-\frac{(\mathbf{w} - \mathbf{t})^T (\mathbf{w} - \mathbf{t})}{2\sigma^2 h^2}\right),\tag{11}$$

where **w** and **t** denote the vectors for the word w and the tag t, and α_t is the weight assigned to the tag term which we describe how to compute next.

Considering the set of all documents (reviews or POI descriptions) of a user profile, i.e. D belonging to some tuple in $U = \bigcup_{i=1}^{N_U} \{P_i : P_i = (D, T, r)\}$, as a single document model \mathcal{M} , the estimation of our previously proposed user profile based RLM (Equation 6) can be reduced as shown in Equation 12.

$$P(w|\theta_{U,q_U}) = P(w|\mathcal{M}) \prod_{t \in T'} P(t|\mathcal{M})$$
(12)

Then maximum likelihood estimates (MLE) of $P(w|\mathcal{M})$ and $P(t|\mathcal{M})$ ensure that to maximize $P(w|\theta_{U,q_U})$, both $P(w|\mathcal{M})$ (i.e. the normalized term frequency of a word w in the set of documents in the user's preference history, or in other words, the set of terms a user generally prefers, e.g., 'friends', 'pubs' etc.), and $P(t|\mathcal{M})$ (i.e., the normalized term frequency of the tags in the set of documents in the user's preference history) are both maximized, i.e., Equation 12 captures the local co-occurrences between a tag and a term within a user profile. We then assign $\alpha_t = P(w|\mathcal{M})P(t|\mathcal{M})$ and substituting it in Equation 11, yields Equation 13.

$$f(w) = \sum_{t \in T'} P(w|\mathcal{M}) P(t|\mathcal{M}) \frac{1}{\sigma \sqrt{2\pi}} \exp\left(-\frac{(\mathbf{w} - \mathbf{t})^T (\mathbf{w} - \mathbf{t})}{2\sigma^2 h^2}\right)$$
(13)

In Equation 13, we consider all documents in the user's preference history as a single document model and ignored document level user rating. To incorporate the document level importance of a term w in the estimation of the probability density function, we introduce the document level user rating while computing $P(w|\mathcal{M})$. We compute document-level user rating based relevance weights, $P(w|\mathcal{M})$ as shown in Equation 14.

$$P(w|\mathcal{M}) = \sum_{(D,T,r)\in U} rP(w|D)$$
(14)

Plugging this into Equation 13 yields Equation 15.

$$P(w|\theta_{U,q_U}; h, \sigma) = \sum_{t \in T'} \left(\sum_{(D,T,r) \in U} rP(w|D) \right) P(t|\mathcal{M}) \frac{1}{\sigma\sqrt{2\pi}} \exp\left(-\frac{(\mathbf{w} - \mathbf{t})^T (\mathbf{w} - \mathbf{t})}{2\sigma^2 h^2}\right)$$
(15)

Similar to our previous version of the user profile base RLM (Equation 6), the rating values in Equation 15 are used as confidence scores for the co-occurrences, which allows the relevance model to preferentially weigh the term co-occurrences of across POIs that are high rated in a user profile.

Table 2: Soft constraint categories with their values.

Categories	Values
Q_1 : trip-type Q_2 : trip-duration Q_3 : accompanied-by	<pre>{business, holiday, other} {day-trip, longer, night-out, weekend-trip} {alone, family, friends, other}</pre>

5.3 A Factored version of KDERLM

We argued in Section 4.3 (Figure 3) that a factored version of the RLM is particularly suitable for the task of contextual POI recommendation because it is useful to enrich the initial query (comprised of tag terms) with additional relevant terms from the user profile (review text/POI descriptors). Since term weights estimated from Equation 15 yield a set of such potentially relevant terms, we make use of the term weight distribution estimated from Equation 15 to estimate another relevance model for the retrieval step with the hard location constraint, i.e., this time the term weights are useful to effectively match the information need (weighted query estimated from a user profile) with the documents that are to be retrieved (specified by the set of documents from the collection satisfying the location constraint). More formally,

$$P(w|\theta_{U,q_U,l_U};h,\sigma) = \sum_{d \in M(\theta_U,q_U,l_U)} \frac{1}{\sigma\sqrt{2\pi}} P(w|d) \prod_{t \in \theta_{U,q_U}} P(t|d) \exp(-\frac{(\mathbf{w} - \mathbf{t})^T(\mathbf{w} - \mathbf{t})}{2\sigma^2 h^2}), \tag{16}$$

where we make use of the set of POIs of the current location (constrained by $L(d) = l_U$) to estimate the KDERLM corresponding to the *exploration* mode (similar to Equation 13).

Similar to FRLM, where we combine both the models corresponding to exploitation and exploration, we can create a combined version of this KDE based model as shown in Equation 17.

$$P(w|\theta;h,\sigma) = \gamma_H P(w|\theta_{U,q_U};h,\sigma) + (1-\gamma_H)P(w|\theta_{U,q_U,l_U};h,\sigma)$$
(17)

The trade-off parameter γ_H controls the relative importance of the two relevance models. We call this version of our proposed model Kernel Density Estimation based Factored ReLevance Model (KDEFRLM), scaled with kernel bandwidth h, and standard deviation σ .

6 Multi-Contextual Generalization of Factored Relevance Model

Until this point our proposed models, the factored relevance model (FRLM) and its KDE based variant, have been able only to address the location (*hard*) constraint in POI recommendation. In this section, we propose a multi-contextual extension to our proposed models so as to additionally take into account a set of *soft* (trip-qualifier) constraints.

6.1 Weakly Supervised approach for addressing Trip Qualifier (Soft) Constraints

To incorporate non-location type qualifiers, one needs to learn an association between a word from the review text or the tag vocabulary of a user profile, and the likely (historical) context (trip-type, duration, etc.) that leads to creating the review text in the first place. As an example, it should be possible for humans (with their existing knowledge) to infer that a review about a pub frequently mentioning phrases, such as 'friends', 'good times', 'tequila shots' etc. is most likely associated with accompaniment by friends on vacation (i.e. trip-type=vacation and accompanied-by=friends).

A computational approach to automatically constructing this association requires the use of a knowledge base (e.g. a seed set of term-category associations). One such knowledge resource was compiled in (Aliannejadi et al., 2017a), which is composed of the following two different types of manually assessed information.

1. List of pairs constituting a term and a *single* non-location trip-qualifier with manually judged relevance scores of the form (t, q, a), where t is a term (e.g. food), q is a single category (e.g. holiday) and $a \in [0, 1]$) is a manually judged *appropriateness score*. An example of a non-relevant pair is (nightlife, business, 0.1) with a lower score. Table 3 shows more examples of this sort.

Table 3: Crowd sourced contextual appropriateness data for *single context* (Aliannejadi et al., 2017a). Table 2 lists the categorical values corresponding to the three trip qualifiers.

#Assessors	Appropriateness	Term/Phrase	Single Context (Q_i)
12	1.00	American Restaurant	trip-duration=weekend-trip
7	0.71	American Restaurant	trip-duration=longer
12	-0.48	Nightlife Spot	trip-type=business
7	-1.0	Nightlife Spot	accompanied-by=family

Table 4: Crowd-sourced contextual appropriateness data for joint context (Aliannejadi et al., 2017a).

#Assessors	Appropriateness	Term/Phrase	Joint Context $Q = Q_1 \times Q_2 \times Q_3$
#Assessors	Appropriatelless	rerm/r mase	(trip-type, trip-duration, accompanied-by)
3	1.0	Movie Theater	'holiday, day-trip, friends'
3	1.0	Irish Pub	'holiday, night-out, friends'
3	1.0	Steakhouse	'business, longer, family'
3	-1.0	Bar	'holiday, weekend-trip, family'
3	1.0	Bar	'holiday, weekend-trip, alone'
3	-1.0	Grocery Store	'business, day-trip, alone'

2. List of pairs of a term with a joint context (a 3-dimensional vector of categories) along with a manually assessed binary label (1/0) indicating whether the term is relevant in the given joint context or not. As an example, the word 'pub' is assessed to be non-relevant in the joint context of '(holiday, family, weekend)', whereas it is relevant in the context '(holiday, friends, weekend)'. Table 4 shows more examples of this sort.

We formally denote these two types of knowledge resources (Tables 3 and 4) as

$$\kappa_s : (w, q) \mapsto [0, 1], w \in V, q \in Q_i, i \in \{1, \dots, c\}$$

$$\kappa_i : (w, q) \mapsto \{0, 1\}, w \in V, q \in Q = Q_1 \times \dots Q_c, \tag{18}$$

where Q denotes the set of *joint* non-location type contexts (*soft* constraints), Q_i denotes a *single* context category, and V denotes the vocabulary set of the review text and tags.

A seed set of such labeled examples of term-context (single or joint) association pairs can then be used to define a modified similarity score function ψ . In contrast to the text-based function of Equation 2, this also takes into account the information from the *soft* constraints of the query context. In particular for a given *soft* constraint vector q_U in the user query, we use embedded word vector representations to aggregate the similarities of each word in the review text/tag of a user profile with the seed words assessed as relevant for a single or a joint context q_U . Formally, $\forall w \in U$ we define two functions of the form $\psi : (w, q_U) \mapsto \mathbb{R}$, one each for the addressing the single and the joint contexts, as shown in Equation 19.

$$\psi_s(w, q_U) = \max(\mathbf{w} \cdot \mathbf{s}), \ s \in \bigcup \{t : \kappa_s(t, q_U) > 0\}$$

$$\psi_i(w, q_U) = \max(\mathbf{w} \cdot \mathbf{s}), \ s \in \bigcup \{t : \kappa_i(t, q_U) = 1\}$$
(19)

Equation 19 shows that for each word w (embedded vector of which is represented as \mathbf{w}) contained in the text from the historical profile of a user, we compute its maximum similarity:

- In the case of single context (ψ_s) , over all seed words, and
- In the case of the joint context (ψ_j) , over a subset of seed words relevant only for the given context, i.e., the words for which $\kappa(q_U, s) = 1$.

We use word2vec (Mikolov et al., 2013), to embed the vector representation of a word (similar to the KDEFRLM approach described in Section 5).

The reason for using the maximum as the aggregate function in Equation 19 is that a word is usually semantically similar to a small number of seed words relevant to a given context. To illustrate this with an example, for the query context 'holiday, day-trip, friends', the relevant seed set constitutes words such as 'base-ball stadium', 'beer-garden', 'salon', 'sporting-goods-shop', etc. However, a word such as 'pub' is similar to only one member of this seed set, namely 'beer-garden', which means that other aggregation functions, such as averaging, can lead to a low aggregated value, which is not desirable in this case.

6.2 Factored Relevance Model with Soft Constraints

To incorporate the multi-contextual appropriateness measure into our proposed factored relevance model (FRLM), we combine both the text-based similarity ϕ (Equation 2), and the trip context driven similarity function ψ (ψ_s or ψ_j of Equation 19) into our proposed relevance models. Specifically, the user profile based RLM of Equation 6 is generalized as shown in Equation 20.

$$P(w|\theta_{U,q_U}) = \sum_{(D,T,r)\in U} rP(w|D)\psi(w,q_U) \prod_{t\in T'} P(t|D)$$
(20)

In addition to addressing the semantic relationship between a user assigned tag and a term present in the POI description, this relevance model of Equation 20 also takes into account the trip-qualifier based contextual appropriateness of a term w by the use of the $\psi(w, q_U)$ factor. A higher value of this factor indicates that either w is itself one of the seed words in an existing knowledge base or its embedded vector is close to one of the seed words, thus indicating its likely contextual appropriateness. It is worth noting that substituting an identity function for $\psi(w, q_U)$, i.e., $\psi_l : (w, q) \mapsto 1$, degenerates the general case to the particular case of location-only user-profile based RLM of Equation 6.

In a similar manner, the *exploration* part of the model (Equation 7) is generalized as shown in Equation 21.

$$P(w|\theta_{U,q_U,l_U}) = \sum_{d \in M(\theta_U,q_U,l_U)} P(w|d)\psi(w,q_U) \prod_{t \in \theta_{U,q_U}} P(t|d)$$
(21)

More specifically, the *soft* constraint similarity function, for which we use the generic notation ψ , is in fact, substituted with three different functions, namely ψ_l , ψ_s , and ψ_j , respectively modeling the location constraint only, a single-context, and a joint-context.

The word-semantics enriched relevance models (KDEFRLM) can also be generalized by incorporating the ψ function within them to further generalize them to address multiple contexts. Similar to the non-semantic version of the factored relevance model, the multi-contextual appropriateness measure, $\psi(w, q_U)$, is incorporated into the KDE based FRLM model as a part of the kernel function weights $\alpha_t = P(w|\mathcal{M})\psi(w, q_U)P(t|\mathcal{M})$ in Equation 13, as shown in Equation 22.

$$P(w|\theta_{U,q_U};h,\sigma) = \sum_{t \in T'} \left(\sum_{(D,T,r) \in U} rP(w|D) \right) \psi(w,q_U) P(t|\mathcal{M}) \frac{1}{\sigma\sqrt{2\pi}} exp\left(-\frac{(\mathbf{w} - \mathbf{t})^T(\mathbf{w} - \mathbf{t})}{2\sigma^2 h^2}\right)$$
(22)

Finally, the exploration side of the model is generalized as shown in Equation 23.

$$P(w|\theta_{U,q_U,l_U};h,\sigma) = \sum_{d \in M(\theta_U,q_U,l_U)} \frac{1}{\sigma\sqrt{2\pi}} P(w|d) \prod_{t \in \theta_{U,q_U}} P(t|d)\psi(w,q_U) \exp(-\frac{(\mathbf{w} - \mathbf{t})^T(\mathbf{w} - \mathbf{t})}{2\sigma^2 h^2})$$
(23)

Equation 23 is the most general among our proposed family of models, the contributing factors being

- 1. θ_{U,q_U} , which takes into account an enriched user profile while matching against POIs of the current location,
- 2. $\exp(-\frac{(\mathbf{w}-\mathbf{t})^T(\mathbf{w}-\mathbf{t})}{2\sigma^2h^2})$, which addresses the semantic association between tags and document terms (both user profile and POI descriptors of the current location), and
- 3. $\psi(w, q_U)$, which factors in the trip-qualifier based contextual appropriateness.

7 Experimental Setup

Our experiments are conducted with the TREC Contextual Suggestion (TREC-CS) 2016 Phase-1 task (Hashemi et al., 2016a). The task requires a system to return a ranked list of 50 POIs (from a pre-defined collection) that best fit the user preference history and the user's current context. The (query) context is comprised of a hard location constraint, and c = 3 different non-location type soft qualifiers outlined in Table 2.

We now first define the POI and user profile representation, followed by a detailed description of the data sets used for our experiments. We then describe the methods investigated in our experiments, following which, we present the results and their analysis.

Information Total number of POIs in corpus 1,235,844 1 or 2Number of cities per user profile Number of rated POIs per user profile 30 or 60 Total number of candidate cities 164 Number of candidate cities used by TREC 48 Maximum number of POIs per city 23,939 Minimum number of POIs per city 1.070 Average number of POIs per city 4,543.54 Total number of user profiles 438 Number of user profiles used by TREC 61

Table 5: TREC-CS 2016 collection statistics.

7.1 Representation of POIs and user profiles

In our experiment setup, each document $D \in \mathcal{D}$ is represented as a bag-of-words which is comprised of descriptive information about the POI (available as a part of the crawled TREC web corpus) and other available information such as review texts collected from a location based social network (LBSN), viz. Foursquare. The combined use of the web crawl and content collected from LBSN as a static corpus complies with the standard experimental setup of most systems which participated in the TREC contextual suggestion (TREC-CS) tracks over a number of years (Hashemi et al., 2016a).

We note at this point that the crawled web content is likely to have been substantially different across different systems participating over a number of years in the TREC-CS tracks (primarily due to the dynamic nature of the content present in different LBSNs, and also because of changes in the APIs used to obtain the data). Consequently, the results reported by different TREC-CS participating systems are somewhat difficult to compare against one another. Instead of directly comparing against the reported results from the TREC-CS track overview papers, to ensure reproducibility and fairness in comparison of results, we apply a number of approaches within the same experimental framework.

Moreover, a majority of the TREC-CS participating systems made use of external data, such as ratings from other users, category information, external review texts etc. for their experimental setup. These systems, therefore, depend heavily on a number of different LBSN data sources, such as Trip Advisor, Yelp, Foursquare etc., which again makes the results difficult to compare due to the dynamic nature of the data and the APIs. To overcome reproduciblity and fairness concerns, our experiment setup makes use of a static data collection of POI contents. Moreover, while it may be argued that applying a combination of post-processing techniques such as rule based heuristics developed from external knowledge resources (Bayomi and Lawless, 2016), may further enhance the effectiveness of the methods investigated (including our proposed approaches), we do not employ any post processing techniques in our experiments. This is primarily because the purpose of our experiments is to investigate the effectiveness of different POI retrieval approaches under a data-driven controlled setup, and relying on a set of pre-existing rules defeats the purpose, because these rules are prone to changes with changes in the data, thus making such rule-based approaches not scalable.

For all our experiments, we only use a part of the user profile information, specifically, the POIs with a user-assigned rating higher than a threshold value. In the TREC-CS 2016 data, ratings are integers within [-1,4]. As per the general user profile representation (Equation 1), each rating value is normalized within [0,1] (by min-max normalization). We then apply a threshold of 0.8 to define the relevant set of POIs for a user, i.e., these are the ones that are eventually used to construct the user profile for FRLM and KDEFRLM estimation. Formally speaking, in our experiments, the user profile U (Section 3.1) is comprised of only those triples, of the form (D,T,r), where $r \geq 0.8$. According to the TREC-CS task description, POIs with ratings 3 or higher (where TREC-CS ratings are within [-1,4]) in a user profile are considered to be positive or relevant (i.e., liked by the user). As we have normalized the ratings within [0,1] by min-max normalization, threshold value for selecting positively rated POIs i.e., 3 maps to 0.8.

7.2 Dataset

TREC-CS 2016 Data. One of the reasons why we follow the TREC-CS 2016 framework (Hashemi et al., 2016a) is that this framework, unlike others, facilitates a Cranfield-style evaluation with pool based relevance

```
{ "id": 700,
    "group": "Family"
       "trip_type": "Holiday",
"duration": "Weekend trip",
                                                                                                            <D0C>
                                                                                                             <D0CN0> TRECCS-00000106-174 </D0CN0>
        "location": 359,
                                                                                                             <CITY> 174 </CITY>
           "preferences": [
                                                                                                             <TFXT>
                 "rating": 4,
"documentId": "TRECCS-00086310-160",
                                                                                                             Common Market
                                                                                                             The Common Market offers fresh deli sandwiches, cold beer, an
                   "tags": ["city walks"]
                                                                                                            extensive wine selection, urban provisions, live music, knicks & knacks and a neighbourhood connection.
                  "rating": 3,
"documentId": "TRECCS-00086622-160",
"tags": ["cafés"]
                                                                                                            CM South End is much the same as the original location; meaning
                                                                                                            great draft and bottle beer, a tasty deli, and a fun casual atmosphere. Great place to meet with friends. Have a pint or two, have a glass of wine, take home a six pack or bottle. Awesome music to rock to also! Great scene with all types of people and a cool patio for nice weather:—) Dog friendly outside patio!
                  "rating": 2,
                  "documentId": "TRECCS-00086333-160"
                  "tags": ["deep sea fishing", "dolphin watching"]
               .]
                                                                                                             </TEXT>
}
                                                                                                            (b) Document representation of POI (ID: TRECCS-00000106-
                               (a) User profile (ID: 700)
                                                                                                            <DOCNO> TRECCS-00571606-359 </DOCNO>
<CITY> 359 </CITY>
 <DOCNO> TRECCS-00003664-359 </DOCNO>
 <CITY> 359 </CITY>
                                                                                                            The Via Alehouse & Casino
 Cracker Barrel Old Country Store
                                                                                                             The food is above average for a bar. Seems that the owners have a
Visit Cracker Barrel Restaurant and Old Country Store, where
                                                                                                            constant turn over. American Restaurant Other Nightlife Sports Bar. Your Heights Hide-a-way for great food, drinks and sports.
pleasing people with our delicious homestyle cooking; gracious
 service defines our country spirit.
                                                                                                            The Monte cristo is delicious. A nice balance of sweet and salty! I
                                                                                                            also enjoy their garlic fries. Food is good, except for the hamburgers. Trivia is also fun, I can see how others might not like it since we usually win. They won the chowder competition!!! Awesome
Great service and excellent atmosphere. I would recommend going for
Friday Fish Fry. Friendly service. Trout amazing, wonderful service; nice montana hospitality, if you dont enjoy it; your probably in the wrong state The gaps in the mens room are at an acceptable level. No
                                                                                                            food, great service, and specials! Bingo Wednesday nights! Love this place Food, service, and atmosphere was great! I would highly
sweet potato, miniature meatloaf and only biscuits for one of us. The fireplace is awesome in the winter Try the Grandma's Sampler, isn't on the menu but it is the best mix of breakfasts foods. The
                                                                                                            recommend the prime rib! Get the pork chop sandwich, better than Pug
Mahons! Meeting the cousins out west for the first time! Try your
pork chops on Monday night are to die for!!!!! Great food at good prices, but watch out for the fat content The gaps in the women's
                                                                                                            luck in our casino and check out Vig rewards! Gamble on your favorite NFL and College footballs games here, boards posted weekly!
bathroom stalls are too big. You can't get a better deal for breakfast anywhere. Cracker Barrel is great! Buy the Billings
                                                                                                            Prime rib on the weekends is very good! Beer battered cod fish n chips is awesome!!! Try the Black & Tan Onion Rings!! Best grilled
 </TEXT>
                                                                                                            </TEXT>
(c) POI (ID: TRECCS-00003664-359) relevant to user (ID: (d) POI (ID: TRECCS-00571606-359) not relevant to user (ID:
700)
                                                                                                            700)
```

Fig. 4: Sample user profile (user ID: 700), and document representation of POIs from TREC-CS 2016 collection.

judgements, which is a key component in Cranfield tradition research paradigm (Cleverdon, 1997), makes it a better choice for our experiments over other frameworks/datasets such as Yelp dataset⁴. A static web crawl of the TREC-CS 2016 collection has been released by TREC. There are around 1.2 million POIs in the TREC-CS 2016 collection that are based on 164 seed cities, out of which 48 of these seed cities were officially considered by TREC for experiments. Although the collection has a total of 438 user profiles, TREC officially used 61 profiles for the Phase-1 task, and released corresponding relevance assessments for these 61 user profiles. Table 5 shows a brief statistics of the TREC-CS 2016 collection. In each user profile, preference history is available for 1 or 2 seed cities with 30 or 60 POIs (i.e. 30 POIs per city), that have been rated by the user. Technically, a system needs to make contextual suggestion from a total of 48 seed cities for those 61 user profiles.

Fig. 4a shows a sample user profile with user ID.: 700, which has a set of POIs that the user visited in the past. The user rated the POI 'TRECCS-00086310-160' with rating 4, and assigned a tag "city walks", for instance. This user profile also contains the user's current contextual information such as the city identifier 359, which maps to city Billings, MT, USA, as the *hard* location context, and other non-location type *soft* contexts such as trip-type=holiday, trip-duration=weekend-trip, and accompanied-by=family. A sample document

⁴ https://www.kaggle.com/yelp-dataset/yelp-dataset

representation of a POI is shown in Fig. 4b, which follows the traditional TREC document format (Harman, 1996). Each document is constituted of a 'DOCNO' field representative of its unique document (POI) identifier, and a 'CITY' field containing the city identifier of the POI. The city identifier 174 (of this example) as per the dataset (Hashemi et al., 2016a) maps to Charlotte, NC, USA, which is the actual location of the POI. A 'TEXT' field representing the description of the POI contains the main content i.e. the descriptive texts about the POI, and/or the available review texts. Similarly, each rated POI available in the user profile such as the POI with ID 'TRECCS-00086310-160' in Fig. 4a has its unique document representation.

Fig. 4c, and 4d show a sample relevant (contextually appropriate), and a sample non-relevant document, respectively for the user profile (ID.: 700). The non-relevant POI (ID: TRECCS-00571606-359), which is essentially a bar and/or casino, is possibly more appropriate when the user is with her friends. Note that both the relevant POI (ID: TRECCS-00003664-359), and the non-relevant POI (ID: TRECCS-00571606-359) are in the same city (ID: 359). However, the POI (ID: TRECCS-00000106-174) is in a different city (ID: 174), hence obviously non-relevant for the user of this example.

Details of the resource for modeling soft contextual constraints. We noted earlier in Section 6.1 that Aliannejadi et al. (Aliannejadi et al., 2017a) released a manually assessed dataset⁵ comprising two different types of knowledge bases for information corresponding to a seed set of term-context associations. Single context based appropriateness scores of some instances of association between a term or a short phrase and a single context are shown in Table 3. The appropriateness scores lie within [-1, +1], -1 being completely inappropriate and +1 being completely appropriate. The first row of Table 3 shows that 12 assessors agreed that 'American Restaurant' is appropriate for the 'trip-duration=Weekend-trip' context. The average appropriateness score (from 7 assessors) for 'American Restaurant' is 0.7142 when the context is 'trip-duration=Longer'. 'Nightlife Spot', as expected, is judged to be inappropriate for 'accompanied-by=Family'.

For the joint context based appropriateness measure (Table 4), the scores are either -1 or +1, +1 being contextually appropriate and -1 being contextually inappropriate. It can be seen that an 'Irish pub' or a 'Movie Theater' is very appropriate (appropriateness score of 1.0), when a user is accompanied by her friends on a holiday trip. Similarly a 'Steakhouse' is appropriate when the joint context is business trip (trip-type), family (accompanied-by) and longer trip (trip-duration). Although a 'bar' is appropriate for the joint context "Holiday, Alone, Weekend trip", it is judged to be inappropriate in the context of a weekend trip with family.

The contextual appropriateness data contains a total of 11 different contextual categories - 3 instances of 'trip-type' context (business trip, holiday or other trip), 4 instances of 'trip-duration' context (day trip, longer, night out or weekend trip), and 4 instances of 'accompanied-by' context (alone, family, friends or other). Assessments are available for 179 most frequent Foursquare category tags and 27 unique combinations of three contextual constraints. For our experimental setup, as shown in Equation 18, we normalized the contextual appropriateness scores for both single and joint context, within [0,1].

7.3 Methods Investigated

We employ a number of standard IR based and recommender system (RecSys) based methodologies as baselines for comparison against our proposed models. In addition to investigating the overall effectiveness of alternative approaches, with respect to our proposed models, we explore the following.

- Finding an optimal trade-off between a user's preference history (exploitation) and the information about the POIs constrained to a hard contextual constraint such as 'location' (exploration) for contextual POI recommendation.
- Finding the most effective way to include soft contextual constraints such as 'trip-type', 'accompanied-by'
 of a given user profile into the POI recommendation framework with a particular focus to improve the
 precision at top ranks.

With respect to the second objective above, the choice of the *soft* constraint similarity function $\psi = \{\psi_l, \psi_s, \psi_j\}$ yields three different versions for each method investigated, corresponding to: i) not using the soft constraints (i.e. location-only based retrieval), ii) using the single-context, iii) using the joint-context based similarities, respectively. In our results reported in Table 6 and 7, we denote this choice of our model instantiation by an additional parameter for the function ψ . The function corresponding to only location (*hard*) constraints corresponds to the constant function $\psi_l: (w,q) \mapsto \{1\}$.

⁵ Available at https://www.inf.usi.ch/phd/aliannejadi/data.html

7.3.1 IR Baselines

To acquire the comparative effectiveness of our proposed approaches we choose a number of baselines based on ablations of components/factors from our proposed models. The IR baselines are enlisted below.

- 1. **BL1 BM25**: We employ the standard BM25 retrieval model as the similarity measure function of Equation 3. We select user assigned tags (T', as we used in Equation 6) from the set of tuples (D, T, r), where $r \ge 0.8$ to form a weighted query, where for each query term $t \in T'$, we include the value of $\psi(t, q_U)$ as the weight of that term in the query. BM25 parameters k, b are optimized by grid search with respect to nDCG@5.
- 2. **BL2 Term Selection**: Since our proposed models estimate a weighted term distribution, we apply a method of extracting a set of terms from the set of documents from the set of tuples (D, T, r), where $r \ge 0.8$ (based on BM25 weights) as one of the baselines. Note that the parameter settings of k and k for BM25 remain the same as that of BL1. We optimize the number of selected terms to 25 by grid search. Additionally, similar to BL1, we include the value of $\psi(t, q_U)$ as the weight of each selected term k, in the query. This model is able to take into account exploitation by selecting terms from user profile.
- 3. **BL3 BM25** with **Term Selection:** Since we combine both the user preference history and information about the POIs within a current context for FRLM and KDEFRLM estimation, we apply a CombSUM (Shaw and Fox, 1994) technique to merge the two ranked lists obtained with BL1 (BM25) and BL2 (Term Selection). This offers a naive method of combining two sources of information, i.e. user preference history and the POI content in current contexts.
- 4. **BL4 RLM**: Since, at its core, our proposed approach relies on estimating a factored relevance model, we select the traditional relevance model (RLM) of Equation 4 as a baseline. Similar to BL1 (BM25), we consider the user assigned tags from the user profile with ratings $r \geq 0.8$ as observed terms (analogous to a query). We then estimate a relevance model (RLM) to rank the POIs within the current context. To incorporate the *soft* contextual constraints into the traditional RLM framework, we include the weights obtained from the ψ function (external knowledge resource) as weights into the standard RLM equation (Equation 6). In contrast to the factored relevance model, this baseline model only makes use of the *exploration* part while formulating the query, i.e., with respect to the standard RLM (Lavrenko and Croft, 2001), the set of tags in a user history acts as the query and the RLM term weights are computed using the local co-occurrences from the top-retrieved POI descriptors constrained to a given user-specified location.
- 5. **BL5 KDERLM**: We choose word vector compositionality based relevance feedback using kernel density estimation (Roy et al., 2016) (Equation 10) as another baseline. This baseline corresponds to a KDE based generalized version of traditional RLM (the factored part corresponding to an enriched matching between the user profile and POIs in a current location being ablated). Similar to BL4 (RLM), in this baseline we also use the tags from a user profile with ratings higher than or equal to 0.8 as observed terms (analogous to a query), and then estimate a KDE-based RLM to score POIs within a current context. Again, the *soft* contextual constraints are incorporated within KDERLM (Equation 10) as weighting factors computed with the ψ function.

Parameters for each method were independently tuned with the help of a grid search. Since our proposed models are unsupervised (without involving any parameter learning with the help of gradient descent updates), we do not employ a setup involving separate training and test splits of the data. It is important to note that for the fair comparisons, each method is tuned to its optimal setting given the common experimental setup. Thus, our experiments compare the best possible results that can be obtained by each method, which as is, in fact, a common practice for in standard IR tasks (Lavrenko et al., 2002; Liu and Croft, 2002; Ghosh et al., 2016). This setting is particularly applicable in cases when no standard partitioning of a dataset exists, e.g., the partition of the TREC-Robust query set into TREC-6, TREC-7 etc. (Harman, 1996; Voorhees and Harman, 1999). Moreover, the fact that the relevance model based approaches are not too sensitive to the values of hyper-parameters such as the number of top-documents or the number of feedback terms (Lavrenko and Croft, 2001), suggests that the trends that we observed in our results are likely to be similar with experiment setups involving hyper-parameter tuning on development sets, e.g. those involving cross-validation or with held-out development and test sets of queries.

The two common parameters to all the relevance feedback models are the number of feedback documents, M, and the number of feedback terms, τ . It was found after a grid search that RLM and FRLM yielded optimal results with the values 5 (#documents) and 25 (#terms). Similarly for KDERLM, M and τ were optimized to the values 3 and 80, whereas for KDEFRLM, the optimal values of M and τ were found to be 2 and 100, respectively.

7.3.2 Recommender System Baselines

In the absence of other users' ratings, it is not possible to apply standard recommender system (RecSys) approaches, such as collaborative filtering, directly to predict the relevance of a POI (considered as an item in RecSys research). However, a disparate analogy allows us to employ standard RecSys methodologies as a pre-processing step in our experimental setup. Specifically, one may imagine that the contents in user profiles are analogous to users in RecSys terminology, whereas the set of user-assigned tags used to describe POIs are analogous to items. This user-item analogy allows us to learn semantic associations between a user profile and the tag vocabulary. Given a user profile, it is thus possible to enrich the set of tags (analogous to suggesting more items for a user in the traditional framework of RecSys research). Following this general setup for our RecSys based experiments, we now explain the details of each RecSys based baseline approach.

- 6. **BL6 Most Popular K**: A simple (but effective) RecSys methodology is the recommendation of the most popular items based on overall ratings across all users, with the expectation that these items will be appropriate to the new user as well (Steck, 2011). With respect to our experimental setup, we extract the K most popular tags across each user's preference history. We then use these selected tags to form the query for each user. For instance, if the tag 'beer' is one of the most popular tags in the tag vocabulary across all users, suggesting pubs as candidate POIs for a new user is likely to be a good recommendation.

 After formulating an enriched query based on the most popular tags, we apply the standard BM25 retrieval model as the similarity matching function (Equation 3) with the same settings of k, b, as that in BL1. K (the number of popular tags to extract for enriching the query) is optimized based on the average rating of tags across the set of all users. The threshold for this average rating was set to 0.8. A soft constraint based variant of this baseline includes the value of $\psi(t, q_U)$ as the weight of each selected tag t in a query.
- 7. **BL7 Profile Popular K**: In contrast to the previous approach of finding the globally most popular tags across all users, this approach restricts the selection of the most popular tags to each user profile only. It can be argued that this approach extracts tags in an entirely personalized manner. For instance, this method selects the tag 'seafood' as a query term if it is one of the most popular tags in the preference history of only the current user. Similar to BL6 (Most Popular K), BM25 is used as the similarity function (Equation 3) with the same settings of k, b, as that in BL6. K is optimized based on the user profile specific average rating of tags and the cut-off for average rating is set to 0.8. Again, soft constraints are included as $\psi(t, q_U)$ weights associated with each tag t in the query.
- 8. **BL8 NeuMF**: We used a state-of-the-art neural network based matrix factorization method (He et al., 2017), which makes use of a fusion of generalized matrix factorization (GMF) and multi-layer perceptron (MLP) to better model the complex user versus item interactions (in our case, an item corresponding to a tag). Similar to the Popular-K baselines (both collaborative and personalized), the K most likely tags, as predicted by the NeuMF model, are then used to construct a weighted query, using the ψ function as the weight values similar to the previously described approaches.
- 9. **BL9 Bayesian content-based recommendation**: A standard text classification based content matching technique, widely used in recommender systems, is employing a Bayesian classifier (Miyahara and Pazzani, 2000). As per the requirement of a supervised binary classification approach, we consider the set of all positively rated documents in a user profile, i.e. all Ds from the set of tuples (D, T, r), where $r \geq 0.8$, as the 'positive' class, whereas the set of all negatively rated documents in a user profile, i.e. all Ds from the set of tuples (D, T, r), where r < 0.8, are considered to define the 'negative' class. We then train a binary Naive-Bayes classifier. During recommendation, for each POI that is classified as 'positive', we consider the posterior likelihood value of the classifier as the score of the POI. We then present the ranked list by sorting the POIs in decreasing order of these likelihood scores.
 - Since BL9 (Bayesian) is primarily a text classification based approach, and there is no direct notion of weighted query with varying term importance, we limit use of this baseline to our *hard* constraint only experiments.

7.3.3 Hybrid baselines

10. **BL10 - Content + Tag Matching**: As mentioned earlier in Section 7.1, due to the use of external data resources by the TREC-CS participating systems, the results reported therein are not directly comparable with our results (in terms of the absolute values of the measured metrics). We therefore conduct experiments with the recorded best performing method of TREC-CS 2016 within our setup. This method involves a hybrid of content and tag matching (Aliannejadi and Crestani, 2018). More precisely speaking, the similarity

matching function of this method is a combination of query words/tags and document (POI) words/tags similarity (Content + Tag score) with a predicted likelihood score of the relevance between a query word and a given non-location *soft* constraint category.

As per (Aliannejadi and Crestani, 2018), we trained an SVM-based binary classifier on the joint-context knowledge resource (Aliannejadi et al., 2017a) (with relevance labels 0/1) using as inputs the scores for the single contexts. While testing (i.e., at query time), the distance of a 3-dimensional joint context input from the classifier boundary is added to the text (tag-word) matched score (higher the distance, the higher is the likelihood of a tag to be appropriate to the given joint context). We employ this approach as a baseline and denote it by 'Content + Tag + SVM'. Additionally, we also investigate the method of adding the scores obtained from the ψ_s and ψ_i functions in conjunction with the 'Content + Tag' approach.

11. **BL11 - Hybrid**: We employ a CombSUM (Shaw and Fox, 1994) of the two ranked lists obtained with the best performing IR-based baseline BL5 (KDERLM), and another strong baseline BL10 (Content + Tag Matching), which allows provision for an ensemble of content and tag matching.

7.4 Word Embedding Settings

In this section, we discuss about word embedding setup which is required for our embedding based model KDEFRLM, and in modeling multiple *soft* contextual constraints for both FRLM and KDEFRLM. Since different choices in an embedding method, such as the embedding objective function or the collection on which the embedding model is trained on etc., may influence the retrieval effectiveness (Roy et al., 2018), we explore four different ways for generating the embedded word vectors. In fact, we report the performance variation of our proposed model KDEFRLM as obtained with a number of different embedding methodologies in Table 9 and 10.

Distances between word vectors are used in the kernel density based approaches and in modeling the soft constraints. Specifically, for our experiments (Table 6 and 7) the embedded space of word vectors is obtained by executing skipgram (Mikolov et al., 2013) with default values for the parameters of window-size (5) and the number of negative samples (5), as set in the word2vec tool⁶. Skipgram was trained on the collection of the POI descriptors in the TREC-CS collection. We mention this version of word embeddings as word2vec-In i.e. In-domain (Table 9 and 10) as it is trained on the target corpus.

As an alternative to training word vectors on the target collection, we also explore pre-trained word vectors trained on large external corpora, which is a common practice for supervised NLP downstream tasks (Roy et al., 2018; Devlin et al., 2018). Specifically, we employ two word embedding methodologies word2vec (Out-domain), and GloVe (Out-domain) (Pennington et al., 2014). We also employ BERT (Out-domain) (Devlin et al., 2018) which is a contextual embedding method that uses masked language models.

While the 300 dimensional word2vec pre-trained vectors that we used were trained on Google news dataset⁷, the 300 dimensional GloVe vectors that we used were trained on the Common Crawl⁸. The transformer based contextual vectors that we used for our experiments uses the pre-trained Roberta (Liu et al., 2019) model, which is an optimized version of the original BERT model. Given a word, the Roberta model outputs a 768 dimensional vector. Since the objective of this set of experiments is to investigate the effect of different embedding approaches on the effectiveness of our proposed model, the remaining parameters for KDEFRLM method such as the number of feedback documents, M, and the number of expansion terms, τ , were set to their optimal values as tuned on the word2vec-In experiments.

8 Results and Discussion

We first report the results of our set of experiments and summarize the overall observations. Then we investigate the sensitivity analysis of our models with different contextual constraint settings. Finally, we discuss about the effect of different embedding techniques on the effectiveness of our proposed model.

⁶ https://github.com/tmikolov/word2vec

 $^{^7}$ Available at https://code.google.com/archive/p/word2vec/

⁸ Available at https://nlp.stanford.edu/projects/glove/

8.1 Overall Observations

Table 6 and 7 show the results obtained by each contextual recommendation approach that we investigated, as outlined in Section 7.3. Each method was separately optimized with grid search on the nDCG@5 metric, the official metric to rank systems in the TREC-CS task. Since the effectiveness of a particular approach (e.g. FRLM) in comparison to a baseline (e.g. RLM) is comparable across the same setting (i.e., location-only or location + soft constraints), we present the optimal results for location only setting (i.e., ψ_l) in Table 6, and the optimal results for location + soft constraints setting (i.e., ψ_s and ψ_i) in Table 7.

In summary, from Table 6 and 7 we can see that the word semantics based extension of our proposed factored relevance model, i.e., KDEFRLM, outperforms all other methods for both the location-only (hard) and 'location + trip-qualifier' (hard and soft) constrained contextual POI recommendation tasks. A paired t-test showed that the improvements in nDCG@5, nDCG@10, nDCG, P@5, P@10, and MAP with KDEFLRM were statistically significant (95% confidence level) in comparison to the three strongest baselines: BL5 (KDERLM), BL11 (Hybrid) and BL1 (BM25). We now highlight and comment on the key observations from our set of experiments.

Factored models (exploration and exploitation) outperform the other approaches. The superior performance of the factored models (FRLM and KDEFRLM) in comparison with BL2 (Term Selection) indicates that the probability distribution of weighted terms, as estimated by the factored models, is a more effective way to select candidate terms for query formulation. Although BL3 (BM25 + Term selection) takes both the preference history of the user (term selection based exploitation) and the top ranked POIs (BM25 based exploration) into account, the superior performance of both FRLM and KDEFRLM indicates that such information turns out to be more effective when intricately integrated within the framework of a relevance based model, leveraging information from both preference history and the top retrieved POIs (rather than the ad-hoc way of first retrieval and then term selection for query expansion).

Figure 5 shows the comparison of relative term distributions (common terms) between FRLM and KDE-FRLM for a user request (user ID 763) where $T' = \{\text{art, city-walks, cafés, fast-food, museums, parks, restaurants, tourism, shopping-for-wine, shopping-for-accessories}\}$. Both FRLM and KDEFRLM assign higher weights to terms such as 'park', 'museum', which are clearly relevant for this particular example. Indeed, both these models are also successful at capturing other relevant terms such as 'view', 'tree', 'canal' etc.

Incorporating term semantics improves POI effectiveness. We observe from Table 6 and 7 that the KDE extended versions of the factored models (for both single and multi-contexts) mostly outperform their non-semantic (non-KDE) counterparts. This shows that leveraging underlying term semantics of a collection in the form of an embedded space of vectors helps to retrieve more relevant POIs at better ranks. Figure 5 shows that KDEFRLM is able to capture the semantic relationship between terms better than FRLM. For example, the semantic relationship between the term 'histori' (stemmed form of 'history') and 'museum' was successfully captured by the KDE-based variant of FRLM. This demonstrates that KDEFRLM is able to successfully leverage the semantic association between terms, in addition to those of the term-based statistical co-occurrences only. Table 8 shows a few terms whose word vectors are in close proximity of the user assigned tags in the embedded space.

IR approaches outperform collaborative/personal RecSys ones. A common and sometimes very useful recommendation approach is BL6 (Most Popular K). The poor performance of this method demonstrates that globally popular items (across a number of different users) do not work well for the POI retrieval task. The likely reason for this being that personal choices in this case are more important. The fact that BL7 (Profile Popular K) performs better than BL6 is consistent with this hypothesis of emphasizing personal preferences more than the global ones.

However, it can be seen that the effectiveness of this RecSys based approach (BL7) is inferior to that of BL1 (BM25), which is a standard IR based approach making use of the information in the set of tags from POIs with ratings higher than 0.8. This shows that user ratings are more important than the popularity (relevance likelihood) of tags created by a user. A frequently used tag may have been used to create negative reviews by a user, in which case assigning importance to these tags may introduce noise into POI recommendation.

It is important to note that in the absence of rating from other users, it is not possible to directly apply standard collaborative filtering based RecSys approaches for this task of personalized POI recommendation.

Table 6: Comparisons between POI retrieval approaches in location only setting (ψ_l). The notations, '*', '†' and '‡' denote significant (paired t-test with 95% confidence) improvements over the three strongest baselines - BL5 (KDERLM), BL11 (Hybrid) and BL1 (BM25), respectively.

		Context	Grade	d Evaluatio	on Metrics	Bina	ary Evalua	tion Metric	s
	Method		nDCG@5	nDCG@10	nDCG	P@5	P@10	MAP	MRR
I]	R-based approaches								
BL1	BM25	ψ_l	0.2747	0.2484	0.2889	0.3934	0.3066	0.1326	0.6539
BL2	Term Sel.	ψ_l	0.2484	0.2383	0.3034	0.3639	0.3066	0.1466	0.6148
BL3	BM25 + Term Sel.	ψ_l	0.2411	0.2332	0.3143	0.3672	0.3115	0.1530	0.5607
BL4	RLM	ψ_l	0.2615	0.2453	0.3091	0.3574	0.3033	0.1437	0.6441
BL5	KDERLM	ψ_l	0.2829	0.2682	0.3191	0.3967	0.3361	0.1495	0.6539
Rec	Sys based approaches								
BL6	Most Popular K	ψ_l	0.1861	0.1926	0.2580	0.2787	0.2705	0.1016	0.4154
BL7	Profile Popular K	ψ_l	0.2488	0.2409	0.2811	0.3410	0.3016	0.1280	0.6486
BL8	NeuMF	ψ_l	0.1626	0.1655	0.2480	0.2361	0.2344	0.0937	0.4314
BL9	Bayesian	ψ_l	0.2170	0.1774	0.1816	0.3082	0.2082	0.0672	0.5831
	Hybrid approaches								
$\overline{\mathrm{BL}10}$	Content + Tag.	ψ_l	0.2499	0.2411	0.2800	0.3967	0.3377	0.1330	0.5390
BL11	Hybrid (BL5 $+$ BL10)	ψ_l	0.2805	0.2667	0.3329	0.3902	0.3311	0.1583	0.6514
P	roposed approaches								
	FRLM ($\gamma_H = 0.8$)	ψ_l	0.2919	0.2810 [‡]	0.3418*†‡	0.3934	0.3443 [‡]	0.1616*‡	0.6786
	KDEFRLM ($\gamma_H = 0.6$)	ψ_l	$0.2996^{\dagger\ddagger}$	$0.2868^{\dagger\ddagger}$	$0.3490^{*\dagger\ddagger}$	$0.4295^{\dagger\ddagger}$	$0.3656^{\dagger\ddagger}$	$0.1725^{*\dagger\ddagger}$	0.6553

Although for the sake of comparison, we employ a number of RecSys based approaches, it is to be noted that these approaches are particularly suitable for situations where there is a large volume of data from a number of users with similar interests.

Unsupervised approaches outperform supervised ones. Supervised approaches, namely BL8 (NeuMF) and BL9 (Bayesian), do not perform well. This is most likely due to the lack of sufficient training data. One of the problems of a supervised approach is that it involves learning a hard decision during the training phase to classify POIs as either relevant (with rating values higher than a threshold) or non-relevant (otherwise). The advantage of our proposed models is that they do not involve hard decision steps during any stage of their working procedure. Moreover, the primary advantage of an unsupervised approach is that it can work in situations where user preference data (for training) is sparse or even non-existent.

Another observation from the comparisons between KDEFRLM and the matrix factorization based technique BL8 (NeuMF) is that representation learning over words (which is trained on unannotated document collections available in large quantities) is more beneficial than the matrix factorization based joint representation learning of users and POIs in a latent space (which requires large quantities of training data in the form of user-item associations). Moreover, the POI recommendation problem is more of a personalized retrieval problem, where information from other users (which is what happens in a user-item matrix factorization based collaborative setup such as NeuMF) may in fact turn out to be ineffective. This is also reinforced by our previously reported observation that 'Profile Popular K' (personalized retrieval) outperformed the 'Most Popular K' (collaborative retrieval).

A combination of content and tags is more effective than tag-matching alone. The BL10 (Content + Tag matching) baseline involves a hard classification step, and then an aggregation over tag matching scores. In contrast, our proposed models (FRLM and KDEFRLM) do not involve hard selections for either documents or tags/terms, which means that they are able to selectively leverage the information from each source.

Joint context modeling is better for modeling soft constraints. From Table 6 and 7, we observe that including trip-qualifier based information in the form of joint context (ψ_j) generally improves POI retrieval effectiveness, e.g. improvements are observed for RLM, NeuMF, etc. (compare the results between ψ_j from

Table 7: Comparisons between POI retrieval approaches in location + soft constraints setting (ψ_j) . The notations, '*', '†' and '‡' denote significant (paired t-test with 95% confidence) improvements over the three strongest baselines - BL5 (KDERLM), BL11 (Hybrid) and BL1 (BM25), respectively.

		Context	Grade	d Evaluation	n Metrics	Bin	ary Evaluat	tion Metrics	
	Method	(ψ)	nDCG@5	nDCG@10	nDCG	P@5	P@10	MAP	MRR
II	R-based approaches								
BL1	BM25	ψ_s	0.2609	0.2441	0.2889	0.3869	0.3164	0.1335	0.5967
DLI	DWI25	ψ_j	0.2641	0.2464	0.2916	0.3639	0.3033	0.1355	0.6565
BL2	Term Sel.	ψ_s	0.2424	0.2411	0.3039	0.3607	0.3148	0.1458	0.6186
DLZ	term sei.	ψ_j	0.2539	0.2447	0.3099	0.3705	0.3197	0.1514	0.6419
BL3	BM25 + Term Sel.	ψ_s	0.2462	0.2471	0.3207	0.3672	0.3344	0.1578	0.6095
ргэ	BM25 + 1erm Sei.	ψ_j	0.2530	0.2429	0.3195	0.3869	0.3328	0.1557	0.6191
BL4	RLM	ψ_s	0.2583	0.2466	0.3107	0.3475	0.3016	0.1443	0.6441
DL4	KLM	ψ_j	0.2692	0.2514	0.3189	0.3639	0.3131	0.1496	0.6544
BL5	KDERLM	ψ_s	0.2839	0.2668	0.3236	0.3902	0.3902	0.1530	0.6639
ргэ	KDEKLM	ψ_j	0.2772	0.2666	0.3287	0.3869	0.3311	0.1594	0.6623
Rec	Sys based approaches								
BL6	Most Popular K	ψ_s	0.1765	0.1894	0.2579	0.2590	0.2689	0.1015	0.4055
		ψ_j	0.1877	0.1844	0.2590	0.2656	0.2475	0.1010	0.4247
BL7	D61- D1 V	ψ_s	0.2529	0.2381	0.2861	0.3639	0.3016	0.1321	0.6296
DL	Profile Popular K	ψ_j	0.2568	0.2487	0.2908	0.3574	0.3098	0.1362	0.6500
BL8	NeuMF	ψ_s	0.1491	0.1601	0.2466	0.2131	0.2344	0.0935	0.3969
DLO	Neumr	ψ_j	0.1698	0.1834	0.2457	0.2393	0.2525	0.0923	0.4300
	Hybrid approaches								
		ψ_s	0.2623	0.2496	0.2841	0.4066	0.3492	0.1383	0.5982
BL10	Content $+$ Tag.	ψ_j	0.2688	0.2651	0.2979	0.4000	0.3656	0.1484	0.6260
		SVM	0.2656	0.2476	0.2833	0.3770	0.3262	0.1330	0.5850
DI 11	II1: 1 (DIE + DI 10)	ψ_s	0.2777	0.2612	0.3420	0.3869	0.3230	0.1648	0.6540
DLII	Hybrid (BL5 + BL10)	ψ_j	0.2771	0.2615	0.3471	0.3902	0.3246	0.1716	0.6586
P	roposed approaches								
	EDIM (0.0)	ψ_s	0.2956	0.2806	0.3435	0.4033	0.3443	0.1637	0.6922
	FRLM $(\gamma_H = 0.8)$	ψ_j	$0.3075*^{\dagger \ddagger}$	$0.2935^{*\dagger\ddagger}$	$0.3498^{*\dagger\ddagger}$	0.4098	0.3541	$0.1687^{*\ddagger}$	0.7098
	KDEEDIM (0.7)	ψ_s^j	0.3079	0.2852	0.3502	0.4361	0.3557	0.1729	0.6648
	KDEFRLM ($\gamma_H = 0.7$)	ψ_j°	$0.3199^{*\dagger\ddagger}$	$0.2980^{*\dagger\ddagger}$	$0.3645^{*\dagger\ddagger}$	$0.4426^{*\dagger\ddagger}$	$0.3623^{*\dagger\ddagger}$	$0.1824^{*\dagger\ddagger}$	0.7143

Table 8: Words (stemmed version shown) whose vectors are closest, with respect to the word2vec (in-domain) embedded space, to a number of sample user assigned tags.

Tags	Semantically close terms
beer beach seafood pub family	tap, draft, craft, microbrew, draught, ipa, pint, breweri, hefeweizen, delirium, lager oceanfont, ocean, lifeguard, pier, beachfront, sand, surfer, pismo, murrel, seasid, vacat shellfish, oyster, crab, fish, shrimp, triggerfish, restaur, fisherman, swordfish, lobster irish, gastropub, bar, fado, behan, sport, british, linkster, mccool, mcgregor, alehous oper, kid, pantuso, parent, niec, children, orient, sicilli, fun, home, yohan

Table 7 and ψ_l from Table 6 for each method). Standard approaches do not benefit much from the inclusion of the trip-qualifiers in the form of single-context driven scores, a plausible reason for which can be attributed to the fact that relevant single-context matches may not lead to the conjunctive relevance for the joint context. However, including even the single context based similarity scores as part of the query term weights in standard IR and RS (recommender system) approaches tends to improve the recall. E.g. effectiveness measures such as MAP and nDCG mostly improve at the cost of a decrease in nDCG@5 or P@5.

It can be seen that using soft constraint scores as a part of a model is usually more effective than a simple post-hoc combination of these scores with content matching scores (e.g. the relative improvements in FRLM as compared to that of Popular K or Content + Tag).

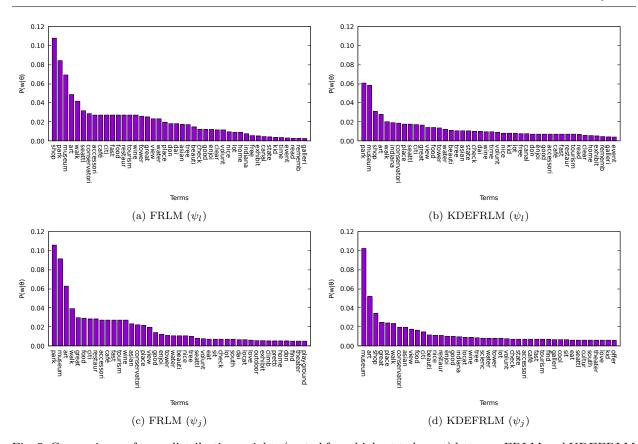


Fig. 5: Comparisons of term distribution weights (sorted from highest to lowest) between FRLM and KDEFRLM on single (location) and multiple contexts (joint modeling with ψ_j). For location-only modeling, FRLM (ψ_l) uses M=5 (number of top-retrieved documents for feedback as per the $M(\theta_U,q_U,l_U)$ notation of Table 1) and $\tau=25$ (number of top-scoring terms in the estimated RLM distributions). KDEFRLM (ψ_l) uses M=2 and $\tau=80$. FRLM with joint context (ψ_j) uses parameters M=5 and $\tau=35$, whereas the results for KDEFRLM with the joint context (ψ_j) were obtained with (M,τ) = (2,100).

Additionally, in contrast to a parametric approach, such as SVM, the proposed similarity function ψ_j (Equation 19) works better. This is because supervised approaches typically require large quantities of training data to work well. Moreover, the SVM based approach of (Aliannejadi and Crestani, 2018) did not take into account the semantic similarities between words to estimate the trip-qualifier based appropriateness. It is observed that computing similarities with the embedded word vectors turns out to be more effective.

Finally, it can be observed that the best results are obtained when the joint-context based similarity function is incorporated into the factored models. Incorporating term semantics in combination with the soft constraints (KDEFRLM with joint context modeling, ψ_j) further improves the results.

Better precision-oriented and recall-oriented retrieval. In addition to the aforementioned observations, we also note that KDEFRLM results in the best nDCG@5 value (a precision-oriented metric). This indicates that the model is able to retrieve documents assessed to be most relevant towards the top ranks in comparison to the other baselines. This is particularly beneficial from a user satisfaction point-of-view because a user does not need to scroll-down a list of retrieved suggestions to find her likely best matches. It is particularly worth noting the considerable improvements in the nDCG values (which is both a precision and a recall oriented measure) obtained with KDEFRLM. This indicates that KDEFRLM achieves high recall, in addition to achieving high precision. The high recall implies that, in real-life situations, it is also beneficial for patient users who are prepared to explore a list of recommendations to find a set of likely matching venues.

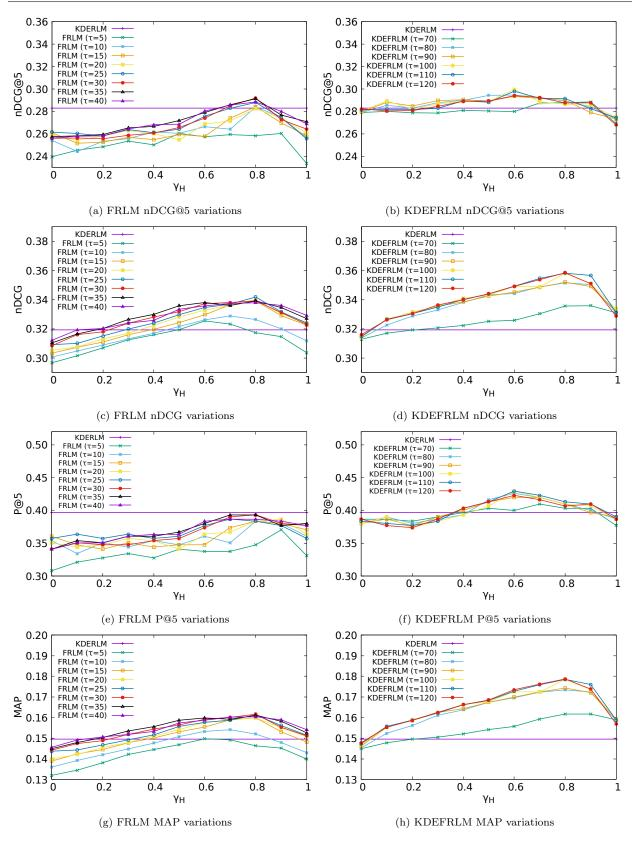


Fig. 6: Effect of precision at top ranks (nDCG@5 and P@5) and recall (nDCG and MAP) with respect to changes in number of terms used in FRLM (ψ_l) Vs KDEFRLM (ψ_l) estimation (τ) and the relative importance assigned to user profile information (γ_H). The performance of the strongest baseline (KDERLM) is shown with a straight line. Note that these are the results with location constraint only.

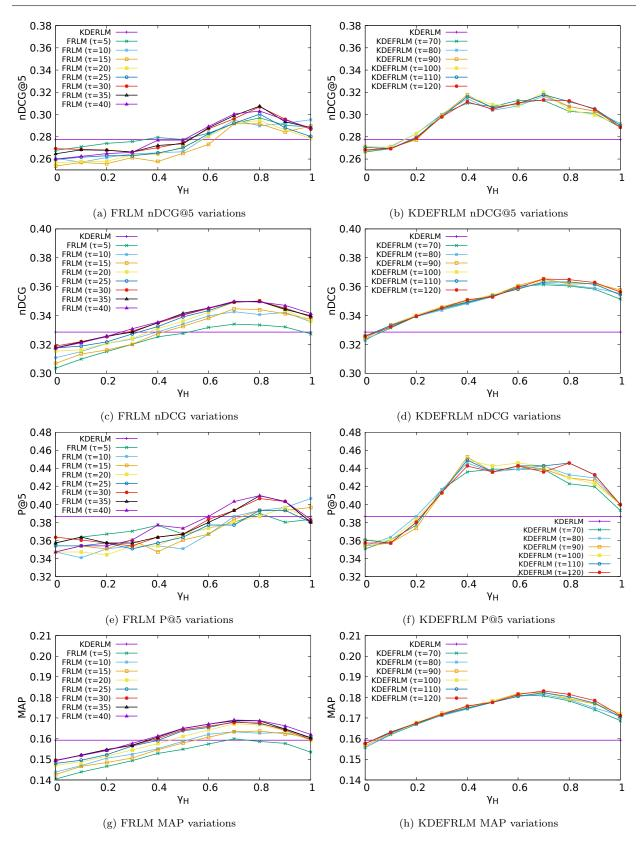


Fig. 7: Effect of precision at top ranks (nDCG@5 and P@5) and recall (nDCG and MAP) with respect to changes in number of terms used in FRLM (ψ_j) Vs KDEFRLM (ψ_j) estimation (τ) and the relative importance assigned to user profile information (γ_H) . The performance of the strongest baseline (KDERLM) is shown with a straight line. Note that these are the results with location and soft constraints.

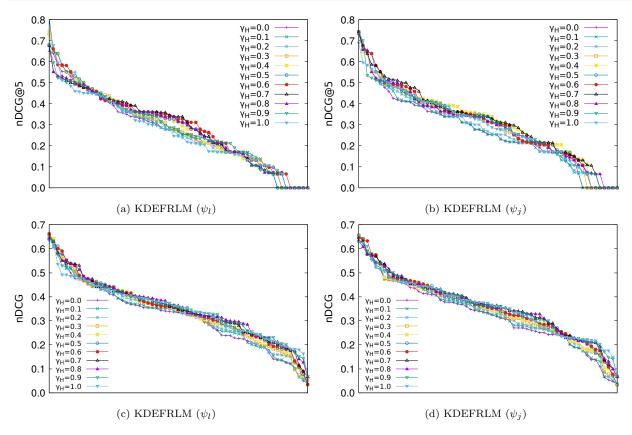


Fig. 8: User profile based performance of KDEFRLM (ψ_l) , and KDEFRLM (ψ_j) with respect to nDCG@5, and nDCG while varying γ_H . User profiles (queries) are sorted in decreasing order of per profile nDCG@5 values. Larger the area under a curve, better the overall performance for that specific γ_H value.

8.2 Sensitivity Analysis

8.2.1 Parameter Sensitivity

Table 6 and 7 present a summary of the best results obtained with each method (parameters optimized with grid-search for the nDCG@5 metric). In order to investigate a more wide spectrum of results, we now investigate the effects of varying the parameter γ_H (i.e. the trade-off between exploration and exploitation) on the performance of FRLM and KDEFRLM. To obtain the sensitivity results, we set the value of M (number of top-retrieved documents to consider for the RLM feedback) to 5, and 2 for FRLM, and KDEFRLM, respectively.

Figure 6 shows the sensitivity of FRLM versus KDEFRLM (measured with nDCG@5, nDCG, P@5 and MAP) with respect to the number of feedback terms, τ , used to define the term-weight distribution, and the relative importance of the user's historical context with respect to the POIs in the current context, i.e. γ_H . An interesting observation is that factored relevance models perform best with a balanced trade-off between exploitation and exploration. In particular, the optimal results for FRLM (both in terms of precision oriented measure nDCG@5 and recall oriented measure nDCG) are achieved when $\gamma_H = 0.8$. Moreover, the effectiveness of FRLM degrades with the user profile history only ($\gamma_H = 1$), which indicates that the history information itself is likely to contain noise in the form of topical diversity. This also demonstrates the benefit of selectively extracting chunks of information from the preference history that are contextually appropriate in the present state. We observe a similar trend in the kernel density based extension of FRLM.

While Figure 6 shows the sensitivity of FRLM versus KDEFRLM in location-only setting (ψ_l) , Figure 7 shows the sensitivity of FRLM versus KDEFRLM in location + soft constraints setting (ψ_j) . It is also observed that a very small or a very large number of feedback terms tends to decrease retrieval performance. While the former case is unable to sufficiently capture the relevant semantics required to match the user profile with the present context, the latter introduces noise from pieces of profile that are not contextually relevant to the

Table 9: Variations in IR effectiveness with respect to different choices of pre-trained (out-domain) embedding vectors in comparison to skipgram trained on the target collection (i.e. the result of Table 6 and 7 which is reproduced in this table for convenience) in location only setting (ψ_l) .

			Context	Graded Evaluation Metrics			Bir	ary Evalua	ation Metri	cs
Method	Embedding	Domain	(ψ)	nDCG@5	nDCG@10	nDCG	P@5	P@10	MAP	MRR
KDEFRLM	word2vec word2vec GloVe RoBERTa	In Out Out Out	$egin{array}{c} \psi_l \ \psi_l \ \psi_l \ \psi_l \end{array}$	0.2996 0.2993 0.2963 0.2971	0.2868 0.2840 0.2863 0.2842	0.3490 0.3485 0.3533 0.3521	0.4295 0.4328 0.4262 0.4328	0.3656 0.3656 0.3705 0.3705	0.1725 0.1735 0.1750 0.1736	0.6553 0.6367 0.6451 0.6393

Table 10: Variations in IR effectiveness with respect to different choices of pre-trained (out-domain) embedding vectors in comparison to skipgram trained on the target collection (i.e. the result of Table 6 and 7 which is reproduced in this table for convenience) in location + soft constraints setting (ψ_i) .

			Context	Graded	Evaluation	Metrics	Binary Evaluation Metrics				
Method	Embedding	Domain	(ψ)	nDCG@5	nDCG@10	nDCG	P@5	P@10	MAP	MRR	
KDEFRLM	word2vec	In	ψ_s ψ_j	0.3079 0.3199	0.2852 0.2980	0.3502 0.3645	0.4361 0.4426	0.3557 0.3623	0.1729 0.1824	0.6648 0.7143	
	word2vec	Out	$\psi_s^{'} \ \psi_j$	$0.2990 \\ 0.3044$	0.2879 0.2959	0.3539 0.3653	0.4393 0.4426	$0.3672 \\ 0.3787$	0.1758 0.1844	$0.6424 \\ 0.6582$	
	GloVe	Out	$\psi_s \ \psi_j$	0.3107 0.3064	0.3027 0.2959	0.3623 0.3638	0.4361 0.4328	0.3852 0.3754	$0.1802 \\ 0.1815$	$0.6880 \\ 0.6803$	
	RoBERTa	Out	$\psi_s \ \psi_j$	$0.2904 \\ 0.2957$	$0.2894 \\ 0.2855$	$0.3558 \\ 0.3572$	$0.4230 \\ 0.4295$	$0.3754 \\ 0.3721$	$0.1767 \\ 0.1785$	$0.6506 \\ 0.6423$	

present state in the estimated FRLM or KDEFRLM distributions. While FRLM achieves the optimal results with a smaller number of expansion terms, τ , KDEFRLM being a more complex model requires a larger number of expansion terms to perform well. However, KDEFRLM is less sensitive to the number of terms and hence a more robust model as compared to FRLM (observed in both Figures 6 and 7).

8.2.2 Per User-Profile Sensitivity Analysis

Instead of a relatively simple approach of employing a constant value for the linear combination parameter γ_H , in this section we investigate if individually choosing the values of this parameter based on the user profiles (queries) can lead to better results. In particular, we conduct a grid-based exploration of the parameter γ_H for each query separately. Fig. 8 plots the distribution of the nDCG@5, and nDCG values (arranged in a decreasing order) as obtained for a total of 11 possible choices of γ_H for each user profile (query). A larger area under the curve corresponding to a particular value of γ_H indicates that for a higher number of queries this value of γ_H yields optimal retrieval effectiveness. A large number of cross-over points (as seen from Fig. 8) of the distribution lines indicates that, generally speaking, different queries achieve optimal results with different values of the exploration-exploitation parameter. This in turn indicates that for some user profiles it is better to rely to a greater degree on the historical preferences (exploitation) whereas for some other ones it is better to allow provision for more exploration into the POI descriptors. Our results also suggests that automatically estimating the value of the exploration-exploitation trade-off can potentially improve results further. This we leave as a future exercise.

8.3 Investigating variations in Embedding methodology

The KDEFRLM results reported in Table 6 and 7 used word embeddings trained on the domain specific target collection. In this section, we investigate whether alternative embedding choices (e.g. using a larger and more general external corpora) leads to improvements in results as reported in previous studies (Roy et al., 2018). In particular, we investigate three different choices for the embedding algorithm, namely word2vec (Mikolov et al., 2013), Glove (Pennington et al., 2014) and Roberta (Liu et al., 2019), the latter being a context embedding

model employing a transformer-based architecture to learn a masked language model. Recall from Section 7.4 that 'In-domain' refers to the setup when the word vectors were trained on the target corpus (POI description), whereas 'out-domain' refers to the use of pre-trained word embeddings.

In the KDEFRLM framework of Equation 23, we provide as inputs pre-trained word vectors instead of word vectors trained on the target collection. While the word2vec (skipgram) and the GloVe vectors are both 300 dimensional (trained respectively on GoogleNews and CommonCrawl), the Roberta vectors for each word is 768 dimensional. To obtain vector representations of stemmed words we follow the methodology of (Roy et al., 2018) which involves first partitioning words into equivalence classes of identical stemmed representations and then consider the average vector of each class as the vector representation of the stem. To illustrate with an example, the vector representation of a word, such as 'comput' in the target collection is given by the average over vectors for words in the pre-trained vocabulary, such as 'computing', 'computer' etc.

For location only retrieval (ψ_l) , the best retrieval results are obtained (as measured with the precision oriented metrics - nDCG@5 and nDCG@10) with word2vec embedding trained on the target (TREC-CS) corpus itself (Table 9). A likely reason for this is that training on the target collection is possibly able to capture domain specific term semantics in a better way than a generic (domain-agnostic) representation. An interesting observation is that the pre-trained GloVe model (trained on an external data of generic web-pages, namely CommonCrawl) leads to KDEFRLM's best performance with respect to the other metrics such as nDCG, P@10, and MAP. One advantage of using pre-trained vectors on external large corpora is that it offers a generalized way of learning word semantics, and may turn out to be effective when the target corpus is not large enough to learn adequate semantic relationships between words.

For multi-contextual retrieval (ψ_s or ψ_j from Table 10), again the best performance is achieved by KDE-FRLM (with respect to the metrics - nDCG@5, and P@5) for the word2vec (In-domain) setting. Here, word2vec (Out-domain) embedding also turns out to be effective in contributing to the best performance of KDEFRLM with respect to the metrics - nDCG, P@5, and MAP. It turns out that context embedding (specifically Roberta) is not as effective as the shallow word-level embedding methodologies, specially for the soft contextual constraints case. A likely reason for this is that context embeddings have been shown to be particularly suited for downstream NLP tasks (Devlin et al., 2018), and these may not be well suited to model the lexical semantics across words (Ganguly, 2020). In addition, an interesting observation is that our proposed model is fairly stable and not overly dependent on the choice of embeddings, which yields similar performance with word2vec, GloVe, and Roberta embeddings.

9 Conclusions and Future Work

This paper proposes a generic relevance feedback based framework for contextual POI recommendation. We gradually build up the overall framework of our proposed model, in increasing order of complexity, by incorporating the following three aspects: i) factored relevance modeling to achieve an optimal combination of the user's preference history in past contexts (exploitation), and the relevance of top-retrieved POIs in the user's current context (exploration), ii) word semantics in the form of kernel density estimates computed by distances between embedded word vectors of the user tags and the POI descriptors, and iii) soft (trip-qualifier) constraints modeled by leveraging information from a knowledge-base of manually assessed contextual appropriateness of words under the pretext of a given context category, either in separate or in joint forms.

Our experiments on the TREC-CS 2016 dataset show that even the simplest of our proposed class of models (i.e. the factored relevance model) outperforms a range of different baseline approaches involving standard IR or recommender system methodologies. Moreover, it is shown that the additional generalizations in our proposed framework, i.e. including word semantics and information from a knowledge base, further improves POI effectiveness.

In future, we aim to extend our experiments to include additional information as a part of a user's context, e.g. the fine-grained location of a user in terms of GPS coordinates (instead of simply a city name), environmental context (e.g., if a user is indoors or outdoors), traveling amenities context (e.g. if the user has private transport) etc. One possible way to obtain such additional contextual information would be to apply simulation techniques seeking to model the travel behaviour of simulated user agents. It may then be possible to employ an end-to-end joint learning to rank framework for estimating a POI's relevance by leveraging information from both content and other fine-grained contextual information, such as the relative distance between a user and the POI.

Acknowledgements This work was supported by the ADAPT Centre for Digital Content Technology, funded under the Science Foundation Ireland Research Centres Programme (Grant 13/RC/2106) and is co-funded under the European Regional Development Fund.

References

- Aliannejadi M, Crestani F (2018) Personalized context-aware point of interest recommendation. ACM Trans Inf Syst 36(4):45:1-45:28, DOI 10.1145/3231933, URL http://doi.acm.org/10.1145/3231933
- Aliannejadi M, Mele I, Crestani F (2017a) A cross-platform collection for contextual suggestion. In: Proceedings of the 40th International ACM SIGIR Conference on Research and Development in Information Retrieval, ACM, New York, NY, USA, SIGIR '17, pp 1269–1272, DOI 10.1145/3077136.3080752, URL http://doi.acm.org/10.1145/3077136.3080752
- Aliannejadi M, Rafailidis D, Crestani F (2017b) Personalized keyword boosting for venue suggestion based on multiple lbsns. In: European Conference on Information Retrieval, Springer, pp 291–303
- Arampatzis A, Kalamatianos G (2017) Suggesting points-of-interest via content-based, collaborative, and hybrid fusion methods in mobile devices. ACM Trans Inf Syst 36(3), DOI 10.1145/3125620, URL https://doi.org/10.1145/3125620
- Bayomi M, Lawless S (2016) Adapt_tcd: An ontology-based context aware approach for contextual suggestion. In: TREC 2016
- Bayomi M, Caputo A, Nicholson M, Chakraborty A, Lawless S (2019) Core: A cold-start resistant and extensible recommender system. In: Proceedings of the 34th ACM/SIGAPP Symposium on Applied Computing, ACM, New York, NY, USA, SAC '19, pp 1679–1682, DOI 10.1145/3297280.3297601, URL http://doi.acm.org/10.1145/3297280.3297601
- Chakraborty A (2017) Exploring search behaviour in microblogs. In: Seventh BCS-IRSG Symposium on Future Directions in Information Access, FDIA 2017, 5 September 2017, Barcelona, Spain, DOI 10.14236/ewic/FDIA2017.8, URL https://doi.org/10.14236/ewic/FDIA2017.8
- Chakraborty A (2018) Enhanced contextual recommendation using social media data. In: The 41st International ACM SIGIR Conference on Research & Development in Information Retrieval, ACM, New York, NY, USA, SIGIR '18, pp 1455–1455, DOI 10.1145/3209978.3210223, URL http://doi.acm.org/10.1145/3209978.3210223
- Chakraborty A, Ganguly D, Caputo A, Lawless S (2019) A factored relevance model for contextual point-of-interest recommendation. In: Proceedings of the 2019 ACM SIGIR International Conference on Theory of Information Retrieval, ACM, New York, NY, USA, ICTIR '19, pp 157–164, DOI 10.1145/3341981.3344230, URL http://doi.acm.org/10.1145/3341981.3344230
- Chakraborty A, Ganguly D, Conlan O (2020a) Relevance models for multi-contextual appropriateness in point-of-interest recommendation. In: Proceedings of the 43rd International ACM SIGIR Conference on Research and Development in Information Retrieval, Association for Computing Machinery, New York, NY, USA, SIGIR '20, pp 1981–1984, DOI 10.1145/3397271.3401197, URL https://doi.org/10.1145/3397271.3401197
- Chakraborty A, Ganguly D, Conlan O (2020b) Retrievability based document selection for relevance feedback with automatically generated query variants. In: Proceedings of the 29th ACM International Conference on Information and Knowledge Management, Association for Computing Machinery, New York, NY, USA, CIKM '20, pp 125–134, DOI 10.1145/3340531.3412032, URL https://doi.org/10.1145/3340531.3412032
- Chen L, Chen G, Wang F (2015) Recommender systems based on user reviews: the state of the art. User Modeling and User-Adapted Interaction 25(2):99–154
- Cheng C, Yang H, King I, Lyu MR (2012) Fused matrix factorization with geographical and social influence in location-based social networks. In: Proceedings of the Twenty-Sixth AAAI Conference on Artificial Intelligence, AAAI Press, AAAI '12, pp 17–23
- Cleverdon C (1997) The Cranfield Tests on Index Language Devices, Morgan Kaufmann Publishers Inc., San Francisco, CA, USA, pp 47–59
- Dean-Hall A, Clarke CLA, Kamps J, Thomas P, Voorhees EM (2012) Overview of the TREC 2012 contextual suggestion track. In: Proceedings of The Twenty-First Text REtrieval Conference, TREC 2012, Gaithersburg, Maryland, USA, November 6-9, 2012, URL http://trec.nist.gov/pubs/trec21/papers/CONTEXTUAL12.overview.pdf
- Dean-Hall A, Clarke CL, Kamps J, Thomas P, Simone N, Voorhees E (2013) Overview of the trec 2013 contextual suggestion track. In: Proceedings of TREC

- Dean-Hall A, Clarke CL, Kamps J, Kiseleva J, Voorhees EM (2015) Overview of the trec 2015 contextual suggestion track. In: Proceedings of TREC, vol 2015
- Dehghani M, Kamps J, Azarbonyad H, Marx M (2016) Significant words language models for contextual suggestion. In: TREC
- Deveaud R, Albakour MD, Macdonald C, Ounis I (2015) Experiments with a venue-centric model for personalised and time-aware venue suggestion. In: Proceedings of the 24th ACM International on Conference on Information and Knowledge Management, ACM, New York, NY, USA, CIKM '15, pp 53–62, DOI 10.1145/2806416.2806484, URL http://doi.acm.org/10.1145/2806416.2806484
- Devlin J, Chang MW, Lee K, Toutanova K (2018) Bert: Pre-training of deep bidirectional transformers for language understanding. arXiv preprint arXiv:181004805
- Fang Q, Xu C, Hossain MS, Muhammad G (2016) Stcaplrs: A spatial-temporal context-aware personalized location recommendation system. ACM Trans Intell Syst Technol 7(4):59:1–59:30, DOI 10.1145/2842631, URL http://doi.acm.org/10.1145/2842631
- Ganguly D (2020) Learning variable-length representation of words. Pattern Recognition 103:107306, DOI https://doi.org/10.1016/j.patcog.2020.107306, URL https://www.sciencedirect.com/science/article/pii/S0031320320301102
- Gao H, Tang J, Hu X, Liu H (2013) Exploring temporal effects for location recommendation on location-based social networks. In: Proceedings of the 7th ACM Conference on Recommender Systems, ACM, New York, NY, USA, RecSys '13, pp 93–100, DOI 10.1145/2507157.2507182, URL http://doi.acm.org/10.1145/2507157.2507182
- Gemulla R, Nijkamp E, Haas PJ, Sismanis Y (2011) Large-scale matrix factorization with distributed stochastic gradient descent. In: Proceedings of the 17th ACM SIGKDD International Conference on Knowledge Discovery and Data Mining, Association for Computing Machinery, New York, NY, USA, KDD '11, pp 69–77, DOI 10.1145/2020408.2020426, URL https://doi.org/10.1145/2020408.2020426
- Ghosh K, Chakraborty A, Parui SK, Majumder P (2016) Improving information retrieval performance on ocred text in the absence of clean text ground truth. Information Processing & Management 52(5):873 884, DOI https://doi.org/10.1016/j.ipm.2016.03.006, URL http://www.sciencedirect.com/science/article/pii/S030645731630036X
- Griesner JB, Abdessalem T, Naacke H (2015) Poi recommendation: Towards fused matrix factorization with geographical and temporal influences. In: Proceedings of the 9th ACM Conference on Recommender Systems, ACM, New York, NY, USA, RecSys '15, pp 301–304, DOI 10.1145/2792838.2799679, URL http://doi.acm.org/10.1145/2792838.2799679
- Harman D (1996) Overview of the fourth text retrieval conference (trec-4). NIST Special Publication (500236):1–23
- Hashemi SH, Clarke CL, Kamps J, Kiseleva J, Voorhees EM (2016a) Overview of the trec 2016 contextual suggestion track. In: Proceedings of TREC, vol 2016
- Hashemi SH, Kamps J, Amer NO (2016b) Neural endorsement based contextual suggestion. In: TREC
- He X, Liao L, Zhang H, Nie L, Hu X, Chua TS (2017) Neural collaborative filtering. In: Proceedings of the 26th International Conference on World Wide Web, International World Wide Web Conferences Steering Committee, Republic and Canton of Geneva, Switzerland, WWW '17, pp 173–182, DOI 10.1145/3038912. 3052569, URL https://doi.org/10.1145/3038912.3052569
- Jaleel NA, Allan J, Croft WB, Diaz F, Larkey LS, Li X, Smucker MD, Wade C (2004) Umass at TREC 2004: Novelty and HARD. In: Proceedings of the Thirteenth Text REtrieval Conference, TREC 2004, Gaithersburg, Maryland, USA, November 16-19, 2004, URL http://trec.nist.gov/pubs/trec13/papers/umass.novelty.hard.pdf
- Jiang M, He D (2013) Pitt at trec 2013 contextual suggestion track. In: TREC 2013
- Khorasani M, Sadjadi H, Ramazani F, Ensan F (2016) A context based recommender system through collaborative filtering and word embedding techniques. In: TREC
- Lavrenko V, Croft WB (2001) Relevance based language models. In: Proceedings of the 24th Annual International ACM SIGIR Conference on Research and Development in Information Retrieval, ACM, New York, NY, USA, SIGIR '01, pp 120–127, DOI 10.1145/383952.383972, URL http://doi.acm.org/10.1145/383952.383972
- Lavrenko V, Choquette M, Croft WB (2002) Cross-lingual relevance models. In: Proceedings of the 25th Annual International ACM SIGIR Conference on Research and Development in Information Retrieval, Association for Computing Machinery, New York, NY, USA, SIGIR '02, p 175–182, DOI 10.1145/564376.564408, URL https://doi.org/10.1145/564376.564408

Levi A, Mokryn O, Diot C, Taft N (2012) Finding a needle in a haystack of reviews: Cold start context-based hotel recommender system. In: Proceedings of the Sixth ACM Conference on Recommender Systems, ACM, New York, NY, USA, RecSys '12, pp 115–122, DOI 10.1145/2365952.2365977, URL http://doi.acm.org/10.1145/2365952.2365977

- Li H, Alonso R (2014) User modeling for contextual suggestion. In: TREC 2014
- Li H, Yang Z, Lai Y, Duan L, Fan K (2014) Bjut at trec 2014 contextual suggestion track: Hybrid recommendation based on open-web information. In: TREC 2014
- Li X, Han D, He J, Liao L, Wang M (2019) Next and next new poi recommendation via latent behavior pattern inference. ACM Trans Inf Syst 37(4), DOI 10.1145/3354187, URL https://doi.org/10.1145/3354187
- Liu B, Fu Y, Yao Z, Xiong H (2013) Learning geographical preferences for point-of-interest recommendation. In: Proceedings of the 19th ACM SIGKDD International Conference on Knowledge Discovery and Data Mining, Association for Computing Machinery, New York, NY, USA, KDD '13, pp 1043–1051, DOI 10.1145/2487575. 2487673, URL https://doi.org/10.1145/2487575.2487673
- Liu X, Croft WB (2002) Passage retrieval based on language models. In: Proceedings of the Eleventh International Conference on Information and Knowledge Management, Association for Computing Machinery, New York, NY, USA, CIKM '02, p 375–382, DOI 10.1145/584792.584854, URL https://doi.org/10.1145/584792.584854
- Liu Y, Ott M, Goyal N, Du J, Joshi M, Chen D, Levy O, Lewis M, Zettlemoyer L, Stoyanov V (2019) Roberta: A robustly optimized bert pretraining approach. arXiv preprint arXiv:190711692
- Lv Y, Zhai C (2009) A comparative study of methods for estimating query language models with pseudo feedback. In: Proceedings of the 18th ACM Conference on Information and Knowledge Management, ACM, New York, NY, USA, CIKM '09, pp 1895–1898, DOI 10.1145/1645953.1646259, URL http://doi.acm.org/10.1145/1645953.1646259
- Manotumruksa J, Macdonald C, Ounis I (2016) Modelling user preferences using word embeddings for context-aware venue recommendation. arXiv preprint arXiv:160607828
- Mihalcea R, Tarau P (2004) Textrank: Bringing order into text. In: Proceedings of the 2004 conference on empirical methods in natural language processing, pp 404–411
- Mikolov T, Sutskever I, Chen K, Corrado G, Dean J (2013) Distributed representations of words and phrases and their compositionality. In: Proceedings of the 26th International Conference on Neural Information Processing Systems Volume 2, Curran Associates Inc., USA, NIPS'13, pp 3111-3119, URL http://dl.acm.org/citation.cfm?id=2999792.2999959
- Miyahara K, Pazzani MJ (2000) Collaborative filtering with the simple bayesian classifier. In: Proceedings of the 6th Pacific Rim International Conference on Artificial Intelligence, Springer-Verlag, Berlin, Heidelberg, PRICAI '00, pp 679–689
- Musat CC, Liang Y, Faltings B (2013) Recommendation using textual opinions. In: Proceedings of the Twenty-Third International Joint Conference on Artificial Intelligence, AAAI Press, IJCAI '13, p 2684–2690
- Pennington J, Socher R, Manning CD (2014) Glove: Global vectors for word representation. In: Empirical Methods in Natural Language Processing (EMNLP), pp 1532–1543, URL http://www.aclweb.org/anthology/D14-1162
- Roy D, Bandyopadhyay A, Mitra M (2013) A simple context dependent suggestion system. In: TREC 2013
- Roy D, Ganguly D, Mitra M, Jones GJ (2016) Word vector compositionality based relevance feedback using kernel density estimation. In: Proceedings of the 25th ACM International on Conference on Information and Knowledge Management, ACM, New York, NY, USA, CIKM '16, pp 1281–1290, DOI 10.1145/2983323. 2983750, URL http://doi.acm.org/10.1145/2983323.2983750
- Roy D, Ganguly D, Bhatia S, Bedathur S, Mitra M (2018) Using word embeddings for information retrieval: How collection and term normalization choices affect performance. In: Proceedings of the 27th ACM International Conference on Information and Knowledge Management, Association for Computing Machinery, New York, NY, USA, CIKM '18, p 1835–1838, DOI 10.1145/3269206.3269277, URL https://doi.org/10.1145/3269206.3269277
- Samar T, Bellogín A, de Vries AP (2016) The strange case of reproducibility versus representativeness in contextual suggestion test collections. Information Retrieval Journal 19(3):230–255
- Shaw JA, Fox EA (1994) Combination of multiple searches. In: The Second Text REtrieval Conference (TREC-2), pp 243–252
- Steck H (2011) Item popularity and recommendation accuracy. In: Proceedings of the Fifth ACM Conference on Recommender Systems, Association for Computing Machinery, New York, NY, USA, RecSys '11, pp 125–132, DOI 10.1145/2043932.2043957, URL https://doi.org/10.1145/2043932.2043957

- Suglia A, Greco C, Musto C, de Gemmis M, Lops P, Semeraro G (2017) A deep architecture for content-based recommendations exploiting recurrent neural networks. In: Proceedings of the 25th Conference on User Modeling, Adaptation and Personalization, Association for Computing Machinery, New York, NY, USA, UMAP '17, pp 202–211, DOI 10.1145/3079628.3079684, URL https://doi.org/10.1145/3079628.3079684 Voorhees E, Harman D (1999) Overview of the eighth text retrieval conference (trec-8). In: TREC
- Yang P, Fang H (2012) An exploration of ranking-based strategy for contextual suggestion. In: TREC 2012
- Ye M, Yin P, Lee WC, Lee DL (2011) Exploiting geographical influence for collaborative point-of-interest recommendation. In: Proceedings of the 34th International ACM SIGIR Conference on Research and Development in Information Retrieval, ACM, New York, NY, USA, SIGIR '11, pp 325–334, DOI 10.1145/2009916.2009962, URL http://doi.acm.org/10.1145/2009916.2009962
- Yu Y, Chen X (2015) A survey of point-of-interest recommendation in location-based social networks. In: Workshops at the Twenty-Ninth AAAI Conference on Artificial Intelligence
- Yuan Q, Cong G, Ma Z, Sun A, Thalmann NM (2013) Time-aware point-of-interest recommendation. In: Proceedings of the 36th International ACM SIGIR Conference on Research and Development in Information Retrieval, ACM, New York, NY, USA, SIGIR '13, pp 363–372, DOI 10.1145/2484028.2484030, URL http://doi.acm.org/10.1145/2484028.2484030
- Zhang JD, Chow CY (2015) Geosoca: Exploiting geographical, social and categorical correlations for point-of-interest recommendations. In: Proceedings of the 38th International ACM SIGIR Conference on Research and Development in Information Retrieval, Association for Computing Machinery, New York, NY, USA, SIGIR '15, pp 443–452, DOI 10.1145/2766462.2767711, URL https://doi.org/10.1145/2766462.2767711